

# Family Support Division MO HealthNet Division

## MONTHLY MANAGEMENT REPORT

August 2016

Missouri Department of Social Services Research and Data Analysis 221 W. High Street Jefferson City, MO 65101

#### **TABLE OF CONTENTS**

| Glossary                      | <b>y</b>                        | Definition of Categories of Assistance and Types of MO HealthNet Services1 |
|-------------------------------|---------------------------------|--|
| Figure                        | 1                               | Map of the Department of Social Services Regions                           |
| TEMPO                         | RARY AS                         | SISTANCE   |
| Figure                        | 2                               | Temporary Assistance Families – 60-Month Trend 4                           |
| Figure                        | 3                               | Temporary Assistance Payments – 60-Month Trend 4                           |
| Table                         | 1                               | Statewide Summary 5  |
| Table                         | 1A                              | Drug Testing7  |
| Table                         | 2                               | Applications 8-9   |
| Table                         | 3                               | Families and Payments 10-11  |
| Table                         | 4                               | Families and Persons Receiving Cash  |
| Table                         | 5                               | Work Activities  |
| Table                         | 6                               | Reviews  |
|                               |                                 |  |
| MO HEA                        | ALTHNET                         |  |
| Table                         | 7                               |  |
|                               | 7                               | Statewide Eligibility Summary  |
| Table                         | 8                               | Statewide Eligibility Summary  |
| Table<br>Table                |                                 |  |
|                               | 8                               | Eligibility by Region24-25   |
| Table                         | 8                               | Eligibility by Region  |
| Table Table                   | 8<br>9<br>10                    | Eligibility by Region  |
| Table Table Table             | 8<br>9<br>10<br>10A             | Eligibility by Region  |
| Table Table Table Table       | 8<br>9<br>10<br>10A<br>11       | Eligibility by Region  |
| Table Table Table Table Table | 8<br>9<br>10<br>10A<br>11<br>12 | Eligibility by Region  |

| Table                           | 16                       | MHABD Non-Blind Applications for Persons 65+ Years of Age 86-87      |
|---------------------------------|--------------------------|--|
| Table                           | 17                       | MHABD Blind Applications   |
| Table                           | 18                       | MO HealthNet for the Aged, Blind and Disabled                        |
| Table                           | 19                       | Qualified Medicare Beneficiary92-93                                  |
| Table                           | 20                       | Specified Low-Income Medicare Beneficiary                            |
| Table                           | 21                       | Reviews  |
| Figure                          | 4                        | MO HealthNet Recipients – 60-Month Trend                             |
| Figure                          | 5                        | MO HealthNet Payments – 60-Month Trend                               |
| Table                           | 22                       | MO HealthNet Recipients and Payments by Type of Service 104-125      |
| Table                           | 23                       | MO HealthNet Recipients and Payments by Eligibility Category 126-154 |
| Table                           | 24                       | Women's Health Services Recipients and Payments                      |
|                                 |                          |  |
| FOOD S                          | TAMPS                    |  |
| <b>FOOD S</b>                   | TAMPS 6                  | Food Stamp Households – 60-Month Trend                               |
|                                 |                          | Food Stamp Households – 60-Month Trend                               |
| Figure                          | 6                        | ·  |
| Figure<br>Figure                | 6<br>7                   | Food Stamp Benefits – 60-Month Trend                                 |
| Figure<br>Figure<br>Table       | 6<br>7<br>25             | Food Stamp Benefits – 60-Month Trend                                 |
| Figure Figure Table Table       | 6<br>7<br>25<br>26       | Food Stamp Benefits – 60-Month Trend                                 |
| Figure Figure Table Table Table | 6<br>7<br>25<br>26<br>27 | Food Stamp Benefits – 60-Month Trend                                 |

#### NOTE

- Payment data is for informational purposes only and is not meant to provide an auditable account of expenditures.
- Observe caution in use of percentages when base for computations is small, especially if observations total less than 100.

#### **GLOSSARY**

#### DEFINITION OF CATEGORIES OF ASSISTANCE AND TYPES OF MO HEALTHNET SERVICES

AIDS Acquired Immune Deficiency Syndrome **BCCT Breast & Cervical Cancer Treatment** 

BP Blind Pension

CHIP Children's Health Initiative Programs **CRNA** Certified Registered Nurse Anesthetist

**CSTAR** Comprehensive Substance Treatment and Rehabilitation

Community Work Experience Program/Alternative Work Experience Program CWEP/AWEP

**Durable Medical Equipment** DME DYS Division of Youth Services

**FPSDT** Early and Periodic Screening, Diagnosis and Treatment

Federally Facilitated Marketplace **FFM** 

**FSD** Family Support Division

Homeless, Dependent, Neglected HDN

ICF/IID Intermediate Care Facilities for Individuals with Intellectual Disabilities

**MHABD** MO HealthNet for the Aged, Blind and Disabled

**MHCC** MO HealthNet for Children in Care

MHF MO HealthNet for Families MHK MO HealthNet for Kids

MOCDD Missouri Children with Developmental Disabilities MR/DD Mentally Retarded/Developmentally Disabled

NC Nursing Care - Cash program for recipients in practical or professional homes,

> domiciliary homes or boarding homes; NC-General Relief and NC-Aid to Blind Supplemental cases are included in the NC data and are not listed separately

PA **Public Assistance** PF Presumptive Eligibility

**QMB** Qualified Medicare Beneficiary

**RCF** Residential Care Facility

SAB Supplemental Aid to the Blind

Specified Low-Income Medicare Beneficiary SLMB

**SNF** Skilled Nursing Facility

Supplemental Security Income SSI

SSI-SP Supplemental Security Income and State Supplementation

SP State Supplementation Only **TCM Targeted Case Management** Transitional Employment Benefit TEB Transitional MO HealthNet TMH

**TWHA** Ticket to Work Health Assurance Program **UWHS** Uninsured Women's Health Services

Nursing Homes and Other Institutions directly reimbursed by MO HealthNet Vendor Cases

Figure 1

Department of Social Services

Regions

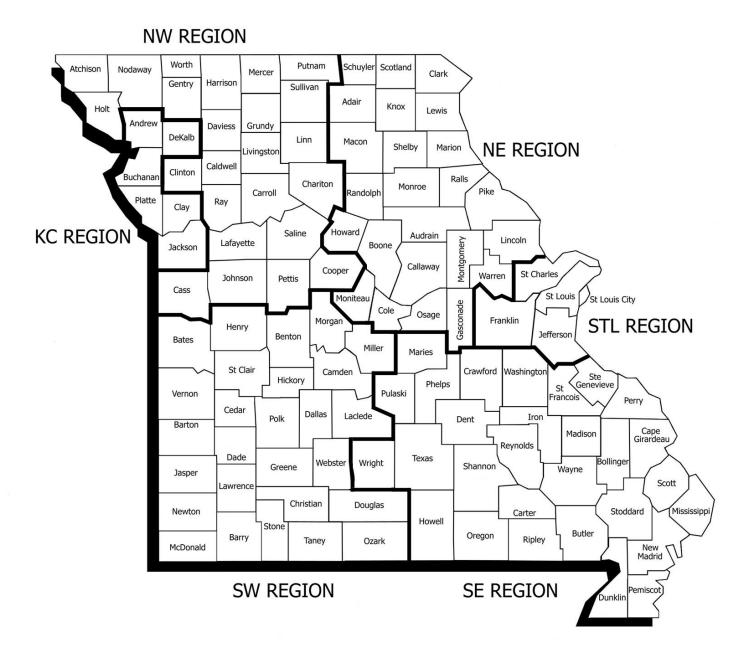




Figure 2
Temporary Assistance Families
60-Month Trend through August 2016

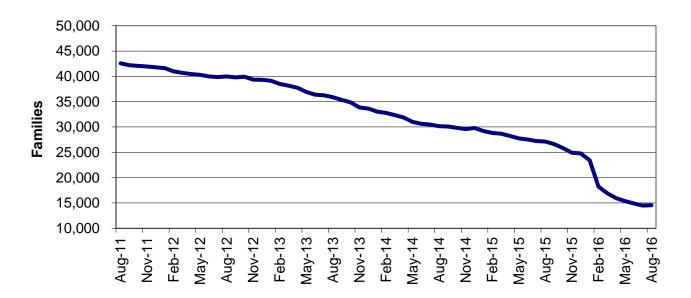


Figure 3
Temporary Assistance Payments
60-Month Trend through August 2016



#### TABLE 1 TEMPORARY ASSISTANCE AUGUST 2016

|                               | NUMBER<br>OR AMOUNT | NUMBER<br>OR AMOUNT | NUMBER<br>OR AMOUNT | NUMBER<br>OR AMOUNT | CHANGE<br>FROM | CHANGE<br>FROM | CHANGE<br>FROM   |
|-------------------------------|---------------------|---------------------|---------------------|---------------------|----------------|----------------|------------------|
|                               | AUG-2016            | JUL-2016            | JUN-2016            | AUG-2015            |                | 2 MONTHS AGO   |                  |
|                               |                     |                     |                     |                     |                |                |                  |
| *** TEMPORARY ASSISTANCE      |                     |                     |                     |                     |                |                |                  |
| APPLICATIONS RECEIVED         | 3,053               | 2,456               | 2,694               | 2,975               | 24.3%          | 13.3%          | 2.6%             |
| APPLICATIONS APPROVED         | 1,416               | 1,255               | 1,240               | 1,892               | 12.8%          | 14.2%          | -25.2%           |
| APPLICATIONS REJECTED         | 1,323               | 1,180               | 1,068               | 903                 | 12.1%          | 23.9%          | 46.5%            |
| APPLICATIONS PENDING          | 1,349               | 1,202               | 1,317               | 1,046               | 12.2%          | 2.4%           | 29.0%            |
| CASES CLOSED                  | 1,530               | 1,362               | 1,506               | 2,381               | 12.3%          | 1.6%           | -35.7%           |
|                               |                     |                     |                     |                     |                |                |                  |
| CHILDREN ONLY RECEIVING CASH  |                     |                     |                     |                     |                |                |                  |
| FAMILIES                      | 6,332               | 6,342               | 6,439               | 7,232               | -0.2%          | -1.7%          | -12.4%           |
| CHILDREN                      | 11,044              | 11,068              | 11,244              | 12,706              | -0.2%          | -1.8%          | -13.1%           |
| PAYMENTS                      | \$1,222,605         | \$1,224,268         | \$1,244,588         | \$1,395,257         | -0.1%          | -1.8%          | -12.4%           |
| ONE PARENT RECEIVING CASH     |                     |                     |                     |                     |                |                |                  |
| FAMILIES                      | 7647                | 7,564               | 7 007               | 17 660              | 0.7%           | -2.7%          | . EG 00/         |
| CHILDREN                      | 7,617               | -                   | 7,827               | 17,669              |                |                | -56.9%           |
|                               | 12,921              | 12,757              | 13,148              | 29,655              | 1.3%           |                | -56.4%           |
| PARENTS/CARETAKERS            | 7,618               | 7,570               | 7,829               | 17,683              | 0.6%           |                | -56.9%           |
| PERSONS                       | 20,539              | 20,327              | 20,977              | 47,338              | 1.0%           |                | -56.6%           |
| PAYMENTS                      | \$1,880,689         | \$1,853,730         | \$1,887,523         | \$4,110,728         | 1.5%           | -0.4%          | -54.2%           |
| TWO PARENTS RECEIVING CASH    |                     |                     |                     |                     |                |                |                  |
| FAMILIES                      | 608                 | 594                 | 625                 | 2,224               | 2.4%           | -2.7%          | -72.7%           |
| CHILDREN                      | 1,406               | 1,348               | 1,402               | 4,899               | 4.3%           |                | -71.3%           |
| PARENTS/CARETAKERS            | 1,209               | 1,180               | 1,241               | 4,417               | 2.5%           |                | -71.5%           |
| PERSONS                       |                     | -                   | -                   |                     |                |                |                  |
|                               | 2,615               | 2,528               | 2,643               | 9,316               | 3.4%           |                | -71.9%           |
| PAYMENTS                      | \$196,334           | \$187,407           | \$188,039           | \$616,521           | 4.8%           | 4.4%           | -68.2%           |
| ALL RECEIVING CASH            |                     |                     |                     |                     |                |                |                  |
| TOTAL FAMILIES                | 14,557              | 14,500              | 14,891              | 27,125              | 0.4%           | -2.2%          | -46.3%           |
| TOTAL CHILDREN                | 25,371              | 25,173              | 25,794              | 47,260              | 0.8%           | -1.6%          | -46.3%           |
| TOTAL PARENTS/CARETAKERS      | 8,827               | 8,750               | 9,070               | 22,100              | 0.9%           |                | -60.1%           |
| TOTAL PERSONS                 | 34,198              | 33,923              | 34,864              | 69,360              | 0.8%           | -1.9%          | -50.7%           |
| TOTAL PAYMENTS                | \$3,299,628         | \$3,265,405         | \$3,320,150         | \$6,122,506         | 1.0%           |                | -46.1%           |
| AVERAGE PER FAMILY            | \$226.67            | \$225.20            | \$222.96            | \$225.71            | 0.7%           | 1.7%           | 0.4%             |
|                               |                     |                     |                     |                     |                |                |                  |
| *** TEB APPLICATIONS APPROVED | 070                 | 047                 | 070                 | 4.47                | 04.404         | 0.004          | 20.00/           |
| APPLICATIONS APPROVED         | 270<br>182          | 217<br>154          | 270<br>190          | 447<br>304          | 24.4%<br>18.2% | 0.0%<br>-4.2%  | -39.6%<br>-40.1% |
| 7 T LIGITION RESERVED         | 102                 | 104                 | 100                 | 004                 | 10.270         | 4.270          | 40.170           |
| FAMILIES                      | 1,212               | 1,273               | 1,425               | 2,110               | -4.8%          | -14.9%         | -42.6%           |
| CHILDREN                      | 2,078               | 2,162               | 2,411               |                     |                |                | -43.4%           |
| PARENTS/CARETAKERS            | 1,202               | 1,268               | 1,415               |                     |                |                | -43.1%           |
| PERSONS                       | 3,280               | 3,430               | 3,826               | ·                   | -4.4%          |                | -43.3%           |
| PAYMENTS                      | \$60,750            | \$63,650            | \$71,300            | \$106,150           | -4.6%          | -14.8%         | -42.8%           |
| CASES CLOSED                  | 135                 | 120                 | 121                 | 194                 | 12.5%          | 11.6%          | -30.4%           |
| *** TA DIVERSION              |                     |                     |                     |                     |                |                |                  |
| FAMILIES                      | 2                   | 3                   | 6                   | 0                   | -33.3%         | -66.7%         | 0.0%             |
| PAYMENTS                      | \$1,170             | \$3,204             | \$4,532             |                     |                |                | 0.0%             |



## TABLE 1A TEMPORARY ASSISTANCE DRUG TESTING AUGUST 2016

|  | NUMBER   | NUMBER              | NUMBER  | NUMBER  | NUMBER  |
|--|----------|---------------------|---------|---------|---------|
|  | AUG-2016 | CY 2016-<br>TO-DATE | CY 2015 | CY 2014 | CY 2013 |
| DRUG TESTING   |          |                     |         |         |         |
| # OF DRUG TEST REFERRALS DUE TO SCREENING                          | 16       | 173                 | 329     | 446     | 527     |
| # OF DRUG TEST REFERRALS DUE TO HIGHWAY PATROL MATCH               | 39       | 171                 | 474     | 442     | 431     |
| COUNT OF POSITIVE DRUG TESTS                                       | 3        | 17                  | 38      | 48      | 31      |
| COUNT OF NEGATIVE DRUG TESTS                                       | 17       | 116                 | 255     | 359     | 320     |
| COUNT OF DID NOT COOPERATE   | 1        | 5                   | 17      | 24      | 12      |
| COUNT OF NO SHOWS  | 3        | 251                 | 280     | 603     | 187     |
| COUNT OF UNABLE TO LOCATE  | 5        | 21                  | 59      | 59      | 29      |
| # PENDING TESTS BUT TA CASE CLOSES                                 | 5        | 73                  | 104     | 69      | 0       |
| TREATMENT  |          |                     |         |         |         |
| # THAT WAIVED DRUG TEST AND IN TREATMENT                           | 3        | 19                  | 48      | 41      | 61      |
| # IN TREATMENT FROM SCREENING & TESTED POSITIVE                    | 6        | 15                  | 25      | 11      | 7       |
| # IN TREATMENT FROM HP MATCH & TESTED POSITIVE                     | 0        | 6                   | 24      | 9       | 1       |
| # REFERRED THAT COMPLETED TREATMENT (CMP)                          | 0        | 1                   | 1       | 0       | 0       |
| # REFERRED THAT DID NOT NEED TREATMENT (ACM)                       | 0        | 1                   | 1       | 0       | 0       |
| # REFERRED THAT DID NOT COMPLETE TREATMENT (RFA,RET,RTC)           | 2        | 2                   | 15      | 3       | 15      |
| # REFERRED THAT TA CASE CLOSED PRIOR TO TREATMENT COMPLETION (CLO) | 6        | 37                  | 27      | 32      | 20      |
| DISQUALIFICATIONS  |          |                     |         |         |         |
| FAILED TO COOPERATE WITH MANDATORY SCREENING QUESTIONS (MSQ)       | 0        | 5                   | 6       | 4       | 4       |
| FAILED TO PROVIDE A VALID SAMPLE (DNC)                             | 1        | 4                   | 16      | 8       | 1       |
| DID NOT SHOW-UP FOR DRUG TEST (DNS)                                | 3        | 248                 | 284     | 189     | 12      |
| DRUG TEST RETURNED POSITIVE RESULT (DTP)                           | 0        | 0                   | 0       | 0       | 0       |
| FAILURE TO PARTICIPATE IN MANDATORY TREATMENT (TRP)                | 1        | 13                  | 34      | 23      | 15      |
| FAILURE TO COMPLETE MANDATORY TREATMENT (TRC)                      | 1        | 3                   | 9       | 0       | 0       |
| DRUG TEST RETURNED POSITIVE RESULT - 6 MONTHS (DP6)                | 0        | 1                   | 2       | 1       | 0       |
| DID NOT SHOW-UP FOR DRUG TEST - 6 MONTHS (6NS)                     | 0        | 3                   | 1       | 11      | 0       |
| FAILED TO PROVIDE A VALID SAMPLE - 6 MONTHS (6FC)                  | 0        | 1                   | 0       | 0       | 0       |
| VIOLATION OR MISUSE OF TA FUNDS BY PROTECTIVE PAYEE (PPV)          | 0        | 0                   | 0       | 0       | 0       |

THE FIGURES PROVIDED ABOVE REPRESENT OUTCOMES REPORTED THROUGHOUT THE MONTH. A TEMPORARY ASSISTANCE PARTICIPANT MAY BE INCLUDED IN ONE OR MORE OF THE REPORTING CATEGORIES DURING A GIVEN MONTH. THE PROCESS OF DRUG TESTING TA PARTICIPANTS INVOLVES A NUMBER OF STEPS, FOR EXAMPLE: A PARTICIPANT REFERRED FOR TESTING AT THE END OF THE REPORTING MONTH MAY NOT BE SCHEDULED TO TEST UNTIL THE FOLLOWING MONTH. ADDITIONALLY, THOSE PARTICIPANTS TESTED IN THE LATTER PART OF A MONTH MAY NOT HAVE A TEST RESULT UNTIL THE FOLLOWING MONTH. RESULTS WILL NOT EQUAL REFERRALS IN ANY GIVEN MONTH.

NOTE: TEMPORARY ASSISTANCE DRUG TESTING BEGAN 03/04/2013

### TABLE 2 TEMPORARY ASSISTANCE APPLICATIONS AUGUST 2016

|            |                 |               |               |                | AUGUST         | _0.0     |                    |               |               |                |                  |                   |                 |
|------------|-----------------|---------------|---------------|----------------|----------------|----------|--------------------|---------------|---------------|----------------|------------------|-------------------|-----------------|
|            |                 |               |               |                |                |          |                    |               |               | RESOLU         |                  |                   |                 |
|            |                 | #<br>PECEIVED | #<br>APPROVED | #<br>PE IECTED | PERCENT        |          | 30 OR LESS<br>DAYS | 31-45<br>DAYS | 46-90<br>DAYS | 91-105<br>DAYS | OVER 105<br>DAYS | % OVER<br>45 DAYS | AVERAGE<br>DAYS |
| NW REGION  | ATCHISON        | 2             | 3             | 0              | 0.0%           | 3        |                    |               | 0             | 0              | 0                |                   | 16              |
|            | CALDWELL        | 0             | 1             | 0              | 0.0%           | 1        | 1                  | 0             |               |                | 0                |                   | 16              |
|            | CARROLL         | 5             | 1             | 1              | 50.0%          | 2        | 2                  | 0             |               |                | 0                |                   | 25              |
|            | CASS            | 36            | 15            | 17             | 53.1%          | 32       | 29                 | 3             |               |                | 0                |                   | 17              |
|            | CHARITON        | 7             | 5             | 3              | 37.5%          | 8        | 8                  |               |               |                | 0                |                   | 14              |
|            | CLINTON         | 6             | 3             |                |                | 6        | 6                  | _             |               |                | 0                |                   | 12              |
|            | COOPER          | 10            | 4             | 3              | 42.9%          | 7        | 7                  | 0             | 0             | 0              | 0                |                   | 13              |
|            | DAVIESS         | 4             | 3             |                | 0.0%           | 3        | 3                  | 0             | 0             | 0              | 0                | 0.0%              | 3               |
|            | GENTRY          | 0             | 0             | 0              | 0.0%           | 0        |                    |               | 0             | 0              | 0                |                   | 0               |
|            | GRUNDY          | 11            | 6             | 3              | 33.3%          | 9        | 9                  | 0             | 0             | 0              | 0                | 0.0%              | 11              |
|            | HARRISON        | 4             | 3             | 5              | 62.5%          | 8        | 8                  | 0             | 0             | 0              | 0                | 0.0%              | 19              |
|            | HOLT            | 3             | 2             | 0              | 0.0%           | 2        | 2                  | 0             | 0             | 0              | 0                | 0.0%              | 6               |
|            | JOHNSON         | 15            | 9             | 4              | 30.8%          | 13       | 12                 | 1             | 0             | 0              | 0                | 0.0%              | 18              |
|            | LAFAYETTE       | 17            | 4             | 9              | 69.2%          | 13       | 13                 | 0             | 0             | 0              | 0                | 0.0%              | 20              |
|            | LINN            | 13            | 4             | 5              | 55.6%          | 9        | 8                  | 0             | 1             | 0              | 0                | 11.1%             | 18              |
|            | LIVINGSTON      | 2             | 1             | 2              | 66.7%          | 3        | 3                  | 0             | 0             | 0              | 0                | 0.0%              | 30              |
|            | MERCER          | 1             | 1             | 2              | 66.7%          | 3        | 3                  | 0             | 0             | 0              | 0                | 0.0%              | 29              |
|            | NODAWAY         | 4             | 2             | 2              | 50.0%          | 4        | 3                  | 1             | 0             | 0              | 0                | 0.0%              | 16              |
|            | PETTIS          | 32            | 9             | 14             | 60.9%          | 23       | 22                 | 1             | 0             | 0              | 0                | 0.0%              | 16              |
|            | PUTNAM          | 2             | 1             | 0              | 0.0%           | 1        | 0                  | 1             | 0             | 0              | 0                | 0.0%              | 45              |
|            | RAY             | 14            | 3             | 8              | 72.7%          | 11       | 11                 | 0             | 0             | 0              | 0                | 0.0%              | 22              |
|            | SALINE          | 8             | 6             | 4              | 40.0%          | 10       | 8                  | 2             | 0             | 0              | 0                | 0.0%              | 25              |
|            | SULLIVAN        | 5             | 2             | 2              | 50.0%          | 4        | 2                  | 1             | 1             | 0              | 0                | 25.0%             | 32              |
|            | WORTH           | 1             | 0             | 0              | 0.0%           | 0        | 0                  | 0             | 0             | 0              | 0                | 0.0%              | 0               |
|            | NW TOTAL        | 202           | 88            | 87             | 49.7%          | 175      | 163                | 10            | 2             | 0              | 0                | 1.1%              | 18              |
| NE REGION  | ADAIR           | 9             | 4             | 5              | 55.6%          | 9        | 8                  | 1             | 0             | 0              | 0                | 0.0%              | 25              |
|            | AUDRAIN         | 22            | 13            | 10             | 43.5%          | 23       | 21                 | 2             | 0             |                | 0                | 0.0%              | 18              |
|            | BOONE           | 78            | 38            | 30             | 44.1%          | 68       | 68                 | 0             | 0             | 0              | 0                | 0.0%              | 16              |
|            | CALLAWAY        | 14            | 8             | 13             | 61.9%          | 21       | 20                 | 1             | 0             | 0              | 0                |                   | 20              |
|            | CLARK           | 4             | 3             | 0              | 0.0%           | 3        | 3                  | 0             | 0             | 0              | 0                | 0.0%              | 18              |
|            | COLE            | 60            | 30            | 27             | 47.4%          | 57       | 56                 | 1             | 0             |                | 0                |                   | 17              |
|            | GASCONADE       | 9             | 4             | 2              | 33.3%          | 6        | 6                  |               | 0             | 0              | 0                |                   | 11              |
|            | HOWARD          | 6             | 3             |                | 57.1%          | 7        | 5                  | 2             | 0             | 0              | 0                |                   | 20              |
|            | KNOX            | 0             | 0             | _              |                | 0        |                    | _             |               |                | 0                |                   | 0               |
|            | LEWIS           | 4             | 3             | 0              | 0.0%           | 3        | 2                  | 1             | 0             | 0              | 0                | 0.0%              | 22              |
|            | LINCOLN         | 27            | 7             | 15             | 68.2%          | 22       | 18                 |               | 0             | 0              | 0                | 0.0%              | 20              |
|            | MACON           | 9             | 3             | 4              | 57.1%          | 7        | 6                  |               | 0             | 0              | 0                |                   | 20              |
|            | MARION          | 17            | 10            |                |                |          |                    |               |               |                |                  |                   |                 |
|            | MONITEAU        | 4             | 2             |                | 33.3%          | 3        |                    |               |               |                | 0                |                   | 19              |
|            | MONROE          | 3             | 2             |                |                | 5        |                    |               |               |                | 0                |                   |                 |
|            | MONTGOMERY      | 8             | 2             |                | 83.3%          | 12       | 11                 | 1             |               |                | 0                |                   | 20              |
|            | OSAGE           | 5             | 0             |                | 100.0%         | 4        | 4                  | 0             |               |                | 0                |                   | 18              |
|            | PIKE            | 8             | 2             |                | 50.0%          | 4        | 4                  |               |               |                | 0                |                   | 23              |
|            | RALLS           | 4             | 3             |                | 40.0%          | 5        |                    |               |               |                | 0                |                   | 25              |
|            | RANDOLPH        | 25            | 6             |                | 53.8%          | 13       |                    |               |               |                | 0                |                   |                 |
|            | SCHUYLER        | 4             | 2             |                | 50.0%          | 4        | 4                  |               |               |                | 0                |                   |                 |
|            | SCOTLAND        | 0             | 0             |                |                | 0        |                    |               |               |                | 0                |                   | 0               |
|            | SHELBY          | 0             | 0             | _              |                | 0        | 0                  |               |               |                | 0                |                   | 0               |
|            | WARREN          | 13            | 6             |                | 57.1%          | 14       | 14                 | 0             |               |                | 0                |                   | 14              |
| OF DEGICE: | NE TOTAL        | 333           | 151           | 155            | 50.7%          | 306      | 289                | 16            |               | 0              | 0                |                   | 18              |
| SE REGION  | BOLLINGER       | 6             | 2             |                | 60.0%          | 5        | 5                  | 0             |               |                | 0                |                   |                 |
|            | BUTLER          | 43            | 25            | 17             | 40.5%          | 42       | 38                 |               |               | 0              | 0                |                   |                 |
|            | CAPTER          | 36            | 18            |                | 60.0%          | 45<br>4  |                    |               |               | 0              | 0                |                   | 17<br>16        |
| <u> </u>   | CRAWEORD        | 4             | 2             |                | 50.0%          |          | 4                  | _             |               |                | 0                |                   |                 |
| -          | CRAWFORD        | 22            | 11<br>7       | 5              | 31.3%          | 16       |                    |               |               |                | 0                |                   | 19              |
| -          | DENT<br>DUNKLIN | 14<br>41      | 26            | 8<br>17        | 53.3%<br>39.5% | 15<br>43 | 13<br>43           |               |               |                | 0                |                   | 21<br>17        |
| <b> </b>   | HOWELL          | 27            | 12            |                | 39.5%<br>57.1% | 28       | 28                 |               |               |                | 0                |                   |                 |
| -          | IRON            | 5             | 3             | 16<br>5        |                | 28<br>8  |                    | _             |               |                | 0                |                   |                 |
| -          | MADISON         | 7             | 5             |                | 28.6%          | 7        | 8<br>7             | 0             |               |                | 0                |                   | 16              |
| -          | MARIES          | 3             | 1             |                |                | 1        | 1                  | 0             |               |                | 0                |                   | 18              |
|            | IVIARIES        | 3             | 1             | U              | 0.0%           | 1        | ]                  | U             | U             | U              | U                | 0.0%              | 18              |

### TABLE 2 TEMPORARY ASSISTANCE APPLICATIONS AUGUST 2016

|             |                 |          |               |       |                |       |                    |      |                   |        |          |         | •       |
|-------------|-----------------|----------|---------------|-------|----------------|-------|--------------------|------|-------------------|--------|----------|---------|---------|
|             |                 | #        | #             | #     | PERCENT        | TOTAL | DAYS<br>30 OR LESS |      | LICATION<br>46-90 | RESOLU | OVER 105 | 0/ OVED | AVERAGE |
|             |                 |          | #<br>APPROVED | **    | _              | _     |                    | DAYS | DAYS              | DAYS   | DAYS     | 45 DAYS | DAYS    |
| SE REGION   | MISSISSIPPI     | 19       | 8             | 7     | 46.7%          | 15    |                    | 1    |                   |        |          | 1       | 16      |
|             | NEW MADRID      | 18       | 13            | 10    | 43.5%          | 23    | 21                 | 1    | 1                 | 0      | C        | 4.3%    | 21      |
|             | OREGON          | 10       | 3             | 5     | 62.5%          | 8     |                    | 0    | 0                 | 0      | 0        | 0.0%    | 20      |
|             | PEMISCOT        | 30       | 16            | 8     | 33.3%          | 24    | 21                 | 3    | 0                 | 0      | 0        | 0.0%    | 17      |
|             | PERRY           | 11       | 7             | 4     | 36.4%          | 11    | 11                 | 0    |                   |        |          |         | 10      |
|             | PHELPS          | 21       | 5             | 10    | 66.7%          | 15    |                    | _    |                   |        | ł        |         | 20      |
|             | PULASKI         | 9        | 2             | 6     | 75.0%          | 8     | _                  | 1    | _                 |        |          |         | 29      |
|             | REYNOLDS        | 3        | 3             | 0     | 0.0%           | 3     |                    | 1    |                   |        |          |         | 23      |
|             | RIPLEY          | 10       | 2             | 5     | 71.4%          | 7     |                    | 0    |                   |        |          |         | 23      |
|             | ST FRANCOIS     | 57       | 18            | 21    | 53.8%          | 39    | ·                  | 1    |                   |        |          |         | 17      |
|             | STE GENEVIEVE   | 7        | 6             | 2     | 25.0%          | 8     |                    | 0    | _                 |        |          |         | 11      |
|             | SCOTT           | 47       | 18            | 17    | 48.6%          | 35    |                    | 0    | _                 |        |          |         | 16      |
|             |                 | 5        | 3             | 17    |                | 4     |                    | 0    |                   | _      |          |         | 18      |
|             | SHANNON         | 21       | 9             | 12    | 25.0%<br>57.1% | 21    | 19                 | 2    |                   |        |          |         | 17      |
|             | STODDARD        |          |               |       |                |       |                    |      | _                 |        |          |         |         |
|             | TEXAS           | 24       | 5             | 12    | 70.6%          | 17    |                    | 0    |                   |        |          |         | 18      |
|             | WASHINGTON      | 23       | 11            | 10    | 47.6%          | 21    | 19                 | 1    |                   | 0      |          |         | 18      |
| ļ           | WAYNE           | 8        | 2             | 4     | 66.7%          | 6     | _                  | 0    |                   |        |          |         | 18      |
| ļ           | WRIGHT          | 21       | 5             | 8     | 61.5%          | 13    |                    | 0    | 0                 | 0      |          |         | 17      |
| 0           | SE TOTAL        | 552      | 248           | 244   | 49.6%          | 492   | 468                | 20   | 4                 | 0      |          |         | 18      |
| SW REGION   | BARRY           | 25       | 12            | 5     | 29.4%          | 17    | 17                 | 0    |                   |        |          |         | 14      |
|             | BARTON          | 7        | 2             | 1     | 33.3%          | 3     |                    | 0    |                   | _      |          |         | 27      |
|             | BATES           | 17       | 2             | 5     | 71.4%          | 7     | ·                  | 0    |                   |        |          |         | 18      |
|             | BENTON          | 11       | 5             | 3     | 37.5%          | 8     |                    |      | _                 |        |          |         | 21      |
|             | CAMDEN          | 18       | 6             | 7     | 53.8%          | 13    | 12                 | 1    | 0                 | 0      |          |         | 24      |
|             | CEDAR           | 5        | 3             | 2     | 40.0%          | 5     | 5                  | 0    | 0                 | 0      | 0        | 0.0%    | 15      |
|             | CHRISTIAN       | 29       | 10            | 17    | 63.0%          | 27    | 24                 | 2    | 1                 | 0      | 0        | 3.7%    | 18      |
|             | DADE            | 2        | 1             | 1     | 50.0%          | 2     | 2                  | 0    |                   |        | 0        | 0.0%    | 4       |
|             | DALLAS          | 9        | 2             | 7     | 77.8%          | 9     | 8                  | 1    | 0                 | 0      | 0        | 0.0%    | 21      |
|             | DOUGLAS         | 11       | 4             | 4     | 50.0%          | 8     | 8                  | 0    | 0                 | 0      | 0        | 0.0%    | 19      |
|             | GREENE          | 126      | 50            | 43    | 46.2%          | 93    | 87                 | 6    | 0                 | 0      | 0        | 0.0%    | 18      |
|             | HENRY           | 13       | 6             | 2     | 25.0%          | 8     | 8                  | 0    | 0                 | 0      | 0        | 0.0%    | 9       |
|             | HICKORY         | 5        | 2             | 2     | 50.0%          | 4     | 4                  | 0    | 0                 | 0      | 0        | 0.0%    | 13      |
|             | JASPER          | 44       | 21            | 20    | 48.8%          | 41    | 36                 | 5    | 0                 | 0      | 0        | 0.0%    | 24      |
|             | LACLEDE         | 21       | 8             | 9     | 52.9%          | 17    | 17                 | 0    | 0                 | 0      | 0        | 0.0%    | 12      |
|             | LAWRENCE        | 11       | 9             | 7     | 43.8%          | 16    | 15                 | 1    | 0                 | 0      | 0        | 0.0%    | 18      |
|             | MCDONALD        | 8        | 4             | 5     | 55.6%          | 9     | 9                  | 0    | 0                 | 0      | 0        | 0.0%    | 21      |
|             | MILLER          | 9        | 5             | 3     | 37.5%          | 8     | 7                  | 1    | 0                 | 0      | 0        | 0.0%    | 20      |
|             | MORGAN          | 4        | 5             | 3     | 37.5%          | 8     | 8                  | 0    | 0                 | 0      | 0        | 0.0%    | 18      |
|             | NEWTON          | 20       | 10            | 14    | 58.3%          | 24    | 22                 | 2    | 0                 | 0      | 0        | 0.0%    | 20      |
|             | OZARK           | 4        | 1             | 0     | 0.0%           | 1     | 1                  | 0    | 0                 | 0      | 0        | 0.0%    | 2       |
|             | POLK            | 20       | 6             | 5     | 45.5%          | 11    | 11                 | 0    | 0                 | 0      | 0        | 0.0%    | 11      |
|             | ST CLAIR        | 3        | 2             | 4     | 66.7%          | 6     |                    | 1    |                   | 0      |          |         | 26      |
|             | STONE           | 5        | 4             | 1     | 20.0%          | 5     |                    |      | 0                 |        |          |         |         |
|             | TANEY           | 19       | 12            | 14    | 53.8%          | 26    |                    |      | 0                 |        |          |         |         |
|             | VERNON          | 18       | 6             |       | 45.5%          | 11    |                    |      |                   |        |          |         |         |
|             | WEBSTER         | 18       | 6             |       | 45.5%          | 11    | 11                 | 0    |                   |        |          |         | 17      |
|             | SW TOTAL        | 482      | 204           | 194   | 48.7%          | 398   |                    | 24   |                   |        |          |         | 18      |
| KC REGION   | ANDREW          | 1        | 0             |       |                | 0     |                    |      |                   |        |          |         | 0       |
|             | BUCHANAN        | 54       | 17            | 26    | 60.5%          | 43    |                    | 3    |                   |        |          |         | 20      |
|             | CLAY            | 76       | 31            | 28    | 47.5%          | 59    |                    | 1    |                   |        |          |         | 20      |
|             | DE KALB         | 2        | 2             | 1     | 33.3%          | 3     |                    |      | _                 |        |          |         |         |
|             | JACKSON         | 425      | 223           | 195   | 46.7%          | 418   |                    | 12   |                   | 0      |          |         | 17      |
|             | PLATTE          | 23       | 11            | 12    | 52.2%          | 23    |                    | 0    |                   | 0      |          |         | 17      |
|             | KC TOTAL        | 581      | 284           | 262   | 48.0%          | 546   |                    | 16   |                   |        |          |         | 17      |
| STL REGION  |                 | 45       | 13            | 202   | 64.9%          | 37    | 35                 | 2    |                   |        |          |         | 15      |
| OT L KEGION | JEFFERSON       | 59       | 36            | 26    | 41.9%          | 62    |                    |      |                   | 0      |          |         |         |
|             |                 | 59<br>57 |               |       |                | 65    |                    |      |                   |        |          |         | 14      |
|             | ST CHARLES      |          | 36            | 29    | 44.6%          |       |                    | _    |                   |        |          | -       |         |
|             | ST LOUIS COUNTY | 382      | 179           | 158   | 46.9%          | 337   | 327                | 8    |                   |        |          |         | 15      |
|             | ST LOUIS CITY   | 360      | 177           | 144   | 44.9%          | 321   | 316                |      |                   |        |          |         | 14      |
| 074754055   | STL TOTAL       | 903      | 441           | 381   | 46.4%          | 822   | 803                | 16   |                   |        |          |         | 15      |
| STATEWIDE   |                 | 3,053    | 1,416         | 1,323 | 48.3%          | 2,739 | 2,622              | 102  | 14                | 0      | 1        | 0.5%    | 17      |

## TABLE 3 TEMPORARY ASSISTANCE FAMILIES AND PAYMENTS AUGUST 2016

|             |                | CHILD ONLY | ONE PARENT | TWO PARENT | TOTAL      | TOTAL               | AVE PAYMENT            | TEB        | TEB              |
|-------------|----------------|------------|------------|------------|------------|---------------------|------------------------|------------|------------------|
| NW REGION   | ATCHISON       | FAMILIES 3 | FAMILIES 3 | FAMILIES 1 | FAMILIES 7 | PAYMENTS<br>\$1,404 | PER FAMILY<br>\$200.57 | FAMILIES 1 | PAYMENTS<br>\$50 |
| IVW INCOION | CALDWELL       | 7          | 7          | 0          | 14         | \$3,603             | \$257.36               | 2          |                  |
|             | CARROLL        | 13         | 12         | 2          | 27         | \$5,337             | \$197.67               | 1          | \$50             |
|             | CASS           | 47         | 85         | 7          | 139        | \$32,723            | \$235.42               | 30         | \$1,500          |
|             | CHARITON       | 6          | 6          | 1          | 13         | \$3,043             | \$234.08               | 0          | . ,              |
|             | CLINTON        | 9          | 20         | 2          | 31         | \$7,223             | \$233.00               | 2          | \$100            |
|             | COOPER         | 18         | 11         | 1          | 30         | \$6,642             | \$221.40               | 3          | \$150            |
|             | DAVIESS        | 7          | 9          | 1          | 17         | \$3,795             | \$223.24               | 1          | \$50             |
|             | GENTRY         | 3          | 1          | 0          | 4          | \$896               | \$224.00               | 0          |                  |
|             | GRUNDY         | 16         | 14         | 3          | 33         | \$7,392             | \$224.00               | 3          |                  |
|             | HARRISON       | 9          | 16         | 2          | 27         | \$6,637             | \$245.81               | 1          | \$50             |
|             | HOLT           | 1          | 3          | 0          | 4          | \$814               | \$203.50               | 0          |                  |
|             | JOHNSON        | 22         | 35         | 3          | 60         | \$13,696            | \$228.27               | 8          |                  |
|             | LAFAYETTE      | 26         | 26         | 0          | 52         | \$10,855            | \$208.75               | 7          | \$400            |
|             | LINN           | 15         | 9          | 3          | 27         | \$5,783             | \$214.19               | 2          | \$100            |
|             | LIVINGSTON     | 6          | 11         | 3          | 20         | \$5,541             | \$277.05               | 0          | \$0              |
|             | MERCER         | 2          | 5          | 0          | 7          | \$1,380             | \$197.14               | 1          | \$50             |
|             | NODAWAY        | 3          | 8          | 2          | 13         | \$3,036             | \$233.54               | 1          | \$50             |
|             | PETTIS         | 70         | 71         | 4          | 145        | \$33,376            | \$230.18               | 11         | \$550            |
|             | PUTNAM         | 4          | 4          | 0          | 8          | \$2,008             | \$251.00               | 0          | -                |
|             | RAY            | 26         | 17         | 0          | 43         | \$9,366             | \$217.81               | 2          | \$100            |
|             | SALINE         | 42         | 17         | 3          | 62         | \$15,696            | \$253.16               | 5          | \$250            |
|             | SULLIVAN       | 7          | 13         | 1          | 21         | \$5,720             | \$272.38               | 2          | \$100            |
|             | WORTH          | 0          | 1          | 1          | 2          | \$626               | \$313.00               | 0          | \$0              |
|             | NW TOTAL       | 362        | 404        | 40         | 806        | \$186,592           | \$231.50               | 83         | \$4,200          |
| NE REGION   | ADAIR          | 14         | 31         | 2          | 47         | \$11,097            | \$236.11               | 1          | \$50             |
|             | AUDRAIN        | 35         | 45         | 2          | 82         | \$19,573            | \$238.70               | 3          | \$150            |
|             | BOONE          | 169        | 169        | 11         | 349        | \$77,864            | \$223.11               | 32         | \$1,600          |
|             | CALLAWAY       | 34         | 51         | 3          | 88         | \$19,743            | \$224.35               | 9          | \$450            |
|             | CLARK          | 7          | 7          | 1          | 15         | \$3,736             | \$249.07               | 0          | \$0              |
|             | COLE           | 72         | 91         | 4          | 167        | \$37,776            | \$226.20               | 15         | \$750            |
|             | GASCONADE      | 7          | 12         | 2          | 21         | \$5,007             | \$238.43               | 1          | \$50             |
|             | HOWARD         | 7          | 9          | 3          | 19         | \$4,812             | \$253.26               | 6          | \$300            |
|             | KNOX           | 2          | 0          | 0          | 2          | \$272               | \$136.00               | 0          | \$0              |
|             | LEWIS          | 10         | 7          | 0          | 17         | \$3,805             | \$223.82               | 1          | \$50             |
|             | LINCOLN        | 54         | 65         | 6          | 125        | \$28,109            | \$224.87               | 12         | \$600            |
|             | MACON          | 8          | 14         | 1          | 23         | \$5,350             | \$232.61               | 1          | \$50             |
|             | MARION         | 33         | 52         | 4          | 89         | \$21,064            | \$236.67               | 5          | \$250            |
|             | MONITEAU       | 17         | 11         | 0          | 28         | \$6,128             | \$218.86               | 1          | \$50             |
|             | MONROE         | 10         | 11         | 0          | 21         | \$5,355             | \$255.00               | 3          | \$150            |
|             | MONTGOMERY     | 13         | 11         | 2          | 26         | \$6,383             | \$245.50               | 2          | \$100            |
|             | OSAGE          | 2          | 6          | 1          | 9          | \$2,158             | \$239.78               | 2          | \$100            |
|             | PIKE           | 19         | 21         | 5          | 45         | \$10,248            | \$227.73               | 2          | \$100            |
|             | RALLS          | 10         | 9          | 0          | 19         | \$4,371             | \$230.05               | 0          | \$0              |
|             | RANDOLPH       | 45         | 42         | 5          | 92         | \$21,383            | \$232.42               | 5          | \$250            |
|             | SCHUYLER       | 4          | 4          | 0          | 8          | \$1,588             | \$198.50               | 0          | \$0              |
|             | SCOTLAND       | 2          | 6          | 0          | 8          | \$2,076             | \$259.50               | 0          | \$0              |
|             | SHELBY         | 2          | 1          | 0          | 3          | \$614               | \$204.67               | 1          | \$50             |
|             | WARREN         | 45         | 43         | 1          | 89         | \$20,581            | \$231.25               | 3          | \$150            |
|             | NE TOTAL       | 621        | 718        | 53         | 1,392      | \$319,093           | \$229.23               | 105        | \$5,250          |
| SE REGION   | BOLLINGER      | 11         | 22         | 2          | 35         | \$9,217             | \$263.34               | 1          | \$50             |
|             | BUTLER         | 92         | 86         | 7          | 185        | \$39,518            | \$213.61               | 18         | \$900            |
|             | CAPE GIRARDEAU | 83         | 94         | 10         | 187        | \$42,514            | \$227.35               | 17         | \$850            |
|             | CARTER         | 10         | 8          | 2          | 20         | \$3,578             | \$178.90               | 1          | \$50             |
|             | CRAWFORD       | 34         | 36         | 2          | 72         | \$15,132            | \$210.17               | 9          | \$450            |
|             | DENT           | 26         | 33         | 2          | 61         | \$14,662            | \$240.36               | 4          | \$200            |
|             | DUNKLIN        | 156        | 122        | 6          | 284        | \$65,269            | \$229.82               | 21         | \$1,050          |
|             | HOWELL         | 75         | 69         | 9          | 153        | \$34,353            | \$224.53               |            | \$350            |
|             | IRON           | 13         | 10         | 6          | 29         | \$6,087             | \$209.90               |            | \$150            |
|             | MADISON        | 23         | 22         | 5          |            | \$11,663            | \$233.26               |            |                  |
|             | MARIES         | 5          | 5          | 0          | 10         | \$2,241             | \$224.10               |            |                  |

## TABLE 3 TEMPORARY ASSISTANCE FAMILIES AND PAYMENTS AUGUST 2016

|             |                               | CHILD ONLY   | ONE PARENT   | TWO PARENT | TOTAL        | TOTAL                    | AVE PAYMENT          | TEB      | TEB                 |
|-------------|-------------------------------|--------------|--------------|------------|--------------|--------------------------|----------------------|----------|---------------------|
|             |                               | FAMILIES     | FAMILIES     | FAMILIES   | FAMILIES     | PAYMENTS                 | PER FAMILY           | FAMILIES | PAYMENTS            |
| SE REGION   | MISSISSIPPI                   | 36           | 42           | 1          | 79           | \$17,763                 | \$224.85             | 5        |                     |
|             | NEW MADRID                    | 49           | 38           | 4          | 91           | \$18,208                 | \$200.09             | 10       | \$500               |
|             | OREGON                        | 33           | 16           | 1          | 50           | \$11,873                 | \$237.46             |          | \$50                |
|             | PEMISCOT                      | 76           | 65           | 3          | 144          | \$31,305                 | \$217.40             | 17       | \$850               |
|             | PERRY                         | 12           | 13           | 1          | 26           | \$5,467                  | \$210.27             | 4        | \$200               |
|             | PHELPS                        | 33           | 29           | 7          | 69           | \$15,758                 | \$228.38             | 1        | \$50                |
|             | PULASKI                       | 32           | 46           | 1          | 79           | \$17,001                 | \$215.20             | 2        | \$100               |
|             | REYNOLDS                      | 7            | 8            | 0          | 15           | \$3,105                  | \$207.00             | 2        | \$100               |
|             | RIPLEY                        | 35           | 40           | 2          | 77           | \$17,453<br>\$54,047     | \$226.66             | 4        | \$200               |
|             | ST FRANCOIS<br>STE GENEVIEVE  | 121<br>15    | 105<br>17    | 10         | 236<br>34    | \$51,017                 | \$216.17<br>\$226.24 | 14       | \$700<br>\$0        |
|             |                               | 128          |              | 10         | 229          | \$7,692<br>\$40,096      | , -                  | 21       |                     |
|             | SCOTT<br>SHANNON              | 11           | 91<br>17     | 4          | 32           | \$49,086<br>\$7,499      | \$214.35<br>\$234.34 | 0        | \$1,050<br>\$0      |
|             | STODDARD                      | 36           | 44           | 7          | 87           | \$17,499<br>\$17,986     | \$206.74             | 5        | \$250               |
|             | TEXAS                         | 40           | 33           | 2          | 75           | \$17,986                 | \$200.74             | 5        | \$250<br>\$250      |
|             | WASHINGTON                    | 58           | 54           | 10         | 122          | \$25,970                 | \$217.01             | 5        | \$250               |
|             | WAYNE                         | 20           | 10           | 0          | 30           | \$6,440                  | \$214.67             | 1        | \$50                |
|             | WRIGHT                        | 31           | 35           | 6          | 72           | \$15,613                 | \$216.85             | 4        | \$200               |
|             | SE TOTAL                      | 1,301        | 1,210        | 122        | 2,633        | \$579,746                | \$220.18             | 186      | \$9,300             |
| SW REGION   | BARRY                         | 46           | 46           | 8          | 100          | \$23,023                 | \$230.23             | 5        | . ,                 |
| OW REGION   | BARTON                        | 14           | 11           | 1          | 26           | \$5,629                  | \$216.50             | 0        | \$0                 |
|             | BATES                         | 15           | 13           | 1          | 29           | \$6,963                  | \$240.10             | 1        | \$50                |
|             | BENTON                        | 34           | 22           | 1          | 57           | \$11,048                 | \$193.82             | 3        |                     |
|             | CAMDEN                        | 23           | 38           | 2          | 63           | \$14,374                 | \$228.16             | 7        | \$350               |
|             | CEDAR                         | 18           | 20           | 3          | 41           | \$9,302                  | \$226.88             | 2        | \$100               |
|             | CHRISTIAN                     | 40           | 45           | 10         | 95           | \$21,486                 | \$226.17             | 8        | ·                   |
|             | DADE                          | 7            | 8            | 0          | 15           | \$3,347                  | \$223.13             | 0        | \$0                 |
|             | DALLAS                        | 22           | 9            | 2          | 33           | \$6,984                  | \$211.64             | 4        | \$200               |
|             | DOUGLAS                       | 12           | 18           | 2          | 32           | \$7,392                  | \$231.00             | 1        | \$50                |
|             | GREENE                        | 208          | 294          | 33         | 535          | \$119,666                | \$223.67             | 53       | \$2,650             |
|             | HENRY                         | 33           | 34           | 5          | 72           | \$15,942                 | \$221.42             | 5        | \$250               |
|             | HICKORY                       | 11           | 4            | 1          | 16           | \$2,762                  | \$172.63             | 3        | \$150               |
|             | JASPER                        | 115          | 110          | 15         | 240          | \$56,360                 | \$234.83             | 21       | \$1,050             |
|             | LACLEDE                       | 48           | 52           | 9          | 109          | \$23,946                 | \$219.69             | 7        | \$350               |
|             | LAWRENCE                      | 32           | 34           | 3          | 69           | \$16,588                 | \$240.41             | 7        | \$350               |
|             | MCDONALD                      | 40           | 17           | 3          | 60           | \$14,179                 | \$236.32             | 3        | \$150               |
|             | MILLER                        | 33           | 27           | 4          | 64           | \$13,937                 | \$217.77             | 1        | \$50                |
|             | MORGAN                        | 19           | 21           | 2          | 42           | \$9,355                  | \$222.74             | 2        | \$100               |
|             | NEWTON                        | 47           | 55           | 8          | 110          | \$26,573                 | \$241.57             |          |                     |
|             | OZARK                         | 10           | 10           | 1          | 21           | \$4,893                  | \$233.00             | 3        | \$150               |
|             | POLK                          | 28           | 24           | 3          | 55           | \$11,981                 | \$217.84             |          |                     |
|             | ST CLAIR                      | 8            | 10           | 2          | 20           | \$4,886                  | \$244.30             |          |                     |
|             | STONE                         | 20           | 22           | 0          | 42           | \$8,794                  | \$209.38             |          | + -                 |
|             | TANEY                         | 46           | 47           | 3          | 96           | \$21,580                 | \$224.79             |          |                     |
|             | VERNON                        | 27           | 30           | 0          | 57           | \$11,672                 | \$204.77             | 6        |                     |
|             | WEBSTER                       | 42           | 37           | 9          | 88           | \$19,017                 | \$216.10             |          | +                   |
| 100 550:5:: | SW TOTAL                      | 998          | 1,058        | 131        | 2,187        | \$491,679                | \$224.82             |          | \$8,600             |
| KC REGION   | ANDREW                        | 10           | 7            | 0          | 17           | \$4,099                  | \$241.12             | 1        | \$50                |
|             | BUCHANAN                      | 129          | 128          | 11         | 268          | \$66,375                 | \$247.67             | 20       |                     |
|             | CLAY                          | 85           | 127          | 20         | 232          | \$54,040<br>\$4,474      | \$232.93             | 31       | . ,                 |
|             | DE KALB                       | 3            | 10           | 3          | 16           | \$4,174                  | \$260.88             |          |                     |
|             | JACKSON                       | 875          | 1,324        | 70         | 2,269        | \$528,974                | \$233.13             | 200      |                     |
|             | PLATTE                        | 33           | 1 633        | 100        | 74           | \$17,834<br>\$675,406    | \$241.00             |          | +                   |
| STI DECION  | KC TOTAL                      | 1,135        | 1,633        | 108        | 2,876        | \$675,496                | \$234.87             | 266      |                     |
| STL REGION  | FRANKLIN                      | 84<br>99     | 92<br>157    | 9          | 180          | \$40,080<br>\$60,361     | \$222.67<br>\$227.40 | 12<br>19 | \$600<br>\$050      |
|             | JEFFERSON<br>ST.CHARLES       |              |              |            | 265          | \$60,261<br>\$67,236     | \$227.40             |          | ·                   |
|             | ST CHARLES<br>ST LOUIS COUNTY | 112<br>731   | 167<br>1,070 | 15<br>46   | 294<br>1 947 | \$67,236<br>\$411,823    | \$228.69<br>\$222.97 | 21       | \$1,050<br>\$10,100 |
|             |                               |              | ,            |            | 1,847        |                          |                      | 201      | \$10,100<br>\$7,400 |
| -           | ST LOUIS CITY                 | 889<br>1 015 | 1,108        | 80<br>154  | 2,077        | \$467,622<br>\$1,047,022 | \$225.14<br>\$224.54 | 147      | \$7,400<br>\$30,100 |
| CTATEMEDE   | STL TOTAL                     | 1,915        | 2,594        |            | 4,663        | \$1,047,022              | \$224.54             | 400      |                     |
| STATEWIDE   |                               | 6,332        | 7,617        | 608        | 14,557       | \$3,299,628              | \$226.67             | 1,212    | \$60,750            |

## TABLE 4 TEMPORARY ASSISTANCE FAMILIES AND PERSONS RECEIVING CASH AUGUST 2016

|              |                   | FAMILIES<br>RECEIVING | CHILDREN<br>RECEIVING | PARENTS/<br>CARETAKERS<br>RECEIVING | PERSONS<br>RECEIVING | TEB<br>FAMILIES<br>RECEIVING | TEB<br>CHILDREN<br>RECEIVING | TEB<br>PARENTS/<br>CARETAKERS | TEB<br>PERSONS<br>RECEIVING | TOTAL<br>TA & TEB<br>PERSONS |
|--------------|-------------------|-----------------------|-----------------------|-------------------------------------|----------------------|------------------------------|------------------------------|-------------------------------|-----------------------------|------------------------------|
| NW REGION    | ATCHISON          | 7                     | 9                     | 5                                   | 14                   | 1                            | 1                            | 1                             | 2                           | 16                           |
|              | CALDWELL          | 14                    | 33                    | 7                                   | 40                   | 2                            | 4                            | 2                             | 6                           | 46                           |
|              | CARROLL           | 27                    | 49                    | 16                                  | 65                   | 1                            | 1                            | 0                             | 1                           | 66                           |
|              | CASS              | 139                   | 242                   | 98                                  | 340                  | 30                           |                              | 30                            |                             | 426                          |
|              | CHARITON          | 13                    | 22                    | 8                                   | 30                   | 0                            | _                            | _                             | _                           | 30                           |
|              | CLINTON           | 31                    | 53                    | 24                                  | 77                   | 2                            | -                            | 2                             |                             | 83                           |
|              | COOPER            | 30                    | 52                    | 13                                  | 65                   | 3                            |                              |                               |                             | 73                           |
|              | DAVIESS           | 17                    | 33                    | 11                                  | 44                   | 1                            |                              |                               |                             | 48                           |
|              | GENTRY            | 4                     | 7                     | 1                                   | 8                    | 0                            | _                            | -                             | _                           | _                            |
|              | GRUNDY            | 33                    | 49                    | 20                                  | 69                   | 3                            |                              | 3                             |                             | 79                           |
|              | HARRISON          | 27                    | 51                    | 20                                  | 71                   | 1                            | 1                            | 1                             |                             | 73                           |
|              | HOLT              | 4                     | 4                     | 3                                   | 7                    | 0                            | ·                            | _                             | _                           | 7                            |
|              | JOHNSON           | 60                    | 109                   | 41                                  | 150                  | 8                            | 11                           | 8                             |                             | 169                          |
|              | LAFAYETTE         | 52                    | 80                    | 26                                  | 106                  | 7                            |                              | 7                             | _                           | 124                          |
|              | LINN              | 27                    | 44                    | 16                                  | 60                   | 2                            |                              |                               |                             | 65<br>59                     |
|              | LIVINGSTON        | 20                    | 42                    | 17                                  | 59                   | 0                            |                              |                               |                             |                              |
| -            | MERCER<br>NODAWAY | 7<br>13               | 10<br>20              | 5<br>12                             | 15<br>32             | 1                            | 1                            | 1                             |                             | 17                           |
|              | PETTIS            | 145                   | 284                   | 78                                  | 362                  | 11                           | 2<br>18                      | 11                            | 3<br>29                     | 35<br>391                    |
|              | _                 |                       |                       |                                     |                      |                              |                              |                               |                             | 20                           |
| <del> </del> | PUTNAM<br>RAY     | 8<br>43               | 16<br>75              | 4<br>17                             | 20<br>92             | 0<br>2                       | _                            |                               | _                           | 99                           |
|              | SALINE            | 62                    | 117                   | 23                                  | 140                  | 5                            |                              | 5                             |                             | 158                          |
|              | SULLIVAN          | 21                    | 32                    | 15                                  | 47                   | 2                            |                              | 2                             |                             | 53                           |
|              | WORTH             | 2                     | 6                     | 3                                   | 9                    | 0                            |                              | 0                             |                             | 9                            |
|              | NW TOTAL          | 806                   | 1,439                 | 483                                 | 1.922                | 83                           | 150                          | •                             | 232                         | 2,154                        |
| NE REGION    | ADAIR             | 47                    | 75                    | 35                                  | 110                  | 1                            | 3                            |                               |                             | 114                          |
| INE REGION   | AUDRAIN           | 82                    | 140                   | 49                                  | 189                  | 3                            |                              | 3                             |                             | 196                          |
|              | BOONE             | 349                   | 609                   | 191                                 | 800                  | 32                           | 58                           | 31                            | 89                          | 889                          |
|              | CALLAWAY          | 88                    | 134                   | 57                                  | 191                  | 9                            |                              | 9                             |                             | 217                          |
|              | CLARK             | 15                    | 33                    | 9                                   | 42                   | 0                            |                              |                               |                             | 42                           |
|              | COLE              | 167                   | 302                   | 99                                  | 401                  | 15                           | 27                           | 15                            |                             | 443                          |
|              | GASCONADE         | 21                    | 40                    | 16                                  | 56                   | 1                            | 1                            | 1                             |                             | 58                           |
|              | HOWARD            | 19                    | 30                    | 15                                  | 45                   | 6                            |                              | 5                             |                             | 61                           |
|              | KNOX              | 2                     | 2                     | 0                                   | 2                    | 0                            |                              | _                             |                             |                              |
|              | LEWIS             | 17                    | 27                    | 7                                   | 34                   | 1                            | 1                            | 1                             | 2                           | 36                           |
|              | LINCOLN           | 125                   | 215                   | 77                                  | 292                  | 12                           | 23                           | 12                            | 35                          | 327                          |
|              | MACON             | 23                    | 36                    | 16                                  | 52                   | 1                            | 1                            | 1                             | 2                           | 54                           |
|              | MARION            | 89                    | 161                   | 60                                  | 221                  | 5                            | 9                            | 5                             | 14                          | 235                          |
|              | MONITEAU          | 28                    | 51                    | 11                                  | 62                   | 1                            |                              | 1                             |                             | 64                           |
|              | MONROE            | 21                    | 40                    | 11                                  | 51                   | 3                            | 8                            | 3                             | 11                          | 62                           |
|              | MONTGOMERY        | 26                    | 47                    | 15                                  | 62                   | 2                            | 3                            | 2                             | 5                           | 67                           |
|              | OSAGE             | 9                     | 16                    | 8                                   | 24                   | 2                            | 2                            | 2                             | 4                           | 28                           |
|              | PIKE              | 45                    | 78                    | 31                                  | 109                  | 2                            | 2                            | 2                             | 4                           | 113                          |
|              | RALLS             | 19                    | 32                    | 9                                   | 41                   | 0                            | 0                            | 0                             | 0                           | 41                           |
|              | RANDOLPH          | 92                    | 164                   | 52                                  | 216                  | 5                            | 5                            |                               |                             |                              |
|              | SCHUYLER          | 8                     | 11                    | 4                                   | 15                   | 0                            | 0                            | 0                             | 0                           |                              |
|              | SCOTLAND          | 8                     | 11                    | 6                                   | 17                   | 0                            |                              |                               |                             |                              |
|              | SHELBY            | 3                     | 5                     | 1                                   | 6                    |                              | 3                            |                               |                             | 10                           |
|              | WARREN            | 89                    | 156                   | 45                                  | 201                  | 3                            |                              |                               |                             |                              |
|              | NE TOTAL          | 1,392                 | 2,415                 | 824                                 | 3,239                | 105                          |                              |                               |                             | 3,527                        |
| SE REGION    | BOLLINGER         | 35                    | 64                    | 26                                  | 90                   |                              | 2                            |                               |                             | 93                           |
|              | BUTLER            | 185                   | 301                   | 100                                 | 401                  | 18                           |                              |                               |                             |                              |
|              | CAPE GIRARDEAU    | 187                   | 329                   | 114                                 | 443                  | 17                           | -                            |                               |                             | 487                          |
|              | CARTER            | 20                    | 34                    | 11                                  | 45                   |                              | 2                            |                               | _                           | 48                           |
|              | CRAWFORD          | 72                    | 119                   | 40                                  | 159                  | 9                            |                              |                               |                             | 183                          |
|              | DENT              | 61                    | 109                   | 37                                  | 146                  |                              |                              |                               | _                           |                              |
|              | DUNKLIN           | 284                   | 517                   | 134                                 | 651                  | 21                           | 33                           |                               |                             | 705                          |
| <u> </u>     | HOWELL            | 153                   | 260                   | 87                                  | 347                  | 7                            |                              |                               |                             | 364                          |
|              | IRON              | 29                    | 38                    | 22                                  | 60                   |                              |                              | 2                             |                             |                              |
| <u> </u>     | MADISON           | 50                    | 88                    | 32                                  | 120                  | 3                            |                              | 3                             |                             | 127                          |
|              | MARIES            | 10                    | 19                    | 5                                   | 24                   | 1                            | 1                            | 1                             | 2                           | 26                           |

## TABLE 4 TEMPORARY ASSISTANCE FAMILIES AND PERSONS RECEIVING CASH AUGUST 2016

|             |                     | FAMILIES<br>RECEIVING | CHILDREN<br>RECEIVING | PARENTS/<br>CARETAKERS<br>RECEIVING | PERSONS<br>RECEIVING | TEB<br>FAMILIES<br>RECEIVING | TEB<br>CHILDREN<br>RECEIVING | TEB<br>PARENTS/<br>CARETAKERS | TEB<br>PERSONS<br>RECEIVING | TOTAL<br>TA & TEB<br>PERSONS |
|-------------|---------------------|-----------------------|-----------------------|-------------------------------------|----------------------|------------------------------|------------------------------|-------------------------------|-----------------------------|------------------------------|
| SE REGION   | MISSISSIPPI         | 79                    | 155                   | 44                                  | 199                  | 5                            | 9                            | 5                             | 14                          | 213                          |
|             | NEW MADRID          | 91                    | 147                   | 46                                  | 193                  | 10                           | 18                           | 11                            | 29                          | 222                          |
|             | OREGON              | 50                    | 98                    | 18                                  | 116                  | 1                            | 1                            | 1                             | 2                           | 118                          |
|             | PEMISCOT            | 144                   | 263                   | 70                                  | 333                  | 17                           | 26                           | 16                            | 42                          | 375                          |
|             | PERRY               | 26                    | 38                    | 15                                  | 53                   | 4                            | 9                            | 4                             | 13                          | 66                           |
|             | PHELPS              | 69                    | 122                   | 43                                  | 165                  | 1                            | 1                            | 1                             | 2                           | 167                          |
|             | PULASKI             | 79                    | 133                   | 48                                  | 181                  | 2                            | 4                            | 2                             |                             | 187                          |
|             | REYNOLDS            | 15                    | 21                    | 8                                   | 29                   | 2                            | 3                            | 2                             | 5                           | 34                           |
|             | RIPLEY              | 77                    | 134                   | 44                                  | 178                  | 4                            | 4                            | 4                             | 8                           | 186                          |
|             | ST FRANCOIS         | 236                   | 404                   | 125                                 | 529                  | 14                           | 24                           | 15                            | 39                          | 568                          |
|             | STE GENEVIEVE       | 34                    | 61                    | 21                                  | 82                   | 0                            | 0                            | 0                             | 0                           | 82                           |
|             | SCOTT               | 229                   | 406                   | 111                                 | 517                  | 21                           | 30                           | 20                            | 50                          | 567                          |
|             | SHANNON             | 32                    | 60                    | 25                                  | 85                   | 0                            | 0                            | 0                             | 0                           | 85                           |
|             | STODDARD            | 87                    | 144                   | 58                                  | 202                  | 5                            | 10                           | 5                             |                             | 217                          |
|             | TEXAS               | 75                    | 121                   | 37                                  | 158                  | 5                            | 12                           | 5                             |                             | 175                          |
|             | WASHINGTON          | 122                   | 196                   | 74                                  | 270                  | 5                            | 6                            | 4                             |                             | 280                          |
|             | WAYNE               | 30                    | 54                    | 10                                  | 64                   | 1                            | 1                            | 1                             | 2                           | 66                           |
|             | WRIGHT              | 72                    | 120                   | 46                                  | 166                  | 4                            | 7                            | 4                             |                             | 177                          |
|             | SE TOTAL            | 2,633                 | 4,555                 | 1,451                               | 6.006                | 186                          | 302                          | 180                           | 482                         | 6,488                        |
| SW REGION   | BARRY               | 100                   | 179                   | 62                                  | 241                  | 5                            | 11                           | 5                             |                             | 257                          |
| OW REGION   | BARTON              | 26                    | 46                    | 13                                  | 59                   | 0                            |                              | 0                             |                             | 59                           |
|             | BATES               | 29                    | 53                    | 15                                  | 68                   | 1                            | 2                            | 1                             |                             | 71                           |
|             | BENTON              | 57                    | 88                    | 24                                  | 112                  | 3                            |                              | 3                             |                             | 119                          |
|             | CAMDEN              | 63                    | 105                   | 41                                  | 146                  | 7                            | 11                           | 7                             | ·                           | 164                          |
|             | CEDAR               | 41                    | 70                    | 26                                  | 96                   | 2                            | 3                            | 2                             | _                           | 104                          |
|             | CHRISTIAN           | 95                    | 162                   | 65                                  | 227                  | 8                            | 13                           | 8                             | _                           | 248                          |
|             | DADE                | 15                    | 26                    | 8                                   | 34                   | 0                            |                              | 0                             |                             | 34                           |
|             | DALLAS              | 33                    | 52                    | 13                                  | 65                   | 4                            | 7                            | 3                             | _                           | 75                           |
|             | DOUGLAS             | 32                    | 59                    | 22                                  | 81                   | 1                            | 1                            | 1                             | 2                           | 83                           |
|             | GREENE              | 535                   | 850                   | 361                                 | 1,211                | 53                           | 81                           | 51                            | 132                         | 1,343                        |
|             | HENRY               | 72                    | 117                   | 43                                  | 160                  | 5                            | 8                            | 5                             |                             | 1,343                        |
|             | HICKORY             | 16                    | 21                    | 6                                   | 27                   | 3                            | 5                            | 3                             |                             | 35                           |
|             | JASPER              | 240                   | 468                   | 140                                 | 608                  | 21                           | 32                           | 21                            | 53                          | 661                          |
|             | LACLEDE             | 109                   | 190                   | 70                                  | 260                  | 7                            | 16                           | 6                             |                             | 282                          |
|             | LAWRENCE            | 69                    | 127                   | 40                                  | 167                  | 7                            | 9                            | 7                             |                             | 183                          |
|             | MCDONALD            | 60                    | 128                   | 23                                  | 151                  | 3                            | 7                            | 3                             |                             | 161                          |
|             | MILLER              | 64                    | 102                   | 35                                  | 137                  | 1                            | 2                            | 1                             |                             | 140                          |
|             | MORGAN              | 42                    | 70                    |                                     |                      |                              |                              |                               |                             |                              |
|             | NEWTON              | 110                   | 205                   | 71                                  | 276                  |                              |                              | 5                             |                             | 292                          |
|             | OZARK               | 21                    | 37                    | 12                                  | 49                   |                              |                              |                               |                             |                              |
|             | POLK                | 55                    | 84                    | 30                                  | 114                  | 3                            |                              | 3                             |                             | 122                          |
|             | ST CLAIR            | 20                    | 44                    | 14                                  | 58                   | 1                            | 2                            | 1                             |                             | 61                           |
|             | STONE               | 42                    | 64                    | 22                                  | 86                   | 0                            |                              | 0                             |                             | 86                           |
|             | TANEY               | 96                    | 168                   | 53                                  | 221                  | 13                           |                              | 14                            |                             | 259                          |
|             | VERNON              | 96<br>57              | 85                    | 30                                  | 115                  |                              |                              | 6                             |                             | 132                          |
| -           |                     | 88                    | 150                   | 55                                  | 205                  | 8                            |                              | 8                             |                             | 230                          |
|             | WEBSTER<br>SW TOTAL | 2,187                 | 3,750                 | 1,319                               | 5,069                | 172                          | 291                          | 169                           |                             | 5,529                        |
| KC REGION   | ANDREW              | 2,107                 | 3,750                 | 1,319                               | 5,069                | 172                          | 291                          | 109                           |                             | 5,529                        |
|             | BUCHANAN            | 268                   | 507                   | 150                                 | 657                  | 20                           | 37                           | 20                            |                             | 714                          |
|             | CLAY                | 232                   | 392                   | 167                                 | 559                  | 31                           | 57                           | 31                            |                             | 647                          |
| -           | DE KALB             | 232<br>16             | 392                   | 167                                 | 48                   | 2                            | 3                            | 2                             |                             | 53                           |
|             | JACKSON             | 2,269                 | 4,190                 | 1,464                               | 5,654                | 200                          |                              | 201                           |                             | 6,200                        |
|             | PLATTE              | 2,269<br>74           | 136                   | 1,464                               | 181                  | 12                           | 22                           | 12                            |                             | 215                          |
|             | KC TOTAL            | 2,876                 | 5,291                 | 1,849                               | 7,140                | 266                          | 465                          | 267                           | 732                         | 7,872                        |
|             | FRANKLIN            | 2,876                 | 311                   | 1,849                               | 7,140                | 12                           | 465<br>19                    | 12                            |                             | 7,872<br>442                 |
| STL REGION  | JEFFERSON           | 180<br>265            | 451                   | 100                                 | 626                  | 12                           |                              | 12                            |                             | 676                          |
|             |                     | 294                   | 511                   | 175                                 | 708                  | 21                           | 31<br>41                     | 22                            |                             | 771                          |
|             | ST CHARLES          |                       |                       |                                     |                      |                              |                              |                               |                             |                              |
|             | ST LOUIS COUNTY     | 1,847                 | 3,057                 | 1,162                               | 4,219                | 201                          | 338                          | 199                           |                             | 4,756                        |
|             | ST LOUIS CITY       | 2,077                 | 3,591                 | 1,267                               | 4,858                | 147                          | 256                          | 149                           |                             | 5,263                        |
| OTATEVA/IDE | STL TOTAL           | 4,663                 | 7,921                 | 2,901                               | 10,822               | 400                          | 685                          | 401                           | 1,086                       | 11,908                       |
| STATEWIDE   |                     | 14,557                | 25,371                | 8,827                               | 34,198               | 1,212                        | 2,078                        | 1,202                         | 3,280                       | 37,478                       |

DSS MONTHLY MANAGEMENT REPORT / PAGE 13

### TABLE 5 WORK ACTIVITIES OF PERSONS RECEIVING TEMPORARY ASSISTANCE AS OF AUGUST 31, 2016

|           |                   | TOTAL<br>PERSONS<br>ENROLLED | EDUCATION<br>RELATED TO<br>EMPLOYMENT | VOC EDUC<br>AND<br>TRAINING | CWEP/<br>AWEP | ON-THE-JOB<br>TRAINING | JOB<br>SEARCH/<br>READINESS | JOB<br>ENTRY | OTHER |
|-----------|-------------------|------------------------------|---------------------------------------|-----------------------------|---------------|------------------------|-----------------------------|--------------|-------|
| NW REGION | ATCHISON          | 0                            | 0                                     | 0                           | 0             | 0                      | 0                           | _            |       |
|           | CALDWELL          | 0                            | 0                                     | 0                           | 0             | 0                      | 0                           | 0            |       |
|           | CARROLL           | 3                            | 0                                     | 0                           | 0             | 0                      | 1                           | 2            |       |
|           | CASS              | 14                           | 0                                     | 2                           | 0             | 0                      | 8                           |              |       |
|           | CHARITON          | 0                            | 0                                     | 0                           | 0             | 0                      | 0                           | 0            |       |
|           | CLINTON           | 2                            | 0                                     | 0                           | 0             | 0                      | 0                           | 2            |       |
|           | COOPER            | 3                            | 0                                     | 0                           | 0             | 0                      | 2                           | 0            |       |
|           | DAVIESS           | 3                            | 1                                     | 0                           | 0             | 0                      | 0                           | 2            |       |
|           | GENTRY            | 0                            | 0                                     | 0                           | 0             | 0                      | 0                           |              |       |
|           | GRUNDY            | 6                            | 0                                     | 0                           | 0             | 0                      | 3                           | 2            |       |
|           | HARRISON          | 2                            | 0                                     | 0                           | 0             | 0                      | 0                           | 2            |       |
|           | HOLT              | 0                            | 0                                     | 0                           | 0             | 0                      | 0                           | 0            |       |
|           | JOHNSON           | 10                           | 0                                     | 0                           | 0             | 0                      | 1                           | 6            | _     |
|           | LAFAYETTE<br>LINN | 5<br>4                       | 0                                     | 0                           | 0             | 0                      | 1 2                         | 0            |       |
|           | LIVINGSTON        | 6                            | 0                                     | 0                           | 0             | 0                      | 1                           | 2            |       |
|           | MERCER            | 0                            | 0                                     | 0                           | 0             | 0                      | 0                           | 0            |       |
|           | NODAWAY           | 2                            | 0                                     | 0                           | 0             | 0                      | 1                           | 1            | 0     |
|           | PETTIS            | 17                           | 0                                     | 1                           | 2             | 0                      | 2                           | 9            |       |
|           | PUTNAM            | 0                            | 0                                     | 0                           | 0             | 0                      | 0                           | 0            |       |
|           | RAY               | 2                            | 0                                     | 0                           | 0             | 0                      | 0                           | _            |       |
|           | SALINE            | 4                            | 0                                     | 0                           | 0             | 0                      | 0                           |              |       |
|           | SULLIVAN          | 3                            | 0                                     | 0                           | 0             | 0                      | 0                           | 3            |       |
|           | WORTH             | 1                            | 0                                     | 0                           | 0             | 0                      | 0                           | 1            | 0     |
|           | NW TOTAL          | 87                           | 1                                     | 3                           | 2             | 0                      | 22                          | 42           |       |
| NE REGION | ADAIR             | 1                            | 0                                     | 0                           | 0             | 0                      | 0                           |              |       |
|           | AUDRAIN           | 5                            | 0                                     | 1                           | 0             | 0                      | 1                           | 0            |       |
|           | BOONE             | 30                           | 0                                     | 4                           | 0             | 0                      | 1                           | 15           |       |
|           | CALLAWAY          | 5                            | 0                                     | 0                           | 0             | 0                      | 2                           | 3            |       |
|           | CLARK             | 3                            | 0                                     | 0                           | 0             | 0                      | 1                           | 1            | 1     |
|           | COLE              | 13                           | 0                                     | 1                           | 0             | 0                      | 6                           | 5            |       |
|           | GASCONADE         | 1                            | 0                                     | 0                           | 0             | 0                      | 1                           | 0            |       |
|           | HOWARD            | 2                            | 0                                     | 0                           | 0             | 0                      | 1                           | 1            | 0     |
|           | KNOX              | 0                            | 0                                     | 0                           | 0             | 0                      | 0                           | 0            | 0     |
|           | LEWIS             | 0                            | 0                                     | 0                           | 0             | 0                      | 0                           | 0            | 0     |
|           | LINCOLN           | 12                           | 0                                     | 1                           | 0             | 0                      | 10                          | 4            | 0     |
|           | MACON             | 1                            | 0                                     | 0                           | 1             | 0                      | 0                           | 0            | 0     |
|           | MARION            | 14                           | 0                                     | 0                           | 1             | 0                      | 5                           | 7            | 2     |
|           | MONITEAU          | 0                            | 0                                     | 0                           | 0             | 0                      | 0                           | 0            |       |
|           | MONROE            | 2                            | 0                                     | 0                           | 0             | 0                      | 1                           | 1            |       |
|           | MONTGOMERY        | 2                            | 0                                     | 0                           | 0             | 0                      | 2                           | 1            |       |
|           | OSAGE             | 2                            | 0                                     | 0                           | 0             | 0                      | 0                           |              |       |
|           | PIKE              | 3                            | 0                                     | 0                           | 0             | 0                      | 3                           |              |       |
|           | RALLS             | 0                            | 0                                     | 0                           | 0             | 0                      | 0                           |              |       |
|           | RANDOLPH          | 10                           | 0                                     | 2                           | 4             | 0                      | 4                           |              |       |
|           | SCHUYLER          | 1                            | 0                                     | 1                           | 0             | 0                      | 0                           |              |       |
|           | SCOTLAND          | 0                            | 0                                     | 0                           | 0             | 0                      |                             |              |       |
|           | SHELBY            | 0                            | 0                                     | 0                           | 0             | 0                      | 0                           | _            |       |
|           | WARREN            | 5                            | 0                                     | 0                           | 0             | 0                      | 3                           |              |       |
|           | NE TOTAL          | 112                          | 0                                     | 10                          | 6             | 0                      | 41                          | 46           |       |
| SE REGION | BOLLINGER         | 3                            | 0                                     | 1                           | 0             | 0                      | 0                           |              |       |
|           | BUTLER            | 23                           | 0                                     | 1                           | 1             | 0                      |                             |              |       |
|           | CAPE GIRARDEAU    | 16                           | 2                                     | 1                           | 0             | 0                      | 4                           | _            |       |
|           | CARTER            | 0                            | 0                                     | 0                           | 0             | 0                      | 0                           |              |       |
|           | CRAWFORD          | 4                            | 0                                     | 1                           | 1             | 0                      | 3                           |              |       |
|           | DENT              | 8                            | 1                                     | 0                           | 2             | 0                      | 3                           |              |       |
|           | DUNKLIN           | 21                           | 0                                     | 7                           | 1             | 0                      |                             |              |       |
|           | HOWELL            | 14                           | 0                                     | 3                           | 0             | 0                      | 0                           |              |       |
|           | IRON              | 6                            | 0                                     | 1                           | 0             | 0                      | 4                           | 2            |       |
|           | MADISON           | 6                            |                                       | 0                           | 0             | 0                      | 3                           |              |       |
|           | MARIES            | 1                            | 0                                     | 0                           | 0             | 0                      | 1                           | 1            | 1 (   |

NOTE: PARTICIPANTS MAY BE ENROLLED IN MORE THAN ONE ACTIVITY.

### TABLE 5 WORK ACTIVITIES OF PERSONS RECEIVING TEMPORARY ASSISTANCE AS OF AUGUST 31, 2016

|            |                 | TOTAL<br>PERSONS<br>ENROLLED | EDUCATION<br>RELATED TO<br>EMPLOYMENT | VOC EDUC<br>AND<br>TRAINING | CWEP/<br>AWEP | ON-THE-JOB<br>TRAINING | JOB<br>SEARCH/<br>READINESS | JOB<br>ENTRY | OTHER |
|------------|-----------------|------------------------------|---------------------------------------|-----------------------------|---------------|------------------------|-----------------------------|--------------|-------|
| SE REGION  | MISSISSIPPI     | 9                            | 0                                     | 0                           | 0             | 0                      | 1                           | 7            | 2     |
|            | NEW MADRID      | 6                            | 0                                     | 1                           | 0             | 0                      | 1                           | 4            | 0     |
|            | OREGON          | 3                            | 0                                     | 1                           | 1             | 0                      | 0                           | 1            | 1     |
|            | PEMISCOT        | 5                            | 0                                     | 0                           | 0             | 0                      | 0                           | 3            | 3     |
|            | PERRY           | 5                            | 0                                     | 1                           | 0             | 0                      | 2                           | 2            | 0     |
|            | PHELPS          | 9                            | 0                                     | 2                           | 0             | 0                      | 8                           | 4            | 0     |
|            | PULASKI         | 6                            | 0                                     | 0                           | 3             | 0                      | 2                           | 3            | 0     |
|            | REYNOLDS        | 2                            | 1                                     | 0                           | 0             | 0                      | 1                           | 0            | 0     |
|            | RIPLEY          | 6                            | 0                                     | 2                           | 1             | 0                      | 0                           | 4            | 1     |
|            | ST FRANCOIS     | 14                           | 1                                     | 1                           | 0             | 0                      | 4                           | 7            | 4     |
|            | STE GENEVIEVE   | 3                            | 0                                     | 0                           | 0             | 0                      | 0                           | 4            | 0     |
|            | SCOTT           | 9                            | 0                                     | 0                           | 1             | 0                      | 1                           | 6            | 1     |
|            | SHANNON         | 3                            | 0                                     | 1                           | 0             | 0                      | 1                           | 1            | 0     |
|            | STODDARD        | 8                            | 0                                     | 0                           | 1             | 0                      | 1                           | 6            | 2     |
|            | TEXAS           | 6                            | 0                                     | 0                           | 1             | 0                      | 1                           | 4            | 2     |
|            | WASHINGTON      | 14                           | 0                                     | 1                           | 2             | 0                      | 6                           | 5            | 5     |
|            | WAYNE           | 4                            | 0                                     | 0                           | 0             | 0                      | 1                           | 2            | 1     |
|            | WRIGHT          | 7                            | 0                                     | 2                           | 1             | 0                      | 1                           | 5            | 2     |
|            | SE TOTAL        | 221                          | 5                                     | 27                          | 16            | 0                      | 57                          | 107          | 57    |
| SW REGION  | BARRY           | 10                           | 0                                     | 0                           | 1             | 0                      | 6                           | 4            | 3     |
|            | BARTON          | 3                            | 0                                     | 0                           | 1             | 0                      | 1                           | 2            |       |
|            | BATES           | 1                            | 0                                     | 0                           | 0             | 0                      | 1                           | 0            | 0     |
|            | BENTON          | 2                            | 0                                     | 0                           | 0             | 0                      | 2                           | 0            | 0     |
|            | CAMDEN          | 4                            | 0                                     | 0                           | 1             | 0                      | 2                           | 1            | 0     |
|            | CEDAR           | 1                            | 0                                     | 0                           | 0             | 0                      | 0                           | 1            | 0     |
|            | CHRISTIAN       | 7                            | 0                                     | 0                           | 0             | 0                      | 1                           | 4            | 2     |
|            | DADE            | 0                            | 0                                     | 0                           | 0             | 0                      | 0                           | 0            |       |
|            | DALLAS          | 0                            | 0                                     | 0                           | 0             | 0                      | 0                           | 0            |       |
|            | DOUGLAS         | 2                            | 0                                     | 0                           | 1             | 0                      | 1                           | 0            | 0     |
|            | GREENE          | 60                           | 0                                     | 10                          | 1             | 0                      | 9                           | 26           | 18    |
|            | HENRY           | 6                            | 0                                     | 0                           | 0             | 0                      | 4                           | 4            | 0     |
|            | HICKORY         | 1                            | 0                                     | 0                           | 0             | 0                      | 0                           | 1            | 0     |
|            | JASPER          | 23                           | 0                                     | 2                           | 1             | 0                      | 5                           | 14           | 7     |
|            | LACLEDE         | 14                           | 0                                     | 1                           | 2             | 0                      | 13                          | 0            |       |
|            | LAWRENCE        | 9                            | 1                                     | 0                           | 1             | 0                      | 6                           |              |       |
|            | MCDONALD        | 1                            | 0                                     | 0                           | 0             | 0                      | 1                           | 0            |       |
|            | MILLER          | 8                            | 0                                     | 0                           | 2             | 0                      | 7                           | 2            |       |
|            | MORGAN          | 2                            | 0                                     | 0                           | 0             | 0                      | 1                           | 1            | 0     |
|            | NEWTON          | 7                            | 0                                     | 0                           | 0             |                        |                             |              |       |
|            | OZARK           | 1                            | 0                                     | 0                           | 1             | 0                      | 0                           |              |       |
|            | POLK            | 1                            | 0                                     | 0                           | 0             | 0                      | 1                           |              |       |
|            | ST CLAIR        | 2                            | 0                                     | 0                           | 0             |                        |                             |              |       |
|            | STONE           | 3                            | 0                                     | 0                           | 0             | 0                      | 1                           |              |       |
|            | TANEY           | 6                            | 0                                     | 1                           | 0             | 0                      | 1                           | 1            |       |
|            | VERNON          | 3                            | 0                                     | 0                           | 0             | 0                      | 1                           |              |       |
|            | WEBSTER         | 6                            | 0                                     | 0                           | 1             | 0                      | 1                           |              |       |
|            | SW TOTAL        | 183                          | 1                                     | 14                          | 13            | 0                      |                             | 78           |       |
| KC REGION  | ANDREW          | 103                          | 0                                     | 0                           | 0             | 0                      | 1                           | 0            |       |
| NO NEGION  | BUCHANAN        | 17                           | 0                                     | 0                           | 0             | 0                      | 5                           |              |       |
|            | CLAY            | 25                           | 2                                     | 1                           | 2             | 0                      | 5                           |              |       |
|            | DE KALB         | 25<br>0                      | 0                                     | 0                           |               | 0                      | 0                           |              |       |
|            | JACKSON         | 306                          | 13                                    | 33                          | 0<br>47       | 0                      |                             |              |       |
|            | PLATTE          |                              | 0                                     | 0                           |               | 0                      | 80                          | 143          |       |
|            |                 | 1                            |                                       |                             | 0             |                        | -                           |              |       |
| OTL DECION | KC TOTAL        | 350                          | 15                                    | 34                          | 49            | 0                      | 92                          | 160          | 56    |
| STL REGION | FRANKLIN        | 24                           | 1                                     | 4                           | 0             | 0                      | 16                          |              |       |
|            | JEFFERSON       | 37                           | 0                                     | 2                           | 3             | 0                      | 18                          |              |       |
|            | ST CHARLES      | 40                           | 0                                     | 2                           | 4             | 0                      |                             | 9            |       |
|            | ST LOUIS COUNTY | 135                          | 2                                     | 10                          | 28            | 0                      | 48                          | 25           |       |
|            | ST LOUIS CITY   | 151                          | 2                                     | 21                          | 18            | 0                      | 30                          | 66           |       |
|            | STL TOTAL       | 387                          | 5                                     | 39                          | 53            | 0                      | 139                         | 127          | 90    |
| STATEWIDE  |                 | 1,340                        | 27                                    | 127                         | 139           | 0                      | 420                         | 560          | 290   |

NOTE: PARTICIPANTS MAY BE ENROLLED IN MORE THAN ONE ACTIVITY.

### TABLE 6 TEMPORARY ASSISTANCE REVIEWS AUGUST 2016

|           |                  |                                | 2010                                 |                                |                            |  |  |
|-----------|------------------|--------------------------------|--------------------------------------|--------------------------------|----------------------------|--|--|
|           |                  | CASES<br>AS OF<br>END OF MONTH | REVIEWS<br>COMPLETED<br>DURING MONTH | CASES<br>OVERDUE<br>FOR REVIEW | % OVERDUE<br>FOR<br>REVIEW |  |  |
| NW REGION | ATCHISON         | 7                              | 0                                    | 0                              | 0.00%                      |  |  |
|           | CALDWELL         | 13                             | 3                                    | 0                              | 0.00%                      |  |  |
|           | CARROLL          | 20                             | 7                                    | 0                              | 0.00%                      |  |  |
|           | CASS             | 125                            | 7                                    | 4                              | 3.20%                      |  |  |
|           | CHARITON         | 13                             | 1                                    | 0                              | 0.00%                      |  |  |
|           | CLINTON          | 25                             | 3                                    | 3                              | 12.00%                     |  |  |
|           | COOPER           | 28                             | 2                                    | 0                              | 0.00%                      |  |  |
|           | DAVIESS          | 17                             | 0                                    | 1                              | 5.88%                      |  |  |
|           | GENTRY           | 4                              | 0                                    | 0                              | 0.00%                      |  |  |
|           | GRUNDY           | 27                             | 4                                    | 2                              | 7.41%                      |  |  |
|           | HARRISON<br>HOLT | 26                             | 2                                    | 0                              | 0.00%                      |  |  |
|           | JOHNSON          | 57                             | 7                                    | <u> </u>                       | 0.00%<br>8.77%             |  |  |
|           | LAFAYETTE        | 46                             | 5                                    | 3                              | 6.52%                      |  |  |
|           | LINN             | 26                             | 0                                    | 2                              | 7.69%                      |  |  |
|           | LIVINGSTON       | 19                             | 1                                    | 1                              | 5.26%                      |  |  |
|           | MERCER           | 6                              | 2                                    | 1                              | 16.70%                     |  |  |
|           | NODAWAY          | 12                             | 0                                    | 2                              | 16.70%                     |  |  |
|           | PETTIS           | 129                            | 11                                   | 5                              | 3.88%                      |  |  |
|           | PUTNAM           | 6                              | 2                                    | 1                              | 16.70%                     |  |  |
|           | RAY              | 40                             | 5                                    | 2                              | 5.00%                      |  |  |
|           | SALINE           | 61                             | 4                                    | 2                              | 3.28%                      |  |  |
|           | SULLIVAN         | 16                             | 3                                    | 0                              | 0.00%                      |  |  |
|           | WORTH            | 2                              | 0                                    | 0                              | 0.00%                      |  |  |
|           | NW TOTAL         | 729                            | 69                                   | 34                             | 4.66%                      |  |  |
| NE REGION | ADAIR            | 40                             | 4                                    | 1                              | 2.50%                      |  |  |
|           | AUDRAIN          | 79                             | 8                                    | 5                              | 6.33%                      |  |  |
|           | BOONE            | 320                            | 23                                   | 18                             | 5.63%                      |  |  |
|           | CALLAWAY         | 78                             | 2                                    | 4                              | 5.13%                      |  |  |
|           | CLARK            | 12                             | 0                                    | 2                              | 16.70%                     |  |  |
|           | COLE             | 154                            | 10                                   | 7                              | 4.55%                      |  |  |
|           | GASCONADE        | 16                             | 2                                    | 1                              | 6.25%                      |  |  |
|           | HOWARD           | 16                             | 1                                    | 0                              | 0.00%                      |  |  |
|           | KNOX             | 1                              | 0                                    | 1                              | 100.00%                    |  |  |
|           | LEWIS            | 19                             | 1                                    | 1                              | 5.26%                      |  |  |
|           | LINCOLN          | 106                            | 12                                   | 2                              | 1.89%                      |  |  |
|           | MACON            | 20                             | 2                                    | 0                              | 0.00%                      |  |  |
|           | MARION           | 89                             | 5                                    | 7                              | 7.87%                      |  |  |
|           | MONITEAU         | 26                             | 2                                    | 2                              | 7.69%                      |  |  |
|           | MONROE           | 22                             | 2                                    | 1                              | 4.55%                      |  |  |
|           | MONTGOMERY       | 24                             | 3                                    | 1                              | 4.17%                      |  |  |
|           | OSAGE<br>PIKE    | 7 40                           | <u> </u>                             | 0                              | 0.00%<br>0.00%             |  |  |
|           | RALLS            | 18                             | 2                                    | 4                              | 22.20%                     |  |  |
|           | RANDOLPH         | 79                             | 6                                    | 4                              | 5.06%                      |  |  |
|           | SCHUYLER         | 7                              | 0                                    | 0                              | 0.00%                      |  |  |
|           | SCOTLAND         | 8                              | 0                                    | 0                              | 0.00%                      |  |  |
|           | SHELBY           | 2                              | 1                                    | 0                              | 0.00%                      |  |  |
|           | WARREN           | 83                             | 10                                   | 4                              | 4.82%                      |  |  |
|           | NE TOTAL         | 1,266                          | 102                                  | 65                             | 5.13%                      |  |  |
| SE REGION | BOLLINGER        | 32                             | 4                                    | 1                              | 3.13%                      |  |  |
|           | BUTLER           | 168                            | 18                                   | 15                             | 8.93%                      |  |  |
|           | CAPE GIRARDEAU   | 169                            | 21                                   | 13                             | 7.69%                      |  |  |
|           | CARTER           | 15                             | 2                                    | 0                              | 0.00%                      |  |  |
|           | CRAWFORD         | 69                             | 3                                    | 4                              | 5.80%                      |  |  |
|           | DENT             | 56                             | 5                                    | 3                              | 5.36%                      |  |  |
|           | DUNKLIN          | 263                            | 21                                   | 9                              | 3.42%                      |  |  |
|           | HOWELL           | 142                            | 20                                   | 2                              | 1.41%                      |  |  |
|           | IRON             | 28                             | 1                                    | 0                              | 0.00%                      |  |  |
|           | MADISON          | 45                             | 3                                    | 3                              | 6.67%                      |  |  |
|           | MARIES           | 12                             | 1                                    | 1                              | 8.33%                      |  |  |

### TABLE 6 TEMPORARY ASSISTANCE REVIEWS AUGUST 2016

|            |                 | CASES AS OF END OF MONTH | REVIEWS<br>COMPLETED<br>DURING MONTH | CASES<br>OVERDUE<br>FOR REVIEW | % OVERDUE<br>FOR<br>REVIEW |
|------------|-----------------|--------------------------|--------------------------------------|--------------------------------|----------------------------|
| SE REGION  | MISSISSIPPI     | 70                       | 5                                    | 1                              | 1.43%                      |
|            | NEW MADRID      | 86                       | 3                                    | 3                              | 3.49%                      |
|            | OREGON          | 49                       | 4                                    | 1                              | 2.04%                      |
|            | PEMISCOT        | 132                      | 15                                   | 5                              |                            |
|            | PERRY           | 28                       | 4                                    | 1                              | 3.57%                      |
|            | PHELPS          | 64                       | 5                                    | 4                              | 6.25%                      |
|            | PULASKI         | 74                       | 7                                    | 3                              |                            |
|            | REYNOLDS        | 14                       | 1                                    | 0                              | 0.00%                      |
|            | RIPLEY          | 70                       | 8                                    | 5                              | 7.14%                      |
|            | ST FRANCOIS     | 220                      | 19                                   | 19                             | 8.64%                      |
|            | STE GENEVIEVE   | 27                       | 3                                    | 0                              | 0.00%                      |
|            | SCOTT           | 206                      | 18                                   | 11                             | 5.34%                      |
|            | SHANNON         | 30                       | 4                                    | 1                              | 3.33%                      |
|            | STODDARD        | 77                       | 2                                    | 2                              | 2.60%                      |
|            | TEXAS           | 71                       | 8                                    | 3                              | 4.23%                      |
|            | WASHINGTON      | 119                      | 12                                   | 8                              |                            |
|            | WAYNE           | 30                       | 3                                    | 2                              | 6.67%                      |
|            | WRIGHT          | 57                       | 6                                    | 3                              | 5.26%                      |
| CW DECION  | SE TOTAL        | 2,423                    | 226                                  | 123                            |                            |
| SW REGION  | BARRY           | 91                       | 4                                    | 7                              | 7.69%                      |
|            | BARTON<br>BATES | 26                       | 1                                    | 4                              | 15.40%                     |
|            | BENTON          | 28<br>50                 | 5                                    | 0<br>5                         | 0.00%                      |
|            | CAMDEN          | 61                       | 3                                    | 0                              | 10.00%<br>0.00%            |
|            | CEDAR           | 38                       | 6                                    | 1                              | 2.63%                      |
|            | CHRISTIAN       | 82                       | 6                                    | 10                             |                            |
|            | DADE            | 10                       | 1                                    | 0                              | 0.00%                      |
|            | DALLAS          | 32                       | <u>'</u><br>1                        | 3                              | 9.38%                      |
|            | DOUGLAS         | 30                       | 4                                    | 0                              | 0.00%                      |
|            | GREENE          | 499                      | 50                                   | 29                             | 5.81%                      |
|            | HENRY           | 66                       | 10                                   | 5                              | 7.58%                      |
|            | HICKORY         | 15                       | 2                                    | 1                              | 6.67%                      |
|            | JASPER          | 218                      | 20                                   | 15                             | 6.88%                      |
|            | LACLEDE         | 97                       | 10                                   | 4                              | 4.12%                      |
|            | LAWRENCE        | 63                       | 7                                    | 3                              |                            |
|            | MCDONALD        | 56                       | 5                                    | 4                              | 7.14%                      |
|            | MILLER          | 60                       | 9                                    | 0                              | 0.00%                      |
|            | MORGAN          | 43                       | 6                                    | 1                              | 2.33%                      |
|            | NEWTON          | 102                      | 7                                    | 10                             |                            |
|            | OZARK           | 15                       | 0                                    | 0                              | 0.00%                      |
|            | POLK            | 47                       | 7                                    | 4                              | 8.51%                      |
|            | ST CLAIR        | 17                       | 3                                    | 0                              | 0.00%                      |
|            | STONE           | 40                       | 4                                    | 4                              | 10.00%                     |
|            | TANEY           | 75                       | 7                                    | 1                              | 1.33%                      |
|            | VERNON          | 51                       | 4                                    | 5                              | 9.80%                      |
|            | WEBSTER         | 76                       | 9                                    | 7                              | 9.21%                      |
|            | SW TOTAL        | 1,988                    | 194                                  | 123                            |                            |
| KC REGION  | ANDREW          | 16                       | 1                                    | 3                              |                            |
|            | BUCHANAN        | 240                      | 28                                   | 14                             | 5.83%                      |
|            | CLAY            | 211                      | 22                                   | 0                              | 0.00%                      |
|            | DE KALB         | 11                       | 0                                    | 0                              | 0.00%                      |
|            | JACKSON         | 2,061                    | 196                                  | 25                             | 1.21%                      |
|            | PLATTE          | 62                       | 5                                    | 0                              |                            |
|            | KC TOTAL        | 2,601                    | 252                                  | 42                             |                            |
| STL REGION | FRANKLIN        | 164                      | 15                                   | 16                             |                            |
|            | JEFFERSON       | 242                      | 18                                   | 17                             | 7.02%                      |
| ·          | ST CHARLES      | 278                      | 24                                   | 14                             |                            |
|            | ST LOUIS COUNTY | 1,667                    | 153                                  | 50                             |                            |
|            | ST LOUIS CITY   | 1,893                    | 145                                  | 77                             | 4.07%                      |
|            | STL TOTAL       | 4,244                    | 355                                  | 174                            |                            |
| STATEWIDE  |                 | 13,251                   | 1,198                                | 561                            | 4.23%                      |







## TABLE 7 MO HEALTHNET ELIGIBILITY AUGUST 2016

|                                 | NUMBER<br>OR AMOUNT | NUMBER<br>OR AMOUNT | NUMBER<br>OR AMOUNT | NUMBER<br>OR AMOUNT | CHANGE<br>FROM | CHANGE<br>FROM | CHANGE<br>FROM |
|---------------------------------|---------------------|---------------------|---------------------|---------------------|----------------|----------------|----------------|
|                                 | AUG-2016            | JUL-2016            | JUN-2016            | AUG-2015            |                | 2 MONTHS AGO   | _              |
|                                 |                     |                     |                     |                     |                |                |                |
| *** FAMILY MO HEALTHNET NON-FFM |                     |                     |                     |                     |                |                |                |
| APPLICATIONS RECEIVED           | 8,973               | 7,407               | 7,219               | 9,913               | 21.1%          | 24.3%          | -9.5%          |
| APPLICATIONS APPROVED           | 3,539               | 2,552               | 2,812               | 4,618               | 38.7%          | 25.9%          | -23.4%         |
| APPLICATIONS REJECTED           | 1,803               | 1,685               | 1,783               | 2,037               | 7.0%           | 1.1%           | -11.5%         |
| APPLICATIONS WITHDRAWN          | 2,997               | 2,528               | 2,449               | 2,001               | 18.6%          | 22.4%          | 49.8%          |
| APPLICATIONS PENDING            | 9,088               | 8,314               | 7,465               | 6,087               | 9.3%           | 21.7%          | 49.3%          |
| *** FAMILY MO HEALTHNET FFM     |                     |                     |                     |                     |                |                |                |
| APPLICATIONS RECEIVED           | 1,872               | 1,522               | 1,760               | 1,489               | 23.0%          | 6.4%           | 25.7%          |
| APPLICATIONS APPROVED           | 341                 | 226                 | 262                 | 250                 | 50.9%          | 30.2%          | 36.4%          |
| APPLICATIONS REJECTED           | 891                 | 957                 | 1,017               | 761                 | -6.9%          | -12.4%         | 17.1%          |
| APPLICATIONS WITHDRAWN          | 695                 | 667                 | 706                 | 358                 | 4.2%           | -1.6%          | 94.1%          |
| APPLICATIONS PENDING            | 2,372               | 2,416               | 2,707               | 1,045               | -1.8%          | -12.4%         | 127.0%         |
| MO HEALTHNET FOR KIDS           |                     |                     |                     |                     |                |                |                |
| NON-CHIP POVERTY CHILDREN       | 315,206             | 315,166             | 317,937             | 301,594             | 0.0%           | -0.9%          | 4.5%           |
| CHIP NON-PREMIUM CHILDREN       | 1,284               | 1,093               | 657                 | 8,222               | 17.5%          | 95.4%          | -84.4%         |
| CHIP PREMIUM CHILDREN           | 24,199              | 24,267              | 24,970              | 24,218              | -0.3%          | -3.1%          | -0.1%          |
| MO HEALTHNET FOR FAMILIES       |                     |                     |                     |                     |                |                |                |
| PARENTS/CARETAKERS              | 93,405              | 95,883              | 95,363              | 83,267              | -2.6%          | -2.1%          | 12.2%          |
| CHILDREN                        | 188,187             | 186,300             | 182,545             | 175,536             | 1.0%           | 3.1%           | 7.2%           |
| TRANSITIONAL MO HEALTHNET       |                     |                     |                     |                     |                |                |                |
| PARENTS/CARETAKERS              | 0                   | 0                   | 7                   | 1,671               | 0.0%           | -100.0%        | -100.0%        |
| CHILDREN                        | 0                   | 0                   | 3                   | 3,555               | 0.0%           | -100.0%        | -100.0%        |
| TOTAL MHK/MHF/TMH               |                     |                     |                     |                     |                |                |                |
| FAMILIES                        | 278,771             | 278,185             | 277,502             | 271,939             | 0.2%           | 0.5%           | 2.5%           |
| PARENTS/CARETAKERS              | 93,405              | 95,883              | 95,370              | 84,938              | -2.6%          | -2.1%          | 10.0%          |
| CHILDREN                        | 528,876             | 526,826             | 526,112             | 513,125             | 0.4%           | 0.5%           | 3.1%           |
| NEWBORNS                        |                     |                     |                     |                     |                |                |                |
| CHILDREN                        | 70,799              | 71,130              | 71,901              | 55,529              | -0.5%          | -1.5%          | 27.5%          |
| MPW                             |                     |                     |                     |                     |                |                |                |
| MO HEALTHNET FOR PREG WOMEN     | 25,181              | 25,495              |                     |                     | -1.2%          |                | -7.9%          |
| EXTENDED WOMEN'S HEALTH         | 29,466              | 29,816              | 32,862              | 27,925              | -1.2%          | -10.3%         | 5.5%           |
| UNINSURED WOMEN'S HEALTH        |                     |                     |                     |                     |                |                |                |
| PERSONS                         | 40,711              | 42,101              | 43,972              | 43,710              | -3.3%          | -7.4%          | -6.9%          |
| SHOW ME HEALTHY BABIES          |                     |                     |                     |                     |                |                |                |
| PERSONS                         | 1,115               | 994                 | 869                 | 0                   | 12.2%          | 28.3%          | 0.0%           |

NOTE: FAMILY MO HEALTHNET APPLICATIONS INCLUDE MHK, MHF, TMH, MPW and UWHS. EFFECTIVE JANUARY 1, 2014, CLOSING INFORMATION IS OMITTED FROM TABLE 7.

## TABLE 7 MO HEALTHNET ELIGIBILITY AUGUST 2016

|                                 |          | NUMBER<br>OR AMOUNT |          |          |            | CHANGE<br>FROM | CHANGE<br>FROM |
|---------------------------------|----------|---------------------|----------|----------|------------|----------------|----------------|
|                                 | AUG-2016 | JUL-2016            | JUN-2016 | AUG-2015 | LAST MONTH | 2 MONTHS AGO   | LAST YEAR      |
| *** BCCT                        |          |                     |          |          |            |                |                |
| PERSONS                         | 1,630    | 1,630               | 1,637    | 1,563    | 0.0%       | -0.4%          | 4.3%           |
| PRESUMPTIVE ELIGIBILITY PERSONS | 46       | 34                  | 42       |          | 35.3%      | 9.5%           | -11.5%         |
|                                 |          |                     |          | -        |            |                |                |
| *** PE FOR KIDS                 |          |                     |          |          |            |                |                |
| PERSONS                         | 316      | 265                 | 258      | 404      | 19.2%      | 22.5%          | -21.8%         |
|                                 |          |                     |          |          |            |                |                |
| *** MHCC                        |          |                     |          |          |            |                |                |
| APPLICATIONS RECEIVED           | 130      | 66                  | 108      | 103      | 97.0%      | 20.4%          | 26.2%          |
| APPLICATIONS APPROVED           | 122      | 65                  | 102      | 84       | 87.7%      | 19.6%          | 45.2%          |
| DEPT. OF MENTAL HEALTH          | 0        | 0                   | 0        | 0        | 0.0%       | 0.0%           | 0.0%           |
| JUVENILE COURT                  | 59       | 24                  | 41       | 40       | 145.8%     | 43.9%          | 47.5%          |
| DIV. OF YOUTH SERVICES          | 63       | 41                  | 61       | 44       | 53.7%      | 3.3%           | 43.2%          |
| VOLUNTARY PLACEMENTS            | 0        | 0                   | 0        | 0        | 0.0%       | 0.0%           | 0.0%           |
| APPLICATIONS REJECTED           | 25       | 3                   | 6        | 12       | 733.3%     | 316.7%         | 108.3%         |
| APPLICATIONS PENDING            | 2        | 19                  | 21       | 28       | -89.5%     | -90.5%         | -92.9%         |
| TOTAL PERSONS                   | 1,298    | 1,277               | 1,285    | 1,337    | 1.6%       | 1.0%           | -2.9%          |
| DEPT. OF MENTAL HEALTH          | 0        | 0                   | 0        | 0        | 0.0%       | 0.0%           | 0.0%           |
| JUVENILE COURT                  | 293      | 261                 | 259      | 310      | 12.3%      | 13.1%          | -5.5%          |
| DIV. OF YOUTH SERVICES          | 1,005    | 1,016               | 1,026    | 1,027    | -1.1%      | -2.0%          | -2.1%          |
| VOLUNTARY PLACEMENTS            | 0        | 0                   | 0        | 0        | 0.0%       | 0.0%           | 0.0%           |
|                                 |          |                     |          |          |            |                |                |
| *** REFUGEE                     |          |                     |          |          |            |                |                |
| APPLICATIONS RECEIVED           | 55       | 56                  | 51       | 39       | -1.8%      | 7.8%           | 41.0%          |
| APPLICATIONS APPROVED           | 57       | 53                  | 44       |          |            | 29.5%          | 58.3%          |
| APPLICATIONS REJECTED           | 9        | 4                   | 2        | 0        |            | 350.0%         | 0.0%           |
| APPLICATIONS PENDING            | 1        | 12                  | 13       | 8        | -91.7%     | -92.3%         | -87.5%         |
| CASES                           | 319      | 303                 | 277      | 277      | 5.3%       | 15.2%          | 15.2%          |
| PERSONS                         | 341      | 326                 | 302      | 295      | 4.6%       | 12.9%          | 15.6%          |
| TOTAL PAYMENTS                  | \$32,636 | \$30,732            | \$29,236 | \$22,702 | 6.2%       | 11.6%          | 43.8%          |
| *** SSI ONLY                    | 171      | 180                 | 194      | 236      | -5.0%      | -11.9%         | -27.5%         |
| SSI GNET                        | 171      | 100                 | 134      | 230      | -5.076     | -11.970        | -21.576        |
| *** SSI-SP                      |          |                     |          |          |            |                |                |
| PERSONS                         | 51       | 52                  | 52       | 54       | -1.9%      | -1.9%          | -5.6%          |
| TOTAL PAYMENTS                  | \$3,424  | \$3,465             | \$3,465  |          | -1.2%      |                | -3.1%          |
| *** SP ONLY                     |          |                     |          |          |            |                |                |
| PERSONS                         | 8        | 10                  | 13       | 14       | -20.0%     | -38.5%         | -42.9%         |
| TOTAL PAYMENTS                  | \$420    | \$1,181             |          |          |            |                |                |

## TABLE 7 MO HEALTHNET ELIGIBILITY AUGUST 2016

|                               |             | NUMBER<br>OR AMOUNT |             |             |            | CHANGE<br>FROM | CHANGE<br>FROM |
|-------------------------------|-------------|---------------------|-------------|-------------|------------|----------------|----------------|
|                               | AUG-2016    | JUL-2016            | JUN-2016    | AUG-2015    | LAST MONTH | 2 MONTHS AGO   | LAST YEAR      |
| *** MHABD                     |             |                     |             |             |            |                |                |
| APPLICATIONS RECEIVED         | 14,382      | 11,873              | 12,706      | 10,684      | 21.1%      | 13.2%          | 34.6%          |
| APPLICATIONS APPROVED         | 6,358       | 5,752               | 5,668       | 5,189       | 10.5%      | 12.2%          | 22.5%          |
| APPLICATIONS REJECTED         | 7,492       | 6,470               | 6,913       | 5,991       | 15.8%      | 8.4%           | 25.1%          |
| APPLICATIONS PENDING          | 14,646      | 13,959              | 14,202      | 13,109      | 4.9%       | 3.1%           | 11.7%          |
| APPLICATIONS PENDING          | 14,040      | 13,939              | 14,202      | 13,109      | 4.970      | 3.1%           | 11.770         |
| BLIND PENSION                 |             |                     |             |             |            |                |                |
| PERSONS                       | 2,887       | 2,876               | 2,861       | 2,808       | 0.4%       | 0.9%           | 2.8%           |
| PAYMENTS                      | \$2,099,897 | \$2,092,360         | \$2,051,326 | \$2,014,912 | 0.4%       | 2.4%           | 4.2%           |
| SUPPLEMENTAL AID TO THE BLIND |             |                     |             |             |            |                |                |
| PERSONS                       | 1,080       | 1,070               | 1,074       | 995         | 0.9%       | 0.6%           | 8.5%           |
| PAYMENTS                      | \$653,543   | \$650,153           | \$639,112   | \$586,784   | 0.5%       | 2.3%           | 11.4%          |
| SPENDDOWN                     |             |                     |             |             |            |                |                |
| PERSONS                       | 19,042      | 19,442              | 18,933      | 20,344      | -2.1%      | 0.6%           | -6.4%          |
| NON-SPENDDOWN                 |             |                     |             |             |            |                |                |
| PERSONS                       | 157,786     | 157,820             | 158,078     | 162,979     | 0.0%       | -0.2%          | -3.2%          |
| TICKET TO WORK                |             |                     |             |             |            |                |                |
| NON-PREMIUM PERSONS           | 233         | 245                 | 243         | 266         | -4.9%      | -4.1%          | -12.4%         |
| PREMIUM PERSONS               | 1,172       | 1,177               | 1,199       | 1,140       | -0.4%      | -2.3%          | 2.8%           |
| NURSING CARE                  |             |                     |             |             |            |                |                |
| TOTAL PERSONS                 | 6,893       | 6,897               | 6,891       | 6,945       | -0.1%      | 0.0%           | -0.7%          |
| RCF-II                        | 4,840       | 4,810               | 4,790       | 4,819       | 0.6%       | 1.0%           | 0.4%           |
| RCF-I                         | 1,886       | 1,919               | 1,925       | 1,907       | -1.7%      | -2.0%          | -1.1%          |
| SNF-ICF                       | 167         | 168                 | 176         | 219         | -0.6%      | -5.1%          | -23.7%         |
| TOTAL PAYMENTS                | \$2,032,955 | \$2,036,272         | \$2,031,613 | \$2,045,627 | -0.2%      | 0.1%           | -0.6%          |
| RCF-II                        | \$1,597,867 | \$1,593,256         | \$1,584,589 | \$1,590,310 | 0.3%       | 0.8%           | 0.5%           |
| RCF-I                         | \$64,405    | \$64,503            | \$67,550    | \$82,032    | -0.2%      | -4.7%          | -21.5%         |
| SNF-ICF                       | \$370,683   |                     |             | \$373,285   |            | -2.3%          | -0.7%          |
| QMB                           |             |                     |             |             |            |                |                |
| PERSONS                       | 14,632      | 14,611              | 14,786      | 14,781      | 0.1%       | -1.0%          | -1.0%          |
| SLMB                          |             |                     |             |             |            |                |                |
| PERSONS                       | 24,613      | 24,492              | 24,658      | 25,045      | 0.5%       | -0.2%          | -1.7%          |
| VENDOR                        |             |                     |             |             |            |                |                |
| PERSONS                       | 36,518      | 36,200              | 36,222      | 35,458      | 0.9%       | 0.8%           | 3.0%           |

#### TABLE 8 MO HEALTHNET ELIGIBILITY BY REGION FOR AUGUST 2016

|   | I == 0.0  |             | 0= 0=0:0:: | I           |           |             |         |
|---|-----------|-------------|------------|-------------|-----------|-------------|---------|
| *** FAMILY MO HEALTHNET NON-FFM             | NW REGION | NE REGION   | SE REGION  | SW REGION   | KC REGION | STL REGION  | UNKNOWN |
|   | 074       | 205         | 4 005      | 0.070       | 4 705     | 0.404       | 100     |
| APPLICATIONS RECEIVED                       | 671       | 905         | 1,235      |             | 1,795     | 2,161       | 128     |
| APPLICATIONS APPROVED                       | 263       |             | 501        | 849         | 725       | 830         | 8       |
| APPLICATIONS REJECTED                       | 119       |             | 222        | 366         | 426       | 475         | 35      |
| APPLICATIONS WITHDRAWN                      | 225       | 270         | 445        |             | 583       | 737         | 29      |
| APPLICATIONS PENDING                        | 710       | 928         | 1,454      | 2,115       | 1,738     | 2,035       | 108     |
| *** FAMILY MO HEALTHNET FFM                 |           |             |            |             |           |             |         |
| APPLICATIONS RECEIVED                       | 80        | 106         | 106        | 226         | 229       | 286         | 839     |
| APPLICATIONS APPROVED                       | 32        | 25          | 27         | 57          | 72        | 102         | 26      |
| APPLICATIONS REJECTED                       | 28        | _           | 28         |             | 88        | _           | 502     |
|   | 47        |             | 72         |             |           |             |         |
| APPLICATIONS WITHDRAWN                      |           | 68          |            | 127         | 125       | 155         | 101     |
| APPLICATIONS PENDING                        | 101       | 125         | 127        | 294         | 286       | 355         | 1,084   |
| MO HEALTHNET FOR KIDS                       |           |             |            |             |           |             |         |
| NON-CHIP POVERTY CHILDREN                   | 22,535    | 30,981      | 48,193     | 70,042      | 57,813    | 85,501      | 141     |
| CHIP NO COST CHILDREN                       | 112       | 159         | 171        | 297         | 250       | 295         | 0       |
| CHIP PREMIUM CHILDREN                       | 2,094     | 3,049       | 3,664      |             | 4,117     | 5,693       | 10      |
|   |           |             |            |             |           |             |         |
| MO HEALTHNET FOR FAMILIES                   |           |             |            |             |           |             |         |
| PARENTS/CARETAKERS                          | 6,186     | 8,457       | 15,674     | 18,122      | 18,172    | 26,690      | 104     |
| CHILDREN                                    | 12,025    | 16,402      | 30,178     | 33,857      | 39,613    | 55,942      | 170     |
| TRANSITIONAL MOLIFAL TUNET                  |           |             |            |             |           |             |         |
| TRANSITIONAL MO HEALTHNET                   | 0         | 0           | 0          | 0           | 0         | 0           | 0       |
| PARENTS/CARETAKERS                          | 0         |             | 0          |             | 0         |             | 0       |
| CHILDREN                                    | 0         | 0           | 0          | 0           | 0         | 0           | 0       |
| TOTAL MHK/MHF/TMH                           |           |             |            |             |           |             |         |
| FAMILIES                                    | 19,288    | 26,810      | 43,886     | 57,366      | 52,510    | 78,722      | 189     |
| PARENTS/CARETAKERS                          | 6,186     | · · · · · · | 15,674     | -           | 18,172    | 26,690      | 104     |
| CHILDREN                                    | 36,766    | · · · · · · | 82,206     | · · · · · · | 101,793   | · · · · · · | 321     |
|   |           |             |            |             |           |             |         |
| NEWBORNS                                    |           |             |            |             |           |             |         |
| CHILDREN                                    | 4,835     | 6,934       | 10,688     | 14,737      | 13,520    | 20,082      | 3       |
| MPW   |           |             |            |             |           |             |         |
| MO HEALTHNET FOR PREG WOMEN                 | 1,708     | 2,571       | 3,921      | 5,661       | 4,531     | 6,789       | 0       |
| EXTENDED WOMEN'S HEALTH                     | 2,018     |             | 4,459      | · · · · · · | ,         |             | 3       |
|   | ,         | ,           | ,          | .,          | ,,,,,,,   | , , , , ,   |         |
| UWHS  |           |             |            |             |           |             |         |
| PERSONS                                     | 2,401     | 4,017       | 5,695      | 7,555       | 6,666     | 14,351      | 26      |
|   |           |             |            |             |           |             |         |
| SHOW ME HEALTHY BABIES PERSONS              | 48        | 0.4         | F.0        | 225         | 262       | 333         | 0       |
| PERSONS                                     | 48        | 94          | 52         | 225         | 363       | 333         | 0       |
| *** BCCT                                    |           |             |            |             |           |             |         |
| PERSONS                                     | 84        | 109         | 246        | 428         | 172       | 591         | 0       |
| PRESUMPTIVE ELIGIBILITY PERSONS             | 1         | 1           | 2          | 5           | 17        | 20          | 0       |
|   |           |             |            |             |           |             |         |
| *** PE FOR KIDS                             | 17        | 27          |            | 04          | 407       | 04          | ^       |
| *** MHCC                                    | 17        | 27          | 3          | 81          | 107       | 81          | 0       |
| APPLICATIONS RECEIVED                       | 3         | 24          | 15         | 11          | 29        | 48          | 0       |
| APPLICATIONS APPROVED                       | 2         |             | 13         |             | 28        |             | 0       |
| APPLICATIONS REJECTED                       | 1         | 7           | 0          |             |           |             | 0       |
| APPLICATIONS REJECTED  APPLICATIONS PENDING | 0         |             | 1          | 0           | 1         | 0           | 0       |
|   |           |             |            | ·           |           | _           |         |
| PERSONS                                     | 84        | 150         | 236        | 200         | 278       | 350         | 0       |
| *** REFUGEE                                 |           |             |            |             |           |             |         |
| APPLICATIONS RECEIVED                       | 0         | 9           | 0          | 3           | 21        | 22          | 0       |
| APPLICATIONS APPROVED                       | 0         | 10          | 0          | 3           | 22        | 22          | 0       |
|   | -         | ē           |            | -           |           |             |         |

DSS MONTHLY MANAGEMENT REPORT / PAGE 24

#### TABLE 8 MO HEALTHNET ELIGIBILITY BY REGION FOR AUGUST 2016

|                               | NW PECION    | NE REGION  | SE DECION | SW DECION  | KC DECION | STL REGION | UNKNOWN        |
|-------------------------------|--------------|------------|-----------|------------|-----------|------------|----------------|
| *** REFUGEE (CONTINUED)       | INW REGION   | INE REGION | SE REGION | SW REGION  | NC REGION | STE REGION | UNKNOWN        |
| APPLICATIONS REJECTED         | 0            | 0          | 0         | 0          | 3         | 6          | 0              |
| APPLICATIONS PENDING          | 0            |            | 0         |            |           | 0          | 0              |
| CASES                         | 1            | 37         | 0         |            | 187       | 75         | 0              |
| PERSONS                       | 1            | 38         | 0         |            | 196       | 85         | 0              |
| TOTAL PAYMENTS                | \$136        | \$4,314    | \$0       |            | \$19,960  | \$5,582    | \$0            |
| TOTALTATMENTO                 | ψ130         | ψ+,51+     | ΨΟ        | Ψ2,044     | ψ13,300   | ψ5,502     | ΨΟ             |
| *** SSI ONLY                  |              |            |           |            |           |            |                |
| PERSONS                       | 14           | 12         | 29        | 22         | 13        | 81         | 0              |
| 1 ERGONG                      | <del>'</del> | '-         |           |            |           | 0.         |                |
| *** SSI-SP                    |              |            |           |            |           |            |                |
| PERSONS                       | 2            | 15         | 8         | 10         | 3         | 13         | 0              |
| TOTAL PAYMENTS                | \$44         | \$783      | \$681     | \$1,326    | \$132     | \$458      | \$0            |
| TOTALTATINETTO                | <b>V</b>     | ψ, σσ      | φοσι      | ψ1,020     | Ψ102      | ψ100       | ΨΟ             |
| *** SP ONLY                   | †            |            |           |            |           |            |                |
| PERSONS                       | 0            | 1          | 3         | 1          | 2         | 1          | 0              |
| TOTAL PAYMENTS                | \$0          |            | \$142     | \$55       | \$102     | \$63       | \$0            |
|                               | †            | <b>430</b> | Ψ.12      | <b>430</b> | ¥.52      | <b>430</b> | <del>+</del> 0 |
| *** MHABD                     | †            |            |           |            |           |            |                |
| APPLICATIONS RECEIVED         | 969          | 1,446      | 2,337     | 3,021      | 2,435     | 4,174      | 0              |
| APPLICATIONS APPROVED         | 414          | 636        | 978       | 1,250      | 987       | 2,093      | 0              |
| APPLICATIONS REJECTED         | 534          | 758        | 1,297     | 1,677      | 1,223     | 2,003      | 0              |
| APPLICATIONS PENDING          | 1,018        | 1,530      | 2,583     | 3,203      | 2,696     | 3.616      | 0              |
| ALL EIGHTONG LENDING          | 1,010        | 1,000      | 2,505     | 3,203      | 2,030     | 3,010      | 0              |
| BLIND PENSION                 |              |            |           |            |           |            |                |
| PERSONS                       | 182          | 274        | 421       | 466        | 673       | 871        | 0              |
| PAYMENTS                      | \$131,738    |            | \$306,448 | \$339,208  | \$489,166 | \$633,885  | \$0            |
| TATIVIENTO                    | ψ131,730     | \$199,432  | ψ300,440  | ψ339,200   | ψ409,100  | ψ033,003   | ΨΟ             |
| SUPPLEMENTAL AID TO THE BLIND |              |            |           |            |           |            |                |
| PERSONS                       | 70           | 81         | 179       | 185        | 252       | 313        | 0              |
| PAYMENTS                      | \$42,279     | \$49,047   | \$108,937 | \$109,879  | \$153,405 | \$189,996  | \$0            |
| 1 ATMENTO                     | Ψ+2,213      | Ψ+3,0+1    | ψ100,007  | ψ100,070   | Ψ100,400  | ψ100,000   | ΨΟ             |
| SPENDDOWN                     |              |            |           |            |           |            |                |
| PERSONS                       | 1,457        | 1,885      | 3,955     | 3,566      | 2,948     | 5,231      | 0              |
| LINGGING                      | 1,101        | 1,000      | 0,000     | 0,000      | 2,010     | 0,201      | Ü              |
| NON-SPENDDOWN                 | †            |            |           |            |           |            |                |
| PERSONS                       | 9,693        | 14,660     | 32,608    | 32,345     | 24,364    | 44,116     | 0              |
|                               | 3,000        | ,000       | 02,000    | 02,0.0     | 2 1,00 1  | ,          | -              |
| TICKET-TO-WORK                |              |            |           |            |           |            |                |
| NON-PREMIUM PERSONS           | 36           | 40         | 45        | 29         | 27        | 56         | 0              |
| PREMIUM PERSONS               | 106          |            | 137       | 201        | 198       | 330        | 0              |
|                               |              |            |           |            |           |            |                |
| NURSING CARE                  |              |            |           |            |           |            |                |
| TOTAL PERSONS                 | 378          | 942        | 1,777     | 1,272      | 975       | 1,549      | 0              |
| RCF-II                        | 209          | 687        | 1,291     | 924        | 650       | 1,079      | 0              |
| RCF-I                         | 143          | 241        | 462       | 339        | 262       | 439        | 0              |
| SNF-ICF                       | 26           |            | 24        | 9          |           | 31         | 0              |
| TOTAL PAYMENTS                | \$107,015    |            | \$530,825 | \$381,446  |           | \$454,874  | \$0            |
| RCF-II                        | \$68,780     |            | \$427,808 | \$309,203  | \$209,900 | \$359,708  | \$0            |
| RCF-I                         | \$9,908      |            | \$9,924   | \$3,365    |           | \$11,092   | \$0            |
| SNF-ICF                       | \$28,327     | \$47,301   | \$93,093  | \$68,878   |           | \$84,074   | \$0            |
|                               | ,            | . , ,      | ,         | ,.         | ,         |            | , ,            |
| QMB                           | 1            |            |           |            |           |            |                |
| PERSONS                       | 1,072        | 1,448      | 2,650     | 3,584      | 2,305     | 3,573      | 0              |
|                               | ,            | ,          | ,         | -,         | ,         | -,         |                |
| SLMB                          | 1            |            |           |            |           |            |                |
| PERSONS                       | 1,803        | 2,357      | 4,745     | 6,106      | 3,848     | 5,754      | 0              |
|                               | 1,000        | _,001      | 1,1 10    | 3,100      | 3,5 10    | 5,104      |                |
| VENDOR                        | †            |            |           |            |           |            |                |
| PERSONS                       | 3,453        | 3,494      | 7,400     | 6,307      | 5,245     | 10,619     | 0              |
|                               | 5,755        | 5,754      | 7,700     | 5,507      | J,Z+J     | 10,013     | U              |

| APPLICATIONS APPROVED 2 1 1 5 75  APPLICATIONS REJECTED 2 3 1 26  APPLICATIONS WITHDRAWN 3 1 5 50  APPLICATIONS WITHDRAWN 3 1 5 50  APPLICATIONS PENDING 8 9 19 19 143 13  *** FAMILY MO HEALTHNET FFM   |                                 | NW       | NW       | NW      | NW    | NW       |
|--|---------------------------------|----------|----------|---------|-------|----------|
| APPLICATIONS RECEIVED  APPLICATIONS APPROVED  2 1 5 75  APPLICATIONS PRIBORD  2 1 5 75  APPLICATIONS REJECTED  2 3 1 1 26  APPLICATIONS PRIBORD  3 1 1 5 5 50  APPLICATIONS PERDING  8 9 19 143  ***FAMILY MO HEALTHNET FFM  APPLICATIONS RECEIVED  0 3 2 2 26  APPLICATIONS RECEIVED  1 0 1 1 8  APPLICATIONS APPROVED  0 1 1 1 8  APPLICATIONS REPROVED  0 0 3 2 2 26  APPLICATIONS REJECTED  1 0 1 1 8  APPLICATIONS PENDING  2 4 2 2 23  ***MOHEALTHNET FOR KIDS  NON-CHIP PORENTY CHILDREN  2 3 0 3 0 36  CHIP PREMIUM CHILDREN  2 1 46 46 485  485  CHILDREN  4 6 486  4 85 46  APPLICATIONS APPROVED  AND HEALTHNET FOR FAMILIES  PARENTS/CARETAKERS  6 8 129 131 1.287 11  CHILDREN  7 ARENTS/CARETAKERS  6 9 129 131 1.287 11  TOTAL MIKMMHF/TIMH  FRANISTIONAL MO HEALTHNET  PRARENTS/CARETAKERS  6 9 129 131 1.287 11  TOTAL MIKMMHF/TIMH  ***TAMILIES  ***PARENTS/CARETAKERS  6 9 129 131 1.287 11  ***TAMILIES  ***PARENTS/CARETAKERS  6 9 129 131 1.287 11  ***TOTAL MIKMMHF/TIMH  ***TOTAL MIKMMHF/TIMH  ***TOTAL MIKMMHF/TIMH  ***TOTAL MIKMMHF/TIMH  ***TOTAL MIKMMHF/TIMH  ***PARENTS/CARETAKERS  6 9 129 131 1.287 11  ***TOTAL MIKMMHF/TIMH  ***TOTAL MIKMMHF/TIMHF/TIMH  ***TOTAL MIKMMHF/TIMHF/TIMHF/TIMHF/TIMHF/TIMHF/TIMHF/TIMHF/TIMHF/TIMHF/TIMHF/TIMHF/TIMHF/TIMHF/TIMHF/TIM |                                 | ATCHISON | CALDWELL | CARROLL | CASS  | CHARITON |
| APPLICATIONS APPROVED  APPLICATIONS REJECTED  2 3 1 28  APPLICATIONS REJECTED  2 3 1 28  APPLICATIONS WITHDRAWN  3 1 5 5 50  APPLICATIONS WITHDRAWN  3 1 6 5 50  APPLICATIONS WITHDRAWN  3 1 6 5 50  APPLICATIONS PENDING  8 9 19 19 143  ****FAMILY MO HEALTHNET FFM  ****PENDITONS RECEIVED  0 3 2 2 26  APPLICATIONS RECEIVED  1 0 1 1 8  APPLICATIONS REJECTED  1 0 1 1 8  APPLICATIONS REJECTED  1 0 1 1 8  APPLICATIONS REJECTED  1 0 1 1 8  APPLICATIONS WITHDRAWN  0 0 2 2 111  APPLICATIONS WITHDRAWN  0 0 2 2 111  APPLICATIONS PENDING  2 4 2 2 23  ****MO HEALTHNET FOR KIDS  NON-CHIP POWERTY CHILDREN  227 516 450 4,380 33  CHIP NO COST CHILDREN  23 0 3 0 36  CHIP NO COST CHILDREN  21 46 48 485 4  ***MO HEALTHNET FOR FAMILIES  PARENTSICARETAKERS  8 129 131 1,267 11  CHILDREN  9 5 232 228 2,546 22  ***TRANSITIONAL MO HEALTHNET  PARENTSICARETAKERS  0 0 0 0 0  CHILDREN  9 5 232 228 2,546 22  ***TRANSITIONAL MO HEALTHNET  PARENTSICARETAKERS  0 0 0 0 0  CHILDREN  7 TOTAL MHKMMFTTMH  FAMILIES  PARENTSICARETAKERS  8 129 131 1,267 11  CHILDREN  3 3 3 396 3,924 33  FARENTSICARETAKERS  6 129 131 1,267 11  TOTAL MHKMMFTTMH  FAMILIES  PARENTSICARETAKERS  0 0 0 0 0 0  CHILDREN  3 3 3 3 3 3 3 3 3 3 3 3 3 3 3 3 3 3 3   | *** FAMILY MO HEALTHNET NON-FFM |          |          |         |       |          |
| APPLICATIONS REJECTED  APPLICATIONS WITHDRAWN  3 1 1 5 5 50  APPLICATIONS WITHDRAWN  3 1 1 5 5 50  APPLICATIONS PENDING  8 9 19 143  ****FAMILY MO HEALTHNET FFM  APPLICATIONS RECEIVED  0 3 2 2 26  APPLICATIONS RECEIVED  0 1 1 8  APPLICATIONS REJECTED  1 0 1 1 8  APPLICATIONS REJECTED  1 0 1 8  APPLICATIONS WITHDRAWN  0 0 0 2 111  APPLICATIONS PENDING  2 4 2 2 23  ****MOHEALTHNET FOR KIDS  NON-CHIP POVERTY CHILDREN  237 516 450 4,393 31  CHIP PREMIUM CHILDREN  0 3 0 36  CHIP PREMIUM CHILDREN  21 46 48 485 4  ***MOHEALTHNET FOR KIDS  MO HEALTHNET FOR KIDS  MO HEALTHNET FOR RAILIES  PARENTSICARET AKERS  0 HUDREN  4 131 1,287 11  TRANSITIONAL MOHEALTHNET  PARENTSICARET AKERS  0 0 0 0 0  TOTAL MHKMHF/TMH  FAMILIES  200 423 336 3,924  TRANSITIONAL MOHEALTHNET  PARENTSICARET AKERS  0 0 0 0 0  TOTAL MHKMHF/TMH  FAMILIES  200 423 336 3,924  TRANSITIONAL MOHEALTHNET  PARENTSICARET AKERS  0 0 0 0 0  TOTAL MHKMHF/TMH  FAMILIES  200 423 336 3,924  TRANSITIONAL MOHEALTHNET  PARENTSICARET AKERS  0 0 0 0 0  TOTAL MHKMHF/TMH  FAMILIES  200 423 336 3,924  TRANSITIONAL MOHEALTHNET  PARENTSICARET AKERS  0 0 0 0 0  TOTAL MHKMHF/TMH  FAMILIES  200 423 336 3,924  TRANSITIONAL MOHEALTHNET  PARENTSICARET AKERS  0 0 0 0 0  TOTAL MHKMHF/TMH  FAMILIES  200 423 336 3,924  TRANSITIONAL MOHEALTHNET  PARENTSICARET AKERS  0 0 0 0 0  TOTAL MHKMHF/TMH  FAMILIES  200 423 336 3,924  TRANSITIONAL MOHEALTHNET  PARENTSICARET AKERS  0 0 0 0 0  TOTAL MHKMHF/TMH  FAMILIES  200 423 336 3,924  TRANSITIONAL MOHEALTHNET  PARENTSICARET AKERS  0 0 0 0 0 0  TOTAL MHKMHF/TMH  FAMILIES  200 423 336 3,924  TRANSITIONAL MOHEALTHNET  PARENTSICARET AKERS  0 0 0 0 0 0  TOTAL MHKMHF/TMH  TO DEPART OF THE AMERICAN ARE   | APPLICATIONS RECEIVED           | 10       | 8        | 15      | 154   | 14       |
| APPLICATIONS WITHDRAWN   | APPLICATIONS APPROVED           | 2        | 1        | 5       | 75    | 2        |
| ### APPLICATIONS PENDING   | APPLICATIONS REJECTED           | 2        | 3        | 1       | 26    | 1        |
| *** FAMILY MO HEALTHNET FFM APPLICATIONS RECEIVED  APPLICATIONS REJECTED  0  | APPLICATIONS WITHDRAWN          | 3        | 1        | 5       | 50    | 3        |
| APPLICATIONS RECEIVED  | APPLICATIONS PENDING            | 8        | 9        | 19      | 143   | 12       |
| APPLICATIONS RECEIVED  |                                 |          |          |         |       |          |
| APPLICATIONS APPROVED 0 1 1 8 8 APPLICATIONS REJECTED 1 0 0 1 8 8 APPLICATIONS WITHDRAWN 0 0 0 2 111 APPLICATIONS WITHDRAWN 0 0 0 2 2 111 APPLICATIONS WITHDRAWN 0 0 0 2 2 111 APPLICATIONS PENDING 2 4 4 2 2 23  MO HEALTHNET FOR KIDS  | *** FAMILY MO HEALTHNET FFM     |          |          |         |       |          |
| APPLICATIONS REJECTED 1 0 1 8 APPLICATIONS REJECTED 1 0 0 1 8 APPLICATIONS WITHDRAWN 0 0 2 2 111 APPLICATIONS PENDING 2 4 2 2 23 APPLICATIONS PENDING 2 4 4 2 2 23 APPLICATIONS PEDING 2 24 2 25 APPLICATIONS PEDING 2 24 4 2 2 23 APPLICATIONS PEDING 2 24 2 25 APPLICATIONS PEDING 2 24 APPLICATIONS PEDING 2 24 APPLICATIONS PEDING 2 24 APPLICATIONS PEDING 2 25 APPLICATIONS PEDING 2 2 2 APPLICATIONS PEDING 2 2 APPLICATIONS PEDING 2 2 APPLICATIONS PEDING 2 2 APPLICATIONS PEDING 2 2 APPLICATIO | APPLICATIONS RECEIVED           | 0        | 3        | 2       | 26    | 1        |
| APPLICATIONS WITHORAWN  APPLICATIONS WITHORAWN  APPLICATIONS PENDING  2  | APPLICATIONS APPROVED           | 0        | 1        | 1       | 8     | 0        |
| APPLICATIONS PENDING   | APPLICATIONS REJECTED           | 1        | 0        | 1       | 8     | 0        |
| MO HEALTHNET FOR KIDS  | APPLICATIONS WITHDRAWN          | 0        | 0        | 2       | 11    | 0        |
| NON-CHIP POVERTY CHILDREN  | APPLICATIONS PENDING            | 2        | 4        | 2       | 23    | 1        |
| NON-CHIP POVERTY CHILDREN  |                                 |          |          |         |       |          |
| CHIP NO COST CHILDREN  | MO HEALTHNET FOR KIDS           |          |          |         |       |          |
| CHIP PREMIUM CHILDREN  | NON-CHIP POVERTY CHILDREN       | 237      | 516      | 450     | 4,393 | 373      |
| MO HEALTHNET FOR FAMILIES   PARENTS/CARETAKERS   68   129   131   1,287   11   1,287   11   1,287   11   1,287   11   1,287   11   1,287   11   1,287   11   1,287   11   1,287   11   1,287   | CHIP NO COST CHILDREN           | 0        | 3        | 0       | 36    | 1        |
| PARENTS/CARETAKERS   | CHIP PREMIUM CHILDREN           | 21       | 46       | 48      | 485   | 47       |
| PARENTS/CARETAKERS   |                                 |          |          |         |       |          |
| CHILDREN   95   232   228   2,546   20   | MO HEALTHNET FOR FAMILIES       |          |          |         |       |          |
| TRANSITIONAL MO HEALTHNET PARENTS/CARETAKERS  0 0 0 0 0 0 CHILDREN 0 0 0 0 0 0  TOTAL MHK/MHF/TMH FAMILIES 200 423 396 3,924 33 PARENTS/CARETAKERS 68 129 131 1,287 11 CHILDREN 353 797 726 7,460 66 NEWBORNS CHILDREN 53 111 94 892 7  MPW MO HEALTHNET FOR PREG WOMEN 19 34 32 326 2 EXTENDED WOMEN'S HEALTH 27 55 33 386 3  UWHS PERSONS 23 33 67 491 4  SHOW ME HEALTHY BABIES PERSONS 0 1 0 15  SHOW ME HEALTHY BABIES PERSONS 0 1 5 23 PERSONS 0 0 0 0 0  "*** PEFOR KIDS 0 0 0 0 0  "*** PE FOR KIDS 0 0 0 0 0  APPLICATIONS RECEIVED 0 0 0 0 1  APPLICATIONS REPECTED 0 0 0 0 1  APPLICATIONS REPECTED   | PARENTS/CARETAKERS              | 68       | 129      | 131     | 1,287 | 101      |
| PARENTS/CARETAKERS 0 0 0 0 0 0 0 0 0 0 0 0 0 0 0 0 0 0 0   | CHILDREN                        | 95       | 232      | 228     | 2,546 | 207      |
| PARENTS/CARETAKERS 0 0 0 0 0 0 0 0 0 0 0 0 0 0 0 0 0 0 0   |                                 |          |          |         |       |          |
| CHILDREN   | TRANSITIONAL MO HEALTHNET       |          |          |         |       |          |
| TOTAL MHK/MHF/TMH  | PARENTS/CARETAKERS              | 0        | 0        | 0       | 0     | 0        |
| FAMILIES 200 423 396 3,924 33 PARENTS/CARETAKERS 68 129 131 1,287 110 CHILDREN 353 797 726 7,460 62  NEWBORNS CHILDREN 53 111 94 892 77  MPW MO HEALTHNET FOR PREG WOMEN 19 34 32 326 2 EXTENDED WOMEN'S HEALTH 27 55 33 385 3  UWHS PERSONS 23 33 67 491 4  SHOW ME HEALTHY BABIES PERSONS 0 1 0 1 5  **** BCCT PERSONS 0 1 1 5 23 PRESUMPTIVE ELIGIBILITY PERSONS 0 0 0 0 0 0  **** PE FOR KIDS 0 0 0 0 0 0 0  APPLICATIONS RECEIVED 0 0 0 0 0 0 1  APPLICATIONS RECEIVED 0 0 0 0 0 0 0 0 0 0 0 0 0 0 0 0 0 0 0  | CHILDREN                        | 0        | 0        | 0       | 0     | 0        |
| FAMILIES 200 423 396 3,924 33 PARENTS/CARETAKERS 68 129 131 1,287 110 CHILDREN 353 797 726 7,460 62  NEWBORNS CHILDREN 53 111 94 892 7  MPW MO HEALTHNET FOR PREG WOMEN 19 34 32 326 2 EXTENDED WOMEN'S HEALTH 27 55 33 385 3  UWHS PERSONS 23 33 67 491 4  SHOW ME HEALTHY BABIES PERSONS 0 1 0 1 5  ""BCCT PERSONS 0 1 5 23 PRESUMPTIVE ELIGIBILITY PERSONS 0 0 0 0 0 0  """ PE FOR KIDS 0 0 0 0 0 0 0 0 0 0 0 0 0 0 0 0 0 0 0   |                                 |          |          |         |       |          |
| PARENTS/CARETAKERS   | TOTAL MHK/MHF/TMH               |          |          |         |       |          |
| CHILDREN   353   797   726   7,460   62  | FAMILIES                        | 200      | 423      | 396     | 3,924 | 332      |
| NEWBORNS   53  | PARENTS/CARETAKERS              | 68       | 129      | 131     | 1,287 | 101      |
| CHILDREN   53  | CHILDREN                        | 353      | 797      | 726     | 7,460 | 628      |
| CHILDREN   53  |                                 |          |          |         |       |          |
| MPW  | NEWBORNS                        |          |          |         |       |          |
| MO HEALTHNET FOR PREG WOMEN 19 34 32 326 2 EXTENDED WOMEN'S HEALTH 27 55 33 385 3  UWHS  PERSONS 23 33 67 491 4  SHOW ME HEALTHY BABIES  PERSONS 0 1 0 15  **** BCCT  PERSONS 0 1 5 23  PRESUMPTIVE ELIGIBILITY PERSONS 0 0 0 0 0  ***** PE FOR KIDS 0 0 0 0 0  ***** PE FOR KIDS 0 0 0 0 0 0  ***** MHCC  APPLICATIONS RECEIVED 0 0 0 0 0 0  APPLICATIONS RECEIVED 0 0 0 0 0 1  APPLICATIONS REJECTED 0 0 0 0 0 0   | CHILDREN                        | 53       | 111      | 94      | 892   | 77       |
| MO HEALTHNET FOR PREG WOMEN 19 34 32 326 2 EXTENDED WOMEN'S HEALTH 27 55 33 385 3  UWHS  PERSONS 23 33 67 491 4  SHOW ME HEALTHY BABIES  PERSONS 0 1 0 15  **** BCCT  PERSONS 0 1 5 23  PRESUMPTIVE ELIGIBILITY PERSONS 0 0 0 0 0  ***** PE FOR KIDS 0 0 0 0 0  ***** PE FOR KIDS 0 0 0 0 0 0  ***** MHCC  APPLICATIONS RECEIVED 0 0 0 0 0 0  APPLICATIONS RECEIVED 0 0 0 0 0 1  APPLICATIONS REJECTED 0 0 0 0 0 0   |                                 |          |          |         |       |          |
| EXTENDED WOMEN'S HEALTH 27 55 33 385 3  UWHS  PERSONS 23 33 67 491 4  SHOW ME HEALTHY BABIES  PERSONS 0 1 0 1 0 15  **** BCCT  PERSONS 0 1 5 23  PRESUMPTIVE ELIGIBILITY PERSONS 0 0 0 0 0  **** PE FOR KIDS 0 0 0 0 0 0  ***** PE FOR KIDS 0 0 0 0 0 0 0  ***** MHCC  APPLICATIONS RECEIVED 0 0 0 0 0 0 1  APPLICATIONS RECEIVED 0 0 0 0 0 0 0 0 0 0 0 0 0 0 0 0 0 0 0  | MPW                             |          |          |         |       |          |
| UWHS         23         33         67         491         4           SHOW ME HEALTHY BABIES         9         1         0         15           PERSONS         0         1         0         15           **** BCCT         9         0         1         5         23           PRESUMPTIVE ELIGIBILITY PERSONS         0         0         0         0           **** PE FOR KIDS         0         0         0         0           **** MHCC         0         0         0         0           APPLICATIONS RECEIVED         0         0         0         0           APPLICATIONS REJECTED         0         0         0         0           APPLICATIONS REJECTED         0         0         0         0   | MO HEALTHNET FOR PREG WOMEN     | 19       | 34       | 32      | 326   | 26       |
| PERSONS         23         33         67         491         4           SHOW ME HEALTHY BABIES         0         1         0         15           PERSONS         0         1         5         23           PERSONS PERSUMPTIVE ELIGIBILITY PERSONS         0         0         0         0           **** PE FOR KIDS         0         0         0         0           **** PE FOR KIDS         0         0         0         0           **** MHCC         0         0         0         0           APPLICATIONS RECEIVED         0         0         0         0           APPLICATIONS REJECTED         0         0         0         0           0         0         0         0         0  | EXTENDED WOMEN'S HEALTH         | 27       | 55       | 33      | 385   | 32       |
| PERSONS         23         33         67         491         4           SHOW ME HEALTHY BABIES         0         1         0         15           PERSONS         0         1         5         23           PERSONS PERSUMPTIVE ELIGIBILITY PERSONS         0         0         0         0           **** PE FOR KIDS         0         0         0         0           **** PE FOR KIDS         0         0         0         0           **** MHCC         0         0         0         0           APPLICATIONS RECEIVED         0         0         0         0           APPLICATIONS REJECTED         0         0         0         0           0         0         0         0         0  |                                 |          |          |         |       |          |
| SHOW ME HEALTHY BABIES   |                                 |          |          |         |       |          |
| PERSONS 0 1 0 15  *** BCCT  PERSONS 0 1 5 23  PRESUMPTIVE ELIGIBILITY PERSONS 0 0 0 0 0  *** PE FOR KIDS 0 0 0 0 0  *** MHCC  APPLICATIONS RECEIVED 0 0 0 0 0  APPLICATIONS APPROVED 0 0 0 0 0  APPLICATIONS REJECTED 0 0 0 0 0  | PERSONS                         | 23       | 33       | 67      | 491   | 44       |
| PERSONS 0 1 0 15  *** BCCT  PERSONS 0 1 5 23  PRESUMPTIVE ELIGIBILITY PERSONS 0 0 0 0 0  *** PE FOR KIDS 0 0 0 0 0  *** MHCC  APPLICATIONS RECEIVED 0 0 0 0 0  APPLICATIONS APPROVED 0 0 0 0 0  APPLICATIONS REJECTED 0 0 0 0 0  |                                 |          |          |         |       |          |
| *** BCCT PERSONS 0 1 5 23 PRESUMPTIVE ELIGIBILITY PERSONS 0 0 0 0  **** PE FOR KIDS 0 0 0 0 0  **** MHCC APPLICATIONS RECEIVED 0 0 0 0 APPLICATIONS APPROVED 0 0 0 0 1 APPLICATIONS REJECTED 0 0 0 0 0   |                                 |          |          |         |       |          |
| PERSONS         0         1         5         23           PRESUMPTIVE ELIGIBILITY PERSONS         0         0         0         0           **** PE FOR KIDS         0         0         0         0           **** MHCC         *** MHCC         ***  APPLICATIONS RECEIVED         0         0         0         0           APPLICATIONS APPROVED         0         0         0         1         0         0           APPLICATIONS REJECTED         0         0         0         0         0         0  | PERSONS                         | 0        | 1        | 0       | 15    | 0        |
| PERSONS         0         1         5         23           PRESUMPTIVE ELIGIBILITY PERSONS         0         0         0         0           **** PE FOR KIDS         0         0         0         0           **** MHCC         *** MHCC         ***  APPLICATIONS RECEIVED         0         0         0         0           APPLICATIONS APPROVED         0         0         0         1         0  |                                 |          |          |         |       |          |
| PRESUMPTIVE ELIGIBILITY PERSONS         0         0         0         0           **** PE FOR KIDS         0         0         0         0           **** MHCC         **** MHCC         **** MPLICATIONS RECEIVED         0         0         0         0           APPLICATIONS APPROVED         0         0         0         1         0 <td< td=""><td></td><td></td><td></td><td></td><td></td><td></td></td<>   |                                 |          |          |         |       |          |
| *** PE FOR KIDS 0 0 0 0 0  *** MHCC  APPLICATIONS RECEIVED 0 0 0 0 0  APPLICATIONS APPROVED 0 0 0 0 1  APPLICATIONS REJECTED 0 0 0 0 0   | PERSONS                         | 0        | 1        | 5       | 23    | 1        |
| *** MHCC  APPLICATIONS RECEIVED 0 0 0 0  APPLICATIONS APPROVED 0 0 0 1  APPLICATIONS REJECTED 0 0 0 0  | PRESUMPTIVE ELIGIBILITY PERSONS | 0        | 0        | 0       | 0     | 0        |
| *** MHCC  APPLICATIONS RECEIVED 0 0 0 0  APPLICATIONS APPROVED 0 0 0 1  APPLICATIONS REJECTED 0 0 0 0  |                                 |          |          |         |       |          |
| APPLICATIONS RECEIVED         0         0         0         0           APPLICATIONS APPROVED         0         0         0         1           APPLICATIONS REJECTED         0         0         0         0  | *** PE FOR KIDS                 | 0        | 0        | 0       | 0     | 0        |
| APPLICATIONS RECEIVED         0         0         0         0           APPLICATIONS APPROVED         0         0         0         1           APPLICATIONS REJECTED         0         0         0         0  |                                 |          |          |         |       |          |
| APPLICATIONS APPROVED         0         0         0         1           APPLICATIONS REJECTED         0         0         0         0  |                                 |          |          |         |       |          |
| APPLICATIONS REJECTED 0 0 0  |                                 |          |          |         |       | 0        |
|  |                                 | 0        | 0        | 0       | 1     | 0        |
| APPLICATIONS PENDING 0 0 0   |                                 | 0        | 0        | 0       | 0     | 0        |
|  | APPLICATIONS PENDING            | 0        | 0        | 0       | 0     | 0        |
| PERSONS 0 1 0 6  | PERSONS                         | 0        | 1        | 0       | 6     | 1        |
|  |                                 |          |          |         |       |          |
| *** REFUGEE  | *** REFUGEE                     |          |          |         |       |          |
| APPLICATIONS RECEIVED 0 0 0  | APPLICATIONS RECEIVED           | 0        | 0        | 0       | 0     | 0        |
| APPLICATIONS APPROVED 0 0 0  | APPLICATIONS APPROVED           | 0        | 0        | 0       | 0     | 0        |

|   | NNA/           | NIA/           | NIVA          | NIVA       | N IVA/         |
|---|----------------|----------------|---------------|------------|----------------|
|   | NW<br>ATCHISON | NW<br>CALDWELL | NW<br>CARROLL | NW<br>CASS | NW<br>CHARITON |
| *** REFUGEE (CONTINUED)                     | ATCHISON       | CALDWELL       | CARROLL       | CASS       | CHARTION       |
| APPLICATIONS REJECTED                       | 0              | 0              | 0             | 0          | 0              |
| APPLICATIONS PENDING                        | 0              | 0              | 0             | 0          | 0              |
| CASES                                       | 0              | 0              | 0             | 1          | 0              |
| PERSONS                                     | 0              | 0              | 0             | 1          | 0              |
| TOTAL PAYMENTS                              | \$0            | \$0            | \$0           | \$136      | \$0            |
|   |                |                |               |            | •              |
| *** SSI ONLY                                |                |                |               |            |                |
| PERSONS                                     | 0              | 0              | 0             | 3          | 0              |
|   |                |                |               |            |                |
| *** SSI-SP                                  |                |                |               |            |                |
| PERSONS                                     | 0              | 0              | 0             | 0          | 0              |
| TOTAL PAYMENTS                              | \$0            | \$0            | \$0           | \$0        | \$0            |
|   |                |                |               |            |                |
| *** SP ONLY                                 |                |                |               |            |                |
| PERSONS                                     | 0              | 0              | 0             | 0          | 0              |
| TOTAL PAYMENTS                              | \$0            | \$0            | \$0           | \$0        | \$0            |
| *** MHABD                                   |                |                |               |            |                |
| APPLICATIONS RECEIVED                       | 4.4            | 00             | 29            | 474        | 40             |
| APPLICATIONS RECEIVED APPLICATIONS APPROVED | 11             | 23<br>7        |               | 174        | 18             |
|   | 6              |                | 11            | 56         | 10             |
| APPLICATIONS REJECTED                       | 10             | 5              | 19            | 107        | 17             |
| APPLICATIONS PENDING                        | 12             | 25             | 22            | 183        | 15             |
| BLIND PENSION                               |                |                |               |            |                |
| PERSONS                                     | 2              | 3              | 4             | 38         | 1              |
| PAYMENTS                                    | \$1,456        | \$2,184        | \$2,912       | \$27,664   | \$2,912        |
| TATMENTS                                    | \$1,430        | φ2,104         | φ2,912        | \$27,004   | ΨZ,91Z         |
| SUPPLEMENTAL AID TO THE BLIND               |                |                |               |            |                |
| PERSONS                                     | 1              | 4              | 1             | 11         | 1              |
| PAYMENTS                                    | \$728          | \$2,805        | \$728         | \$7,139    | \$727          |
|   | Ų, <u>2</u> 0  | Ψ2,000         | ψ, <u>2</u> 0 | ψ1,100     | Ψ121           |
| SPENDDOWN                                   |                |                |               |            |                |
| PERSONS                                     | 17             | 21             | 44            | 197        | 22             |
|   |                |                |               |            |                |
| NON-SPENDDOWN                               |                |                |               |            |                |
| PERSONS                                     | 134            | 188            | 259           | 1,346      | 186            |
|   |                |                |               |            |                |
| TICKET-TO-WORK                              |                |                |               |            |                |
| NON-PREMIUM PERSONS                         | 1              | 0              | 0             | 6          | 0              |
| PREMIUM PERSONS                             | 3              | 1              | 0             | 20         | 1              |
|   |                |                |               |            |                |
| NURSING CARE                                |                |                |               |            |                |
| TOTAL PERSONS                               | 0              | 1              | 1             | 27         | 1              |
| RCF-II                                      | 0              | 0              | 0             | 18         | 0              |
| RCF-I                                       | 0              | 1              | 1             | 9          | 1              |
| SNF-ICF                                     | 0              | 0              | 0             | 0          | 0              |
| TOTAL PAYMENTS                              | \$0            | \$206          | \$141         | \$7,827    | \$206          |
| RCF-II                                      | \$0            | \$0            | \$0           | \$5,973    | \$0            |
| RCF-I                                       | \$0            | \$0            | \$0           | \$0        | \$0            |
| SNF-ICF                                     | \$0            | \$206          | \$141         | \$1,854    | \$206          |
| OMB.  |                |                |               |            |                |
| QMB   |                |                |               |            |                |
| PERSONS                                     | 16             | 28             | 32            | 138        | 20             |
| OL MD                                       |                |                |               |            |                |
| SLMB  | ء ء            |                |               |            |                |
| PERSONS                                     | 28             | 43             | 44            | 298        | 28             |
| VENDOR                                      |                |                |               |            |                |
| VENDOR                                      |                |                | 2.1           | 507        | 400            |
| PERSONS                                     | 62             | 53             | 81            | 527        | 166            |

|  | NW           | NW     | NW      | NW     | NW     |
|--|--------------|--------|---------|--------|--------|
|  | CLINTON      | COOPER | DAVIESS | GENTRY | GRUNDY |
| *** FAMILY MO HEALTHNET NON-FFM  |              |        |         |        |        |
| APPLICATIONS RECEIVED  | 31           | 29     | 13      |        |        |
| APPLICATIONS APPROVED APPLICATIONS REJECTED  | 20           | 9      |         |        |        |
|  | 4            | 3      | 3       | 4      | 4      |
| APPLICATIONS WITHDRAWN APPLICATIONS PENDING  | 16           | 15     | 5       | 4      | 2      |
| APPLICATIONS PENDING   | 28           | 30     | 12      | 14     | 24     |
| *** FAMILY MO HEALTHNET FFM  |              |        |         |        |        |
| APPLICATIONS RECEIVED  | 3            | 1      | 1       | 1      | 0      |
| APPLICATIONS APPROVED  | 0            | 2      |         |        |        |
| APPLICATIONS REJECTED  | 0            | 0      |         |        |        |
| APPLICATIONS WITHDRAWN   | 3            | 1      | 1       | 0      |        |
| APPLICATIONS PENDING   | 4            | 1      | 2       | 1      | 0      |
| ALL FEIGHTIONS LENDING   | <del>_</del> | '      |         | '      | 0      |
| MO HEALTHNET FOR KIDS  |              |        |         |        |        |
| NON-CHIP POVERTY CHILDREN  | 856          | 988    | 548     | 380    | 552    |
| CHIP NO COST CHILDREN  | 4            | 4      | 2       | 5      | 1      |
| CHIP PREMIUM CHILDREN  | 83           | 90     | 50      |        | 49     |
| The state of the s |              | 30     | 30      | - 51   | +3     |
| MO HEALTHNET FOR FAMILIES  |              |        |         |        |        |
| PARENTS/CARETAKERS   | 262          | 222    | 129     | 89     | 178    |
| CHILDREN   | 533          | 395    | 269     | 154    | 312    |
|  |              |        |         |        |        |
| TRANSITIONAL MO HEALTHNET  |              |        |         |        |        |
| PARENTS/CARETAKERS   | 0            | 0      | 0       | 0      | 0      |
| CHILDREN   | 0            | 0      | 0       | 0      | 0      |
|  |              |        |         |        |        |
| TOTAL MHK/MHF/TMH  |              |        |         |        |        |
| FAMILIES   | 763          | 763    | 431     | 299    | 491    |
| PARENTS/CARETAKERS   | 262          | 222    | 129     | 89     | 178    |
| CHILDREN   | 1,476        | 1,477  | 869     | 590    | 914    |
|  |              |        |         |        |        |
| NEWBORNS   |              |        |         |        |        |
| CHILDREN   | 191          | 188    | 113     | 80     | 155    |
|  |              |        |         |        |        |
| MPW  |              |        |         |        |        |
| MO HEALTHNET FOR PREG WOMEN  | 81           | 69     | 38      | 19     | 60     |
| EXTENDED WOMEN'S HEALTH  | 83           | 80     | 62      | 39     | 67     |
|  |              |        |         |        |        |
| UWHS   |              |        |         |        |        |
| PERSONS  | 86           | 127    | 38      | 42     | 46     |
|  |              |        |         |        |        |
| SHOW ME HEALTHY BABIES   |              |        |         |        | _      |
| PERSONS  | 1            | 3      | 1       | 0      | 0      |
| ***  |              |        |         |        |        |
| *** BCCT   |              |        |         |        | _      |
| PERSONS  | 1            | 2      | 5       | 0      | 3      |
| PRESUMPTIVE ELIGIBILITY PERSONS  | 0            | 1      | 0       | 0      | 0      |
| ***  |              |        |         |        |        |
| *** PE FOR KIDS  | 1            | 3      | 0       | 0      | 0      |
| *** MHCC   |              |        |         |        |        |
|  | 4            | 0      | 0       | 0      | 0      |
| APPLICATIONS RECEIVED  | 1            | 0      |         | _      |        |
| APPLICATIONS APPROVED  | 0            | 0      |         |        |        |
| APPLICATIONS REJECTED  | 1            | 0      |         |        |        |
| APPLICATIONS PENDING   | 0            | 0      |         |        |        |
| PERSONS  | 4            | 1      | 4       | 0      | 1      |
| *** PECUCE   |              |        |         |        |        |
| *** REFUGEE  |              | -      | -       | -      | -      |
| APPLICATIONS RECEIVED  | 0            | 0      |         |        |        |
| APPLICATIONS APPROVED  | 0            | 0      | 0       | 0      | 0      |

|                               | NW      | NW      | NW       | NW       | NW      |
|-------------------------------|---------|---------|----------|----------|---------|
|                               | CLINTON | COOPER  | DAVIESS  | GENTRY   | GRUNDY  |
| *** REFUGEE (CONTINUED)       |         |         |          |          |         |
| APPLICATIONS REJECTED         | 0       | 0       | 0        | 0        | 0       |
| APPLICATIONS PENDING          | 0       | 0       | 0        | 0        | 0       |
| CASES                         | 0       | 0       | 0        | 0        | 0       |
| PERSONS                       | 0       | 0       | 0        | 0        | 0       |
| TOTAL PAYMENTS                | \$0     | \$0     | \$0      | \$0      | \$0     |
| *** SSI ONLY                  |         |         |          |          |         |
|                               | •       |         |          |          |         |
| PERSONS                       | 0       | 0       | 1        | 1        | 2       |
| *** SSI-SP                    |         |         |          |          |         |
| PERSONS                       | 0       | 0       | 0        | 0        | 0       |
| TOTAL PAYMENTS                | \$0     | \$0     | \$0      | \$0      | \$0     |
|                               |         |         |          |          |         |
| *** SP ONLY PERSONS           | 0       | 0       | 0        | 0        | 0       |
| TOTAL PAYMENTS                | \$0     | \$0     | 0<br>\$0 | 0<br>\$0 | -       |
| TOTAL PATIMENTS               | ΦΟ      | Φ0      | Φ0       | ΦΟ       | ΦΟ      |
| *** MHABD                     |         |         |          |          |         |
| APPLICATIONS RECEIVED         | 25      | 43      | 19       | 10       | 16      |
| APPLICATIONS APPROVED         | 15      | 23      | 7        | 5        | 14      |
| APPLICATIONS REJECTED         | 10      | 15      | 11       | 6        | 11      |
| APPLICATIONS PENDING          | 35      | 43      | 23       | 10       | 16      |
|                               |         |         |          |          |         |
| BLIND PENSION                 |         |         |          |          |         |
| PERSONS                       | 10      | 8       | 3        | 4        | 6       |
| PAYMENTS                      | \$7,280 | \$5,824 | \$2,184  | \$2,912  | \$4,368 |
| SUPPLEMENTAL AID TO THE BLIND |         |         |          |          |         |
| PERSONS                       | 1       | 1       | 3        | 2        | 2       |
| PAYMENTS                      | \$728   | \$239   | \$782    | \$903    | \$1,162 |
| TATMENTS                      | φ120    | φ239    | φ102     | φ903     | \$1,102 |
| SPENDDOWN                     |         |         |          |          |         |
| PERSONS                       | 54      | 77      | 27       | 37       | 48      |
| NON CREVIDEOWN                |         |         |          |          |         |
| NON-SPENDDOWN                 | 202     | 4.47    | 200      | 400      | 000     |
| PERSONS                       | 286     | 447     | 206      | 182      | 339     |
| TICKET-TO-WORK                |         |         |          |          |         |
| NON-PREMIUM PERSONS           | 0       | 1       | 1        | 7        | 0       |
| PREMIUM PERSONS               | 3       | 5       | 1        | 4        | 4       |
|                               |         |         |          |          |         |
| NURSING CARE                  |         |         |          |          |         |
| TOTAL PERSONS                 | 1       | 6       | 0        | 1        | 21      |
| RCF-II                        | 1       | 3       | 0        | 1        | 5       |
| RCF-I                         | 0       | 3       | 0        | 0        | 15      |
| SNF-ICF                       | 0       | 0       | 0        |          | 1       |
| TOTAL PAYMENTS                | \$342   | \$1,644 | \$0      |          | \$4,892 |
| RCF-II                        | \$342   | \$1,026 | \$0      |          | \$1,710 |
| RCF-I                         | \$0     | \$0     | \$0      |          | \$342   |
| SNF-ICF                       | \$0     | \$618   | \$0      | \$0      | \$2,840 |
| QMB                           |         |         |          |          |         |
| PERSONS                       | 30      | 43      | 27       | 15       | 29      |
|                               |         |         |          |          |         |
| SLMB                          |         |         |          |          |         |
| PERSONS                       | 74      | 82      | 60       | 28       | 55      |
| VENDOR                        |         |         |          |          |         |
| VENDOR<br>DEDSONS             | 400     | 400     | 04       | 20       | 440     |
| PERSONS                       | 132     | 139     | 31       | 69       | 142     |

|                                 | NW       | NW   | NW      | NW        | NW    |
|---------------------------------|----------|------|---------|-----------|-------|
|                                 | HARRISON | HOLT | JOHNSON | LAFAYETTE | LINN  |
| *** FAMILY MO HEALTHNET NON-FFM |          |      |         |           |       |
| APPLICATIONS RECEIVED           | 11       | 12   | 68      | 42        | 17    |
| APPLICATIONS APPROVED           | 1        | 1    | 21      | 17        | 5     |
| APPLICATIONS REJECTED           | 0        | 1    | 12      | 10        | 2     |
| APPLICATIONS WITHDRAWN          | 1        | 2    | 18      | 14        | 6     |
| APPLICATIONS PENDING            | 17       | 12   | 68      | 51        | 21    |
|                                 |          |      |         |           |       |
| *** FAMILY MO HEALTHNET FFM     |          |      |         |           |       |
| APPLICATIONS RECEIVED           | 1        | 1    | 8       | 6         | 4     |
| APPLICATIONS APPROVED           | 1        | 0    | 6       | 3         | 0     |
| APPLICATIONS REJECTED           | 1        | 0    | 3       | 6         | 0     |
| APPLICATIONS WITHDRAWN          | 0        | 1    | 4       | 7         | 2     |
| APPLICATIONS PENDING            | 3        | 1    | 12      | 7         | 7     |
| MO HEALTHNET FOR KIDS           |          |      |         |           |       |
| NON-CHIP POVERTY CHILDREN       | CEO      | 220  | 4.007   | 4.070     | 000   |
|                                 | 659      | 238  | 1,987   | 1,673     | 669   |
| CHIP NO COST CHILDREN           | 4        | 1    | 7       | 9         |       |
| CHIP PREMIUM CHILDREN           | 69       | 21   | 161     | 167       | 53    |
| MO HEALTHNET FOR FAMILIES       |          |      |         |           |       |
| PARENTS/CARETAKERS              | 131      | 46   | 611     | 476       | 187   |
| CHILDREN                        | 237      | 80   | 1,162   | 947       | 349   |
|                                 |          |      |         |           |       |
| TRANSITIONAL MO HEALTHNET       |          |      |         |           |       |
| PARENTS/CARETAKERS              | 0        | 0    |         | 0         | 0     |
| CHILDREN                        | 0        | 0    | 0       | 0         | 0     |
| TOTAL MHK/MHF/TMH               |          |      |         |           |       |
| FAMILIES                        | 500      | 182  | 1,766   | 1,456     | 568   |
| PARENTS/CARETAKERS              | 131      | 46   | 611     | 476       |       |
| CHILDREN                        | 969      | 340  | 3,317   | 2,796     |       |
| CHIEDREN                        | 909      | 340  | 3,317   | 2,790     | 1,073 |
| NEWBORNS                        |          |      |         |           |       |
| CHILDREN                        | 132      | 44   | 434     | 356       | 162   |
|                                 | .02      |      |         | 300       |       |
| MPW                             |          |      |         |           |       |
| MO HEALTHNET FOR PREG WOMEN     | 50       | 11   | 148     | 134       | 63    |
| EXTENDED WOMEN'S HEALTH         | 57       | 19   | 171     | 153       | 67    |
|                                 |          |      |         |           |       |
| UWHS                            |          |      |         |           |       |
| PERSONS                         | 58       | 21   | 238     | 185       | 70    |
| SHOW ME HEALTHY BABIES          |          |      |         |           |       |
| PERSONS                         | 0        | 0    | 2       | 3         | 1     |
| LENGONO                         |          | - U  |         |           |       |
| *** BCCT                        |          |      |         |           |       |
| PERSONS                         | 4        | 0    | 7       | 8         | 5     |
| PRESUMPTIVE ELIGIBILITY PERSONS | 0        | 0    |         | 0         |       |
|                                 |          |      |         |           |       |
| *** PE FOR KIDS                 | 0        | 0    | 1       | 3         | 0     |
| *** MHCC                        |          |      |         |           |       |
| APPLICATIONS RECEIVED           | 0        | 0    | 0       | 2         | 0     |
| APPLICATIONS APPROVED           | 0        | 0    | -       |           |       |
| APPLICATIONS REJECTED           | 0        | 0    |         |           |       |
| APPLICATIONS PENDING            | 0        | 0    |         |           |       |
| PERSONS                         | 1        | 1    | 0       | _         |       |
|                                 |          |      |         | 40        | Ĭ     |
| *** REFUGEE                     |          |      |         |           |       |
| APPLICATIONS RECEIVED           | 0        | 0    | 0       | 0         | 0     |
| APPLICATIONS APPROVED           | 0        | 0    | 0       | 0         | 0     |

|                               | NIM            | NIM        | NIM              | NIM                | NDA/           |
|-------------------------------|----------------|------------|------------------|--------------------|----------------|
|                               | NW<br>HARRISON | NW<br>HOLT | NW<br>JOHNSON    | NW<br>LAFAYETTE    | NW<br>LINN     |
| *** REFUGEE (CONTINUED)       | HARRIOON       | HOLI       | 3011140014       | LAIAILIIL          | LIMIN          |
| APPLICATIONS REJECTED         | 0              | 0          | 0                | 0                  | 0              |
| APPLICATIONS PENDING          | 0              | 0          | 0                | 0                  | 0              |
| CASES                         | 0              | 0          | 0                | 0                  | 0              |
| PERSONS                       | 0              | 0          | 0                | 0                  | 0              |
| TOTAL PAYMENTS                | \$0            | \$0        | \$0              | \$0                | \$0            |
| -                             | 7.2            | 72         | **               | **                 |                |
| *** SSI ONLY                  |                |            |                  |                    |                |
| PERSONS                       | 0              | 0          | 0                | 0                  | 0              |
| *** SSI-SP                    |                |            |                  |                    |                |
| PERSONS                       | 1              | 0          | 0                | 0                  | 0              |
| TOTAL PAYMENTS                | \$1            | \$0        | \$0              | \$0                | \$0            |
|                               |                |            |                  |                    |                |
| *** SP ONLY                   |                |            |                  |                    |                |
| PERSONS                       | 0              | 0          | 0                | 0                  | 0              |
| TOTAL PAYMENTS                | \$0            | \$0        | \$0              | \$0                | \$0            |
| *** MHABD                     |                |            |                  |                    |                |
| APPLICATIONS RECEIVED         | 26             | 14         | 73               | 79                 | 43             |
| APPLICATIONS APPROVED         | 22             | 8          | 27               | 31                 | 19             |
| APPLICATIONS REJECTED         | 14             | 4          | 57               | 29                 | 25             |
| APPLICATIONS PENDING          | 15             | 12         | 95               | 85                 | 42             |
|                               |                |            | 99               | 55                 | .=             |
| BLIND PENSION                 |                |            |                  |                    |                |
| PERSONS                       | 2              | 2          | 10               | 16                 | 1              |
| PAYMENTS                      | \$1,456        | \$1,456    | \$6,552          | \$11,648           | \$728          |
| SUPPLEMENTAL AID TO THE BLIND |                |            |                  |                    |                |
|                               | 1              | 2          | 0                | 2                  | 1              |
| PERSONS PAYMENTS              | f.000          | 2          | 9                | 3                  | <u> </u>       |
| PATMENTS                      | \$699          | \$1,229    | \$5,607          | \$2,126            | \$304          |
| SPENDDOWN                     |                |            |                  |                    |                |
| PERSONS                       | 48             | 8          | 87               | 142                | 46             |
| NON CRENDROWN                 |                |            |                  |                    |                |
| NON-SPENDDOWN PERSONS         | 298            | 95         | 763              | 765                | 407            |
| FERSONS                       | 290            | 95         | 703              | 765                | 407            |
| TICKET-TO-WORK                |                |            |                  |                    |                |
| NON-PREMIUM PERSONS           | 0              | 0          | 2                | 1                  | 0              |
| PREMIUM PERSONS               | 4              | 1          | 11               | 7                  | 2              |
| AUTONIO OADE                  |                |            |                  |                    |                |
| NURSING CARE                  | -              | 0          | 0.5              | 40                 | _              |
| TOTAL PERSONS<br>RCF-II       | 7              | 0          | 25               | 18                 | 5              |
| RCF-II                        | 7              | 0          | 3<br>22          | 10                 | 0              |
| SNF-ICF                       | 0              | 0          | 0                | 8                  | 5<br>0         |
| TOTAL PAYMENTS                |                | \$0        | \$5,272          | _                  |                |
| RCF-II                        | \$1,442<br>\$0 | \$0        | \$5,272<br>\$985 | \$5,003<br>\$3,420 | \$1,030<br>\$0 |
| RCF-I                         |                | \$0        | \$0              |                    |                |
| SNF-ICF                       | \$0<br>\$1,442 | \$0<br>\$0 | \$0<br>\$4,287   | \$0<br>\$1,583     | \$0<br>\$1,030 |
| SIVE-ICE                      | \$1,442        | Φ0         | φ4,20 <i>1</i>   | φ1,303             | \$1,030        |
| QMB                           |                |            |                  |                    |                |
| PERSONS                       | 31             | 13         | 78               | 74                 | 57             |
| OLAMO.                        |                |            |                  |                    |                |
| SLMB                          |                |            |                  |                    |                |
| PERSONS                       | 63             | 18         | 148              | 131                | 66             |
| VENDOR                        |                |            |                  |                    |                |
| PERSONS                       | 76             | 44         | 210              | 300                | 144            |
|                               | . 5            |            | =:01             | 230                |                |

|                                 | NW         | NW     | NW      | NW           | NW       |
|---------------------------------|------------|--------|---------|--------------|----------|
|                                 | LIVINGSTON | MERCER | NODAWAY | PETTIS       | PUTNAM   |
| *** FAMILY MO HEALTHNET NON-FFM |            |        |         |              |          |
| APPLICATIONS RECEIVED           | 19         | 4      | 16      | 95           | 9        |
| APPLICATIONS APPROVED           | 8          | 2      | 8       | 40           | 6        |
| APPLICATIONS REJECTED           | 4          | 0      | 5       | 14           | 2        |
| APPLICATIONS WITHDRAWN          | 5          | 0      | 5       | 43           | 4        |
| APPLICATIONS PENDING            | 28         | 6      | 19      | 90           | 11       |
| *** FAMILY MO HEALTHNET FFM     |            |        |         |              |          |
| APPLICATIONS RECEIVED           | 2          | 0      | 3       | 8            | 2        |
| APPLICATIONS APPROVED           | 0          | 0      | 2       | 2            |          |
| APPLICATIONS REJECTED           | 0          | 0      | 1       | 1            | 0        |
| APPLICATIONS WITHDRAWN          | 1          | 0      | 1       | 9            | 0        |
| APPLICATIONS PENDING            | 4          | 0      | 2       | 10           |          |
|                                 |            |        | _       |              | <u> </u> |
| MO HEALTHNET FOR KIDS           |            |        |         |              |          |
| NON-CHIP POVERTY CHILDREN       | 685        | 154    | 675     | 3,349        | 267      |
| CHIP NO COST CHILDREN           | 5          | 0      | 6       | 7            | 2        |
| CHIP PREMIUM CHILDREN           | 67         | 14     | 97      | 243          | 25       |
| MO HEALTHNET FOR FAMILIES       |            |        |         |              |          |
| PARENTS/CARETAKERS              | 202        | 45     | 161     | 781          | 59       |
| CHILDREN                        | 346        | 102    | 276     | 1,762        | 117      |
| OFFICER                         | 340        | 102    | 210     | 1,702        | 117      |
| TRANSITIONAL MO HEALTHNET       |            |        |         |              |          |
| PARENTS/CARETAKERS              | 0          | 0      | 0       | 0            | 0        |
| CHILDREN                        | 0          | 0      | 0       | 0            | 0        |
| TOTAL MHK/MHF/TMH               |            |        |         |              |          |
| FAMILIES                        | 609        | 131    | 552     | 2 690        | 205      |
| PARENTS/CARETAKERS              | 202        | 45     | 161     | 2,680<br>781 | 59       |
| CHILDREN                        | 1,103      | 270    | 1,054   | 5,361        | 411      |
|                                 | 1,100      | 2.70   | 1,001   | 0,001        |          |
| NEWBORNS                        |            |        |         |              |          |
| CHILDREN                        | 165        | 29     | 155     | 686          | 65       |
| MPW                             |            |        |         |              |          |
| MO HEALTHNET FOR PREG WOMEN     | 54         | 12     | 52      | 224          | 23       |
| EXTENDED WOMEN'S HEALTH         | 71         | 6      | 68      | 278          |          |
| EXTENDED WOMENSTIEAETT          | 7 1        | 0      | 00      | 270          | 21       |
| UWHS                            |            |        |         |              |          |
| PERSONS                         | 77         | 17     | 79      | 323          | 20       |
|                                 |            |        |         |              |          |
| SHOW ME HEALTHY BABIES          |            |        |         |              |          |
| PERSONS                         | 1          | 0      | 0       | 16           | 0        |
| *** BCCT                        |            |        |         |              |          |
| PERSONS                         | 0          | 2      | 0       | 7            | 1        |
| PRESUMPTIVE ELIGIBILITY PERSONS | 0          | 0      | 0       | 0            | 0        |
|                                 |            |        |         |              |          |
| *** PE FOR KIDS                 | 0          | 0      | 0       | 5            | 0        |
| *** MHCC                        |            |        |         |              |          |
| APPLICATIONS RECEIVED           | 0          | 0      | 0       | 0            | 0        |
| APPLICATIONS APPROVED           | 0          | 0      | 0       | 0            | _        |
| APPLICATIONS REJECTED           | 0          | 0      | 0       | 0            | 0        |
| APPLICATIONS PENDING            | 0          | 0      | 0       | 0            | _        |
| PERSONS                         | 3          | 0      | 0       | 6            |          |
|                                 |            |        |         |              |          |
| *** REFUGEE                     |            |        |         |              |          |
| APPLICATIONS RECEIVED           | 0          | 0      | 0       | 0            |          |
| APPLICATIONS APPROVED           | 0          | 0      | 0       | 0            | 0        |

|  | N. N. M.   |              | <b>N</b> 10 4 7 | NNA/     | NIVA/    |
|--|------------|--------------|-----------------|----------|----------|
|  | NW         | NW<br>MEDCED | NW              | NW       | NW       |
| *** REFUGEE (CONTINUED)                      | LIVINGSTON | MERCER       | NODAWAY         | PETTIS   | PUTNAM   |
| APPLICATIONS REJECTED                        | 0          | 0            | 0               | 0        | 0        |
| APPLICATIONS PENDING                         | 0          | 0            | 0               | 0        | 0        |
| CASES  | 0          | 0            | 0               | 0        | 0        |
| PERSONS                                      | 0          | 0            | 0               | 0        | 0        |
| TOTAL PAYMENTS                               | \$0        | \$0          | \$0             | \$0      | \$0      |
|  | Ţ,         | Ψ0           | Ψ0              | 40       | 40       |
| *** SSI ONLY                                 |            |              |                 |          |          |
| PERSONS                                      | 1          | 0            | 4               | 1        | 0        |
| *** SSI-SP                                   |            |              |                 |          |          |
| PERSONS                                      | 0          | 0            | 1               | 0        | 0        |
| TOTAL PAYMENTS                               | \$0        | \$0          | \$43            | \$0      | \$0      |
|  | Ψ          | Ψ            | ψ 10            | Ψ        | Ψο       |
| *** SP ONLY                                  |            |              |                 |          |          |
| PERSONS                                      | 0          | 0            | 0               | 0        | 0        |
| TOTAL PAYMENTS                               | \$0        | \$0          | \$0             | \$0      | \$0      |
| *** MHABD                                    |            |              |                 |          |          |
| APPLICATIONS RECEIVED                        | 33         | 11           | 41              | 145      | 0.4      |
| APPLICATIONS RECEIVED  APPLICATIONS APPROVED |            |              |                 |          | 24       |
| APPLICATIONS APPROVED  APPLICATIONS REJECTED | 16         | 4            | 17              | 58<br>78 | 4        |
| APPLICATIONS REJECTED  APPLICATIONS PENDING  | 15<br>39   | 6            | 20              | 163      | 12<br>16 |
| APPLICATIONS PENDING                         | 39         | О            | 35              | 103      | 10       |
| BLIND PENSION                                |            |              |                 |          |          |
| PERSONS                                      | 11         | 1            | 4               | 23       | 3        |
| PAYMENTS                                     | \$8,008    | \$728        | \$2,912         | \$16,744 | \$2,184  |
|  |            |              |                 |          |          |
| SUPPLEMENTAL AID TO THE BLIND                |            |              |                 |          |          |
| PERSONS                                      | 3          | 0            | 3               | 14       | 1        |
| PAYMENTS                                     | \$1,853    | \$0          | \$1,256         | \$8,317  | \$690    |
| SPENDDOWN                                    |            |              |                 |          |          |
| PERSONS                                      | 65         | 14           | 72              | 165      | 17       |
|  |            |              |                 |          |          |
| NON-SPENDDOWN                                |            |              |                 |          |          |
| PERSONS                                      | 427        | 91           | 348             | 1,359    | 142      |
| TICKET-TO-WORK                               |            |              |                 |          |          |
| NON-PREMIUM PERSONS                          | 3          | 0            | 2               | 7        | 0        |
| PREMIUM PERSONS                              | 9          | 1            | 3               | 10       | 0        |
|  |            |              |                 |          |          |
| NURSING CARE                                 |            |              |                 |          |          |
| TOTAL PERSONS                                | 77         | 10           | 1               | 78       | 2        |
| RCF-II                                       | 48         | 1            | 0               | 59       | 0        |
| RCF-I  | 9          | 5            | 1               | 19       | 2        |
| SNF-ICF                                      | 20         | 4            | 0               | 0        | 0        |
| TOTAL PAYMENTS                               | \$25,423   | \$2,651      | \$206           | \$23,016 | \$412    |
| RCF-II                                       | \$15,724   | \$342        | \$0             | \$19,152 | \$0      |
| RCF-I  | \$7,945    | \$1,279      | \$0             | \$0      | \$0      |
| SNF-ICF                                      | \$1,754    | \$1,030      | \$206           | \$3,864  | \$412    |
| QMB  |            |              |                 |          |          |
| PERSONS                                      | 44         | 10           | 91              | 133      | 20       |
|  |            |              |                 |          |          |
| SLMB   |            |              |                 |          |          |
| PERSONS                                      | 66         | 14           | 59              | 216      | 38       |
|  |            |              |                 |          |          |
| VENDOR                                       |            |              | ,               | ,        |          |
| PERSONS                                      | 162        | 29           | 118             | 444      | 46       |

|                                 | NW       | NW     | NW         | NW    | NE        |
|---------------------------------|----------|--------|------------|-------|-----------|
|                                 | RAY      | SALINE | SULLIVAN   | WORTH | ADAIR     |
| *** FAMILY MO HEALTHNET NON-FFM |          | 0.12   | 5522.77.77 |       | 7.27.11.7 |
| APPLICATIONS RECEIVED           | 28       | 37     | 12         | 2     | 40        |
| APPLICATIONS APPROVED           | 8        | 11     | 5          | 1     | 11        |
| APPLICATIONS REJECTED           | 11       | 4      | 2          | 1     | 3         |
| APPLICATIONS WITHDRAWN          | 11       | 10     | 2          | 0     | 11        |
| APPLICATIONS PENDING            | 31       | 43     | 12         | 2     | 43        |
|                                 |          |        |            |       |           |
| *** FAMILY MO HEALTHNET FFM     |          |        |            |       |           |
| APPLICATIONS RECEIVED           | 4        | 3      | 0          | 0     | 1         |
| APPLICATIONS APPROVED           | 2        | 2      | 0          | 0     | 3         |
| APPLICATIONS REJECTED           | 2        | 2      | 0          | 0     | 3         |
| APPLICATIONS WITHDRAWN          | 1        | 2      | 0          | 0     | 3         |
| APPLICATIONS PENDING            | 4        | 6      | 1          | 1     | 0         |
|                                 |          |        |            |       |           |
| MO HEALTHNET FOR KIDS           |          |        |            |       |           |
| NON-CHIP POVERTY CHILDREN       | 1,021    | 1,401  | 371        | 93    | 1,302     |
| CHIP NO COST CHILDREN           | 8        | 5      | 0          | 0     | 8         |
| CHIP PREMIUM CHILDREN           | 79       | 99     | 14         | 15    | 147       |
| MO LIEAL TUNET FOR FAMILIES     |          |        |            |       |           |
| MO HEALTHNET FOR FAMILIES       | 2.12     |        | 400        |       | 200       |
| PARENTS/CARETAKERS              | 340      | 389    | 130        | 32    | 398       |
| CHILDREN                        | 630      | 747    | 247        | 52    | 603       |
| TRANSITIONAL MO HEALTHNET       |          |        |            |       |           |
| PARENTS/CARETAKERS              | 0        | 0      | 0          | 0     | 0         |
| CHILDREN                        | 0        | 0      | 0          |       | 0         |
| CHILDREN                        | 0        | 0      | 0          | 0     | U         |
| TOTAL MHK/MHF/TMH               |          |        |            |       |           |
| FAMILIES                        | 976      | 1,189  | 357        | 95    | 1,103     |
| PARENTS/CARETAKERS              | 340      | 389    | 130        | 32    | 398       |
| CHILDREN                        | 1,738    | 2,252  | 632        | 160   | 2,060     |
| CHEDICEN                        | 1,730    | 2,232  | 032        | 100   | 2,000     |
| NEWBORNS                        |          |        |            |       |           |
| CHILDREN                        | 253      | 294    | 89         | 17    | 327       |
|                                 |          |        |            |       |           |
| MPW                             |          |        |            |       |           |
| MO HEALTHNET FOR PREG WOMEN     | 96       | 92     | 37         | 8     | 134       |
| EXTENDED WOMEN'S HEALTH         | 101      | 100    | 36         | 7     | 160       |
|                                 |          |        |            |       |           |
| UWHS                            |          |        |            |       |           |
| PERSONS                         | 130      | 139    | 37         | 10    | 140       |
|                                 |          |        |            |       |           |
| SHOW ME HEALTHY BABIES          |          |        |            |       |           |
| PERSONS                         | 0        | 2      | 2          | 0     | 2         |
| *** BCCT                        |          |        |            |       |           |
| PERSONS                         | 4        | 2      | 2          | 0     | 40        |
| PRESUMPTIVE ELIGIBILITY PERSONS | 0        | 2      | 3          |       | 16        |
| FRESUMFTIVE ELIGIBILITY FERSONS | 0        | 0      | 0          | U     | U         |
| *** PE FOR KIDS                 | 0        | 4      | 0          | 0     | 0         |
| 1216111126                      | <u> </u> | -      |            | Ŭ     | Ü         |
| *** MHCC                        |          |        |            |       |           |
| APPLICATIONS RECEIVED           | 0        | 0      | 0          | 0     | 3         |
| APPLICATIONS APPROVED           | 0        | 0      | 0          |       | 3         |
| APPLICATIONS REJECTED           | 0        | 0      | 0          |       | 0         |
| APPLICATIONS PENDING            | 0        | 0      | 0          |       | 0         |
| PERSONS                         | 3        | 9      | 0          |       | 9         |
| 1 .5                            | 3        |        | 0          | Ŭ     | J         |
| *** REFUGEE                     |          |        |            |       |           |
| APPLICATIONS RECEIVED           | 0        | 0      | 0          | 0     | 0         |
| APPLICATIONS APPROVED           | 0        | 0      | 0          |       | 0         |
|                                 | U        | U      | U          | U     | U         |

|                                     | NIM       | NIM          | N IVA/         | NIVA/       | NE          |
|-------------------------------------|-----------|--------------|----------------|-------------|-------------|
|                                     | NW<br>RAY | NW<br>SALINE | NW<br>SULLIVAN | NW<br>WORTH | NE<br>ADAIR |
| *** REFUGEE (CONTINUED)             | IVAT      | OALINE       | OOLLIVAIN      | WORTH       | ADAIN       |
| APPLICATIONS REJECTED               | 0         | 0            | 0              | 0           | 0           |
| APPLICATIONS PENDING                | 0         | 0            | 0              | 0           | 0           |
| CASES                               | 0         | 0            | 0              | 0           | 0           |
| PERSONS                             | 0         | 0            | 0              | 0           | 0           |
| TOTAL PAYMENTS                      | \$0       | \$0          | \$0            | \$0         | \$0         |
|                                     | , ,       | , ,          | * -            | * -         | * -         |
| *** SSI ONLY                        |           |              |                |             |             |
| PERSONS                             | 0         | 1            | 0              | 0           | 3           |
| *** SSI-SP                          |           |              |                |             |             |
| PERSONS                             | 0         | 0            | 0              | 0           | 1           |
| TOTAL PAYMENTS                      | \$0       | \$0          | \$0            | \$0         | \$5         |
|                                     | Ţ         | 7.           | **             | **          |             |
| *** SP ONLY                         |           |              |                |             |             |
| PERSONS                             | 0         | 0            | 0              | 0           | 0           |
| TOTAL PAYMENTS                      | \$0       | \$0          | \$0            | \$0         | \$0         |
| *** MHABD                           | -         |              |                |             |             |
| APPLICATIONS RECEIVED               | 44        | 39           | 21             | 8           | 65          |
| APPLICATIONS APPROVED               | 14        | 24           | 14             | 2           | 29          |
| APPLICATIONS REJECTED               | 22        | 25           | 6              | 10          | 36          |
| APPLICATIONS PENDING                | 56        | 45           | 20             | 5           | 60          |
| AFFLICATIONS FENDING                | 56        | 45           | 20             | 5           | 60          |
| BLIND PENSION                       |           |              |                |             |             |
| PERSONS                             | 12        | 12           | 2              | 1           | 19          |
| PAYMENTS                            | \$8,716   | \$8,726      | \$1,456        | \$728       | \$13,832    |
|                                     |           |              |                |             |             |
| SUPPLEMENTAL AID TO THE BLIND       |           |              |                |             |             |
| PERSONS                             | 2         | 4            | 0              | 0           | 3           |
| PAYMENTS                            | \$1,456   | \$2,801      | \$0            | \$0         | \$1,989     |
| SPENDDOWN                           |           |              |                |             |             |
| PERSONS                             | 87        | 127          | 27             | 8           | 118         |
| 1 ENGONO                            | 01        | 127          | 21             | Ü           | 110         |
| NON-SPENDDOWN                       |           |              |                |             |             |
| PERSONS                             | 477       | 699          | 203            | 46          | 783         |
|                                     |           |              |                |             |             |
| TICKET-TO-WORK                      |           |              |                | ,           |             |
| NON-PREMIUM PERSONS PREMIUM PERSONS | 3         | 1            | 0              | 1           | 1           |
| PREMIUM PERSONS                     | 3         | 9            | 3              | 1           | 14          |
| NURSING CARE                        |           |              |                |             |             |
| TOTAL PERSONS                       | 0         | 69           | 25             | 2           | 22          |
| RCF-II                              | 0         | 58           | 0              | 2           | 22          |
| RCF-I                               | 0         | 10           | 25             | 0           | 0           |
| SNF-ICF                             | 0         | 1            | 0              | 0           | 0           |
| TOTAL PAYMENTS                      | \$0       | \$21,276     | \$5,000        | \$684       | \$6,139     |
| RCF-II                              | \$0       | \$19,080     | \$0            | \$684       | \$6,139     |
| RCF-I                               | \$0       | \$342        | \$0            | \$0         | \$0         |
| SNF-ICF                             | \$0       | \$1,854      | \$5,000        | \$0         | \$0         |
|                                     |           |              |                |             |             |
| QMB                                 |           |              |                |             |             |
| PERSONS                             | 52        | 62           | 17             | 12          | 77          |
| SLMB                                |           |              |                |             |             |
| PERSONS                             | 83        | 111          | 40             | 10          | 107         |
| . 2                                 | 03        | 111          | 40             | 10          | 107         |
| VENDOR                              |           |              |                |             |             |
| PERSONS                             | 168       | 180          | 112            | 18          | 139         |

|  | NE<br>AUDRAIN | NE<br>BOONE | NE<br>CALLAWAY | NE<br>CLARK | NE<br>COLE |
|--|---------------|-------------|----------------|-------------|------------|
| *** FAMILY MO HEALTHNET NON-FFM              | AUDITAIN      | BOONE       | OALLAWAT       | OLARR       | OOLL       |
| APPLICATIONS RECEIVED                        | 40            | 211         | 61             | 13          | 111        |
| APPLICATIONS APPROVED                        | 22            | 93          | 26             |             | 48         |
| APPLICATIONS REJECTED                        | 8             | 40          | 11             | 2           | 11         |
| APPLICATIONS WITHDRAWN                       | 11            | 61          | 20             | 2           | 33         |
| APPLICATIONS PENDING                         |               |             |                | 12          | 101        |
| APPLICATIONS PENDING                         | 45            | 211         | 60             | 12          | 101        |
| *** FAMILY MO HEALTHNET FFM                  |               |             |                |             |            |
| APPLICATIONS RECEIVED                        | 7             | 29          | 8              | 2           | 15         |
| APPLICATIONS APPROVED                        | 1             | 4           |                |             | 8          |
| APPLICATIONS REJECTED                        | <u></u>       | 8           |                | 0           | 4          |
| APPLICATIONS WITHDRAWN                       | <u>`</u>      |             | 1              |             |            |
|  | 4             | 19          | 3              |             | 9          |
| APPLICATIONS PENDING                         | 4             | 32          | 9              | 3           | 12         |
| MO HEALTHNET FOR KIDS                        |               |             |                |             |            |
| NON-CHIP POVERTY CHILDREN                    | 1,421         | 6,722       | 2,224          | 413         | 3,294      |
| CHIP NO COST CHILDREN                        | 12            | 29          | 0              | 3           | 14         |
| CHIP PREMIUM CHILDREN                        | 122           | 657         | 192            | 59          | 299        |
| CHIF FREIMION CHILDREN                       | 122           | 657         | 192            | 59          | 299        |
| MO HEALTHNET FOR FAMILIES                    |               |             |                |             |            |
| PARENTS/CARETAKERS                           | 404           | 1,781       | 646            | 120         | 973        |
| CHILDREN                                     | 761           | 3,501       | 1,144          | 212         | 2,103      |
| S. 112511211                                 | 701           | 0,001       | .,             | 212         | 2,100      |
| TRANSITIONAL MO HEALTHNET                    |               |             |                |             |            |
| PARENTS/CARETAKERS                           | 0             | 0           | 0              | 0           | 0          |
| CHILDREN                                     | 0             | 0           | 0              |             | 0          |
|  |               |             |                |             |            |
| TOTAL MHK/MHF/TMH                            |               |             |                |             |            |
| FAMILIES                                     | 1,251         | 5,830       | 1,889          | 376         | 2,969      |
| PARENTS/CARETAKERS                           | 404           | 1,781       | 646            | 120         | 973        |
| CHILDREN                                     | 2,316         | 10,909      | 3,560          | 687         | 5,710      |
|  | ,             | ,           | ,              |             | ·          |
| NEWBORNS                                     |               |             |                |             |            |
| CHILDREN                                     | 355           | 1,611       | 453            | 90          | 780        |
|  |               |             |                |             |            |
| MPW  |               |             |                |             |            |
| MO HEALTHNET FOR PREG WOMEN                  | 115           | 560         | 176            |             | 300        |
| EXTENDED WOMEN'S HEALTH                      | 143           | 666         | 197            | 40          | 330        |
| LIMITE                                       |               |             |                |             |            |
| UWHS   | 450           | 4 000       | 004            | 00          | 450        |
| PERSONS                                      | 150           | 1,028       | 291            | 38          | 452        |
| SHOW ME HEALTHY BABIES                       |               |             |                |             |            |
| PERSONS                                      | 3             | 58          | 2              | 0           | 15         |
| . =  | 0             |             |                | Ü           | 10         |
| *** BCCT                                     |               |             |                |             |            |
| PERSONS                                      | 3             | 12          | 6              | 0           | 13         |
| PRESUMPTIVE ELIGIBILITY PERSONS              | 0             | 1           | 0              | 0           | 0          |
|  |               |             |                |             |            |
| *** PE FOR KIDS                              | 0             | 11          | 1              | 0           | 11         |
| *** MHCC                                     |               |             |                |             |            |
| APPLICATIONS RECEIVED                        | 4             | 13          | 1              | 0           | 1          |
| APPLICATIONS RECEIVED  APPLICATIONS APPROVED | <u>1</u>      | 13          |                | 0           | ·          |
|  | ·             |             | 1              |             | 0          |
| APPLICATIONS REJECTED                        | 0             | 3           | 0              |             | 0          |
| APPLICATIONS PENDING                         | 0             | 0           | 0              |             | 0          |
| PERSONS                                      | 3             | 47          | 26             | 0           | 12         |
| *** DEFLICE                                  |               |             |                |             |            |
| *** REFUGEE                                  |               | ^           | ^              |             |            |
| APPLICATIONS RECEIVED                        | 0             | 9           | 0              |             | 0          |
| APPLICATIONS APPROVED                        | 0             | 10          | 0              | 0           | 0          |

|                               | NE            | NE          | NE             | NE          | NE       |
|-------------------------------|---------------|-------------|----------------|-------------|----------|
|                               | NE<br>AUDRAIN | NE<br>BOONE | NE<br>CALLAWAY | NE<br>CLARK | COLE     |
| *** REFUGEE (CONTINUED)       | / OBTO (IIV   | BOONE       | O/IEE/W/II     | OE) II II   | OOLL     |
| APPLICATIONS REJECTED         | 0             | 0           | 0              | 0           | 0        |
| APPLICATIONS PENDING          | 0             | 0           | 0              | 0           | 0        |
| CASES                         | 0             | 36          | 0              | 0           | 1        |
| PERSONS                       | 0             | 37          | 0              | 0           | 1        |
| TOTAL PAYMENTS                | \$0           | \$4,178     | \$0            | \$0         | \$136    |
|                               |               |             |                |             |          |
| *** SSI ONLY                  |               |             |                |             |          |
| PERSONS                       | 0             | 1           | 0              | 0           | 0        |
| *** SSI-SP                    |               |             |                |             |          |
| PERSONS                       | 2             | 0           | 1              | 0           | 0        |
| TOTAL PAYMENTS                | \$44          | \$0         | \$20           | \$0         | \$0      |
|                               |               |             |                |             |          |
| *** SP ONLY PERSONS           | 0             | 0           | 0              | 0           | 0        |
| TOTAL PAYMENTS                | \$0           | 0<br>\$0    | 0<br>\$0       | <u> </u>    | 0<br>\$0 |
|                               | ΨO            | Ψ           | Ψΰ             | Ψ           | Ψ0       |
| *** MHABD                     |               |             |                |             |          |
| APPLICATIONS RECEIVED         | 69            | 329         | 114            | 22          | 167      |
| APPLICATIONS APPROVED         | 30            | 150         | 59             | 11          | 54       |
| APPLICATIONS REJECTED         | 49            | 174         | 55             | 11          | 97       |
| APPLICATIONS PENDING          | 61            | 387         | 128            | 21          | 164      |
| BLIND PENSION                 |               |             |                |             |          |
| PERSONS                       | 15            | 55          | 11             | 6           | 41       |
| PAYMENTS                      |               | \$40,020    | \$8,008        | _           |          |
| FATMENTS                      | \$10,920      | \$40,020    | φο,00ο         | \$4,368     | \$29,848 |
| SUPPLEMENTAL AID TO THE BLIND |               |             |                |             |          |
| PERSONS                       | 6             | 12          | 2              | 0           | 13       |
| PAYMENTS                      | \$4,368       | \$6,691     | \$728          | \$0         | \$7,998  |
| SPENDDOWN                     |               |             |                |             |          |
| PERSONS                       | 96            | 438         | 101            | 21          | 182      |
| FERSONS                       | 96            | 430         | 101            | 21          | 102      |
| NON-SPENDDOWN                 |               |             |                |             |          |
| PERSONS                       | 697           | 3,119       | 1,021          | 176         | 1,463    |
| TICKET-TO-WORK                |               |             |                |             |          |
| NON-PREMIUM PERSONS           | 0             | 10          | 4              | 2           | 2        |
| PREMIUM PERSONS               | 0             | 58          | 1<br>12        | 3           | 24<br>24 |
| T INCOME ENGOING              | 0             | 30          | 12             | 3           | 24       |
| NURSING CARE                  |               |             |                |             |          |
| TOTAL PERSONS                 | 69            | 85          | 80             | 0           | 59       |
| RCF-II                        | 59            | 64          | 73             | 0           | 46       |
| RCF-I                         | 7             | 16          | 6              | 0           | 13       |
| SNF-ICF                       | 3             | 5           | 1              | 0           | 0        |
| TOTAL PAYMENTS                | \$21,354      | \$25,838    | \$25,720       | \$0         | \$16,309 |
| RCF-II                        | \$18,886      | \$20,691    | \$24,192       | \$0         | \$13,955 |
| RCF-I                         | \$1,026       | \$1,851     | \$342          | \$0         | \$0      |
| SNF-ICF                       | \$1,442       | \$3,296     | \$1,186        | \$0         | \$2,354  |
| QMB                           |               |             |                |             |          |
| PERSONS                       | 78            | 257         | 127            | 22          | 131      |
|                               |               |             |                |             |          |
| SLMB                          |               |             |                |             |          |
| PERSONS                       | 98            | 413         | 169            | 43          | 209      |
| VENDOR                        |               |             |                |             |          |
| PERSONS                       | 131           | 426         | 165            | 32          | 292      |
| . 2.300140                    | 131           | 420         | 100            | 32          | 292      |

|  | NE        | NE     | NE   | NE    | NE      |
|--|-----------|--------|------|-------|---------|
|  | GASCONADE | HOWARD | KNOX | LEWIS | LINCOLN |
| *** FAMILY MO HEALTHNET NON-FFM                  |           |        |      |       |         |
| APPLICATIONS RECEIVED                            | 21        | 17     | 4    | 16    | 65      |
| APPLICATIONS APPROVED                            | 13        | 10     | 5    | 6     | 20      |
| APPLICATIONS REJECTED                            | 5         | 0      | 2    | 3     | 20      |
| APPLICATIONS WITHDRAWN                           | 4         | 6      | 1    | 4     | 28      |
| APPLICATIONS PENDING                             | 14        | 17     | 3    | 14    | 65      |
| *** FAMILY MO HEALTHNET FFM                      |           |        |      |       |         |
| APPLICATIONS RECEIVED                            | 5         | 1      | 0    | 1     | 6       |
| APPLICATIONS APPROVED                            | 0         | 0      | 0    |       | 1       |
| APPLICATIONS REJECTED                            | 3         | 0      | 0    |       | 4       |
| APPLICATIONS WITHDRAWN                           | 1         | 1      | 0    |       | 4       |
| APPLICATIONS PENDING                             | 5         | 0      | 0    |       | 7       |
| MO LIEAL TUNET FOR KIDS                          |           |        |      |       |         |
| MO HEALTHNET FOR KIDS  NON-CHIP POVERTY CHILDREN | 005       | 500    | 000  | 400   | 0.744   |
|  | 835       | 562    | 228  | 488   | 2,711   |
| CHIP NO COST CHILDREN CHIP PREMIUM CHILDREN      | 6         | 4      | 0    | -     | 26      |
| CHIP PREMIUM CHILDREN                            | 74        | 79     | 40   | 52    | 226     |
| MO HEALTHNET FOR FAMILIES                        |           |        |      |       |         |
| PARENTS/CARETAKERS                               | 188       | 99     | 40   | 113   | 893     |
| CHILDREN   | 326       | 215    | 61   | 201   | 1,746   |
| TRANSITIONAL MO HEALTHNET                        |           |        |      |       |         |
| PARENTS/CARETAKERS                               | 0         | 0      | 0    | 0     | 0       |
| CHILDREN   | 0         | 0      | 0    |       | 0       |
| OFFICENCE  | U         | -      | 0    |       | 0       |
| TOTAL MHK/MHF/TMH                                |           |        |      |       |         |
| FAMILIES   | 636       | 456    | 164  | 405   | 2,479   |
| PARENTS/CARETAKERS                               | 188       | 99     | 40   | 113   | 893     |
| CHILDREN   | 1,241     | 860    | 329  | 742   | 4,709   |
| NEWBORNS   |           |        |      |       |         |
| CHILDREN   | 153       | 107    | 40   | 109   | 643     |
|  |           |        |      |       |         |
| MPW  |           |        |      |       |         |
| MO HEALTHNET FOR PREG WOMEN                      | 48        | 44     | 19   | 31    | 239     |
| EXTENDED WOMEN'S HEALTH                          | 69        | 47     | 20   | 60    | 262     |
| UWHS   |           |        |      |       |         |
| PERSONS  | 92        | 72     | 17   | 50    | 332     |
| I ENGONO   | 92        | 12     | 17   | 30    | 332     |
| SHOW ME HEALTHY BABIES                           |           |        |      |       |         |
| PERSONS  | 2         | 0      | 0    | 0     | 1       |
| *** BCCT   |           |        |      |       |         |
| PERSONS  | 1         | 1      | 3    | 2     | 8       |
| PRESUMPTIVE ELIGIBILITY PERSONS                  | 0         | 0      | 0    |       | 0       |
|  |           |        |      |       |         |
| *** PE FOR KIDS                                  | 0         | 0      | 0    | 0     | 0       |
| *** MHCC   |           |        |      |       |         |
| APPLICATIONS RECEIVED                            | 0         | 0      | 0    | 0     | 1       |
| APPLICATIONS APPROVED                            | 0         | 0      | 0    | 0     | 2       |
| APPLICATIONS REJECTED                            | 0         | 0      | 1    | 0     | 0       |
| APPLICATIONS PENDING                             | 0         | 0      | 0    | 0     | 0       |
| PERSONS  | 2         | 0      | 1    | 0     | 33      |
| *** REFUGEE                                      |           |        |      |       |         |
| APPLICATIONS RECEIVED                            | 0         | 0      | 0    | 0     | 0       |
| APPLICATIONS RECEIVED  APPLICATIONS APPROVED     | 0         | 0      | 0    |       | 0       |

|                               |           |              |          |             | NE          |
|-------------------------------|-----------|--------------|----------|-------------|-------------|
|                               | NE        | NE<br>HOWARD | NE       | NE<br>LEWIS | NE          |
| *** REFUGEE (CONTINUED)       | GASCONADE | HOWARD       | KNOX     | LEWIS       | LINCOLN     |
| APPLICATIONS REJECTED         | 0         | 0            | 0        | 0           | 0           |
| APPLICATIONS PENDING          | 0         | 0            | 0        | 0           | 0           |
| CASES                         | 0         | 0            | 0        | 0           | 0           |
| PERSONS                       | 0         | 0            | 0        | 0           | 0           |
| TOTAL PAYMENTS                | \$0       | \$0          | \$0      | \$0         | \$0         |
|                               |           |              |          |             | ·           |
| *** SSI ONLY                  |           |              |          |             |             |
| PERSONS                       | 2         | 1            | 0        | 0           | 2           |
| *** SSI-SP                    |           |              |          |             |             |
| PERSONS                       | 0         | 0            | 0        | 0           | 7           |
| TOTAL PAYMENTS                | \$0       | \$0          | \$0      | \$0         | \$526       |
|                               | 7.0       | **           | ***      | **          | <del></del> |
| *** SP ONLY                   |           |              |          |             |             |
| PERSONS                       | 0         | 0            | 0        | 0           | 1           |
| TOTAL PAYMENTS                | \$0       | \$0          | \$0      | \$0         | \$58        |
| *** MHABD                     |           |              |          |             |             |
| APPLICATIONS RECEIVED         | 43        | 28           | 9        | 26          | 105         |
| APPLICATIONS APPROVED         | 22        | 11           | 7        | 5           | 57          |
| APPLICATIONS REJECTED         | 14        | 12           | 6        | 14          | 53          |
| APPLICATIONS PENDING          | 44        | 32           | 5        | 29          | 108         |
| AFFLICATIONS FENDING          | 44        | 32           | 5        | 29          | 100         |
| BLIND PENSION                 |           |              |          |             |             |
| PERSONS                       | 6         | 7            | 1        | 3           | 16          |
| PAYMENTS                      | \$4,368   | \$5,096      | \$728    | \$2,184     | \$11,648    |
| OURDI EMENTAL AIR TO THE RUND |           |              |          |             |             |
| SUPPLEMENTAL AID TO THE BLIND |           |              |          |             |             |
| PERSONS                       | 3         | 0            | 0        | 0           | 4           |
| PAYMENTS                      | \$1,131   | \$0          | \$0      | \$0         | \$2,081     |
| SPENDDOWN                     |           |              |          |             |             |
| PERSONS                       | 42        | 33           | 13       | 29          | 132         |
|                               |           |              |          |             |             |
| NON-SPENDDOWN                 |           |              |          |             |             |
| PERSONS                       | 363       | 284          | 97       | 228         | 1,083       |
| TICKET-TO-WORK                |           |              |          |             |             |
| NON-PREMIUM PERSONS           | 0         | 0            | 0        | 1           | 7           |
| PREMIUM PERSONS               | 2         | 0            | 0        | 2           | 9           |
|                               |           |              |          |             |             |
| NURSING CARE                  |           |              |          |             |             |
| TOTAL PERSONS                 | 10        | 41           | 50       | 1           | 179         |
| RCF-II                        | 3         | 39           | 48       | 1           | 91          |
| RCF-I                         | 7         | 2            | 1        | 0           | 87          |
| SNF-ICF                       | 0         | 0            | 1        | 0           | 1           |
| TOTAL PAYMENTS                | \$2,395   | \$13,086     | \$16,778 | \$342       | \$45,960    |
| RCF-II                        | \$953     | \$12,701     | \$16,230 | \$342       | \$28,583    |
| RCF-I                         | \$0       | \$0          | \$342    | \$0         | \$342       |
| SNF-ICF                       | \$1,442   | \$385        | \$206    | \$0         | \$17,035    |
| QMB                           |           |              |          |             |             |
| PERSONS                       | 45        | 23           | 14       | 22          | 119         |
|                               |           |              |          |             |             |
| SLMB                          |           |              |          |             |             |
| PERSONS                       | 82        | 42           | 27       | 36          | 231         |
| VENDOR                        |           |              |          |             |             |
| VENDOR<br>DEPSONS             | 100       | 74           | 20       | 00          | 004         |
| PERSONS                       | 163       | 71           | 23       | 99          | 264         |

|                                 | NE    | NE       | NE       | NE     | NE         |
|---------------------------------|-------|----------|----------|--------|------------|
|                                 | MACON | MARION   | MONITEAU | MONROE | MONTGOMERY |
| *** FAMILY MO HEALTHNET NON-FFM |       |          |          |        |            |
| APPLICATIONS RECEIVED           | 16    | 59       | 27       | 13     |            |
| APPLICATIONS APPROVED           | 3     | 19       | 7        | 6      |            |
| APPLICATIONS REJECTED           | 5     | 10       | 3        | 0      |            |
| APPLICATIONS WITHDRAWN          | 5     | 10       | 14       | 1      | 7          |
| APPLICATIONS PENDING            | 19    | 69       | 26       | 14     | 25         |
| *** FAMILY MO HEALTHNET FFM     |       |          |          |        |            |
| APPLICATIONS RECEIVED           | 2     | 4        | 2        | 0      | 3          |
| APPLICATIONS APPROVED           |       | 2        | 0        |        |            |
| APPLICATIONS REJECTED           | 0     | 0        |          |        |            |
| APPLICATIONS WITHDRAWN          | 2     | 4        | 3        | 1      | 1          |
| APPLICATIONS PENDING            | 2     | 9        | 2        | 3      |            |
| ALL EIGHTIGHT ENDING            |       | <u> </u> |          | 9      | 9          |
| MO HEALTHNET FOR KIDS           |       |          |          |        |            |
| NON-CHIP POVERTY CHILDREN       | 874   | 1,813    | 858      | 425    | 648        |
| CHIP NO COST CHILDREN           | 4     | 13       | 5        | 3      | 2          |
| CHIP PREMIUM CHILDREN           | 123   | 142      | 79       | 48     | 71         |
|                                 |       |          |          |        |            |
| MO HEALTHNET FOR FAMILIES       |       |          |          |        |            |
| PARENTS/CARETAKERS              | 198   | 462      | 188      | 114    | 209        |
| CHILDREN                        | 355   | 898      | 345      | 232    | 401        |
| TRANSITIONAL MO HEALTHNET       |       |          |          |        |            |
| PARENTS/CARETAKERS              | 0     | 0        | 0        | 0      | 0          |
| CHILDREN                        | 0     | 0        | 0        |        |            |
| OTHEBREIN                       | 0     | 0        | 0        | 0      | 0          |
| TOTAL MHK/MHF/TMH               |       |          |          |        |            |
| FAMILIES                        | 715   | 1,533    | 655      | 395    | 588        |
| PARENTS/CARETAKERS              | 198   | 462      | 188      | 114    | 209        |
| CHILDREN                        | 1,356 | 2,866    | 1,287    | 708    | 1,122      |
|                                 |       |          |          |        |            |
| NEWBORNS                        |       |          |          |        |            |
| CHILDREN                        | 171   | 419      | 144      | 110    | 130        |
| MPW                             |       |          |          |        |            |
| MO HEALTHNET FOR PREG WOMEN     | 66    | 167      | 51       | 58     | 49         |
| EXTENDED WOMEN'S HEALTH         | 80    |          |          |        |            |
|                                 |       |          |          |        |            |
| UWHS                            |       |          |          |        |            |
| PERSONS                         | 100   | 256      | 80       | 53     | 77         |
| OHOW ME HEALTHY BARIES          |       |          |          |        |            |
| PERSONS                         | 0     | 3        | 0        | 1      | 0          |
| FERSONS                         | 0     | 3        | 0        | 1      | 0          |
| *** BCCT                        |       |          |          |        |            |
| PERSONS                         | 1     | 11       | 5        | 3      | 1          |
| PRESUMPTIVE ELIGIBILITY PERSONS | 0     | 0        | 0        | 0      | 0          |
|                                 |       |          |          |        |            |
| *** PE FOR KIDS                 | 0     | 0        | 0        | 0      | 0          |
| *** MHCC                        |       |          |          |        |            |
| APPLICATIONS RECEIVED           | 0     | 0        | 0        | 0      | 3          |
| APPLICATIONS APPROVED           | 0     | 0        |          | _      |            |
| APPLICATIONS REJECTED           | 0     | 0        | 0        |        |            |
| APPLICATIONS PENDING            | 0     | 0        |          |        |            |
| PERSONS                         | 3     | 7        | 2        |        |            |
|                                 | J     | ,        |          |        | ľ          |
| *** REFUGEE                     |       |          |          |        |            |
| APPLICATIONS RECEIVED           | 0     | 0        | 0        | 0      |            |
| APPLICATIONS APPROVED           | 0     | 0        | 0        | 0      | 0          |

|                               | NE           | NE                   | NE                  | NE       | NE            |
|-------------------------------|--------------|----------------------|---------------------|----------|---------------|
|                               | MACON        | MARION               | MONITEAU            | MONROE   | MONTGOMERY    |
| *** REFUGEE (CONTINUED)       |              |                      |                     |          | morri comerci |
| APPLICATIONS REJECTED         | 0            | 0                    | 0                   | 0        | 0             |
| APPLICATIONS PENDING          | 0            | 0                    | 0                   | 0        | 0             |
| CASES                         | 0            | 0                    | 0                   | 0        | 0             |
| PERSONS                       | 0            | 0                    | 0                   | 0        | 0             |
| TOTAL PAYMENTS                | \$0          | \$0                  | \$0                 | \$0      | \$0           |
|                               | * -          | * -                  | * -                 | * -      | * -           |
| *** SSI ONLY                  |              |                      |                     |          |               |
| PERSONS                       | 0            | 2                    | 0                   | 0        | 1             |
|                               |              |                      |                     |          |               |
| *** SSI-SP                    |              |                      |                     |          |               |
| PERSONS                       | 0            | 2                    | 0                   | 0        | 0             |
| TOTAL PAYMENTS                | \$0          | \$126                | \$0                 | \$0      | \$0           |
|                               | 7.           | <b>*</b>             | ***                 | **       |               |
| *** SP ONLY                   |              |                      |                     |          |               |
| PERSONS                       | 0            | 0                    | 0                   | 0        | 0             |
| TOTAL PAYMENTS                | \$0          | \$0                  | \$0                 | \$0      | \$0           |
| -                             | Ψ0           | Ψ0                   | 40                  | Ψ        | Ψ0            |
| *** MHABD                     |              |                      |                     |          |               |
| APPLICATIONS RECEIVED         | 45           | 94                   | 30                  | 17       | 28            |
| APPLICATIONS APPROVED         | 11           | 39                   | 12                  | 9        | 13            |
| APPLICATIONS REJECTED         | 22           | 36                   | 17                  | 9        | 9             |
| APPLICATIONS PENDING          | 54           | 88                   | 26                  | 20       | 34            |
|                               | 01           | 00                   | 20                  | 20       | 01            |
| BLIND PENSION                 |              |                      |                     |          |               |
| PERSONS                       | 9            | 14                   | 1                   | 5        | 8             |
| PAYMENTS                      | \$6,552      | \$10,192             | \$728               | \$3,640  | \$5,824       |
| T ATTIMETATIO                 | ψ0,002       | ψ10,102              | Ψ120                | ψ0,040   | ψ0,024        |
| SUPPLEMENTAL AID TO THE BLIND |              |                      |                     |          |               |
| PERSONS                       | 4            | 6                    | 1                   | 1        | 6             |
| PAYMENTS                      | \$2,912      | \$3,784              | \$728               | \$728    | \$3,956       |
| 1741MEIVIO                    | ΨΖ,512       | ψ0,704               | Ψ120                | Ψ120     | ψ3,330        |
| SPENDDOWN                     |              |                      |                     |          |               |
| PERSONS                       | 61           | 120                  | 34                  | 36       | 35            |
| T ENCONO                      | 01           | 120                  | 0-1                 |          |               |
| NON-SPENDDOWN                 |              |                      |                     |          |               |
| PERSONS                       | 398          | 1,091                | 293                 | 207      | 357           |
| Literio                       | 000          | 1,001                | 200                 | 201      | 001           |
| TICKET-TO-WORK                |              |                      |                     |          |               |
| NON-PREMIUM PERSONS           | 3            | 1                    | 1                   | 0        | 0             |
| PREMIUM PERSONS               | 9            | 25                   | 1                   | 2        | 0             |
| TREMINITERSONS                | J            | 20                   | <u>'</u>            |          |               |
| NURSING CARE                  |              |                      |                     |          |               |
| TOTAL PERSONS                 | 3            | 154                  | 9                   | 43       | 2             |
| RCF-II                        | 1            | 120                  | 2                   | 11       | 1             |
| RCF-I                         | 2            | 33                   | 7                   | 32       | 1             |
| SNF-ICF                       | 0            |                      | 0                   | 0        | 0             |
| TOTAL PAYMENTS                | \$412        | \$45,973             | \$2,126             | \$10,179 | <u> </u>      |
| RCF-II                        | \$412        | \$45,973<br>\$39,556 | \$2,126<br>\$684    | \$3,587  | \$342         |
| RCF-II                        | \$0          | \$39,556<br>\$342    | \$684<br>\$0        | \$3,587  | \$342         |
| SNF-ICF                       | \$0<br>\$412 | \$6,075              | \$0<br>\$1,442      | \$6,592  | \$206         |
| OIVI -IOI                     | <b>Φ41</b> 2 | φυ,υ/ ο              | φ1, <del>44</del> 2 | φ0,392   | φ206          |
| QMB                           |              |                      |                     |          |               |
| PERSONS                       | 26           | 82                   | 31                  | 30       | 43            |
| I LIGUINO                     | 36           | 82                   | 31                  | 30       | 43            |
| SLMB                          |              |                      |                     |          |               |
| PERSONS                       | 00           | 455                  | 45                  | 4.4      | 70            |
| I LIGUINO                     | 68           | 155                  | 45                  | 41       | 78            |
| VENDOR                        |              |                      |                     |          |               |
|                               | 440          | 40.4                 | 0.4                 |          | 400           |
| PERSONS                       | 148          | 434                  | 91                  | 58       | 182           |

|                                 | NE    | NE    | NE    | NE       | NE       |
|---------------------------------|-------|-------|-------|----------|----------|
|                                 | OSAGE | PIKE  | RALLS | RANDOLPH | SCHUYLER |
| *** FAMILY MO HEALTHNET NON-FFM |       |       |       |          |          |
| APPLICATIONS RECEIVED           | 16    | 26    | 10    | 46       | 4        |
| APPLICATIONS APPROVED           | 5     | 10    | 4     | 17       | 1        |
| APPLICATIONS REJECTED           | 2     | 8     | 2     | 5        | 2        |
| APPLICATIONS WITHDRAWN          | 6     | 5     | 5     | 14       | 1        |
| APPLICATIONS PENDING            | 19    | 29    | 11    | 55       | 8        |
|                                 |       |       |       |          |          |
| *** FAMILY MO HEALTHNET FFM     |       |       |       |          |          |
| APPLICATIONS RECEIVED           | 0     | 2     | 2     | 7        | 1        |
| APPLICATIONS APPROVED           | 0     | 0     | 2     | 0        | 0        |
| APPLICATIONS REJECTED           | 2     | 2     | 2     | 3        | 0        |
| APPLICATIONS WITHDRAWN          | 0     | 1     | 2     | 4        | 1        |
| APPLICATIONS PENDING            | 3     | 6     | 1     | 8        | 1        |
|                                 |       |       |       |          |          |
| MO HEALTHNET FOR KIDS           |       |       |       |          |          |
| NON-CHIP POVERTY CHILDREN       | 404   | 1,046 | 418   | 1,633    | 267      |
| CHIP NO COST CHILDREN           | 12    | 3     | 0     | 8        | 0        |
| CHIP PREMIUM CHILDREN           | 45    | 85    | 58    | 174      | 26       |
|                                 |       |       |       |          |          |
| MO HEALTHNET FOR FAMILIES       |       |       |       |          |          |
| PARENTS/CARETAKERS              | 97    | 250   | 91    | 440      | 74       |
| CHILDREN                        | 194   | 449   | 185   | 841      | 159      |
|                                 |       |       |       |          |          |
| TRANSITIONAL MO HEALTHNET       |       |       |       |          |          |
| PARENTS/CARETAKERS              | 0     | 0     | 0     | 0        | 0        |
| CHILDREN                        | 0     | 0     | 0     | 0        | 0        |
|                                 |       |       |       |          |          |
| TOTAL MHK/MHF/TMH               |       |       |       |          |          |
| FAMILIES                        | 355   | 838   | 363   | 1,426    | 244      |
| PARENTS/CARETAKERS              | 97    | 250   | 91    | 440      | 74       |
| CHILDREN                        | 655   | 1,583 | 661   | 2,656    | 452      |
|                                 |       |       |       |          |          |
| NEWBORNS                        |       |       |       |          |          |
| CHILDREN                        | 94    | 239   | 72    | 356      | 59       |
|                                 |       |       |       |          |          |
| MPW                             |       |       |       |          |          |
| MO HEALTHNET FOR PREG WOMEN     | 32    | 96    | 28    |          |          |
| EXTENDED WOMEN'S HEALTH         | 41    | 109   | 36    | 150      | 26       |
|                                 |       |       |       |          |          |
| UWHS                            |       |       |       |          |          |
| PERSONS                         | 46    | 124   | 55    | 255      | 29       |
|                                 |       |       |       |          |          |
| SHOW ME HEALTHY BABIES          |       |       |       |          |          |
| PERSONS                         | 0     | 0     | 0     | 1        | 0        |
|                                 |       |       |       |          |          |
| *** BCCT                        |       |       |       |          |          |
| PERSONS                         | 0     | 5     | 2     | 4        | 2        |
| PRESUMPTIVE ELIGIBILITY PERSONS | 0     | 0     | 0     | 0        | 0        |
|                                 |       |       |       |          |          |
| *** PE FOR KIDS                 | 2     | 0     | 0     | 2        | 0        |
|                                 |       |       |       |          |          |
| *** MHCC                        |       |       |       |          |          |
| APPLICATIONS RECEIVED           | 0     | 0     |       | _        |          |
| APPLICATIONS APPROVED           | 0     | 0     |       |          |          |
| APPLICATIONS REJECTED           | 0     | 0     | 0     |          |          |
| APPLICATIONS PENDING            | 0     | 0     |       |          | _        |
| PERSONS                         | 0     | 1     | 0     | 2        | 0        |
|                                 |       |       |       |          |          |
| *** REFUGEE                     |       |       |       |          |          |
| APPLICATIONS RECEIVED           | 0     | 0     | 0     |          |          |
| APPLICATIONS APPROVED           | 0     | 0     | 0     | 0        | 0        |

|  | NE             | NE             | NE      | NE          | NE       |
|--|----------------|----------------|---------|-------------|----------|
|  | OSAGE          | PIKE           | RALLS   | RANDOLPH    | SCHUYLER |
| *** REFUGEE (CONTINUED)                      |                |                |         |             |          |
| APPLICATIONS REJECTED                        | 0              | 0              | 0       | 0           | 0        |
| APPLICATIONS PENDING                         | 0              | 0              | 0       | 0           | 0        |
| CASES  | 0              | 0              | 0       | 0           | 0        |
| PERSONS                                      | 0              | 0              | 0       | 0           | 0        |
| TOTAL PAYMENTS                               | \$0            | \$0            | \$0     | \$0         | \$0      |
|  |                |                |         |             |          |
| *** SSI ONLY                                 |                |                |         |             |          |
| PERSONS                                      | 0              | 0              | 0       | 0           | 0        |
|  |                |                |         |             |          |
| *** SSI-SP                                   |                |                |         |             |          |
| PERSONS                                      | 0              | 0              | 1       | 1           | 0        |
| TOTAL PAYMENTS                               | \$0            | \$0            | \$51    | \$11        | \$0      |
| *** 00 011 /                                 |                |                |         |             |          |
| *** SP ONLY                                  |                |                |         |             |          |
| PERSONS                                      | 0              | 0              | 0       | 0           |          |
| TOTAL PAYMENTS                               | \$0            | \$0            | \$0     | \$0         | \$0      |
| *** MHABD                                    |                |                |         |             |          |
| APPLICATIONS RECEIVED                        | 17             | 52             | 21      | 84          | 8        |
| APPLICATIONS RECEIVED  APPLICATIONS APPROVED | 16             | 25             | 4       | 34          | 7        |
| APPLICATIONS REJECTED                        | 9              | 30             | 16      | 33          | 6        |
| APPLICATIONS PENDING                         | 15             | 50             | 15      | 102         | 5        |
| ALL FIGATIONS LENDING                        | 10             | 50             | 15      | 102         | 3        |
| BLIND PENSION                                |                |                |         |             |          |
| PERSONS                                      | 10             | 8              | 4       | 17          | 0        |
| PAYMENTS                                     | \$7,280        | \$5,824        | \$2,912 | \$12,376    | \$0      |
| . 7.1  | ψ1,200         | ψ0,02 1        | Ψ2,012  | ψ12,010     | Ψ        |
| SUPPLEMENTAL AID TO THE BLIND                |                |                |         |             |          |
| PERSONS                                      | 3              | 7              | 0       | 6           | 0        |
| PAYMENTS                                     | \$1,473        | \$4,566        | \$0     | \$3,755     | \$0      |
|  | <b>4</b> 1,110 | <b>+</b> 1,000 | **      | <b>4</b> 5, | 7.       |
| SPENDDOWN                                    |                |                |         |             |          |
| PERSONS                                      | 23             | 85             | 34      | 98          | 19       |
|  |                |                |         |             |          |
| NON-SPENDDOWN                                |                |                |         |             |          |
| PERSONS                                      | 194            | 524            | 211     | 973         | 126      |
|  |                |                |         |             |          |
| TICKET-TO-WORK                               |                |                |         |             |          |
| NON-PREMIUM PERSONS                          | 3              | 2              | 1       | 0           | 0        |
| PREMIUM PERSONS                              | 4              | 9              | 4       | 3           | 0        |
|  |                |                |         |             |          |
| NURSING CARE                                 |                |                |         |             |          |
| TOTAL PERSONS                                | 2              | 21             | 15      | 72          | 0        |
| RCF-II                                       | 2              | 20             | 14      | 58          |          |
| RCF-I  | 0              | 1              | 1       | 13          |          |
| SNF-ICF                                      | 0              | 0              | 0       | 1           | 0        |
| TOTAL PAYMENTS                               | \$684          | \$6,840        | \$4,761 | \$22,414    |          |
| RCF-II                                       | \$684          | \$6,840        | \$4,555 | \$19,444    |          |
| RCF-I  | \$0            | \$0            | \$0     | \$342       |          |
| SNF-ICF                                      | \$0            | \$0            | \$206   | \$2,628     | \$0      |
| OMP  |                |                |         |             |          |
| QMB  |                |                |         | 22          |          |
| PERSONS                                      | 27             | 47             | 16      | 98          | 11       |
| CI MD  |                |                |         |             |          |
| SLMB<br>DEDEONS                              |                |                | ^-      | 4           | 2.4      |
| PERSONS                                      | 42             | 92             | 35      | 157         | 24       |
| VENDOR                                       |                |                |         |             |          |
| VENDOR                                       |                | 4.40           | 22      | 222         | ^-       |
| PERSONS                                      | 77             | 113            | 66      | 303         | 37       |

|                                 | NE             | NIE          | NE           | 0.5             | 05           |
|---------------------------------|----------------|--------------|--------------|-----------------|--------------|
|                                 | NE<br>SCOTLAND | NE<br>SHELBY | NE<br>WARREN | SE<br>BOLLINGER | SE<br>BUTLER |
| *** FAMILY MO HEALTHNET NON-FFM | SCOTLAND       | SHEEDI       | WARREN       | BOLLINGLIN      | BOTELIX      |
| APPLICATIONS RECEIVED           | 12             | 8            | 52           | 16              | 83           |
| APPLICATIONS APPROVED           | 1              | 6            | 20           | 5               | 34           |
| APPLICATIONS REJECTED           | 4              | 2            | 10           | 4               | 19           |
| APPLICATIONS WITHDRAWN          | 2              | 3            | 16           | 9               | 26           |
| APPLICATIONS PENDING            | 11             | 8            | 49           | 12              | 109          |
|                                 |                |              |              |                 |              |
| *** FAMILY MO HEALTHNET FFM     |                |              |              |                 |              |
| APPLICATIONS RECEIVED           | 0              | 1            | 7            | 0               | 13           |
| APPLICATIONS APPROVED           | 0              | 0            | 0            | 0               | 0            |
| APPLICATIONS REJECTED           | 1              | 0            | 4            | 1               | 0            |
| APPLICATIONS WITHDRAWN          | 0              | 0            | 2            | 0               | 7            |
| APPLICATIONS PENDING            | 2              | 4            | 9            | 1               | 14           |
|                                 |                |              |              |                 |              |
| MO HEALTHNET FOR KIDS           |                |              |              |                 |              |
| NON-CHIP POVERTY CHILDREN       | 297            | 416          | 1,682        | 902             | 3,404        |
| CHIP NO COST CHILDREN           | 0              | 5            | 1            | 6               | 11           |
| CHIP PREMIUM CHILDREN           | 52             | 41           | 158          | 99              | 271          |
|                                 |                |              |              |                 |              |
| MO HEALTHNET FOR FAMILIES       |                |              |              |                 |              |
| PARENTS/CARETAKERS              | 58             | 91           | 530          | 265             | 1,228        |
| CHILDREN                        | 148            | 145          | 1,177        | 488             | 2,205        |
|                                 |                |              |              |                 |              |
| TRANSITIONAL MO HEALTHNET       |                |              |              |                 |              |
| PARENTS/CARETAKERS              | 0              | 0            | 0            | 0               | 0            |
| CHILDREN                        | 0              | 0            | 0            | 0               | 0            |
|                                 |                |              |              |                 |              |
| TOTAL MHK/MHF/TMH               |                |              |              |                 |              |
| FAMILIES                        | 276            | 327          | 1,537        | 771             | 3,241        |
| PARENTS/CARETAKERS              | 58             | 91           | 530          | 265             | 1,228        |
| CHILDREN                        | 497            | 607          | 3,018        | 1,495           | 5,891        |
| NEWDODNE                        |                |              |              |                 |              |
| NEWBORNS<br>CHILDREN            | E4             | 02           | 220          | 407             | 000          |
| CHILDREN                        | 51             | 83           | 338          | 187             | 809          |
| MPW                             |                |              |              |                 |              |
| MO HEALTHNET FOR PREG WOMEN     | 20             | 27           | 139          | 60              | 316          |
| EXTENDED WOMEN'S HEALTH         | 25             | 38           | 139          |                 | 310          |
| EXTENDED WOMENOTIES.            | 20             | 30           | 100          | 00              | 321          |
| UWHS                            |                |              |              |                 |              |
| PERSONS                         | 27             | 47           | 206          | 116             | 373          |
| . English                       |                |              | 200          | 110             | 0.0          |
| SHOW ME HEALTHY BABIES          |                |              |              |                 |              |
| PERSONS                         | 0              | 0            | 6            | 0               | 1            |
|                                 |                |              | ·            |                 |              |
| *** BCCT                        |                |              |              |                 |              |
| PERSONS                         | 1              | 0            | 9            | 1               | 21           |
| PRESUMPTIVE ELIGIBILITY PERSONS | 0              | 0            | 0            |                 | 0            |
|                                 | -              |              |              | -               | -            |
| *** PE FOR KIDS                 | 0              | 0            | 0            | 0               | 0            |
|                                 |                |              |              |                 |              |
| *** MHCC                        |                |              |              |                 |              |
| APPLICATIONS RECEIVED           | 0              | 0            | 1            | 0               | 1            |
| APPLICATIONS APPROVED           | 0              | 0            | 1            | 0               | 1            |
| APPLICATIONS REJECTED           | 0              | 0            | 0            |                 | 0            |
| APPLICATIONS PENDING            | 0              | 0            | 0            |                 | 0            |
| PERSONS                         | 1              | 0            | 1            | 2               | 78           |
| 1                               |                |              |              | _               |              |
| *** REFUGEE                     |                |              |              |                 |              |
| APPLICATIONS RECEIVED           | 0              | 0            | 0            | 0               | 0            |
| APPLICATIONS APPROVED           | 0              | 0            | 0            |                 | 0            |
|                                 | U              | Ů            | · ·          |                 | V            |

|                               | NE              | NE                    | NE              | SE        | SE          |
|-------------------------------|-----------------|-----------------------|-----------------|-----------|-------------|
|                               | SCOTLAND        | SHELBY                | WARREN          | BOLLINGER | BUTLER      |
| *** REFUGEE (CONTINUED)       | 00012/1110      | CHEEDT                | VV/IIII         | DOLLINGER | DOTEER      |
| APPLICATIONS REJECTED         | 0               | 0                     | 0               | 0         | 0           |
| APPLICATIONS PENDING          | 0               | 0                     | 0               | 0         | 0           |
| CASES                         | 0               | 0                     | 0               | 0         | 0           |
| PERSONS                       | 0               | 0                     | 0               | 0         | 0           |
| TOTAL PAYMENTS                | \$0             | \$0                   | \$0             | \$0       | \$0         |
|                               | * -             | * -                   | * -             | * -       | * -         |
| *** SSI ONLY                  |                 |                       |                 |           |             |
| PERSONS                       | 0               | 0                     | 0               | 0         | 0           |
|                               |                 |                       |                 |           |             |
| *** SSI-SP                    |                 |                       |                 |           |             |
| PERSONS                       | 0               | 0                     | 0               | 0         | 2           |
| TOTAL PAYMENTS                | \$0             | \$0                   | \$0             | \$0       | \$44        |
|                               |                 |                       |                 |           | ·           |
| *** SP ONLY                   |                 |                       |                 |           |             |
| PERSONS                       | 0               | 0                     | 0               | 0         | 0           |
| TOTAL PAYMENTS                | \$0             | \$0                   | \$0             | \$0       | \$0         |
|                               | * -             | * -                   | * -             | * -       | * -         |
| *** MHABD                     |                 |                       |                 |           |             |
| APPLICATIONS RECEIVED         | 8               | 11                    | 54              | 28        | 206         |
| APPLICATIONS APPROVED         | 2               | 6                     | 23              | 9         | 81          |
| APPLICATIONS REJECTED         | 5               | 9                     | 36              | 26        | 99          |
| APPLICATIONS PENDING          | 7               | 14                    | 61              | 34        | 188         |
|                               |                 |                       |                 |           |             |
| BLIND PENSION                 |                 |                       |                 |           |             |
| PERSONS                       | 2               | 1                     | 15              | 0         | 29          |
| PAYMENTS                      | \$1,456         | \$728                 | \$10,920        | \$0       | \$21,112    |
|                               | <b>4</b> 1, 100 | <b>V</b> . = <b>v</b> | <b>4</b> 10,000 | **        | <del></del> |
| SUPPLEMENTAL AID TO THE BLIND |                 |                       |                 |           |             |
| PERSONS                       | 0               | 1                     | 3               | 1         | 16          |
| PAYMENTS                      | \$0             | \$323                 | \$1,836         | \$455     | \$8,201     |
|                               | Ψ.              | <b>4020</b>           | ψ.,σσσ          | ψ.00      | φο,Ξο:      |
| SPENDDOWN                     |                 |                       |                 |           |             |
| PERSONS                       | 12              | 24                    | 99              | 92        | 304         |
|                               | ,,_             |                       |                 |           |             |
| NON-SPENDDOWN                 |                 |                       |                 |           |             |
| PERSONS                       | 88              | 147                   | 737             | 535       | 2,504       |
|                               |                 |                       |                 |           |             |
| TICKET-TO-WORK                |                 |                       |                 |           |             |
| NON-PREMIUM PERSONS           | 1               | 1                     | 3               | 0         | 2           |
| PREMIUM PERSONS               | 0               | 1                     | 10              | 1         | 10          |
|                               |                 |                       |                 |           |             |
| NURSING CARE                  |                 |                       |                 |           |             |
| TOTAL PERSONS                 | 1               | 11                    | 13              | 97        | 172         |
| RCF-II                        | 0               | 10                    | 2               | 45        | 126         |
| RCF-I                         | 1               | 0                     | 11              | 52        | 46          |
| SNF-ICF                       | 0               | 1                     | 0               | 0         | 0           |
| TOTAL PAYMENTS                | \$206           | \$3,762               | \$2,872         | \$25,564  | \$50,754    |
| RCF-II                        | \$0             | \$3,420               | \$684           | \$15,290  | \$41,303    |
| RCF-I                         | \$0             | \$342                 | \$0             | \$0       | \$0         |
| SNF-ICF                       | \$206           | \$0                   | \$2,188         | \$10,274  | \$9,451     |
|                               | Ψ200            | ΨΟ                    | Ψ2,100          | ψ10,214   | ψο,ποτ      |
| QMB                           |                 |                       |                 |           |             |
| PERSONS                       | 14              | 13                    | 85              | 43        | 180         |
|                               | 14              | 13                    | 65              | 43        | 100         |
| SLMB                          |                 |                       |                 |           |             |
| PERSONS                       | 18              | 26                    | 119             | 75        | 313         |
| . 2.133113                    | 10              | 20                    | 119             | 75        | 313         |
| VENDOR                        |                 |                       |                 |           |             |
| PERSONS                       | 30              | 57                    | 93              | 94        | 516         |
| . 2.30110                     | 30              | 37                    | 93              | 94        | 310         |

|                                 | SE             | SE     | SE       | SE       | SE      |
|---------------------------------|----------------|--------|----------|----------|---------|
|                                 | CAPE GIRARDEAU | CARTER | CRAWFORD | DENT     | DUNKLIN |
| *** FAMILY MO HEALTHNET NON-FFM |                |        |          |          |         |
| APPLICATIONS RECEIVED           | 101            | 11     | 39       | 21       | 90      |
| APPLICATIONS APPROVED           | 50             | 0      | 8        | 8        | 26      |
| APPLICATIONS REJECTED           | 20             | 2      | 4        | 5        | 10      |
| APPLICATIONS WITHDRAWN          | 32             | 6      | 7        | 10       | 22      |
| APPLICATIONS PENDING            | 101            | 18     | 48       | 28       | 106     |
|                                 |                |        |          |          |         |
| *** FAMILY MO HEALTHNET FFM     |                |        |          |          |         |
| APPLICATIONS RECEIVED           | 6              | 0      | 3        |          | 6       |
| APPLICATIONS APPROVED           | 1              | 0      | 1        | 0        | 1       |
| APPLICATIONS REJECTED           | 3              | 2      | 1        | 2        | 3       |
| APPLICATIONS WITHDRAWN          | 8              | 0      | 4        |          | 2       |
| APPLICATIONS PENDING            | 6              | 0      | 5        | 6        | 10      |
| MO HEALTHNET FOR KIDS           |                |        |          |          |         |
| NON-CHIP POVERTY CHILDREN       | 3,728          | 592    | 1,675    | 1,099    | 2,825   |
| CHIP NO COST CHILDREN           | 13             | 2      | 1,073    | ,        | 2,023   |
| CHIP PREMIUM CHILDREN           | 291            | 42     | 122      | 113      | 130     |
| O. II. I REWIIOW OF HEDIXEN     | 291            | 42     | 122      | 113      | 130     |
| MO HEALTHNET FOR FAMILIES       |                |        |          |          |         |
| PARENTS/CARETAKERS              | 1,077          | 126    | 601      | 349      | 1,069   |
| CHILDREN                        | 2,171          | 236    | 1,067    | 629      | 2,417   |
|                                 | ,              |        | ,        |          | ,       |
| TRANSITIONAL MO HEALTHNET       |                |        |          |          |         |
| PARENTS/CARETAKERS              | 0              | 0      | 0        | 0        | 0       |
| CHILDREN                        | 0              | 0      | 0        | 0        | 0       |
|                                 |                |        |          |          |         |
| TOTAL MHK/MHF/TMH               |                |        |          |          |         |
| FAMILIES                        | 3,286          | 459    | 1,515    | 957      | 2,796   |
| PARENTS/CARETAKERS              | 1,077          | 126    | 601      | 349      | 1,069   |
| CHILDREN                        | 6,203          | 872    | 2,869    | 1,846    | 5,380   |
| NEWBORNO                        |                |        |          |          |         |
| NEWBORNS                        | 0.4.5          | 444    | 070      | 20.4     | 700     |
| CHILDREN                        | 915            | 111    | 378      | 234      | 722     |
| MPW                             |                |        |          |          |         |
| MO HEALTHNET FOR PREG WOMEN     | 329            | 34     | 122      | 84       | 221     |
| EXTENDED WOMEN'S HEALTH         | 401            | 52     | 150      |          | 257     |
| EXTENSES WOMENOTIES             | 401            | 02     | 100      | 110      | 201     |
| UWHS                            |                |        |          |          |         |
| PERSONS                         | 520            | 76     | 171      | 132      | 325     |
|                                 |                |        |          |          |         |
| SHOW ME HEALTHY BABIES          |                |        |          |          |         |
| PERSONS                         | 9              | 0      | 0        | 1        | 18      |
|                                 |                |        |          |          |         |
| *** BCCT                        |                |        |          |          |         |
| PERSONS                         | 23             | 3      | 0        | 5        | 11      |
| PRESUMPTIVE ELIGIBILITY PERSONS | 0              | 0      | 0        | 0        | 0       |
| *** PE FOR KIDO                 |                |        |          |          |         |
| *** PE FOR KIDS                 | 0              | 0      | 0        | 0        | 0       |
| *** MHCC                        |                |        |          |          |         |
| APPLICATIONS RECEIVED           | 0              | 0      | 0        | 0        | 0       |
| APPLICATIONS APPROVED           | 0              | 0      | 0        |          | 0       |
| APPLICATIONS REJECTED           | 0              | 0      | 0        |          | 0       |
| APPLICATIONS PENDING            | 0              | 0      | 0        |          | 0       |
| PERSONS                         | 30             | 0      | 5        |          | 1       |
|                                 | 30             | 0      |          | <u>'</u> | '       |
| *** REFUGEE                     |                |        |          |          |         |
| APPLICATIONS RECEIVED           | 0              | 0      | 0        | 0        | 0       |
| APPLICATIONS APPROVED           | 0              | 0      | 0        |          | 0       |
|                                 | U              | U      | U        | U        | U       |

|   | SE              | SE         | SE       | SE      | SE       |
|---|-----------------|------------|----------|---------|----------|
|   | CAPE GIRARDEAU  | CARTER     | CRAWFORD | DENT    | DUNKLIN  |
| *** REFUGEE (CONTINUED)                     | CAI L GINANDLAG | CARTER     | CRAWIORD | DLINI   | DONNLIN  |
| APPLICATIONS REJECTED                       | 0               | 0          | 0        | 0       | 0        |
| APPLICATIONS PENDING                        | 0               | 0          | 0        | 0       | 0        |
| CASES                                       | 0               | 0          | 0        | 0       | 0        |
| PERSONS                                     | 0               | 0          | 0        | 0       | 0        |
| TOTAL PAYMENTS                              | \$0             | \$0        | \$0      | \$0     | \$0      |
| TOTALTATMENTS                               | φυ              | φυ         | φυ       | φυ      | ΨΟ       |
| *** SSI ONLY                                |                 |            |          |         |          |
| PERSONS                                     | 0               | 1          | 4        | 0       | 0        |
| - Entourio                                  | Ü               |            |          | Ü       | -        |
| *** SSI-SP                                  |                 |            |          |         |          |
| PERSONS                                     | 0               | 0          | 0        | 0       | 1        |
| TOTAL PAYMENTS                              | \$0             | \$0        | \$0      | \$0     | \$58     |
| TO THE THINK LITTO                          | ΨΟ              | ΨΟ         | ΨΟ       | ΨΟ      | ΨΟΟ      |
| *** SP ONLY                                 |                 |            |          |         |          |
| PERSONS                                     | 0               | 0          | 0        | 0       | 0        |
| TOTAL PAYMENTS                              | \$0             | \$0        | \$0      | \$0     | \$0      |
| . J. M. I. M. III. III. III. III. III. I    | φυ              | φυ         | φυ       | φυ      | ΨΟ       |
| *** MHABD                                   |                 |            |          |         |          |
| APPLICATIONS RECEIVED                       | 158             | 20         | 79       | 55      | 157      |
| APPLICATIONS APPROVED                       | 52              | 10         | 38       | 22      | 74       |
| APPLICATIONS REJECTED                       | 96              | 13         | 45       | 37      | 85       |
| APPLICATIONS REJECTED  APPLICATIONS PENDING | 188             | 19         | 89       | 70      | 180      |
| APPLICATIONS PENDING                        | 188             | 19         | 89       | 70      | 180      |
| BLIND PENSION                               |                 |            |          |         |          |
| PERSONS                                     | 20              | 4          | 4.4      | E       | 20       |
| PAYMENTS                                    | 28              | 1<br>\$728 | 14       | 5       | 28       |
| PATMENTS                                    | \$20,384        | \$728      | \$10,192 | \$3,640 | \$20,374 |
| SUPPLEMENTAL AID TO THE BLIND               |                 |            |          |         |          |
|   | 44              | 0          | F        | 4       | 40       |
| PERSONS                                     | 11              | 0          | 5        | 4       | 12       |
| PAYMENTS                                    | \$7,090         | \$0        | \$3,640  | \$1,464 | \$6,972  |
| CDENDDOWN                                   |                 |            |          |         |          |
| SPENDDOWN                                   | 0.40            | 40         | 110      | 0.7     | 252      |
| PERSONS                                     | 246             | 49         | 110      | 97      | 256      |
| NON CRENDROWN                               |                 |            |          |         |          |
| NON-SPENDDOWN                               | 1.007           | 200        | 070      |         | 0.440    |
| PERSONS                                     | 1,837           | 390        | 979      | 777     | 2,418    |
| TICKET TO WORK                              |                 |            |          |         |          |
| TICKET-TO-WORK                              |                 | 0          | 4        | 0       | 0        |
| NON-PREMIUM PERSONS                         | 5               | 0          | 1        | 2       | 2        |
| PREMIUM PERSONS                             | 12              | 1          | 5        | 5       | 4        |
| NUDCINO CADE                                |                 |            |          |         |          |
| NURSING CARE                                | 470             | 40         |          | 40      | 25       |
| TOTAL PERSONS                               | 172             | 16         | 99       | 13      | 95       |
| RCF-II                                      | 153             | 16         | 34       | 2       | 95       |
| RCF-I                                       | 18              | 0          | 65       | 11      | 0        |
| SNF-ICF                                     | 1               | 0          | 0        | 0       | 0        |
| TOTAL PAYMENTS                              | \$54,047        | \$5,472    | \$25,002 | \$2,950 | \$30,881 |
| RCF-II                                      | \$49,911        | \$5,472    | \$11,615 | \$684   | \$30,881 |
| RCF-I                                       | \$342           | \$0        | \$0      | \$0     | \$0      |
| SNF-ICF                                     | \$3,794         | \$0        | \$13,387 | \$2,266 | \$0      |
| OMB   |                 |            |          |         |          |
| QMB   |                 |            |          |         |          |
| PERSONS                                     | 139             | 26         | 93       | 52      | 179      |
|   |                 |            |          |         |          |
| SLMB  |                 |            |          |         |          |
| PERSONS                                     | 291             | 56         | 197      | 107     | 261      |
|   |                 |            |          |         |          |
| VENDOR                                      |                 |            |          |         |          |
| PERSONS                                     | 501             | 68         | 200      | 152     | 583      |

| CHIP NO COST CHILDREN CHIP PREMIUM CHILDREN  MO HEALTHNET FOR FAMILIES PARENTS/CARETAKERS CHILDREN  1,  TRANSITIONAL MO HEALTHNET PARENTS/CARETAKERS CHILDREN  TOTAL MHK/MHF/TMH FAMILIES PARENTS/CARETAKERS CHILDREN  5,  NEWBORNS CHILDREN  MPW MO HEALTHNET FOR PREG WOMEN EXTENDED WOMEN'S HEALTH  | 78<br>35<br>12<br>24<br>90<br>6<br>3<br>0<br>3<br>9<br>7<br>7<br>282 | 3<br>12<br>20<br>3<br>1<br>1<br>1<br>1<br>1<br>773 | 18 26 26 2 2 1 1 C 2 2 2 2 2 2 2 2 2 2 2 2 2 2 2 | 3 3 3 5 12 12 12 12 12 12 12 12 12 12 12 12 12 | 4<br>8<br>35<br>1<br>0<br>0       |
|--|--|--|--|--|-----------------------------------|
| APPLICATIONS RECEIVED APPLICATIONS APPROVED APPLICATIONS REJECTED APPLICATIONS REJECTED APPLICATIONS WITHDRAWN APPLICATIONS PENDING  **** FAMILY MO HEALTHNET FFM APPLICATIONS RECEIVED APPLICATIONS APPROVED APPLICATIONS APPROVED APPLICATIONS REJECTED APPLICATIONS PENDING  MO HEALTHNET FOR KIDS NON-CHIP POVERTY CHILDREN CHIP PREMIUM CHILDREN CHIP PREMIUM CHILDREN  MO HEALTHNET FOR FAMILIES PARENTS/CARETAKERS CHILDREN  1,  TRANSITIONAL MO HEALTHNET PARENTS/CARETAKERS CHILDREN  TOTAL MHK/MHF/TMH FAMILIES PARENTS/CARETAKERS CHILDREN  1,  NEWBORNS CHILDREN  MPW MO HEALTHNET FOR PREG WOMEN EXTENDED WOMEN'S HEALTH  UWHS PERSONS  SHOW ME HEALTHY BABIES PERSONS  **** BCCT PERSONS | 35<br>12<br>24<br>90<br>6<br>3<br>0<br>3<br>9<br>7<br>282            | 3<br>12<br>20<br>3<br>1<br>1<br>1<br>1<br>1<br>773 | 18 26 26 2 2 2 2 2 2 2 2 2 2 2 2 2 2 2 2         | 3 3 3 5 12 12 12 12 12 12 12 12 12 12 12 12 12 | 15<br>4<br>8<br>35<br>1<br>0<br>0 |
| APPLICATIONS APPROVED APPLICATIONS REJECTED APPLICATIONS REJECTED APPLICATIONS WITHDRAWN APPLICATIONS PENDING  **** FAMILY MO HEALTHNET FFM APPLICATIONS RECEIVED APPLICATIONS APPROVED APPLICATIONS APPROVED APPLICATIONS REJECTED APPLICATIONS PENDING  MO HEALTHNET FOR KIDS NON-CHIP POVERTY CHILDREN CHIP PREMIUM CHILDREN CHIP PREMIUM CHILDREN  MO HEALTHNET FOR FAMILIES PARENTS/CARETAKERS CHILDREN  1,  TRANSITIONAL MO HEALTHNET PARENTS/CARETAKERS CHILDREN  TOTAL MHK/MHF/TMH FAMILIES PARENTS/CARETAKERS CHILDREN  5,  NEWBORNS CHILDREN  MPW MO HEALTHNET FOR PREG WOMEN EXTENDED WOMEN'S HEALTH  UWHS PERSONS  SHOW ME HEALTHY BABIES PERSONS  **** BCCT PERSONS                       | 35<br>12<br>24<br>90<br>6<br>3<br>0<br>3<br>9<br>7<br>282            | 3<br>12<br>20<br>3<br>1<br>1<br>1<br>1<br>1<br>773 | 18 26 26 2 2 2 2 2 2 2 2 2 2 2 2 2 2 2 2         | 3 3 3 5 12 12 12 12 12 12 12 12 12 12 12 12 12 | 15<br>4<br>8<br>35<br>1<br>0<br>0 |
| APPLICATIONS REJECTED APPLICATIONS WITHDRAWN APPLICATIONS WITHDRAWN APPLICATIONS PENDING  **** FAMILY MO HEALTHNET FFM APPLICATIONS RECEIVED APPLICATIONS APPROVED APPLICATIONS WITHDRAWN APPLICATIONS WITHDRAWN APPLICATIONS PENDING  MO HEALTHNET FOR KIDS NON-CHIP POVERTY CHILDREN CHIP PREMIUM CHILDREN CHIP PREMIUM CHILDREN  MO HEALTHNET FOR FAMILIES PARENTS/CARETAKERS CHILDREN  TRANSITIONAL MO HEALTHNET PARENTS/CARETAKERS CHILDREN  TOTAL MHK/MHF/TMH FAMILIES PARENTS/CARETAKERS CHILDREN  TOTAL MHK/MHF/TMH FAMILIES CHILDREN  TOTAL MHK/MHF/TMH FAMILIES CHILDREN  MPW MO HEALTHNET FOR PREG WOMEN EXTENDED WOMEN'S HEALTH  UWHS PERSONS  *** BCCT PERSONS                            | 12<br>24<br>90<br>6<br>3<br>0<br>3<br>9<br>270<br>7<br>282           | 3<br>12<br>20<br>3<br>1<br>1<br>1<br>1<br>1<br>773 | 18<br>26<br>3<br>2<br>1<br>1<br>(0<br>2          | 3 3 3 3 3 3 3 3 3 3 3 3 3 3 3 3 3 3 3          | 4<br>8<br>35<br>1<br>0<br>0       |
| APPLICATIONS WITHDRAWN APPLICATIONS PENDING  **** FAMILY MO HEALTHNET FFM APPLICATIONS RECEIVED APPLICATIONS RECEIVED APPLICATIONS APPROVED APPLICATIONS WITHDRAWN APPLICATIONS WITHDRAWN APPLICATIONS PENDING  MO HEALTHNET FOR KIDS NON-CHIP POVERTY CHILDREN CHIP PREMIUM CHILDREN CHIP PREMIUM CHILDREN  MO HEALTHNET FOR FAMILIES PARENTS/CARETAKERS CHILDREN  TRANSITIONAL MO HEALTHNET PARENTS/CARETAKERS CHILDREN  TOTAL MHK/MHF/TMH FAMILIES PARENTS/CARETAKERS CHILDREN  TOTAL MHK/MHF/TMH FAMILIES PARENTS/CARETAKERS CHILDREN  MPW MO HEALTHNET FOR PREG WOMEN EXTENDED WOMEN'S HEALTH  UWHS PERSONS  **** BCCT PERSONS  | 24<br>90<br>6<br>3<br>9<br>270<br>7<br>282                           | 12<br>20<br>3<br>1<br>1<br>1<br>1<br>773           | 18<br>26<br>3<br>2<br>1<br>1<br>(0<br>2          | 3 3 12 3 3 3 3 3 3 3 3 3 3 3 3 3 3 3 3 3       | 1<br>0<br>0                       |
| APPLICATIONS PENDING  *** FAMILY MO HEALTHNET FFM  APPLICATIONS RECEIVED  APPLICATIONS REPROVED  APPLICATIONS REJECTED  APPLICATIONS WITHDRAWN  APPLICATIONS WITHDRAWN  APPLICATIONS PENDING  MO HEALTHNET FOR KIDS  NON-CHIP POVERTY CHILDREN  CHIP NO COST CHILDREN  CHIP PREMIUM CHILDREN  MO HEALTHNET FOR FAMILIES  PARENTS/CARETAKERS  CHILDREN  1,  TRANSITIONAL MO HEALTHNET  PARENTS/CARETAKERS  CHILDREN  TOTAL MHK/MHF/TMH  FAMILIES  PARENTS/CARETAKERS  CHILDREN  5,  NEWBORNS  CHILDREN  MPW  MO HEALTHNET FOR PREG WOMEN  EXTENDED WOMEN'S HEALTH  UWHS  PERSONS  **** BCCT  PERSONS  | 90<br>6<br>3<br>0<br>3<br>9<br>2270<br>7<br>2282                     | 20<br>3<br>1<br>1<br>1<br>1<br>1<br>773            | 26   | 3 0<br>2 1<br>0 0<br>0 0                       | 1 0 0                             |
| *** FAMILY MO HEALTHNET FFM  APPLICATIONS RECEIVED  APPLICATIONS APPROVED  APPLICATIONS REJECTED  APPLICATIONS WITHDRAWN  APPLICATIONS PENDING  MO HEALTHNET FOR KIDS  NON-CHIP POVERTY CHILDREN  CHIP NO COST CHILDREN  CHIP PREMIUM CHILDREN  MO HEALTHNET FOR FAMILIES  PARENTS/CARETAKERS  CHILDREN  1,  TRANSITIONAL MO HEALTHNET  PARENTS/CARETAKERS  CHILDREN  TOTAL MHK/MHF/TMH  FAMILIES  PARENTS/CARETAKERS  CHILDREN  5,  NEWBORNS  CHILDREN  MPW  MO HEALTHNET FOR PREG WOMEN  EXTENDED WOMEN'S HEALTH  UWHS  PERSONS  **** BCCT  PERSONS  | 6<br>3<br>0<br>3<br>9<br>2270<br>7<br>2282                           | 3<br>1<br>1<br>1<br>1<br>1<br>773                  | 2 900  | 3 0<br>2 1<br>0 0<br>0 0                       | 1 0 0                             |
| APPLICATIONS RECEIVED APPLICATIONS APPROVED APPLICATIONS REJECTED APPLICATIONS WITHDRAWN APPLICATIONS PENDING  MO HEALTHNET FOR KIDS NON-CHIP POVERTY CHILDREN CHIP NO COST CHILDREN CHIP PREMIUM CHILDREN  MO HEALTHNET FOR FAMILIES PARENTS/CARETAKERS CHILDREN  1,  TRANSITIONAL MO HEALTHNET PARENTS/CARETAKERS CHILDREN  TOTAL MHK/MHF/TMH FAMILIES PARENTS/CARETAKERS CHILDREN  5,  NEWBORNS CHILDREN  MPW MO HEALTHNET FOR PREG WOMEN EXTENDED WOMEN'S HEALTH  UWHS PERSONS  **** BCCT PERSONS  | 3<br>0<br>3<br>9<br>270<br>7<br>282                                  | 1<br>1<br>1<br>1<br>1<br>773                       | 2 1 1 2 2 2 2 2 2 2 2 2 2 2 2 2 2 2 2 2          | 2 1<br>0 0<br>0 0<br>2 1                       | 0                                 |
| APPLICATIONS RECEIVED APPLICATIONS APPROVED APPLICATIONS REJECTED APPLICATIONS WITHDRAWN APPLICATIONS PENDING  MO HEALTHNET FOR KIDS NON-CHIP POVERTY CHILDREN CHIP NO COST CHILDREN CHIP PREMIUM CHILDREN  MO HEALTHNET FOR FAMILIES PARENTS/CARETAKERS CHILDREN  1,  TRANSITIONAL MO HEALTHNET PARENTS/CARETAKERS CHILDREN  TOTAL MHK/MHF/TMH FAMILIES PARENTS/CARETAKERS CHILDREN  5,  NEWBORNS CHILDREN  MPW MO HEALTHNET FOR PREG WOMEN EXTENDED WOMEN'S HEALTH  UWHS PERSONS  **** BCCT PERSONS  | 3<br>0<br>3<br>9<br>270<br>7<br>282                                  | 1<br>1<br>1<br>1<br>1<br>773                       | 2 1 1 2 2 2 2 2 2 2 2 2 2 2 2 2 2 2 2 2          | 2 1<br>0 0<br>0 0<br>2 1                       | 0                                 |
| APPLICATIONS APPROVED APPLICATIONS REJECTED APPLICATIONS WITHDRAWN APPLICATIONS PENDING  MO HEALTHNET FOR KIDS NON-CHIP POVERTY CHILDREN CHIP NO COST CHILDREN CHIP PREMIUM CHILDREN  MO HEALTHNET FOR FAMILIES PARENTS/CARETAKERS CHILDREN  1,  TRANSITIONAL MO HEALTHNET PARENTS/CARETAKERS CHILDREN  TOTAL MHK/MHF/TMH FAMILIES PARENTS/CARETAKERS CHILDREN  5,  NEWBORNS CHILDREN  MPW MO HEALTHNET FOR PREG WOMEN EXTENDED WOMEN'S HEALTH  UWHS PERSONS  **** BCCT PERSONS  | 3<br>0<br>3<br>9<br>270<br>7<br>282                                  | 1<br>1<br>1<br>1<br>1<br>773                       | 2 1 1 2 2 2 2 2 2 2 2 2 2 2 2 2 2 2 2 2          | 2 1<br>0 0<br>0 0<br>2 1                       | 0                                 |
| APPLICATIONS REJECTED APPLICATIONS WITHDRAWN APPLICATIONS PENDING  MO HEALTHNET FOR KIDS NON-CHIP POVERTY CHILDREN CHIP NO COST CHILDREN CHIP PREMIUM CHILDREN  MO HEALTHNET FOR FAMILIES PARENTS/CARETAKERS CHILDREN  1,  TRANSITIONAL MO HEALTHNET PARENTS/CARETAKERS CHILDREN  TOTAL MHK/MHF/TMH FAMILIES PARENTS/CARETAKERS CHILDREN  5,  NEWBORNS CHILDREN  MPW MO HEALTHNET FOR PREG WOMEN EXTENDED WOMEN'S HEALTH  UWHS PERSONS  **** BCCT PERSONS  | 0<br>3<br>9<br>270<br>7<br>2282                                      | 1<br>1<br>1<br>1<br>773                            | 2 900  | 0 0 0 2 1                                      | 0                                 |
| APPLICATIONS WITHDRAWN APPLICATIONS PENDING  MO HEALTHNET FOR KIDS  NON-CHIP POVERTY CHILDREN CHIP NO COST CHILDREN CHIP PREMIUM CHILDREN  MO HEALTHNET FOR FAMILIES  PARENTS/CARETAKERS CHILDREN  TRANSITIONAL MO HEALTHNET  PARENTS/CARETAKERS CHILDREN  TOTAL MHK/MHF/TMH  FAMILIES PARENTS/CARETAKERS CHILDREN  TOTAL MHK/MHF/TMH  FAMILIES PARENTS/CARETAKERS CHILDREN  NEWBORNS CHILDREN  MPW  MO HEALTHNET FOR PREG WOMEN EXTENDED WOMEN'S HEALTH  UWHS PERSONS  SHOW ME HEALTHY BABIES PERSONS  **** BCCT PERSONS  | 3<br>9<br>270<br>7<br>282  | 773<br>0   | 2  | 0 0  |                                   |
| APPLICATIONS PENDING  MO HEALTHNET FOR KIDS  NON-CHIP POVERTY CHILDREN  CHIP NO COST CHILDREN  CHIP PREMIUM CHILDREN  MO HEALTHNET FOR FAMILIES  PARENTS/CARETAKERS  CHILDREN  1,  TRANSITIONAL MO HEALTHNET  PARENTS/CARETAKERS  CHILDREN  TOTAL MHK/MHF/TMH  FAMILIES  PARENTS/CARETAKERS  CHILDREN  5,  NEWBORNS  CHILDREN  MPW  MO HEALTHNET FOR PREG WOMEN  EXTENDED WOMEN'S HEALTH  UWHS  PERSONS  SHOW ME HEALTHY BABIES  PERSONS  **** BCCT  PERSONS   | 9<br>270<br>7<br>282   | 773<br>0   | 900  | 1  | 1                                 |
| NON-CHIP POVERTY CHILDREN CHIP NO COST CHILDREN CHIP PREMIUM CHILDREN  MO HEALTHNET FOR FAMILIES PARENTS/CARETAKERS CHILDREN  TRANSITIONAL MO HEALTHNET PARENTS/CARETAKERS CHILDREN  TOTAL MHK/MHF/TMH FAMILIES PARENTS/CARETAKERS CHILDREN  TOTAL MHK/MHF/TMH  FAMILIES PARENTS/CARETAKERS CHILDREN  NEWBORNS CHILDREN  MPW MO HEALTHNET FOR PREG WOMEN EXTENDED WOMEN'S HEALTH  UWHS PERSONS  SHOW ME HEALTHY BABIES PERSONS  **** BCCT PERSONS  | 7<br>282<br>901  | 0  |  |  |                                   |
| NON-CHIP POVERTY CHILDREN CHIP NO COST CHILDREN CHIP PREMIUM CHILDREN  MO HEALTHNET FOR FAMILIES PARENTS/CARETAKERS CHILDREN  TRANSITIONAL MO HEALTHNET PARENTS/CARETAKERS CHILDREN  TOTAL MHK/MHF/TMH FAMILIES PARENTS/CARETAKERS CHILDREN  TOTAL MHK/MHF/TMH  FAMILIES PARENTS/CARETAKERS CHILDREN  NEWBORNS CHILDREN  MPW MO HEALTHNET FOR PREG WOMEN EXTENDED WOMEN'S HEALTH  UWHS PERSONS  SHOW ME HEALTHY BABIES PERSONS  **** BCCT PERSONS  | 7<br>282<br>901  | 0  |  |  | <del></del>                       |
| CHIP NO COST CHILDREN CHIP PREMIUM CHILDREN  MO HEALTHNET FOR FAMILIES PARENTS/CARETAKERS CHILDREN  1,  TRANSITIONAL MO HEALTHNET PARENTS/CARETAKERS CHILDREN  TOTAL MHK/MHF/TMH FAMILIES PARENTS/CARETAKERS CHILDREN  5,  NEWBORNS CHILDREN  MPW MO HEALTHNET FOR PREG WOMEN EXTENDED WOMEN'S HEALTH  UWHS PERSONS  SHOW ME HEALTHY BABIES PERSONS  **** BCCT PERSONS   | 7<br>282<br>901  | 0  |  |  |                                   |
| CHIP PREMIUM CHILDREN  MO HEALTHNET FOR FAMILIES  PARENTS/CARETAKERS CHILDREN  1,  TRANSITIONAL MO HEALTHNET  PARENTS/CARETAKERS CHILDREN  TOTAL MHK/MHF/TMH  FAMILIES PARENTS/CARETAKERS CHILDREN  5,  NEWBORNS CHILDREN  MPW  MO HEALTHNET FOR PREG WOMEN EXTENDED WOMEN'S HEALTH  UWHS PERSONS  SHOW ME HEALTHY BABIES PERSONS  **** BCCT PERSONS   | 901  | _  | <u>                                     </u>     |  | 1,166                             |
| MO HEALTHNET FOR FAMILIES PARENTS/CARETAKERS CHILDREN  1,  TRANSITIONAL MO HEALTHNET PARENTS/CARETAKERS CHILDREN  TOTAL MHK/MHF/TMH FAMILIES PARENTS/CARETAKERS CHILDREN  5,  NEWBORNS CHILDREN  MPW MO HEALTHNET FOR PREG WOMEN EXTENDED WOMEN'S HEALTH  UWHS PERSONS  SHOW ME HEALTHY BABIES PERSONS  **** BCCT PERSONS  | 901  | 49   | T .  |  | 6                                 |
| PARENTS/CARETAKERS CHILDREN 1,  TRANSITIONAL MO HEALTHNET PARENTS/CARETAKERS CHILDREN  TOTAL MHK/MHF/TMH FAMILIES 2, PARENTS/CARETAKERS CHILDREN 5,  NEWBORNS CHILDREN  MPW MO HEALTHNET FOR PREG WOMEN EXTENDED WOMEN'S HEALTH  UWHS PERSONS  SHOW ME HEALTHY BABIES PERSONS  **** BCCT PERSONS   |  |  | 71   | 27   | 57                                |
| PARENTS/CARETAKERS CHILDREN  1,  TRANSITIONAL MO HEALTHNET PARENTS/CARETAKERS CHILDREN  TOTAL MHK/MHF/TMH FAMILIES PARENTS/CARETAKERS CHILDREN  5,  NEWBORNS CHILDREN  MPW MO HEALTHNET FOR PREG WOMEN EXTENDED WOMEN'S HEALTH  UWHS PERSONS  SHOW ME HEALTHY BABIES PERSONS  **** BCCT PERSONS  |  |  |  |  |                                   |
| CHILDREN 1,  TRANSITIONAL MO HEALTHNET PARENTS/CARETAKERS CHILDREN  TOTAL MHK/MHF/TMH FAMILIES 2, PARENTS/CARETAKERS CHILDREN 5,  NEWBORNS CHILDREN  MPW MO HEALTHNET FOR PREG WOMEN EXTENDED WOMEN'S HEALTH  UWHS PERSONS  SHOW ME HEALTHY BABIES PERSONS  *** BCCT PERSONS   |  | 237  | 258  | 3 128  | 344                               |
| PARENTS/CARETAKERS CHILDREN  TOTAL MHK/MHF/TMH  FAMILIES 2, PARENTS/CARETAKERS CHILDREN 5,  NEWBORNS CHILDREN  MPW MO HEALTHNET FOR PREG WOMEN EXTENDED WOMEN'S HEALTH  UWHS PERSONS SHOW ME HEALTHY BABIES PERSONS  *** BCCT PERSONS  | 80   |  |  |  | 726                               |
| PARENTS/CARETAKERS CHILDREN  TOTAL MHK/MHF/TMH  FAMILIES 2, PARENTS/CARETAKERS CHILDREN 5,  NEWBORNS CHILDREN  MPW MO HEALTHNET FOR PREG WOMEN EXTENDED WOMEN'S HEALTH  UWHS PERSONS  SHOW ME HEALTHY BABIES PERSONS  *** BCCT PERSONS   |  |  |  |  |                                   |
| CHILDREN  TOTAL MHK/MHF/TMH  FAMILIES 2, PARENTS/CARETAKERS CHILDREN 5,  NEWBORNS CHILDREN  MPW MO HEALTHNET FOR PREG WOMEN EXTENDED WOMEN'S HEALTH  UWHS PERSONS  SHOW ME HEALTHY BABIES PERSONS  *** BCCT PERSONS  | _  |  |  |  | _                                 |
| TOTAL MHK/MHF/TMH  FAMILIES 2, PARENTS/CARETAKERS CHILDREN 5,  NEWBORNS CHILDREN  MPW MO HEALTHNET FOR PREG WOMEN EXTENDED WOMEN'S HEALTH  UWHS PERSONS SHOW ME HEALTHY BABIES PERSONS  **** BCCT PERSONS  | 0  |  |  |  | 0                                 |
| FAMILIES PARENTS/CARETAKERS CHILDREN 5,  NEWBORNS CHILDREN  MPW MO HEALTHNET FOR PREG WOMEN EXTENDED WOMEN'S HEALTH  UWHS PERSONS  SHOW ME HEALTHY BABIES PERSONS  **** BCCT PERSONS   | 0  | 0  | (  | 0  | 0                                 |
| PARENTS/CARETAKERS CHILDREN 5,  NEWBORNS CHILDREN  MPW MO HEALTHNET FOR PREG WOMEN EXTENDED WOMEN'S HEALTH  UWHS PERSONS  SHOW ME HEALTHY BABIES PERSONS  **** BCCT PERSONS  |  |  |  |  |                                   |
| CHILDREN 5,  NEWBORNS CHILDREN  MPW  MO HEALTHNET FOR PREG WOMEN EXTENDED WOMEN'S HEALTH  UWHS PERSONS  SHOW ME HEALTHY BABIES PERSONS  **** BCCT PERSONS  | 767  | 665  | 761  | 340  | 1,054                             |
| CHILDREN 5,  NEWBORNS CHILDREN  MPW  MO HEALTHNET FOR PREG WOMEN EXTENDED WOMEN'S HEALTH  UWHS PERSONS  SHOW ME HEALTHY BABIES PERSONS  **** BCCT PERSONS  | 901  | 237  | 258  | 128  | 344                               |
| CHILDREN  MPW  MO HEALTHNET FOR PREG WOMEN  EXTENDED WOMEN'S HEALTH  UWHS  PERSONS  SHOW ME HEALTHY BABIES  PERSONS  *** BCCT  PERSONS   | 327  | 1,227  |  |  | 1,955                             |
| CHILDREN  MPW  MO HEALTHNET FOR PREG WOMEN  EXTENDED WOMEN'S HEALTH  UWHS  PERSONS  SHOW ME HEALTHY BABIES  PERSONS  *** BCCT  PERSONS   |  |  |  |  |                                   |
| MPW  MO HEALTHNET FOR PREG WOMEN  EXTENDED WOMEN'S HEALTH  UWHS  PERSONS  SHOW ME HEALTHY BABIES  PERSONS  **** BCCT  PERSONS  |  |  |  |  |                                   |
| MO HEALTHNET FOR PREG WOMEN  EXTENDED WOMEN'S HEALTH  UWHS  PERSONS  SHOW ME HEALTHY BABIES  PERSONS  **** BCCT  PERSONS   | 717  | 166  | 174  | 1 86   | 228                               |
| EXTENDED WOMEN'S HEALTH  UWHS  PERSONS  SHOW ME HEALTHY BABIES  PERSONS  **** BCCT  PERSONS  |  |  |  |  |                                   |
| UWHS PERSONS SHOW ME HEALTHY BABIES PERSONS **** BCCT PERSONS  | 279  | 52   | 60   | 23   | 97                                |
| PERSONS  SHOW ME HEALTHY BABIES PERSONS  *** BCCT PERSONS  | 335  | 59   | 63   | 3 44   | 95                                |
| PERSONS  SHOW ME HEALTHY BABIES PERSONS  *** BCCT PERSONS  |  |  |  |  |                                   |
| SHOW ME HEALTHY BABIES PERSONS  **** BCCT PERSONS  | 20.4   | 77   | 100  | 25   | 474                               |
| PERSONS  *** BCCT PERSONS  | 304  | 77   | 103  | 35   | 174                               |
| *** BCCT PERSONS   |  |  |  |  |                                   |
| PERSONS  | 4  | 0  | (  | 0  | 1                                 |
| PERSONS  |  |  |  |  |                                   |
|  | -00  | 0  |  |  | 44                                |
| IF NEOUVIF LIVE ELIGIDILLI T PEROUNO I   | 23   |  |  |  | 14                                |
|  | _  | -  |  | Ţ.   |                                   |
| *** PE FOR KIDS  |  | 1  | (  | 0  | 0                                 |
| *** MHCC   | 1  |  |  |  |                                   |
| APPLICATIONS RECEIVED  | 1  | 0  | ) (  | 0  | 4                                 |
| APPLICATIONS APPROVED  | 0  | 0  |  | 0  | 3                                 |
| APPLICATIONS REJECTED  | 0 0  |  |  |  |                                   |
| APPLICATIONS PENDING   | _  |  |  | 0  | 1                                 |
| PERSONS  | 0  | 0  | 2  | 2 0  | 13                                |
| *** PETUCE   | 0  |  |  |  |                                   |
| *** REFUGEE APPLICATIONS RECEIVED  | 0  |  |  | I  | _                                 |
| APPLICATIONS RECEIVED  APPLICATIONS APPROVED   | 0  | 0  | ) (  | 0  | 0                                 |

|                               | 05           | 0.5        | 05            | 05           | 05                |
|-------------------------------|--------------|------------|---------------|--------------|-------------------|
|                               | SE<br>HOWELL | SE<br>IRON | SE<br>MADISON | SE<br>MARIES | SE<br>MISSISSIPPI |
| *** REFUGEE (CONTINUED)       | HOWELL       | IKON       | MADISON       | WARIES       | MISSISSIFFI       |
| APPLICATIONS REJECTED         | 0            | 0          | 0             | 0            | 0                 |
| APPLICATIONS PENDING          | 0            | 0          | 0             | 0            | 0                 |
| CASES                         | 0            | 0          | 0             | 0            | 0                 |
| PERSONS                       | 0            | 0          | 0             | 0            | 0                 |
| TOTAL PAYMENTS                | \$0          | \$0        | \$0           | \$0          | \$0               |
|                               | Ψ            | Ψ0         | 40            | Ψ0           | <del></del>       |
| *** SSI ONLY                  |              |            |               |              |                   |
| PERSONS                       | 0            | 0          | 0             | 1            | 0                 |
| *** SSI-SP                    |              |            |               |              |                   |
| PERSONS                       | 0            | 1          | 0             | 0            | 0                 |
| TOTAL PAYMENTS                | \$0          | \$9        | \$0           | \$0          | \$0               |
|                               | **           | **         | **            | * -          | •                 |
| *** SP ONLY                   |              |            |               |              |                   |
| PERSONS                       | 0            | 0          | 0             | 1            | 0                 |
| TOTAL PAYMENTS                | \$0          | \$0        | \$0           | \$53         | \$0               |
| *** MHABD                     | +            |            |               |              |                   |
| APPLICATIONS RECEIVED         | 164          | 41         | 35            | 16           | 50                |
| APPLICATIONS APPROVED         | 71           | 11         | 16            | 9            | 19                |
| APPLICATIONS REJECTED         | 76           | 28         | 23            | 11           | 26                |
| APPLICATIONS PENDING          | 177          | 52         | 36            | 22           | 63                |
| ALL FIGURE LENDING            | 177          | 32         | 30            | 22           | 03                |
| BLIND PENSION                 |              |            |               |              |                   |
| PERSONS                       | 24           | 10         | 9             | 4            | 6                 |
| PAYMENTS                      | \$17,472     | \$7,260    | \$6,552       | \$2,912      | \$4,368           |
|                               |              |            |               |              |                   |
| SUPPLEMENTAL AID TO THE BLIND |              |            |               |              |                   |
| PERSONS                       | 9            | 3          | 4             | 4            | 7                 |
| PAYMENTS                      | \$5,887      | \$1,770    | \$2,697       | \$2,309      | \$4,439           |
| SPENDDOWN                     |              |            |               |              |                   |
| PERSONS                       | 203          | 76         | 93            | 32           | 103               |
|                               |              |            |               |              |                   |
| NON-SPENDDOWN                 |              |            |               |              |                   |
| PERSONS                       | 2,045        | 607        | 567           | 216          | 850               |
| TICKET-TO-WORK                |              |            |               |              |                   |
| NON-PREMIUM PERSONS           | 4            | 2          | 1             | 1            | 2                 |
| PREMIUM PERSONS               | 7            | 2          | 2             | 0            | 3                 |
|                               |              |            |               | -            |                   |
| NURSING CARE                  |              |            |               |              |                   |
| TOTAL PERSONS                 | 73           | 109        | 64            | 2            | 0                 |
| RCF-II                        | 72           | 24         | 28            | 1            | 0                 |
| RCF-I                         | 1            | 63         | 36            | 1            | 0                 |
| SNF-ICF                       | 0            | 22         | 0             | 0            | 0                 |
| TOTAL PAYMENTS                | \$24,542     | \$30,641   | \$16,434      | \$548        | \$0               |
| RCF-II                        | \$24,336     | \$8,306    | \$9,018       | \$342        | \$0               |
| RCF-I                         | \$0          | \$9,240    | \$0           | \$0          | \$0               |
| SNF-ICF                       | \$206        | \$13,095   | \$7,416       | \$206        | \$0               |
| OMP                           |              |            |               |              |                   |
| QMB<br>PERSONS                | 226          | 39         | 34            | 33           | 71                |
| . 2.0000                      | 220          | 39         | 34            | 33           | 71                |
| SLMB                          |              |            |               |              |                   |
| PERSONS                       | 413          | 86         | 89            | 35           | 88                |
| VENDO                         |              |            |               |              |                   |
| VENDOR<br>DEDSONS             | 400          | 004        | 0.17          | 70           | 0.10              |
| PERSONS                       | 439          | 221        | 247           | 76           | 248               |

|  | SE         | SE     | SE       | SE       | SE       |
|--|------------|--------|----------|----------|----------|
|  | NEW MADRID | OREGON | PEMISCOT | PERRY    | PHELPS   |
| *** FAMILY MO HEALTHNET NON-FFM              |            |        |          |          |          |
| APPLICATIONS RECEIVED                        | 28         | 30     | 34       | 18       |          |
| APPLICATIONS APPROVED                        | 18         | 15     | 18       | 8        |          |
| APPLICATIONS REJECTED                        | 0          | 6      | 12       | 5        |          |
| APPLICATIONS WITHDRAWN                       | 7          | 6      | 12       | 5        |          |
| APPLICATIONS PENDING                         | 30         | 33     | 42       | 25       | 80       |
| *** FAMILY MO HEALTHNET FFM                  |            |        |          |          |          |
| APPLICATIONS RECEIVED                        | 4          | 2      | 4        | 2        | 0        |
| APPLICATIONS RECEIVED  APPLICATIONS APPROVED | 4          | 3      |          | 3        |          |
| APPLICATIONS REJECTED                        | 2          | 0      |          |          |          |
| APPLICATIONS WITHDRAWN                       | 2          | 3      |          | 1        |          |
| APPLICATIONS PENDING                         | 2          | 1      |          | 5        |          |
| AN PERSONNELLE ENDING                        | L          |        | 0        | 3        | 3        |
| MO HEALTHNET FOR KIDS                        |            |        |          |          |          |
| NON-CHIP POVERTY CHILDREN                    | 1,414      | 903    | 1,658    | 914      | 2,382    |
| CHIP NO COST CHILDREN                        | 5          | 9      | 5        | 0        | 8        |
| CHIP PREMIUM CHILDREN                        | 90         | 80     | 70       | 82       | 205      |
|  |            |        |          |          |          |
| MO HEALTHNET FOR FAMILIES                    |            |        |          |          |          |
| PARENTS/CARETAKERS                           | 422        | 266    | 685      | 287      | 757      |
| CHILDREN                                     | 902        | 517    | 1,511    | 538      | 1,358    |
| TRANSITIONAL MO HEALTHNET                    |            |        |          |          |          |
| PARENTS/CARETAKERS                           | 0          | 0      | 0        | 0        | 0        |
| CHILDREN                                     | 0          | 0      |          |          |          |
|  |            |        | ,        | <u> </u> | <u> </u> |
| TOTAL MHK/MHF/TMH                            |            |        |          |          |          |
| FAMILIES                                     | 1,293      | 774    | 1,673    | 812      | 2,152    |
| PARENTS/CARETAKERS                           | 422        | 266    | 685      | 287      | 757      |
| CHILDREN                                     | 2,411      | 1,509  | 3,244    | 1,534    | 3,953    |
| NEWBORNS                                     |            |        |          |          |          |
| CHILDREN                                     | 294        | 194    | 425      | 214      | 523      |
| CHILDREN                                     | 294        | 194    | 425      | 214      | 523      |
| MPW  |            |        |          |          |          |
| MO HEALTHNET FOR PREG WOMEN                  | 142        | 71     | 137      | 64       | 159      |
| EXTENDED WOMEN'S HEALTH                      | 129        | 73     | 146      | 82       | 218      |
|  |            |        |          |          |          |
| UWHS   |            |        |          |          |          |
| PERSONS                                      | 165        | 91     | 204      | 105      | 271      |
| SHOW ME HEALTHY BABIES                       |            |        |          |          |          |
| PERSONS                                      | 0          | 1      | 4        | 0        | 11       |
|  |            |        |          |          |          |
| *** BCCT                                     |            |        |          |          |          |
| PERSONS                                      | 6          | 6      | 3        | 1        | 6        |
| PRESUMPTIVE ELIGIBILITY PERSONS              | 0          | 0      | 0        | 0        | 0        |
| *** >= === //>                               |            |        |          |          |          |
| *** PE FOR KIDS                              | 0          | 0      | 0        | 0        | 0        |
| *** MHCC                                     |            |        |          |          |          |
| APPLICATIONS RECEIVED                        | 1          | 0      | 0        | 0        | 0        |
| APPLICATIONS APPROVED                        | 1          | 0      |          | _        |          |
| APPLICATIONS REJECTED                        | 0          | 0      |          |          |          |
| APPLICATIONS PENDING                         | 0          | 0      |          |          |          |
| PERSONS                                      | 22         | 1      | 4        | 2        |          |
|  |            |        |          |          |          |
| *** REFUGEE                                  |            |        |          |          |          |
| APPLICATIONS RECEIVED                        | 0          | 0      |          |          |          |
| APPLICATIONS APPROVED                        | 0          | 0      | 0        | 0        | 0        |

|                               | 0.5              | 0.5          | 05             | 05          | OF.          |
|-------------------------------|------------------|--------------|----------------|-------------|--------------|
|                               | SE<br>NEW MADRID | SE<br>OREGON | SE<br>PEMISCOT | SE<br>PERRY | SE<br>PHELPS |
| *** REFUGEE (CONTINUED)       |                  | 01120011     |                |             |              |
| APPLICATIONS REJECTED         | 0                | 0            | 0              | 0           | 0            |
| APPLICATIONS PENDING          | 0                | 0            | 0              | 0           | 0            |
| CASES                         | 0                | 0            | 0              | 0           | 0            |
| PERSONS                       | 0                | 0            | 0              | 0           | 0            |
| TOTAL PAYMENTS                | \$0              | \$0          | \$0            | \$0         | \$0          |
| *** ***                       |                  |              |                |             |              |
| *** SSI ONLY                  | _                |              |                |             | _            |
| PERSONS                       | 0                | 3            | 0              | 0           | 2            |
| *** SSI-SP                    |                  |              |                |             |              |
| PERSONS                       | 1                | 0            | 0              | 0           | 1            |
| TOTAL PAYMENTS                | \$10             | \$0          | \$0            | \$0         | \$541        |
|                               |                  |              |                |             |              |
| *** SP ONLY PERSONS           | 0                | 0            | 0              | 0           | 0            |
| TOTAL PAYMENTS                | -                |              | 0              | _           | 0            |
| TOTAL PATMENTS                | \$0              | \$0          | \$0            | \$0         | \$0          |
| *** MHABD                     |                  |              |                |             |              |
| APPLICATIONS RECEIVED         | 60               | 46           | 106            | 50          | 124          |
| APPLICATIONS APPROVED         | 27               | 16           | 45             | 14          | 63           |
| APPLICATIONS REJECTED         | 41               | 23           | 43             | 25          | 59           |
| APPLICATIONS PENDING          | 78               | 49           | 111            | 50          | 121          |
|                               |                  |              |                |             |              |
| BLIND PENSION                 |                  |              |                |             |              |
| PERSONS                       | 13               | 3            | 14             | 6           | 17           |
| PAYMENTS                      | \$9,464          | \$2,184      | \$10,192       | \$4,368     | \$12,376     |
| SUPPLEMENTAL AID TO THE BLIND |                  |              |                |             |              |
| PERSONS                       | 5                | 2            | 11             | 1           | 8            |
| PAYMENTS                      | \$3,430          | \$1,204      | \$6,456        | \$364       | \$4,740      |
|                               | , ,              | . ,          | . ,            | ·           | . ,          |
| SPENDDOWN                     |                  |              |                |             |              |
| PERSONS                       | 147              | 82           | 181            | 65          | 141          |
| NON-SPENDDOWN                 |                  |              |                |             |              |
| PERSONS                       | 1,039            | 682          | 1.440          | 452         | 1,438        |
| LINGONO                       | 1,000            | 002          | 1,440          | +52         | 1,430        |
| TICKET-TO-WORK                |                  |              |                |             |              |
| NON-PREMIUM PERSONS           | 0                | 1            | 0              | 4           | 1            |
| PREMIUM PERSONS               | 0                | 2            | 5              | 19          | 12           |
| NUDCING CARE                  |                  |              |                |             |              |
| NURSING CARE                  | 4                | 44           | 0              | 40          | 00           |
| TOTAL PERSONS<br>RCF-II       | 1                | 11           | 0              | 13          | 80<br>79     |
| RCF-I                         | 0                | 11           | 0              | 13          | 1            |
| SNF-ICF                       | 0                | 0            | 0              | 0           | 0            |
| TOTAL PAYMENTS                | \$342            | \$3,735      | \$0            | \$4,219     | \$26,555     |
| RCF-II                        | \$342            | \$3,735      | \$0            | \$4,219     | \$26,349     |
| RCF-I                         | \$342            | \$3,735      | \$0            | \$4,219     | \$26,349     |
| SNF-ICF                       | \$0              | \$0          | \$0            | \$0         | \$206        |
|                               |                  |              |                |             | , , , ,      |
| QMB                           |                  |              |                |             |              |
| PERSONS                       | 67               | 55           | 68             | 33          | 145          |
| SLMB                          | 1                |              |                |             |              |
| PERSONS                       | 115              | 96           | 133            | 59          | 230          |
|                               | 113              | 30           | 100            | 33          | 230          |
| VENDOR                        |                  |              |                |             |              |
| PERSONS                       | 346              | 104          | 292            | 166         | 292          |

|  | SE         | SE       | SE     | SE          | SE             |
|--|------------|----------|--------|-------------|----------------|
|  | PULASKI    | REYNOLDS | RIPLEY | ST FRANCOIS | STE GENEVIEVE  |
| *** FAMILY MO HEALTHNET NON-FFM              | . 02/10/11 |          | == .   | 0.11        | 012 0211211212 |
| APPLICATIONS RECEIVED                        | 62         | 7        | 37     | 92          | 23             |
| APPLICATIONS APPROVED                        | 30         | 3        | 17     | 32          | 7              |
| APPLICATIONS REJECTED                        | 8          | 2        | 8      | 15          | 2              |
| APPLICATIONS WITHDRAWN                       | 20         | 4        | 16     | 37          | 12             |
| APPLICATIONS PENDING                         | 71         | 5        | 44     | 117         | 23             |
|  |            |          |        |             |                |
| *** FAMILY MO HEALTHNET FFM                  |            |          |        |             |                |
| APPLICATIONS RECEIVED                        | 4          | 1        | 4      | 4           | 0              |
| APPLICATIONS APPROVED                        | 1          | 0        | 0      | 0           | 0              |
| APPLICATIONS REJECTED APPLICATIONS WITHDRAWN | 4          | 0        | 1      | 1           | 0              |
| APPLICATIONS WITHDRAWN APPLICATIONS PENDING  | 3          | 1        | 3      | 3           | 0              |
| APPLICATIONS PENDING                         | 4          | 4        | 5      | 6           | 1              |
| MO HEALTHNET FOR KIDS                        |            |          |        |             |                |
| NON-CHIP POVERTY CHILDREN                    | 2,009      | 453      | 1,211  | 3,983       | 892            |
| CHIP NO COST CHILDREN                        | 16         | 0        | 3      | 8           | 2              |
| CHIP PREMIUM CHILDREN                        | 206        | 36       | 106    | 251         | 51             |
|  |            |          |        |             |                |
| MO HEALTHNET FOR FAMILIES                    |            |          |        |             |                |
| PARENTS/CARETAKERS                           | 693        | 124      | 405    | 1,392       | 262            |
| CHILDREN                                     | 1,254      | 231      | 740    | 2,565       | 543            |
| TRANSITIONAL MOLIFALTUNET                    |            |          |        |             |                |
| TRANSITIONAL MO HEALTHNET                    |            |          | 2      |             | 0              |
| PARENTS/CARETAKERS                           | 0          | 0        | 0      | 0           | 0              |
| CHILDREN                                     | 0          | 0        | 0      | 0           | 0              |
| TOTAL MHK/MHF/TMH                            |            |          |        |             |                |
| FAMILIES                                     | 1,869      | 382      | 1,114  | 3,774       | 817            |
| PARENTS/CARETAKERS                           | 693        | 124      | 405    | 1,392       | 262            |
| CHILDREN                                     | 3,485      | 720      | 2,060  | 6,807       | 1,488          |
|  | -,         |          | ,      | -,          | , ==           |
| NEWBORNS                                     |            |          |        |             |                |
| CHILDREN                                     | 411        | 83       | 281    | 891         | 165            |
| A4DVA/                                       |            |          |        |             |                |
| MPW MO HEALTHNET FOR PREG WOMEN              | 100        | 07       | 02     | 242         | 67             |
| EXTENDED WOMEN'S HEALTH                      | 169<br>188 | 27<br>40 | 93     |             | 70             |
| EXTENDED WOMEN'S REALTH                      | 188        | 40       | 122    | 379         | 70             |
| UWHS   |            |          |        |             |                |
| PERSONS                                      | 249        | 49       | 117    | 494         | 99             |
|  |            |          |        |             |                |
| SHOW ME HEALTHY BABIES                       |            |          |        |             |                |
| PERSONS                                      | 0          | 0        | 0      | 0           | 0              |
| *** DCCT                                     |            |          |        |             |                |
| *** BCCT                                     |            | 4        | 40     | 00          | 0              |
| PERSONS PRESUMPTIVE ELIGIBILITY PERSONS      | 8          | 0        | 13     | 23          | 3              |
| TRESON TIVE ELIGIBLETT TERSONO               | 0          | 0        | 0      | 0           | 0              |
| *** PE FOR KIDS                              | 0          | 0        | 0      | 0           | 0              |
| *** MHCC                                     |            |          |        |             |                |
| APPLICATIONS RECEIVED                        | 0          | 0        | 0      | 0           | 0              |
| APPLICATIONS APPROVED                        | 0          | 0        | 0      |             | 0              |
| APPLICATIONS REJECTED                        | 0          | 0        | 0      |             | 0              |
| APPLICATIONS PENDING                         | 0          | 0        | 0      |             | 0              |
| PERSONS                                      | 5          | 5        | 1      | 14          | 4              |
|  |            | Ŭ        |        |             |                |
| *** REFUGEE                                  |            |          |        |             |                |
| APPLICATIONS RECEIVED                        | 0          | 0        | 0      | 0           | 0              |
| APPLICATIONS APPROVED                        | 0          | 0        | 0      | 0           | 0              |

|                               | SE       | SE       | SE       | SE          | SE            |
|-------------------------------|----------|----------|----------|-------------|---------------|
|                               | PULASKI  | REYNOLDS | RIPLEY   | ST FRANCOIS | STE GENEVIEVE |
| *** REFUGEE (CONTINUED)       |          |          |          |             |               |
| APPLICATIONS REJECTED         | 0        | 0        | 0        | 0           | 0             |
| APPLICATIONS PENDING          | 0        | 0        | 0        | 0           | 0             |
| CASES                         | 0        | 0        | 0        | 0           | 0             |
| PERSONS                       | 0        | 0        | 0        | 0           | 0             |
| TOTAL PAYMENTS                | \$0      | \$0      | \$0      | \$0         | \$0           |
|                               |          |          |          |             |               |
| *** SSI ONLY                  |          |          |          |             |               |
| PERSONS                       | 1        | 0        | 1        | 4           | 0             |
|                               |          |          |          |             |               |
| *** SSI-SP                    |          |          |          |             |               |
| PERSONS                       | 0        | 0        | 0        | 0           | 0             |
| TOTAL PAYMENTS                | \$0      | \$0      | \$0      | \$0         | \$0           |
|                               |          |          |          |             |               |
| *** SP ONLY                   |          |          |          |             |               |
| PERSONS                       | 0        | 0        | 0        | 1           | 0             |
| TOTAL PAYMENTS                | \$0      | \$0      | \$0      | \$61        | \$0           |
|                               |          |          |          |             |               |
| *** MHABD                     |          |          |          |             |               |
| APPLICATIONS RECEIVED         | 116      | 20       | 58       | 199         | 46            |
| APPLICATIONS APPROVED         | 38       | 12       | 22       | 91          | 15            |
| APPLICATIONS REJECTED         | 66       | 17       | 43       | 76          | 24            |
| APPLICATIONS PENDING          | 139      | 22       | 71       | 231         | 50            |
|                               |          |          |          |             |               |
| BLIND PENSION                 |          |          |          |             |               |
| PERSONS                       | 18       | 4        | 15       | 67          | 3             |
| PAYMENTS                      | \$13,094 | \$2,912  | \$10,920 | \$48,776    | \$2,184       |
|                               |          |          |          |             |               |
| SUPPLEMENTAL AID TO THE BLIND |          |          |          |             |               |
| PERSONS                       | 2        | 4        | 2        | 16          | 3             |
| PAYMENTS                      | \$1,456  | \$2,242  | \$1,456  | \$9,955     | \$1,931       |
|                               |          |          |          |             |               |
| SPENDDOWN                     |          |          |          |             |               |
| PERSONS                       | 98       | 53       | 136      | 326         | 61            |
|                               |          |          |          |             |               |
| NON-SPENDDOWN                 |          |          |          |             |               |
| PERSONS                       | 991      | 349      | 971      | 2,883       | 396           |
|                               |          |          |          |             |               |
| TICKET-TO-WORK                |          |          |          |             |               |
| NON-PREMIUM PERSONS           | 1        | 0        | 1        | 3           |               |
| PREMIUM PERSONS               | 3        | 1        | 1        | 11          | 5             |
|                               |          |          |          |             |               |
| NURSING CARE                  |          |          |          |             |               |
| TOTAL PERSONS                 | 3        | 10       | 31       | 392         | 58            |
| RCF-II                        | 2        | 1        | 31       | 278         |               |
| RCF-I                         | 1        | 9        | 0        | 113         | 0             |
| SNF-ICF                       | 0        | 0        | 0        | 1           | 0             |
| TOTAL PAYMENTS                | \$890    | \$2,196  | \$10,602 | \$112,688   |               |
| RCF-II                        | \$684    | \$342    | \$10,602 | \$90,834    |               |
| RCF-I                         | \$0      | \$0      | \$0      | \$342       |               |
| SNF-ICF                       | \$206    | \$1,854  | \$0      | \$21,512    | \$0           |
| OMB                           |          |          |          |             |               |
| QMB                           |          |          |          |             |               |
| PERSONS                       | 83       | 21       | 59       | 220         | 32            |
| 0.110                         |          |          |          |             |               |
| SLMB                          |          |          |          |             |               |
| PERSONS                       | 123      | 49       | 131      | 448         | 59            |
| v=v=                          |          |          |          |             |               |
| VENDOR                        |          |          |          |             |               |
| PERSONS                       | 178      | 82       | 203      | 679         | 91            |

| APPLICATIONS APPROVED  APPLICATIONS RELIGETED  APPLICATIONS RELIGETED  APPLICATIONS RELIGETED  APPLICATIONS RELIGETED  APPLICATIONS PENDING  APPLICATIONS PENDING  APPLICATIONS PENDING  APPLICATIONS PENDING  APPLICATIONS PERDING  APPLICATIONS RECEIVED  A  |                                 | SE    | SE       | SE    | SE    | SE    |
|--|---------------------------------|-------|----------|-------|-------|-------|
| APPLICATIONS RECEIVED 88 23 69 42 47 47 47 190 227 APPLICATIONS PERCEIVED 90 9 9 22 19 9 22 19 9 22 APPLICATIONS REJECTED 26 6 9 9 5 5 5 5 8 70 9 8 5 5 5 70 8 8 8 8 8 8 8 8 8 9 8 9 8 9 8 9 8 9 8   |                                 | -     |          | _     | _     |       |
| APPLICATIONS REJECTED 9 8 8 9 22 119 22 APPLICATIONS REJECTED 9 8 6 9 9 5 5 5 APPLICATIONS REJECTED 9 9 6 6 9 5 5 5 APPLICATIONS PENDING 97 26 66 95 70  ***FAMILY MO HEALTHINET FFM 4 9 9 4 1 1 0 9 1 1 0 0 1 0 0 1 0 0 0 1 0   | *** FAMILY MO HEALTHNET NON-FFM |       |          |       |       |       |
| APPLICATIONS REJECTED 26 6 9 5 5 5 5 APPLICATIONS WITHDRAWN 30 6 6 32 13 18 APPLICATIONS WITHDRAWN 30 6 6 32 13 18 APPLICATIONS WITHDRAWN 30 6 6 88 55 70 APPLICATIONS WITHDRAWN 30 6 6 88 55 70 APPLICATIONS RECEIVED 4 8 8 8 55 70 APPLICATIONS RECEIVED 4 8 6 8 8 55 70 APPLICATIONS RECEIVED 4 9 0 2 1 1 0 0 APPLICATIONS APPROVED 4 9 0 1 1 0 0 1 1 0 0 1 1 0 0 APPLICATIONS REJECTED 1 1 0 0 1 1 0 0 1 1 0 0 APPLICATIONS WITHDRAWN 3 4 6 6 3 3 3 APPLICATIONS WITHDRAWN 3 4 6 6 3 APPLICATIONS WITHDRAWN 3 4 6 6 3 APPLICATIONS WITHDRAWN 3 4 6 6 3 3 APPLICATIONS WITHDRAWN 3 4 6 6 5 APPLICATIONS WITHDRAWN 3 4 6  | APPLICATIONS RECEIVED           | 86    | 23       | 69    | 42    | 47    |
| APPLICATIONS WITHDRAWN APPLICATIONS PENDING  77 26 68 55 70 70 26 68 55 70 70 26 68 55 70 70 27 28 68 55 70 70 28 68 55 70 70 70 71 28 68 55 70 70 71 28 68 55 70 70 71 28 68 55 70 70 71 28 68 68 65 70 70 71 28 68 68 65 70 70 71 28 68 68 65 70 70 71 28 68 68 65 70 70 70 70 70 70 70 70 70 70 70 70 70  | APPLICATIONS APPROVED           | 30    | 9        | 22    | 19    | 21    |
| APPLICATIONS READING  97   | APPLICATIONS REJECTED           | 26    | 6        | 9     | 5     | 5     |
| ****FAMILY MO HEALTHNET FFM APPLICATIONS RECEIVED APPLICATIONS APPLICATIONS RECEIVED APPLICATIONS RECEIVED APPLICATIONS RECEIVED APPLICATIONS APPLICATIONS APPLICATIONS RECEIVED APPLICATIONS APPLICATIONS APPLICATIONS RECEIVED APPLICATIONS APPLICATIONS APPLICATIONS RECEIVED APPLICATIONS APPLICATIONS APPLICATIONS RECEIVED APPLICATIONS REPERIEND APPLICATIONS APPLICATIONS APPLICATIONS APPLICATIONS RECEIVED APPLICATIONS  | APPLICATIONS WITHDRAWN          | 30    | 5        | 32    | 13    | 18    |
| APPLICATIONS RECEIVED APPLICATIONS PREVIEWD APPLICATIONS PREVIEWD APPLICATIONS PREVIEWD APPLICATIONS REJECTED  1   | APPLICATIONS PENDING            | 97    | 26       | 68    | 55    | 70    |
| APPLICATIONS RECEIVED APPLICATIONS PREVIEWD APPLICATIONS PREVIEWD APPLICATIONS PREVIEWD APPLICATIONS REJECTED  1   |                                 |       |          |       |       |       |
| APPLICATIONS APPROVED  APPLICATIONS REJECTED  1 0 1 1 0 1  APPLICATIONS REJECTED  1 0 1 1 0 1  APPLICATIONS WITHDRAWN  3 4 6 3 3 3  APPLICATIONS WITHDRAWN  3 4 6 3 3 3  APPLICATIONS PENDING  7 5 9 2 2 1  MO HEALTHNET FOR KIDS  CHIP NO COST CHILDREN  9 0 13 2 7  CHIP REMILIES  PARENTS/CARETAKERS  1,038 209 606 528 620  CHILDREN  PARENTS/CARETAKERS  0 0 0 0 0 0 0  CHILDREN  TRANSITIONAL MO HEALTHNET  PARENTS/CARETAKERS  0 0 0 0 0 0 0  CHILDREN  TOTAL MHK/MHF/TMH  FARMILES  PARENTS/CARETAKERS  1,038 209 606 528 620  CHILDREN  0 0 0 0 0 0 0 0  MO HEALTHNET FOR FAMILIES  PARENTS/CARETAKERS  1,038 209 606 528 620  CHILDREN  0 1 0 0 0 0 0 0 0  MO HEALTHNET FOR FAMILIES  PARENTS/CARETAKERS  1,038 209 606 528 620  CHILDREN  TOTAL MHK/MHF/TMH  FAMILES  2,874 585 1,834 1,351 1,706  PARENTS/CARETAKERS  1,038 209 606 528 620  CHILDREN  TOTAL MHK/MHF/TMH  FARINIES  1,038 209 606 528 620  CHILDREN  MO HEALTHNET FOR PREG WOMEN  5,322 1,118 3,338 2,611 3,074  MEWBORNS  CHILDREN  5,322 1,118 3,338 2,611 3,074  MEWBORNS  CHILDREN  BASS 120 456 335 403  MPW  MO HEALTHNET FOR PREG WOMEN  251 47 160 124 160  MO WHALTHNET FOR PREG WOMEN  251 47 160 124 160  MO WHALTHNET FOR PREG WOMEN  379 100 247 180 227  SHOW ME HEALTHY BABIES  PERSONS  1 0 0 1 1 0 0  TOTAL MHK/MHF/TWH PRESONS  1 0 0 1 1 0 0  TOTAL MHK/MHF/TWH PRESONS  1 0 0 1 1 0 0  TOTAL MHK/MHF/TWH PRESONS  1 0 0 0 1 1 0 0  TOTAL MHK/MHF/TWH PRESONS  1 0 0 0 0 0 0 0  APPLICATIONS RECEIVED  0 0 0 0 0 0 0 0 0  APPLICATIONS REJECTED  0 0 0 0 0 0 0 0 0  APPLICATIONS REJECTED  0 0 0 0 0 0 0 0 0  APPLICATIONS REJECTED  0 0 0 0 0 0 0 0 0  APPLICATIONS REJECTED  0 0 0 0 0 0 0 0 0  APPLICATIONS REJECTED  0 0 0 0 0 0 0 0 0 0 0  APPLICATIONS REJECTED  0 0 0 0 0 0 0 0 0 0 0 0  APPLICATIONS REJECTED  0 0 0 0 0 0 0 0 0 0 0 0 0 0 0 0 0  APPLICATIONS REJECTED  0 0 0 0 0 0 0 0 0 0 0 0 0 0 0 0 0 0 0  |                                 |       |          |       |       |       |
| APPLICATIONS REJECTED  APPLICATIONS WITHDRAWN  APPLICATIONS WITHDRAWN  APPLICATIONS PENDING  APPLICATIONS REJECTED  APPLICATIONS PENDING  APPLICATIONS PEN |                                 | 4     |          |       |       | 1     |
| APPLICATIONS WITHDRAWN  APPLICATIONS PENDING  7  |                                 | 4     |          | 2     |       | 0     |
| APPLICATIONS PENDING 7 5 9 2 1 1  MO HEALTHNET FOR KIDS NON-CHIP POVERTY CHILDREN 2,932 704 1,970 1,540 1,831 7 7 7 1 1 1,540 1,831 7 7 7 1 1 1,540 1,831 7 7 7 1 1 1,540 1,831 7 7 7 1 1 1,540 1,831 7 7 7 1 1 1 1 1 1 1 1 1 1 1 1 1 1 1 1  |                                 | 1     |          |       |       | 1     |
| MO HEALTHNET FOR KIDS  |                                 |       |          |       |       | 3     |
| NOM-CHIP POWERTY CHILDREN  | APPLICATIONS PENDING            | 7     | 5        | 9     | 2     | 1     |
| NOM-CHIP POWERTY CHILDREN  | MO HEALTHNET FOR KIDS           |       |          |       |       |       |
| CHIP NO COST CHILDREN  CHIP PREMIUM CHILDREN  175  59  232  120  104  MH HALTINET FOR FAMILIES  AND HEALTHNET FOR FAMILES  1,038  209  606  528  620  CHILDREN  2,206  355  1,123  949  1,132  TRANSITIONAL MO HEALTHNET  PARENTS/CARETAKERS  0  0  0  0  0  0  0  0  TOTAL MHKMHF/IMH  FAMILIES  2,874  585  1,834  1,351  1,708  PARENTS/CARETAKERS  1,038  209  606  528  620  CHILDREN  0  0  0  0  0  0  0  0  0  0  0  0  0  |                                 | 2 932 | 704      | 1 970 | 1 540 | 1 831 |
| CHIP PREMIUM CHILDREN  |                                 | ,     |          | •     | ,     | ·     |
| MO HEALTHNET FOR FAMILIES PARENTS/CARETAKERS 1,038 209 606 528 620 CHILDREN 2,206 355 1,123 349 1,132  TRANSITIONAL MO HEALTHNET PARENTS/CARETAKERS 0 0 0 0 0 0 0 0 0 0 0 0 0 0 0 0 0 0 0  |                                 |       |          |       |       |       |
| PARENTS/CARETAKERS 1,038 209 606 528 620 CHILDREN 2,206 355 1,123 949 1,132  TRANSITIONAL MO HEALTHNET   | C I IZEMIOW OF HEDIXEN          | 175   | 39       | 232   | 120   | 104   |
| CHILDREN 2,206 355 1,123 949 1,132  TRANSITIONAL MO HEALTHNET  PARENTS/CARETAKERS 0 0 0 0 0 0 0 0 0  CHILDREN 0 0 0 0 0 0 0 0 0  TOTAL MHK/MHF/TMH 5  FAMILIES 2,874 585 1,834 1,351 1,706  PARENTS/CARETAKERS 1,038 209 666 528 620  CHILDREN 5,322 1,118 3,338 2,611 3,074  NEWBORNS 1 1,118 3,338 2,611 3,074  NEWBORNS 1 1 1 1 1 1 1 1 1 1 1 1 1 1 1 1 1 1 1   | MO HEALTHNET FOR FAMILIES       |       |          |       |       |       |
| PARENTS/CARETAKERS 0 0 0 0 0 0 0 0 0 0 0 0 0 0 0 0 0 0 0   | PARENTS/CARETAKERS              | 1,038 | 209      | 606   | 528   | 620   |
| PARENTS/CARETAKERS 0 0 0 0 0 0 0 0 0 0 0 0 0 0 0 0 0 0 0   | CHILDREN                        | 2,206 | 355      | 1,123 | 949   | 1,132 |
| PARENTS/CARETAKERS 0 0 0 0 0 0 0 0 0 0 0 0 0 0 0 0 0 0 0   |                                 |       |          |       |       |       |
| CHILDREN 0 0 0 0 0 0 0 0 0 0 0 0 0 0 0 0 0 0 0   |                                 |       |          |       |       |       |
| TOTAL MHK/MHF/TMH FAMILIES  2,874  585  1,834  1,351  1,706  PARENTS/CARETAKERS  1,038  209  606  528  620  CHILDREN  5,322  1,118  3,338  2,611  3,074  NEWBORNS  CHILDREN  635  120  456  335  403  MPW  MO HEALTHNET FOR PREG WOMEN  251  47  180  124  160  124  160  124  160  124  160  124  160  124  160  124  160  124  160  189  WHS  PERSONS  379  100  247  180  227  SHOW ME HEALTHY BABIES  PERSONS  1  0  1  0  1  1  0  0  1  1  0  0  1  1  | PARENTS/CARETAKERS              | 0     | 0        | 0     | 0     | 0     |
| FAMILIES   2,874   585   1,834   1,351   1,706     PARENTS/CARETAKERS   1,038   209   606   528   620     CHILDREN   5,322   1,118   3,338   2,611   3,074     NEWBORNS  | CHILDREN                        | 0     | 0        | 0     | 0     | 0     |
| FAMILIES   2,874   585   1,834   1,351   1,706     PARENTS/CARETAKERS   1,038   209   606   528   620     CHILDREN   5,322   1,118   3,338   2,611   3,074     NEWBORNS  |                                 |       |          |       |       |       |
| PARENTS/CARETAKERS 1,038 209 606 528 620 CHILDREN 5,322 1,118 3,338 2,611 3,074  NEWBORNS CHILDREN 635 120 456 335 403  MPW MO HEALTHNET FOR PREG WOMEN 251 47 160 124 160 EXTENDED WOMEN'S HEALTH 249 47 198 156 169  UWHS PERSONS 379 100 247 180 227  SHOW ME HEALTHY BABIES PERSONS 1 1 0 1 0 0 0  **** BCCT PERSONS 11 7 7 13 17 PRESUMPTIVE ELIGIBILITY PERSONS 0 0 0 0 0 0 0  **** PE FOR KIDS 0 0 0 1 1 0 0 0  **** MHCC APPLICATIONS RECEIVED 0 0 0 1 1 0 0 0  APPLICATIONS RECEIVED 0 0 0 0 1 1 0 0 0  PERSONS 10 0 0 0 0 0 0 0 0  PERSONS 10 0 0 0 0 0 0 0 0  PERSONS 10 0 0 0 0 0 0 0 0 0  PERSONS 10 0 0 0 0 0 0 0 0 0 0 0 0 0 0 0 0 0 0  |                                 |       |          |       |       |       |
| CHILDREN   5,322   |                                 | ,     |          | •     | ·     | ·     |
| NEWBORNS CHILDREN 635 120 456 335 403 MPW MO HEALTHNET FOR PREG WOMEN 251 47 160 124 160 EXTENDED WOMEN'S HEALTH 249 47 198 156 169  UWHS PERSONS 379 100 247 180 227 SHOW ME HEALTHY BABIES PERSONS 1 0 1 0 1 0 0 0 **** BCCT PERSONS 11 7 7 7 13 17 PRESUMPTIVE ELIGIBILITY PERSONS 0 0 0 0 0 0 0 0 ****PE FOR KIDS 0 0 0 1 0 0 0 0 0 0 0 0 0 0 0 0 0 0 0  |                                 | ·     |          |       |       |       |
| CHILDREN   635   120   456   335   403   | CHILDREN                        | 5,322 | 1,118    | 3,338 | 2,611 | 3,074 |
| CHILDREN   635   120   456   335   403   | NEWBORNS                        |       |          |       |       |       |
| MPW  |                                 | 635   | 120      | 456   | 335   | 403   |
| MO HEALTHNET FOR PREG WOMEN 251 47 160 124 160 EXTENDED WOMEN'S HEALTH 249 47 198 156 169 169 169 169 169 169 169 169 169 16   |                                 |       |          |       |       |       |
| EXTENDED WOMEN'S HEALTH 249 47 198 156 169  UWHS  PERSONS 379 100 247 180 227  SHOW ME HEALTHY BABIES  PERSONS 1 1 0 1 0 0 0  *** BCCT  PERSONS 11 7 7 7 13 17  PRESUMPTIVE ELIGIBILITY PERSONS 0 0 0 0 0 0 0 0  **** PE FOR KIDS 0 0 1 1 0 0 0  **** PE FOR KIDS 0 0 0 1 1 0 0 0  **** MHCC  APPLICATIONS RECEIVED 0 0 0 1 1 1 0 0 0 0 0 0 0 0 0 0 0 0 0  | MPW                             |       |          |       |       |       |
| UWHS PERSONS 379 100 247 180 227  SHOW ME HEALTHY BABIES PERSONS 1 0 0 1 0 0  **** BCCT PERSONS 11 7 7 7 13 17 PRESUMPTIVE ELIGIBILITY PERSONS 0 0 0 0 0 0 0 0  **** PEFOR KIDS 0 0 1 0 0 0 0 0  ***** PEFOR KIDS 0 0 0 1 1 0 0 0  ***** PHICATIONS RECEIVED 0 0 0 1 1 1 0 0 0 0 0 0 0 0 0 0 0 0 0   | MO HEALTHNET FOR PREG WOMEN     | 251   | 47       | 160   | 124   | 160   |
| PERSONS   379   100   247   180   227  | EXTENDED WOMEN'S HEALTH         | 249   | 47       | 198   | 156   | 169   |
| PERSONS   379   100   247   180   227  |                                 |       |          |       |       |       |
| SHOW ME HEALTHY BABIES   |                                 |       |          |       |       |       |
| PERSONS 1 0 1 0 0 0  **** BCCT  PERSONS 11 7 7 7 13 17  PRESUMPTIVE ELIGIBILITY PERSONS 0 0 0 0 0 0 0 0 0 0 0 0 0 0 0 0 0 0 0  | PERSONS                         | 379   | 100      | 247   | 180   | 227   |
| PERSONS 1 0 1 0 0 0  **** BCCT  PERSONS 11 7 7 7 13 17  PRESUMPTIVE ELIGIBILITY PERSONS 0 0 0 0 0 0 0 0 0 0 0 0 0 0 0 0 0 0 0  | SHOW ME HEAT THY BARIES         |       |          |       |       |       |
| *** BCCT PERSONS 111 7 7 7 13 17 PRESUMPTIVE ELIGIBILITY PERSONS 0 0 0 0 0 0 0  **** PE FOR KIDS 0 0 0 1 0 0  **** MHCC APPLICATIONS RECEIVED 0 0 0 1 1 1 0 0  APPLICATIONS APPROVED 0 0 0 1 1 1 0 0  APPLICATIONS REJECTED 0 0 0 0 0 0 0 0 0  APPLICATIONS PENDING 0 0 0 0 0 0 0 0  PERSONS 10 0 0 0 0 0 0 0 0  **** REFUGEE APPLICATIONS RECEIVED 0 0 0 0 0 0 0 0 0 0 0 0 0 0 0 0 0 0 0  |                                 | 1     | 0        | 1     | 0     | 0     |
| PERSONS         11         7         7         13         17           PRESUMPTIVE ELIGIBILITY PERSONS         0         0         0         0         0         0           **** PE FOR KIDS         0         0         1         0         0         0           **** MHCC         **** MHCC         **** APPLICATIONS RECEIVED         0         0         1         1         1         0           APPLICATIONS REPROVED         0         0         0         1         1         1         0           APPLICATIONS REJECTED         0         0         0         0         0         0         0         0           PERSONS         10         0         3         12         3           **** REFUGEE         **** REFUGEE         **** REFUGEE         0 <td>LINGONO</td> <td>·</td> <td><u> </u></td> <td>'</td> <td>Ŭ</td> <td>0</td>   | LINGONO                         | ·     | <u> </u> | '     | Ŭ     | 0     |
| PRESUMPTIVE ELIGIBILITY PERSONS 0 0 0 0 0 0 0 0 0 0 0 0 0 0 0 0 0 0 0  | *** BCCT                        |       |          |       |       |       |
| PRESUMPTIVE ELIGIBILITY PERSONS 0 0 0 0 0 0 0 0 0 0 0 0 0 0 0 0 0 0 0  | PERSONS                         | 11    | 7        | 7     | 13    | 17    |
| **** MHCC  APPLICATIONS RECEIVED   | PRESUMPTIVE ELIGIBILITY PERSONS | 0     | 0        | 0     | 0     | 0     |
| **** MHCC  APPLICATIONS RECEIVED   |                                 |       |          |       |       |       |
| APPLICATIONS RECEIVED 0 0 1 1 1 0 0 1 1 1 0 0 1 1 1 0 0 1 1 1 0 0 1 1 1 1 0 0 1 1 1 1 0 0 1 1 1 1 0 0 1 1 1 1 0 0 1 1 1 1 1 0 0 1 1 1 1 1 0 0 1 1 1 1 1 0 0 1 1 1 1 1 1 0 0 1  | *** PE FOR KIDS                 | 0     | 0        | 1     | 0     | 0     |
| APPLICATIONS RECEIVED 0 0 1 1 1 0 0 1 1 1 0 0 1 1 1 0 0 1 1 1 0 0 1 1 1 1 0 0 1 1 1 1 0 0 1 1 1 1 0 0 1 1 1 1 0 0 1 1 1 1 1 0 0 1 1 1 1 1 0 0 1 1 1 1 1 0 0 1 1 1 1 1 1 0 0 1  | *** MHCC                        |       |          |       |       |       |
| APPLICATIONS APPROVED 0 0 1 1 1 0 0 APPLICATIONS REJECTED 0 0 0 0 0 0 0 0 0 0 0 0 0 0 0 0 0 0 0  |                                 | 0     | 0        | 1     | 1     | 0     |
| APPLICATIONS REJECTED 0 0 0 0 0 0 0 0 0 0 0 0 0 0 0 0 0 0 0  |                                 |       |          |       |       | 0     |
| APPLICATIONS PENDING         0         0         0         0         0           PERSONS         10         0         3         12         3           **** REFUGEE         **** REFUGEE         ****         0         0         0         0         0  |                                 |       |          |       |       | 0     |
| PERSONS 10 0 3 12 3  **** REFUGEE  APPLICATIONS RECEIVED 0 0 0 0 0   |                                 |       |          |       |       | 0     |
| *** <b>REFUGEE</b> APPLICATIONS RECEIVED 0 0 0 0 0   |                                 |       |          |       |       | 3     |
| APPLICATIONS RECEIVED 0 0 0 0  |                                 | 10    | U        |       | 12    | 3     |
|  | *** REFUGEE                     |       |          |       |       |       |
| APPLICATIONS APPROVED 0 0 0 0  | APPLICATIONS RECEIVED           | 0     | 0        | 0     | 0     | 0     |
|  | APPLICATIONS APPROVED           | 0     | 0        | 0     | 0     | 0     |

|                               | SE              | SE                 | SE                 | SE          | SE               |
|-------------------------------|-----------------|--------------------|--------------------|-------------|------------------|
|                               | SCOTT           | SHANNON            | STODDARD           | TEXAS       | SE<br>WASHINGTON |
| *** REFUGEE (CONTINUED)       | 00011           | 011/11/1017        | 010007410          | 127010      | WACHINGTON       |
| APPLICATIONS REJECTED         | 0               | 0                  | 0                  | 0           | 0                |
| APPLICATIONS PENDING          | 0               | 0                  | 0                  | 0           | 0                |
| CASES                         | 0               | 0                  | 0                  | 0           | 0                |
| PERSONS                       | 0               | 0                  | 0                  | 0           | 0                |
| TOTAL PAYMENTS                | \$0             | \$0                | \$0                | \$0         | \$0              |
|                               |                 |                    |                    |             |                  |
| *** SSI ONLY                  |                 |                    |                    |             |                  |
| PERSONS                       | 4               | 0                  | 0                  | 0           | 3                |
|                               |                 |                    |                    |             |                  |
| *** SSI-SP                    |                 |                    |                    |             |                  |
| PERSONS                       | 0               | 0                  | 0                  | 0           | 0                |
| TOTAL PAYMENTS                | \$0             | \$0                | \$0                | \$0         | \$0              |
|                               |                 |                    |                    |             |                  |
| *** SP ONLY                   |                 |                    |                    |             |                  |
| PERSONS                       | 0               | 0                  | 0                  | 0           | 1                |
| TOTAL PAYMENTS                | \$0             | \$0                | \$0                | \$0         | \$28             |
|                               |                 |                    |                    |             |                  |
| *** MHABD                     |                 |                    |                    |             |                  |
| APPLICATIONS RECEIVED         | 133             | 27                 | 88                 | 68          | 105              |
| APPLICATIONS APPROVED         | 58              | 12                 | 37                 | 29          | 37               |
| APPLICATIONS REJECTED         | 68              | 25                 | 59                 | 39          | 69               |
| APPLICATIONS PENDING          | 141             | 30                 | 100                | 67          | 106              |
|                               |                 |                    |                    |             |                  |
| BLIND PENSION                 |                 |                    |                    |             |                  |
| PERSONS                       | 26              | 4                  | 19                 | 11          | 16               |
| PAYMENTS                      | \$18,928        | \$2,912            | \$13,832           | \$8,008     | \$11,648         |
|                               |                 |                    |                    |             |                  |
| SUPPLEMENTAL AID TO THE BLIND |                 |                    |                    |             |                  |
| PERSONS                       | 9               | 3                  | 8                  | 5           | 10               |
| PAYMENTS                      | \$5,052         | \$1,930            | \$5,023            | \$2,933     | \$6,083          |
| ODENID OWN                    |                 |                    |                    |             |                  |
| SPENDDOWN                     |                 | 4-                 | 0.10               | 110         | 150              |
| PERSONS                       | 255             | 45                 | 212                | 113         | 153              |
| NON-SPENDDOWN                 |                 |                    |                    |             |                  |
| PERSONS                       | 1.070           | 400                | 1 200              | 000         | 1 100            |
| PERSONS                       | 1,979           | 490                | 1,399              | 992         | 1,499            |
| TICKET-TO-WORK                |                 |                    |                    |             |                  |
| NON-PREMIUM PERSONS           | 2               | 0                  | 2                  | 1           | 1                |
| PREMIUM PERSONS               | 13              | 1                  | 3                  | 3           | 3                |
| T REWINSWIT ERGONG            | 13              | ı                  | 3                  | 3           | 3                |
| NURSING CARE                  |                 |                    |                    |             |                  |
| TOTAL PERSONS                 | 81              | 14                 | 81                 | 26          | 40               |
| RCF-II                        | 80              | 0                  | 64                 | 24          | 35               |
| RCF-I                         | 1               | 14                 | 17                 | 2           | 5                |
| SNF-ICF                       | 0               | 0                  | 0                  | 0           | 0                |
| TOTAL PAYMENTS                | \$26,882        | \$2,884            | \$25,237           | \$8,549     | \$12,864         |
| RCF-II                        | \$26,676        | \$0                | \$21,785           | \$8,137     | \$11,834         |
| RCF-I                         | \$0             | \$0                | \$0                | \$0         | \$0              |
| SNF-ICF                       | \$206           | \$2,884            | \$3,452            | \$412       | \$1,030          |
|                               | <del>+-30</del> | <del>4</del> 2,001 | <del>\$0,.52</del> | <b>4.12</b> | <b>\$ .,500</b>  |
| QMB                           |                 |                    |                    |             |                  |
| PERSONS                       | 156             | 37                 | 133                | 141         | 108              |
|                               | . 50            | <u> </u>           | . 50               |             | .00              |
| SLMB                          |                 |                    |                    |             |                  |
| PERSONS                       | 299             | 73                 | 223                | 193         | 193              |
|                               |                 |                    |                    |             |                  |
| VENDOR                        |                 |                    |                    |             |                  |
| PERSONS                       | 457             | 74                 | 352                | 169         | 240              |
|                               |                 |                    |                    |             |                  |

|   | SE     | SE     | SW    | SW     | SW    |
|---|--------|--------|-------|--------|-------|
|   | WAYNE  | WRIGHT | BARRY | BARTON | BATES |
| *** FAMILY MO HEALTHNET NON-FFM             |        |        |       |        |       |
| APPLICATIONS RECEIVED                       | 24     | 28     | 61    | 20     |       |
| APPLICATIONS APPROVED                       | 14     | 13     | 39    | 8      | 13    |
| APPLICATIONS REJECTED                       | 4      | 6      | 11    | 2      |       |
| APPLICATIONS WITHDRAWN                      | 18     | 11     | 30    | 7      |       |
| APPLICATIONS PENDING                        | 24     | 39     | 70    | 20     | 34    |
| *** FAMILY MO HEALTHNET FFM                 |        |        |       |        |       |
|   | -      |        | 0     | 4      | 0     |
| APPLICATIONS RECEIVED                       | 3      | 3      | 2     | 4      |       |
| APPLICATIONS APPROVED APPLICATIONS REJECTED | 1      | 2      | 0     |        |       |
| APPLICATIONS WITHDRAWN                      | 2      | 2      | 1     | 0      |       |
| APPLICATIONS WITHDRAWN APPLICATIONS PENDING | 1<br>2 |        |       |        |       |
| AFFLICATIONS FENDING                        |        | 5      | 8     | 5      | 6     |
| MO HEALTHNET FOR KIDS                       |        |        |       |        |       |
| NON-CHIP POVERTY CHILDREN                   | 1,011  | 1,650  | 2,680 | 903    | 874   |
| CHIP NO COST CHILDREN                       | 8      | 4      | 10    | 6      | 2     |
| CHIP PREMIUM CHILDREN                       | 72     | 171    | 150   | 68     | 93    |
|   |        |        |       |        |       |
| MO HEALTHNET FOR FAMILIES                   |        |        |       |        |       |
| PARENTS/CARETAKERS                          | 300    | 497    | 660   | 213    | 250   |
| CHILDREN                                    | 540    | 916    | 1,329 | 403    | 463   |
| TRANSITIONAL MO HEALTHNET                   |        |        |       |        |       |
| PARENTS/CARETAKERS                          | 0      | 0      | 0     | 0      | 0     |
| CHILDREN                                    | 0      | 0      | 0     |        |       |
| CHILDREIN                                   | 0      | U      | 0     | 0      | 0     |
| TOTAL MHK/MHF/TMH                           |        |        |       |        |       |
| FAMILIES                                    | 876    | 1,388  | 2,099 | 688    | 736   |
| PARENTS/CARETAKERS                          | 300    | 497    | 660   | 213    | 250   |
| CHILDREN                                    | 1,631  | 2,741  | 4,169 | 1,380  | 1,432 |
|   |        |        |       |        |       |
| NEWBORNS                                    |        |        |       |        |       |
| CHILDREN                                    | 211    | 320    | 519   | 166    | 184   |
| MPW   |        |        |       |        |       |
| MO HEALTHNET FOR PREG WOMEN                 | 103    | 128    | 205   | 60     | 72    |
| EXTENDED WOMEN'S HEALTH                     | 86     | 140    |       |        |       |
| EXTENSES WOMENSTIERETT                      | 00     | 140    | 212   | 33     | 70    |
| UWHS  |        |        |       |        |       |
| PERSONS                                     | 119    | 193    | 237   | 79     | 106   |
|   |        |        |       |        |       |
| SHOW ME HEALTHY BABIES                      |        |        |       |        |       |
| PERSONS                                     | 0      | 0      | 16    | 0      | 0     |
| *** BCCT                                    |        |        |       |        |       |
| PERSONS                                     | 4      | 7      | 11    | 0      | 3     |
| PRESUMPTIVE ELIGIBILITY PERSONS             | 1      | 0      | 0     |        |       |
|   |        |        |       |        |       |
| *** PE FOR KIDS                             | 0      | 0      | 1     | 0      | 0     |
| *** MHCC                                    |        |        |       |        |       |
| APPLICATIONS RECEIVED                       | 0      | 7      | 0     | 0      | 1     |
| APPLICATIONS APPROVED                       | 0      | 6      | 0     | _      |       |
| APPLICATIONS REJECTED                       | 0      | 0      |       |        |       |
| APPLICATIONS PENDING                        | 0      | 0      |       |        |       |
| PERSONS                                     | 2      | 5      |       | 1      | 11    |
|   |        |        |       |        |       |
| *** REFUGEE                                 |        |        |       |        |       |
| APPLICATIONS RECEIVED                       | 0      | 0      | 0     | 0      |       |
| APPLICATIONS APPROVED                       | 0      | 0      | 0     | 0      | 0     |

|                               | 0.5         | 25           | 2111        | 014/          | CVA/        |
|-------------------------------|-------------|--------------|-------------|---------------|-------------|
|                               | SE<br>WAYNE | SE<br>WRIGHT | SW<br>BARRY | SW<br>BARTON  | SW<br>BATES |
| *** REFUGEE (CONTINUED)       | WATNE       | WRIGHT       | DARKI       | BARTON        | BATES       |
| APPLICATIONS REJECTED         | 0           | 0            | 0           | 0             | 0           |
| APPLICATIONS PENDING          | 0           | 0            | 0           | 0             | 0           |
| CASES                         | 0           | 0            | 0           | 0             | 0           |
| PERSONS                       | 0           | 0            | 0           | 0             | 0           |
| TOTAL PAYMENTS                | \$0         | \$0          | \$0         | \$0           | \$0         |
|                               | Ų,          | Ψ0           | 40          | 40            | 40          |
| *** SSI ONLY                  |             |              |             |               |             |
| PERSONS                       | 0           | 5            | 1           | 0             | 1           |
| *** SSI-SP                    |             |              |             |               |             |
| PERSONS                       | 1           | 1            | 0           | 0             | 0           |
| TOTAL PAYMENTS                | \$5         | \$14         | \$0         | \$0           | \$0         |
|                               |             |              |             |               |             |
| *** SP ONLY PERSONS           | 0           |              | 0           | 0             | 4           |
| TOTAL PAYMENTS                | 0<br>\$0    | 0<br>\$0     | 0<br>\$0    | 0<br>\$0      | 1<br>\$55   |
| TOTAL PATIVIENTS              | ΦΟ          | ΦΟ           | ΦΟ          | ΦΟ            | φοο         |
| *** MHABD                     |             |              |             |               |             |
| APPLICATIONS RECEIVED         | 39          | 43           | 107         | 29            | 53          |
| APPLICATIONS APPROVED         | 21          | 29           | 44          | 19            | 18          |
| APPLICATIONS REJECTED         | 17          | 38           | 47          | 11            | 22          |
| APPLICATIONS PENDING          | 44          | 55           | 115         | 33            | 60          |
| BLIND PENSION                 |             |              |             |               |             |
| PERSONS                       | 10          | 0            | 15          | 2             | 10          |
| PAYMENTS                      | 18          | 9<br>**C 553 | 15          | \$<br>\$2.404 | 12          |
| PAYMENTS                      | \$13,104    | \$6,552      | \$10,920    | \$2,184       | \$8,736     |
| SUPPLEMENTAL AID TO THE BLIND |             |              |             |               |             |
| PERSONS                       | 6           | 8            | 9           | 3             | 1           |
| PAYMENTS                      | \$4,255     | \$5,503      | \$5,113     | \$1,831       | \$728       |
| CDENDDOWN                     |             |              |             |               |             |
| SPENDDOWN PERSONS             | 405         | 404          | 400         | 4.4           |             |
| PERSONS                       | 125         | 101          | 132         | 44            | 63          |
| NON-SPENDDOWN                 |             |              |             |               |             |
| PERSONS                       | 880         | 1,003        | 1,202       | 403           | 508         |
| TICKET-TO-WORK                |             |              |             |               |             |
| NON-PREMIUM PERSONS           | 1           | 2            | 1           | 0             | 0           |
| PREMIUM PERSONS               | 2           | 1            | 2           | 1             | 2           |
| T KENIIONT EKSONS             | 2           |              | 2           |               |             |
| NURSING CARE                  |             |              |             |               |             |
| TOTAL PERSONS                 | 15          | 9            | 61          | 11            | 11          |
| RCF-II                        | 9           | 9            | 46          | 2             | 2           |
| RCF-I                         | 6           | 0            | 15          | 9             | 9           |
| SNF-ICF                       | 0           | 0            | 0           | 0             | 0           |
| TOTAL PAYMENTS                | \$3,922     | \$3,078      | \$18,685    | \$2,538       | \$2,538     |
| RCF-II                        | \$2,686     | \$3,078      | \$15,682    | \$684         | \$684       |
| RCF-I                         | \$0         | \$0          | \$0         | \$0           | \$0         |
| SNF-ICF                       | \$1,236     | \$0          | \$3,003     | \$1,854       | \$1,854     |
| QMB                           |             |              |             |               |             |
| PERSONS                       | 59          | 118          | 130         | 37            | 64          |
|                               |             |              |             |               |             |
| SLMB                          |             |              |             |               |             |
| PERSONS                       | 121         | 189          | 250         | 81            | 99          |
| VENDOR                        |             |              |             |               |             |
| VENDOR<br>PERSONS             | 145         | 185          | 194         | 109           | 136         |
| LINOUNU                       | 145         | 192          | 194         | 109           | 130         |

| APPLICATIONS APPROVED 11 32 16 51 2 APPLICATIONS RELECTED 2 2 20 6 8 48 3 3 APPLICATIONS RELECTED 3 4 71 30 130 5  ***FAMILY MO HEALTHNET FFM 3  |                                 | SW     | SW     | SW                                    | SW        | SW   |
|--|---------------------------------|--------|--------|---------------------------------------|-----------|------|
| APPLICATIONS RECEIVED 38 62 32 135 5 5 APPLICATIONS APPROVED 111 32 16 6 51 2 APPLICATIONS REJECTED 2 2 20 5 5 25 13 APPLICATIONS REJECTED 2 2 20 5 5 25 14 APPLICATIONS PENDING 34 71 30 130 130 5 APPLICATIONS PENDING 34 71 30 130 130 5 APPLICATIONS PENDING 34 71 30 130 130 5 APPLICATIONS PENDING 35 13 4 4 12 APPLICATIONS PENDING 35 13 4 4 12 APPLICATIONS PENDING 35 13 4 4 12 APPLICATIONS PENDING 3 5 13 4 4 12 APPLICATIONS PENDING 3 5 13 4 4 12 APPLICATIONS PENDING 3 5 13 4 4 1 4 4 1 4 1 4 1 4 1 4 1 4 1 4 1  |                                 | BENTON | CAMDEN | CEDAR                                 | CHRISTIAN | DADE |
| APPLICATIONS APPROVED  APPLICATIONS RELECTED  2 2 20 5 5 26 1  APPLICATIONS RELECTED  APPLICATIONS RELECTED  3 4 71 30 130 5  APPLICATIONS PENDING   | *** FAMILY MO HEALTHNET NON-FFM |        |        |                                       |           |      |
| APPLICATIONS REJECTED 2 2 20 5 25 11 APPLICATIONS WITHDRAWN 16 20 8 48 3 APPLICATIONS WITHDRAWN 16 20 8 48 3 APPLICATIONS PENDING 34 71 30 130 5  ***FAMILY MO HEALTHRET FFM A   | APPLICATIONS RECEIVED           | 36     | 62     | 32                                    | 135       | 9    |
| APPLICATIONS WITHDRAWN APPLICATIONS PENDING APPLICATIONS PENDING APPLICATIONS PENDING APPLICATIONS PENDING APPLICATIONS PERDING APPLICATIONS RECEIVED APPLICATIONS RECEIVED APPLICATIONS RECEIVED APPLICATIONS RECEIVED APPLICATIONS APPROVED APPL | APPLICATIONS APPROVED           | 11     | 32     | 16                                    | 51        | 2    |
| APPLICATIONS READING  34 71 30 130 5  ****FAMILY MO HEALTHRET FFM  | APPLICATIONS REJECTED           | 2      | 20     | 5                                     | 25        | 1    |
| ## FAMILY MO HEALTHNET FFM APPLICATIONS RECEIVED APPLICATIONS RECE | APPLICATIONS WITHDRAWN          | 16     | 20     | 8                                     | 48        | 3    |
| APPLICATIONS RECEIVED  APPLICATIONS PROPROVED  APPLICATIONS REJECTED  O  APPLICATIONS REJECTED  O  APPLICATIONS REJECTED  O  APPLICATIONS REJECTED  O  APPLICATIONS WITHDRAWN  A  2  3  9  1  APPLICATIONS WITHDRAWN  A  2  15  I  MO HEALTHNET FOR KIDS  NON-CHIP POVERTY CHILDREN  CHIP POVERTY CHILDREN  S  S  MOHEALTHNET FOR FAMILIES  CHIP PREMIUM CHILDREN  S  S  ARENIS CARETAKERS  329  G17  ARENIS CARETAKERS  329  G17  ARENIS CARETAKERS  329  G17  ARENIS CARETAKERS  O  O  O  O  O  C  CHILDREN  TOTAL MHKMHFTMH  FAMILIES  PARENTS CARETAKERS  329  G17  ARENIS CARETAKERS  ARENIS CARET | APPLICATIONS PENDING            | 34     | 71     | 30                                    | 130       | 9    |
| APPLICATIONS RECEIVED  APPLICATIONS PROPROVED  APPLICATIONS REJECTED  O  APPLICATIONS REJECTED  O  APPLICATIONS REJECTED  O  APPLICATIONS REJECTED  O  APPLICATIONS WITHDRAWN  A  2  3  9  1  APPLICATIONS WITHDRAWN  A  2  15  I  MO HEALTHNET FOR KIDS  NON-CHIP POVERTY CHILDREN  CHIP POVERTY CHILDREN  S  S  MOHEALTHNET FOR FAMILIES  CHIP PREMIUM CHILDREN  S  S  ARENIS CARETAKERS  329  G17  ARENIS CARETAKERS  329  G17  ARENIS CARETAKERS  329  G17  ARENIS CARETAKERS  O  O  O  O  O  C  CHILDREN  TOTAL MHKMHFTMH  FAMILIES  PARENTS CARETAKERS  329  G17  ARENIS CARETAKERS  ARENIS CARET |                                 |        |        |                                       |           |      |
| APPLICATIONS APPROVED APPLICATIONS REJECTED APPLICATIONS REJECTED APPLICATIONS WITHDRAWN APPLICATIONS WITHDRAWN APPLICATIONS WITHDRAWN APPLICATIONS WITHDRAWN APPLICATIONS PENDING  2 15 1 20 1 APPLICATIONS PENDING 2 15 1 20 1 APPLICATIONS PENDING APPLICATIONS PENDING 2 15 1 20 1 APPLICATIONS PENDING APPLICATIONS WITHDRAWN A 2 3 3 9 1 APPLICATIONS PENDING APPLICATIONS WITHDRAWN A 4 2 3 3 9 1 APPLICATIONS PENDING APPLICATIONS WITHDRAWN A 4 2 3 3 9 1 APPLICATIONS WITHDRAWN A 5 50 1 5 1 2 2 5 5 5 5 5 5 5 5 5 5 5 5 5 5 5   | *** FAMILY MO HEALTHNET FFM     |        |        |                                       |           |      |
| APPLICATIONS REJECTED 0 4 0 9 9 C APPLICATIONS WITHDRAWN 4 2 3 3 9 1 1   |                                 |        |        | 4                                     | 12        | 2    |
| APPLICATIONS WITHDRAWN APPLICATIONS PINDING 2 15 1 20 1 APPLICATIONS PENDING 2 15 1 20 1 APPLICATIONS PENDING 3 1 1 20 1 APPLICATIONS PENDING CHIP POVERTY CHILDREN 1.091 2.534 1.063 4.677 566 CHIP NO COST CHILDREN 5 13 8 18 46 CHIP PREMIURIO CHILDREN 83 228 67 524 52  MO HEALTHNET FOR FAMILIES PARENTS/CARETAKERS 329 617 246 1.093 140 CHILDREN 5 502 1.062 476 1.925 237  TRANSITIONAL MO HEALTHNET TOTAL MICHAELTHNET TOTAL MICHAELT |                                 |        |        |                                       |           | 1    |
| APPLICATIONS PENDING  2 15 1 20 11  APPLICATIONS PENDING  NO HEALTHNET FOR KIDS  NON-OHIP POVERTY CHILDREN  1.091 2.534 1.063 4.677 562  CHIP NO COST CHILDREN  5 13 8 16 4  4.67 562  CHIP NO COST CHILDREN  83 228 67 524 52  MO HEALTHNET FOR FAMILIES  MO HEALTHNET FOR FAMILIES  APPLICATIONS PENDING  1.091 2.534 1.063 4.677 562  62 10 28 67 524 52  MO HEALTHNET FOR FAMILIES  APARENTS/CARETAKERS  20 617 2.46 1.093 1.44  1.925 2.37  TRANSITIONAL MO HEALTHNET  APARENTS/CARETAKERS  0 0 0 0 0 0 0 0  TOTAL MHK/MHF/TMH  FAMILIES  PARENTS/CARETAKERS  0 0 0 0 0 0 0 0  TOTAL MHK/MHF/TMH  FAMILIES  947 2.090 807 3.751 434  PARENTS/CARETAKERS  1.741 3.837 1.614 7.144 856  NEWBORNS  CHILDREN  1.741 3.837 1.614 7.144 856  NEWBORNS  CHILDREN  202 457 137 912 72  MPW  MDW  MD HEALTHNET FOR PREG WOMEN 62 152 88 337 32  EXTENDED WOMEN'S HEALTH  78 133 77 437 36  EXTENDED WOMEN'S HEALTH  78 133 77 437 36  SHOW ME HEALTHY BABIES  PERSONS  111 257 96 504 38  SHOW ME HEALTHY BABIES  PERSONS  0 1 1 0 0 0 0  1 1 0 0 0 0  1 1 0 0 0 0   |                                 | 0      |        |                                       |           | 0    |
| MO HEALTHNET FOR KIDS  |                                 | •      |        |                                       |           | 1    |
| NON-CHIP POVERTY CHILDREN 1,091 2,534 1,063 4,677 563 CHIP NO COST CHILDREN 5 13 8 18 4 CHIP PREMIUM CHILDREN 83 228 67 524 52  MO HEALTHNET FOR FAMILIES PARENTS/CARETAKERS 329 617 246 1,093 140 CHILDREN 562 1,062 476 1,925 237  TRANSITIONAL MO HEALTHNET TRANSITIONAL MO HEALTHNET TRANSITIONAL MO HEALTHNET TOTAL MINIMFITMH FAMILIES 947 2,060 807 3,751 434 CHILDREN 1,741 3,837 1,614 7,144 856 CHILDREN 1,741 3,837 1,614 7,144 856  NEWBORNS CHILDREN 202 457 187 912 72  MPW 1 1 1 1 257 96 333 32 32  SHOW ME HEALTH DE PERSONS 111 257 96 50 504 358  SHOW ME HEALTHY BABIES PERSONS 111 257 96 50 504 358  SHOW ME HEALTHY BABIES 1 0 0 0 0 0 0 0 0 0 0 0 0 0 0 0 0 0 0  | APPLICATIONS PENDING            | 2      | 15     | 1                                     | 20        | 1    |
| NON-CHIP POVERTY CHILDREN 1,091 2,534 1,063 4,677 563 CHIP NO COST CHILDREN 5 13 8 18 4 CHIP PREMIUM CHILDREN 83 228 67 524 52  MO HEALTHNET FOR FAMILIES PARENTS/CARETAKERS 329 617 246 1,093 140 CHILDREN 562 1,062 476 1,925 237  TRANSITIONAL MO HEALTHNET TRANSITIONAL MO HEALTHNET TRANSITIONAL MO HEALTHNET TOTAL MINIMFITMH FAMILIES 947 2,060 807 3,751 434 CHILDREN 1,741 3,837 1,614 7,144 856 CHILDREN 1,741 3,837 1,614 7,144 856  NEWBORNS CHILDREN 202 457 187 912 72  MPW 1 1 1 1 257 96 333 32 32  SHOW ME HEALTH DE PERSONS 111 257 96 50 504 358  SHOW ME HEALTHY BABIES PERSONS 111 257 96 50 504 358  SHOW ME HEALTHY BABIES 1 0 0 0 0 0 0 0 0 0 0 0 0 0 0 0 0 0 0  | MO HEALTHNET FOR KIDS           |        |        |                                       |           |      |
| CHIP NO COST CHILDREN  |                                 | 1 001  | 2 534  | 1 063                                 | 1 677     | 563  |
| CHIP PREMIUM CHILDREN 83 228 67 524 52  MO HEALTHNET FOR FAMILIES  PARENTS/CARETAKERS 329 617 246 1,933 144  CHILDREN 562 1,062 476 1,925 237  TRANSITIONAL MO HEALTHNET   |                                 |        |        | · · · · · · · · · · · · · · · · · · · | •         |      |
| MO HEALTHNET FOR FAMILIES PARENTS/CARETAKERS 329 617 246 1,995 237  TRANSITIONAL MO HEALTHNET PARENTS/CARETAKERS 0 0 0 0 0 0 0 0 CITOTAL MHK/MHF/TMH PARENTS/CARETAKERS 0 0 0 0 0 0 0 0 0 CITOTAL MHK/MHF/TMH PARENTS/CARETAKERS 329 617 246 1,993 140 PARENTS/CARETAKERS 329 617 246 PARENTS/CARETAKERS 329 617 246 PARENTS/CARETAKERS 329 617 246 PARENTS/CARETAKERS 329 61 |                                 |        |        |                                       |           |      |
| PARENTS/CARETAKERS 329 617 246 1,093 140 CHILDREN 562 1,062 476 1,925 237  TRANSITIONAL MO HEALTHNET   | CHIP PREIMIOIM CHILDREIN        | 83     | 228    | 67                                    | 524       | 52   |
| PARENTS/CARETAKERS 329 617 246 1,093 140 CHILDREN 562 1,062 476 1,925 237  TRANSITIONAL MO HEALTHNET   | MO HEALTHNET FOR FAMILIES       |        |        |                                       |           |      |
| CHILDREN   | PARENTS/CARETAKERS              | 329    | 617    | 246                                   | 1.093     | 140  |
| TRANSITIONAL MO HEALTHNET  PARENTS/CARETAKERS  0 0 0 0 0 0 0 0 0 0 0 0 0 0 0 0 0 0 0   |                                 |        |        |                                       |           | 237  |
| PARENTS/CARETAKERS 0 0 0 0 0 0 0 0 0 0 0 0 0 0 0 0 0 0 0   |                                 |        | ,      |                                       | ·         |      |
| CHILDREN 0 0 0 0 0 0 0 0 0 0 0 0 0 0 0 0 0 0 0   | TRANSITIONAL MO HEALTHNET       |        |        |                                       |           |      |
| TOTAL MHK/MHF/TMH FAMILIES  947 2,060 807 3,751 434 PARENTS/CARETAKERS 329 617 246 1,093 140 CHILDREN 1,741 3,837 1,614 7,144 856  NEWBORNS CHILDREN 202 457 187 912 72  MPW MO HEALTHNET FOR PREG WOMEN 62 EXTENDED WOMEN'S HEALTH 78 193 77 437 36  UWHS UWHS PERSONS 111 257 96 504 33 SHOW ME HEALTHY BABIES PERSONS 6 17 22 16 17 22 16 11 257 26 17 26 17 27 27 28 28 28 29 29 20 20 20 20 20 20 20 20 20 20 20 20 20  | PARENTS/CARETAKERS              | 0      | 0      | 0                                     | 0         | 0    |
| FAMILIES 947 2,060 807 3,751 434 PARENTS/CARETAKERS 329 617 246 1,093 14C CHILDREN 1,741 3,837 1,614 7,144 856  NEWBORNS   | CHILDREN                        | 0      | 0      | 0                                     | 0         | 0    |
| FAMILIES 947 2,060 807 3,751 434 PARENTS/CARETAKERS 329 617 246 1,093 14C CHILDREN 1,741 3,837 1,614 7,144 856  NEWBORNS   |                                 |        |        |                                       |           |      |
| PARENTS/CARETAKERS 329 617 246 1,093 1440 CHILDREN 1,741 3,837 1,814 7,144 856  NEWBORNS CHILDREN 202 457 187 912 72  MPW MO HEALTHNET FOR PREG WOMEN 62 152 98 337 32 EXTENDED WOMEN'S HEALTH 78 193 77 437 36  SHOW ME HEALTHY BABIES PERSONS 111 257 96 504 33  SHOW ME HEALTHY BABIES PERSONS 0 3 0 111 0 0 11 0 0 11  "" BCCT PERSONS 6 177 2 166 17  17 2 16 17 1 0 0 0 1 1 1 0 0 0 1 1 1 0 0 0 0 0  |                                 |        |        |                                       |           |      |
| CHILDREN   |                                 |        |        |                                       |           |      |
| NEWBORNS CHILDREN 202 457 187 912 72 MPW MO HEALTHIT FOR PREG WOMEN 62 152 98 337 32 EXTENDED WOMEN'S HEALTH 78 193 77 437 36  UWHS PERSONS 111 257 96 504 39 SHOW ME HEALTHY BABIES PERSONS 0 3 0 11 0 11 0 11 0 11 0 11 11 0 11 11 11  |                                 |        |        |                                       |           |      |
| CHILDREN 202 457 187 912 72  MPW   | CHILDREN                        | 1,741  | 3,837  | 1,614                                 | 7,144     | 856  |
| CHILDREN 202 457 187 912 72  MPW   | NEWBORNS                        |        |        |                                       |           |      |
| MPW  MO HEALTHNET FOR PREG WOMEN 62 152 98 337 32 EXTENDED WOMEN'S HEALTH 78 193 77 437 36  UWHS  PERSONS 1111 257 96 504 39  SHOW ME HEALTHY BABIES  PERSONS 0 3 0 111 0  **** BCCT  PERSONS 6 17 2 16 1  PRESUMPTIVE ELIGIBILITY PERSONS 0 1 0 0 0 0 0 0 0 0 0 0 0 0 0 0 0 0 0   |                                 | 202    | 457    | 187                                   | 912       | 72   |
| MO HEALTHNET FOR PREG WOMEN 62 152 98 337 32 EXTENDED WOMEN'S HEALTH 78 193 77 437 36  | OTHEBICEIV                      | 202    | 701    | 107                                   | 312       | 12   |
| EXTENDED WOMEN'S HEALTH 78 193 77 437 36  UWHS  PERSONS 1111 257 96 504 38  SHOW ME HEALTHY BABIES  PERSONS 0 3 0 111 0  **** BCCT   | MPW                             |        |        |                                       |           |      |
| UWHS PERSONS 1111 257 96 504 38 SHOW ME HEALTHY BABIES PERSONS 0 3 0 111 0  *** BCCT PERSONS 6 17 2 16 1  PRESUMPTIVE ELIGIBILITY PERSONS 0 1 0 0 0 1  *** PEFOR KIDS 1 0 0 0 0 0 0 0  **** PHICATIONS RECEIVED 0 1 0 0 0 0 0 0 0 0 0 0 0 0 0 0 0 0 0  | MO HEALTHNET FOR PREG WOMEN     | 62     | 152    | 98                                    | 337       | 32   |
| PERSONS  | EXTENDED WOMEN'S HEALTH         | 78     | 193    | 77                                    | 437       | 36   |
| PERSONS  |                                 |        |        |                                       |           |      |
| SHOW ME HEALTHY BABIES   |                                 |        |        |                                       |           |      |
| PERSONS 0 3 0 11 0 0 1 1 0 0 1 1 0 0 0 1 1 0 0 0 1 1 0   | PERSONS                         | 111    | 257    | 96                                    | 504       | 39   |
| PERSONS 0 3 0 11 0 0 1 1 0 0 1 1 0 0 0 1 1 0 0 0 1 1 0   | CHOW ME HEALTHY DADIES          |        |        |                                       |           |      |
| *** BCCT PERSONS 6 17 2 16 1 PRESUMPTIVE ELIGIBILITY PERSONS 0 1 0 0 0 0  **** PE FOR KIDS 1 0 0 0 0 0  **** MHCC APPLICATIONS RECEIVED APPLICATIONS REJECTED APPLICATIONS REJECTED APPLICATIONS PENDING ORDER OF THE PROPERTY |                                 | 0      | 2      | 0                                     | 11        | 0    |
| PERSONS         6         17         2         16         1           PRESUMPTIVE ELIGIBILITY PERSONS         0         1         0         0         0         1           **** PE FOR KIDS         1         0         0         0         0         0         0           **** MHCC         1         0 <td>FERSONS</td> <td>0</td> <td>3</td> <td>0</td> <td>- 11</td> <td>0</td>  | FERSONS                         | 0      | 3      | 0                                     | - 11      | 0    |
| PRESUMPTIVE ELIGIBILITY PERSONS 0 1 0 0 0 1  **** PE FOR KIDS 1 0 0 0 0 0 0 0 0 0 0 0 0 0 0 0 0 0 0  | *** BCCT                        |        |        |                                       |           |      |
| PRESUMPTIVE ELIGIBILITY PERSONS 0 1 0 0 0 1  **** PE FOR KIDS 1 0 0 0 0 0 0 0 0 0 0 0 0 0 0 0 0 0 0  | PERSONS                         | 6      | 17     | 2                                     | 16        | 1    |
| *** MHCC  APPLICATIONS RECEIVED  O  APPLICATIONS APPROVED  APPLICATIONS REJECTED  O  APPLICATIONS PENDING  O  APPLICATIONS PENDING  PERSONS  APPLICATIONS PENDING  O  O  O  O  O  O  O  O  O  O  O  O  O   | PRESUMPTIVE ELIGIBILITY PERSONS | 0      | 1      |                                       | 0         | 1    |
| *** MHCC  APPLICATIONS RECEIVED  O  APPLICATIONS APPROVED  APPLICATIONS REJECTED  O  APPLICATIONS PENDING  O  APPLICATIONS PENDING  PERSONS  APPLICATIONS PENDING  O  O  O  O  O  O  O  O  O  O  O  O  O   |                                 |        |        |                                       |           |      |
| APPLICATIONS RECEIVED 0 1 0 0 0 0 0 0 0 0 0 0 0 0 0 0 0 0 0  | *** PE FOR KIDS                 | 1      | 0      | 0                                     | 0         | 0    |
| APPLICATIONS RECEIVED 0 1 0 0 0 0 0 0 0 0 0 0 0 0 0 0 0 0 0  | *** MHCC                        |        |        |                                       |           |      |
| APPLICATIONS APPROVED 0 1 0 0 0 0 0 0 0 0 0 0 0 0 0 0 0 0 0  |                                 | 0      | 1      | 0                                     | 0         | 0    |
| APPLICATIONS REJECTED 0 0 0 0 0 0 0 0 0 0 0 0 0 0 0 0 0 0 0  | L                               |        |        |                                       |           | _    |
| APPLICATIONS PENDING         0   |                                 |        |        |                                       | _         | _    |
| PERSONS  | L                               |        |        |                                       |           | _    |
| *** <b>REFUGEE</b> APPLICATIONS RECEIVED  0 0 0 0 0 0 0 0  | -                               |        |        |                                       | _         |      |
| APPLICATIONS RECEIVED 0 0 0 0  | . 2                             | 4      | 0      | 0                                     | 9         | 0    |
| APPLICATIONS RECEIVED 0 0 0 0  | *** REFUGEE                     |        |        |                                       |           |      |
|  |                                 | n      | n      | n                                     | n         | 0    |
|  |                                 |        |        |                                       |           |      |

|   | SW       | SW        | SW      | SW                 | SW      |
|---|----------|-----------|---------|--------------------|---------|
|   | BENTON   | CAMDEN    | CEDAR   | CHRISTIAN          | DADE    |
| *** REFUGEE (CONTINUED)                     | BEITTON  | ONIVIDEIV | OLD/III | OT IT (IO T I) (IV | DNDL    |
| APPLICATIONS REJECTED                       | 0        | 0         | 0       | 0                  | 0       |
| APPLICATIONS PENDING                        | 0        | 0         | 0       | 0                  | 0       |
| CASES                                       | 0        | 0         | 0       | 0                  | 0       |
| PERSONS                                     | 0        | 0         | 0       | 0                  | 0       |
| TOTAL PAYMENTS                              | \$0      | \$0       | \$0     | \$0                | \$0     |
| TO THE TATIVILITY                           | ΨΟ       | ΨΟ        | ΨΟ      | ΨΟ                 | ΨΟ      |
| *** SSI ONLY                                |          |           |         |                    |         |
| PERSONS                                     | 0        | 1         | 2       | 1                  | 0       |
|   | Ü        |           | -       |                    | · ·     |
| *** SSI-SP                                  |          |           |         |                    |         |
| PERSONS                                     | 0        | 0         | 0       | 0                  | 0       |
| TOTAL PAYMENTS                              | \$0      | \$0       | \$0     | \$0                | \$0     |
| TOTALLATMENTO                               | ΨΟ       | ΨΟ        | ΨΟ      | ΨΟ                 | ΨΟ      |
| *** SP ONLY                                 |          |           |         |                    |         |
| PERSONS                                     | 0        | 0         | 0       | 0                  | 0       |
| TOTAL PAYMENTS                              | \$0      | \$0       | \$0     | \$0                | \$0     |
|   | φυ       | φυ        | φυ      | φυ                 | φυ      |
| *** MHABD                                   |          |           |         |                    |         |
| APPLICATIONS RECEIVED                       | 86       | 80        | 41      | 124                | 20      |
| APPLICATIONS APPROVED                       | 27       | 28        | 15      | 65                 | 5       |
| APPLICATIONS REJECTED                       | 50       | 34        | 23      | 89                 | 7       |
| APPLICATIONS REJECTED  APPLICATIONS PENDING | 90       | 84        | 49      | 139                | 24      |
| APPLICATIONS PENDING                        | 90       | 84        | 49      | 139                | 24      |
| BLIND PENSION                               |          |           |         |                    |         |
| PERSONS                                     | 16       | 11        | 7       | 22                 | 2       |
| PAYMENTS                                    | 16       | 11        |         | 23                 | \$0.404 |
| PATMENTS                                    | \$11,648 | \$7,998   | \$5,096 | \$16,744           | \$2,184 |
| SUPPLEMENTAL AID TO THE BLIND               |          |           |         |                    |         |
| PERSONS                                     | Е        | 2         | 2       |                    | 4       |
| PAYMENTS                                    | 5        | 2         | 3       | 5                  | T 44 0  |
| PATMENTS                                    | \$3,466  | \$1,168   | \$1,578 | \$3,074            | \$412   |
| CDENDDOWN                                   |          |           |         |                    |         |
| SPENDDOWN                                   | 0.4      | 105       | 00      | 1.10               | 20      |
| PERSONS                                     | 84       | 135       | 66      | 148                | 20      |
| NON CRENDROWN                               |          |           |         |                    |         |
| NON-SPENDDOWN                               | 750      | 00.4      | 504     | 4.000              | 000     |
| PERSONS                                     | 756      | 984       | 581     | 1,290              | 238     |
| TICKET TO WORK                              |          |           |         |                    |         |
| TICKET-TO-WORK                              | 4        |           | 0       |                    |         |
| NON-PREMIUM PERSONS                         | 1        | 2         | 0       | 0                  | 0       |
| PREMIUM PERSONS                             | 2        | 6         | 4       | 5                  | 1       |
|   |          |           |         |                    |         |
| NURSING CARE                                |          | _         |         |                    |         |
| TOTAL PERSONS                               | 38       | 9         | 36      | 220                | 0       |
| RCF-II                                      | 31       | 4         | 1       | 192                | 0       |
| RCF-I                                       | 7        | 5         | 35      | 24                 | 0       |
| SNF-ICF                                     | 0        | 0         | 0       | 4                  | 0       |
| TOTAL PAYMENTS                              | \$11,732 | \$2,364   | \$7,502 | \$70,858           | \$0     |
| RCF-II                                      | \$10,290 | \$1,334   | \$292   | \$64,259           | \$0     |
| RCF-I                                       | \$0      | \$0       | \$0     | \$1,655            | \$0     |
| SNF-ICF                                     | \$1,442  | \$1,030   | \$7,210 | \$4,944            | \$0     |
|   |          |           |         |                    |         |
| QMB   |          |           |         |                    |         |
| PERSONS                                     | 109      | 114       | 60      | 150                | 40      |
|   |          |           |         |                    |         |
| SLMB  |          |           |         |                    |         |
| PERSONS                                     | 159      | 202       | 125     | 347                | 60      |
|   |          |           |         |                    |         |
| VENDOR                                      |          |           |         |                    |         |
| PERSONS                                     | 168      | 161       | 115     | 210                | 50      |

|                                 | SW     | SW      | SW       | SW       | SW   |
|---------------------------------|--------|---------|----------|----------|--|
|                                 | DALLAS | DOUGLAS | GREENE   | HENRY    | HICKORY  |
| *** FAMILY MO HEALTHNET NON-FFM |        |         |          |          |  |
| APPLICATIONS RECEIVED           | 24     | 29      | 525      | 39       | 12   |
| APPLICATIONS APPROVED           | 12     | 9       | 204      | 20       | 2  |
| APPLICATIONS REJECTED           | 4      | 3       | 93       | 4        | 0  |
| APPLICATIONS WITHDRAWN          | 4      | 9       | 178      | 14       | 6  |
| APPLICATIONS PENDING            | 31     | 35      | 488      | 53       | 17   |
| *** FAMILY MO HEALTHNET FFM     |        |         |          |          |  |
| APPLICATIONS RECEIVED           | 0      | 2       | 69       | 4        | 1  |
| APPLICATIONS APPROVED           | 0      | 0       | 22       | 2        | ·  |
| APPLICATIONS REJECTED           | 0      | 3       | 22       | 2        |  |
| APPLICATIONS WITHDRAWN          | 0      | 4       | 40       |          |  |
| APPLICATIONS PENDING            | 4      | 7       | 87       | 8        |  |
|                                 |        |         | <u> </u> |          | _  |
| MO HEALTHNET FOR KIDS           |        |         |          |          |  |
| NON-CHIP POVERTY CHILDREN       | 1,029  | 1,090   | 15,313   | 1,389    | 528  |
| CHIP NO COST CHILDREN           | 5      | 6       | 57       | 9        | 9  |
| CHIP PREMIUM CHILDREN           | 136    | 101     | 1,184    | 115      | 42   |
|                                 |        |         |          |          |  |
| MO HEALTHNET FOR FAMILIES       |        |         |          |          |  |
| PARENTS/CARETAKERS              | 336    | 274     | 4,440    | 372      | 164  |
| CHILDREN                        | 564    | 485     | 7,931    | 691      | 265  |
| TRANSITIONAL MO HEALTHNET       |        |         |          |          |  |
| PARENTS/CARETAKERS              | 0      | 0       | 0        | 0        | 0  |
| CHILDREN                        | 0      | 0       | 0        |          |  |
|                                 |        |         | <u> </u> |          |  |
| TOTAL MHK/MHF/TMH               |        |         |          |          |  |
| FAMILIES                        | 913    | 854     | 13,141   | 1,166    | 458  |
| PARENTS/CARETAKERS              | 336    | 274     | 4,440    | 372      | 164  |
| CHILDREN                        | 1,734  | 1,682   | 24,485   | 2,204    | 844  |
| NEWBORNS                        |        |         |          |          |  |
| NEWBORNS<br>CHILDREN            | 245    | 407     | 2.004    | 204      | 00   |
| CHILDREN                        | 215    | 187     | 3,664    | 294      | 96   |
| MPW                             |        |         |          |          |  |
| MO HEALTHNET FOR PREG WOMEN     | 77     | 97      | 1.470    | 92       | 35   |
| EXTENDED WOMEN'S HEALTH         | 89     | 87      | 1,684    |          |  |
|                                 |        |         |          |          |  |
| UWHS                            |        |         |          |          |  |
| PERSONS                         | 103    | 126     | 2,083    | 174      | 58   |
| SHOW ME HEALTHY BABIES          |        |         |          |          |  |
| PERSONS                         | 0      | 0       | 31       | 0        | 0  |
|                                 |        | Ü       | 01       | 9        | , and the second |
| *** BCCT                        |        |         |          |          |  |
| PERSONS                         | 4      | 5       | 221      | 2        | 0  |
| PRESUMPTIVE ELIGIBILITY PERSONS | 0      | 0       | 2        | 0        | 0  |
|                                 |        |         |          |          |  |
| *** PE FOR KIDS                 | 1      | 0       | 30       | 1        | 1  |
| *** MHCC                        |        |         |          |          |  |
| APPLICATIONS RECEIVED           | 0      | 0       | 6        | 0        | 0  |
| APPLICATIONS APPROVED           | 0      | 0       | 6        |          |  |
| APPLICATIONS REJECTED           | 0      | 0       | 0        |          | 0  |
| APPLICATIONS PENDING            | 0      | 0       | 0        |          | _  |
| PERSONS                         | 0      | 0       | 55       |          |  |
|                                 |        | Ŭ       |          | <u> </u> | Ţ.   |
| *** REFUGEE                     |        |         |          |          |  |
| APPLICATIONS RECEIVED           | 0      | 0       | 3        | 0        |  |
| APPLICATIONS APPROVED           | 0      | 0       | 3        | 0        | 0  |

|                               | SW<br>DALLAS | SW<br>DOUGLAS | SW<br>GREENE | SW<br>HENRY | SW<br>HICKORY |
|-------------------------------|--------------|---------------|--------------|-------------|---------------|
| *** REFUGEE (CONTINUED)       |              |               | -            |             |               |
| APPLICATIONS REJECTED         | 0            | 0             | 0            | 0           | 0             |
| APPLICATIONS PENDING          | 0            | 0             | 0            | 0           | 0             |
| CASES                         | 0            | 0             | 16           | 0           | 0             |
| PERSONS                       | 0            | 0             | 17           | 0           | 0             |
| TOTAL PAYMENTS                | \$0          | \$0           | \$2,138      | \$0         | \$0           |
| *** SSI ONLY                  |              |               |              |             |               |
| PERSONS                       | 1            | 0             | 11           | 0           | 0             |
| *** SSI-SP                    |              |               |              |             |               |
| PERSONS                       | 0            | 1             | 6            | 0           | 0             |
| TOTAL PAYMENTS                | \$0          | \$60          | \$626        | \$0         | \$0           |
| *** SP ONLY                   |              |               |              |             |               |
| PERSONS                       | 0            | 0             | 0            | 0           | 0             |
| TOTAL PAYMENTS                | \$0          | \$0           | \$0          | \$0         | \$0           |
| *** MHABD                     |              |               |              |             |               |
| APPLICATIONS RECEIVED         | 44           | 41            | 718          | 84          | 28            |
| APPLICATIONS APPROVED         | 24           | 16            | 313          | 33          | 10            |
| APPLICATIONS REJECTED         | 28           | 18            | 380          | 47          | 26            |
| APPLICATIONS PENDING          | 45           | 47            | 794          | 94          | 31            |
| BLIND PENSION                 |              |               |              |             |               |
| PERSONS                       | 5            | 4             | 122          | 17          | 4             |
| PAYMENTS                      | \$3,640      | \$2,912       | \$88,786     | \$12,376    | \$2,912       |
| SUPPLEMENTAL AID TO THE BLIND |              |               |              |             |               |
| PERSONS                       | 3            | 1             | 57           | 5           | 3             |
| PAYMENTS                      | \$1,983      | \$728         | \$34,875     | \$3,097     | \$1,691       |
| SPENDDOWN                     |              |               |              |             |               |
| PERSONS                       | 64           | 71            | 810          | 93          | 44            |
| NON-SPENDDOWN                 |              |               |              |             |               |
| PERSONS                       | 680          | 602           | 8,041        | 918         | 348           |
| TICKET-TO-WORK                |              |               |              |             |               |
| NON-PREMIUM PERSONS           | 0            | 2             | 7            | 1           | 0             |
| PREMIUM PERSONS               | 2            | 2             | 62           | 8           | 0             |
| NURSING CARE                  |              |               |              |             |               |
| TOTAL PERSONS                 | 27           | 14            | 249          | 48          | 1             |
| RCF-II                        | 1            | 14            | 224          | 39          | 1             |
| RCF-I                         | 26           | 0             | 23           | 9           | 0             |
| SNF-ICF                       | 0            | 0             | 2            | 0           | 0             |
| TOTAL PAYMENTS                | \$5,598      | \$4,788       | \$80,582     | \$14,420    | \$342         |
| RCF-II                        | \$342        | \$4,788       | \$75,366     | \$12,566    | \$342         |
| RCF-I                         | \$0          | \$0           | \$684        | \$0         | \$0           |
| SNF-ICF                       | \$5,256      | \$0           | \$4,532      | \$1,854     | \$0           |
| QMB                           |              |               |              |             |               |
| PERSONS                       | 92           | 69            | 818          | 72          | 46            |
| SLMB                          |              |               |              |             |               |
| PERSONS                       | 155          | 126           | 1,233        | 170         | 83            |
| VENDOR                        |              |               |              |             |               |
| PERSONS                       | 151          | 79            | 1,595        | 173         | 71            |
| 1 1100110                     | 131          | 79            | 1,595        | 1/3         | / 1           |

|  | SW<br>JASPER | SW<br>LACLEDE | SW<br>LAWRENCE | SW<br>MCDONALD | SW<br>MILLER |
|--|--------------|---------------|----------------|----------------|--------------|
| *** FAMILY MO HEALTHNET NON-FFM              | JASI LIX     | LACLEDE       | LAWILINGE      | WODOWALD       | WILLER       |
| APPLICATIONS RECEIVED                        | 252          | 68            | 88             | 63             | 35           |
| APPLICATIONS APPROVED                        | 114          | 32            | 37             | 20             | 16           |
| APPLICATIONS REJECTED                        | 46           | 8             | 18             | 14             | 10           |
| APPLICATIONS WITHDRAWN                       | 89           | 24            | 22             | 21             | 14           |
| APPLICATIONS PENDING                         | 254          | 76            | 83             | 70             | 45           |
|  |              |               |                |                |              |
| *** FAMILY MO HEALTHNET FFM                  |              |               |                |                |              |
| APPLICATIONS RECEIVED                        | 18           | 3             | 10             | 1              | 6            |
| APPLICATIONS APPROVED                        | 7            | 2             | 0              | 0              | 0            |
| APPLICATIONS REJECTED                        | 9            | 2             | 2              | 1              | 1            |
| APPLICATIONS WITHDRAWN                       | 14           | 1             | 4              | 0              | 3            |
| APPLICATIONS PENDING                         | 20           | 7             | 13             | 3              | 4            |
| MO HEALTHNET FOR KIDS                        |              |               |                |                |              |
| NON-CHIP POVERTY CHILDREN                    | 8,477        | 2,689         | 2,821          | 2,128          | 1,717        |
| CHIP NO COST CHILDREN                        | 20           | 14            | 16             |                | 10           |
| CHIP PREMIUM CHILDREN                        | 472          | 256           | 196            | 105            | 161          |
| OTHER TREMINION OF HEBREIN                   | 472          | 230           | 190            | 103            | 101          |
| MO HEALTHNET FOR FAMILIES                    |              | _             |                |                |              |
| PARENTS/CARETAKERS                           | 2,128        | 738           | 726            | 452            | 463          |
| CHILDREN                                     | 4,463        | 1,337         | 1,417          | 1,032          | 837          |
| TRANSITIONAL MO HEALTHNET                    |              |               |                |                |              |
| PARENTS/CARETAKERS                           | 0            | 0             | 0              | 0              | 0            |
| CHILDREN                                     |              |               | 0              |                | 0            |
| CHILDREIN                                    | 0            | 0             | 0              | 0              | 0            |
| TOTAL MHK/MHF/TMH                            |              |               |                |                |              |
| FAMILIES                                     | 7,022        | 2,234         | 2,236          | 1,560          | 1,469        |
| PARENTS/CARETAKERS                           | 2,128        | 738           | 726            | 452            | 463          |
| CHILDREN                                     | 13,432       | 4,296         | 4,450          | 3,269          | 2,725        |
| NEWDODNE                                     |              |               |                |                |              |
| NEWBORNS                                     | 4.040        | 050           | 504            | 205            | 204          |
| CHILDREN                                     | 1,946        | 656           | 584            | 385            | 361          |
| MPW  |              |               |                |                |              |
| MO HEALTHNET FOR PREG WOMEN                  | 716          | 239           | 228            | 163            | 126          |
| EXTENDED WOMEN'S HEALTH                      | 763          | 290           | 272            | 144            | 162          |
| UWHS   |              |               |                |                |              |
| PERSONS                                      | 922          | 264           | 241            | 126            | 182          |
| FERGONS                                      | 922          | 204           | 241            | 120            | 102          |
| SHOW ME HEALTHY BABIES                       |              |               |                |                |              |
| PERSONS                                      | 81           | 2             | 10             | 15             | 0            |
| *** BCCT                                     |              |               |                |                |              |
| PERSONS                                      | 41           | 8             | 8              | 5              | 7            |
| PRESUMPTIVE ELIGIBILITY PERSONS              | 0            | 1             | 0              |                | 0            |
| *** PE FOR KIDS                              | 47           |               | •              | 4              |              |
| PE FOR KIDS                                  | 17           | 5             | 3              | 4              | 2            |
| *** MHCC                                     |              |               |                |                |              |
| APPLICATIONS RECEIVED                        | 0            | 0             | 2              |                | 1            |
| APPLICATIONS APPROVED                        | 0            | 0             | 2              | 0              | 1            |
| APPLICATIONS REJECTED                        | 0            | 0             | 0              | 0              | 0            |
| APPLICATIONS PENDING                         | 0            | 0             | 0              | 0              | 0            |
| PERSONS                                      | 15           | 4             | 31             | 3              | 4            |
| *** REFUGEE                                  |              |               |                |                |              |
| APPLICATIONS RECEIVED                        |              |               | ^              |                | 0            |
| APPLICATIONS RECEIVED  APPLICATIONS APPROVED | 0            | 0             | 0              |                | 0            |
| AFFRUVED                                     | 0            | 0             | 0              | 0              | 0            |

|                               | SW       | SW       | SW             | SW       | SW      |
|-------------------------------|----------|----------|----------------|----------|---------|
|                               | JASPER   | LACLEDE  | LAWRENCE       | MCDONALD | MILLER  |
| *** REFUGEE (CONTINUED)       |          |          |                |          |         |
| APPLICATIONS REJECTED         | 0        | 0        | 0              | 0        | 0       |
| APPLICATIONS PENDING          | 0        | 0        | 0              | 0        | 0       |
| CASES                         | 0        | 0        | 0              | 3        | 0       |
| PERSONS                       | 0        | 0        | 0              | 4        | 0       |
| TOTAL PAYMENTS                | \$0      | \$0      | \$0            | \$506    | \$0     |
|                               |          |          |                |          |         |
| *** SSI ONLY                  |          |          |                |          |         |
| PERSONS                       | 0        | 0        | 0              | 0        | 1       |
|                               |          |          |                |          |         |
| *** SSI-SP                    |          |          |                |          |         |
| PERSONS                       | 0        | 0        | 0              | 0        | 1       |
| TOTAL PAYMENTS                | \$0      | \$0      | \$0            | \$0      | \$437   |
|                               |          |          |                |          |         |
| *** SP ONLY                   |          |          |                |          |         |
| PERSONS                       | 0        | 0        | 0              | 0        | 0       |
| TOTAL PAYMENTS                | \$0      | \$0      | \$0            | \$0      | \$0     |
|                               |          |          |                |          |         |
| *** MHABD                     |          |          |                |          |         |
| APPLICATIONS RECEIVED         | 438      | 126      | 121            | 64       | 70      |
| APPLICATIONS APPROVED         | 139      | 54       | 53             | 29       | 33      |
| APPLICATIONS REJECTED         | 225      | 68       | 73             | 27       | 38      |
| APPLICATIONS PENDING          | 427      | 132      | 117            | 69       | 74      |
|                               |          |          |                |          |         |
| BLIND PENSION                 |          |          |                |          |         |
| PERSONS                       | 53       | 22       | 15             | 8        | 7       |
| PAYMENTS                      | \$38,584 | \$16,016 | \$10,920       | \$5,824  | \$5,096 |
|                               |          |          |                |          |         |
| SUPPLEMENTAL AID TO THE BLIND |          |          |                |          |         |
| PERSONS                       | 17       | 10       | 2              | 5        | 5       |
| PAYMENTS                      | \$9,246  | \$4,708  | \$1,313        | \$3,387  | \$2,831 |
|                               |          |          |                |          |         |
| SPENDDOWN                     |          |          |                |          |         |
| PERSONS                       | 480      | 136      | 165            | 82       | 80      |
|                               |          |          |                |          |         |
| NON-SPENDDOWN                 |          |          |                |          |         |
| PERSONS                       | 3,725    | 1,399    | 1,145          | 668      | 818     |
|                               |          |          |                |          |         |
| TICKET-TO-WORK                |          |          |                |          |         |
| NON-PREMIUM PERSONS           | 5        | 1        | 1              | 1        | 0       |
| PREMIUM PERSONS               | 26       | 5        | 2              | 5        | 8       |
| NURSING CARE                  |          |          |                |          |         |
| NURSING CARE                  | . =      | s —      |                | _        | _       |
| TOTAL PERSONS                 | 95       | 87       | 26             | 0        | 7       |
| RCF-II                        | 71       | 49       | 21             | 0        | 2       |
| RCF-I                         | 24       | 36       | 5              | 0        | 5       |
| SNF-ICF                       | 0        | 2        | 0              | 0        | 0       |
| TOTAL PAYMENTS                | \$28,398 | \$24,344 | \$8,020        | \$0      | \$1,714 |
| RCF-II                        | \$23,454 | \$16,262 | \$6,990        | \$0      | \$684   |
| RCF-I                         | \$0      | \$684    | \$0<br>\$1,030 | \$0      | \$0     |
| SNF-ICF                       | \$4,944  | \$7,398  | \$1,030        | \$0      | \$1,030 |
| OMP                           |          |          |                |          |         |
| QMB                           | 200      | 4=0      | 4.10           |          | 400     |
| PERSONS                       | 333      | 158      | 143            | 73       | 108     |
| OLMD.                         |          |          |                |          |         |
| SLMB                          |          |          |                |          |         |
| PERSONS                       | 598      | 237      | 250            | 133      | 170     |
| VENDOR                        |          |          |                |          |         |
| VENDOR                        |          |          |                |          |         |
| PERSONS                       | 543      | 204      | 197            | 112      | 240     |

|                                 | 014/         | 0)4/         | 014/        | 014/       | 0144           |
|---------------------------------|--------------|--------------|-------------|------------|----------------|
|                                 | SW<br>MORGAN | SW<br>NEWTON | SW<br>OZARK | SW<br>POLK | SW<br>ST CLAIR |
| *** FAMILY MO HEALTHNET NON-FFM | MORGAN       | NEW I ON     | UZAKK       | POLK       | ST CLAIR       |
| APPLICATIONS RECEIVED           | 41           | 135          | 17          | 53         | 16             |
| APPLICATIONS APPROVED           | 16           | 61           | 7           | 26         |                |
| APPLICATIONS REJECTED           | 3            | 21           | 2           | 13         |                |
| APPLICATIONS WITHDRAWN          | 14           | 36           | 7           | 14         |                |
| APPLICATIONS PENDING            | 46           | 135          | 19          | 54         |                |
|                                 |              |              |             |            |                |
| *** FAMILY MO HEALTHNET FFM     |              |              |             |            |                |
| APPLICATIONS RECEIVED           | 4            | 10           | 3           | 12         | 3              |
| APPLICATIONS APPROVED           | 1            | 1            | 1           | 4          | 0              |
| APPLICATIONS REJECTED           | 1            | 5            | 3           | 4          | 0              |
| APPLICATIONS WITHDRAWN          | 1            | 3            | 2           | 7          | 1              |
| APPLICATIONS PENDING            | 4            | 20           | 2           | 3          | 4              |
| MO HEALTHNET FOR KIDS           |              |              |             |            |                |
| NON-CHIP POVERTY CHILDREN       | 1,373        | 3,831        | 905         | 2,070      | 559            |
| CHIP NO COST CHILDREN           | 1,373        | 23           | 5           | 2,070      | 0              |
| CHIP PREMIUM CHILDREN           | 143          | 289          | 80          | 160        |                |
| CHILL FREIMION CHIEDREN         | 143          | 209          | 80          | 100        | 43             |
| MO HEALTHNET FOR FAMILIES       |              |              |             |            |                |
| PARENTS/CARETAKERS              | 373          | 861          | 183         | 550        | 176            |
| CHILDREN                        | 694          | 1,802        | 392         | 998        | 304            |
|                                 |              |              |             |            |                |
| TRANSITIONAL MO HEALTHNET       |              |              |             | _          |                |
| PARENTS/CARETAKERS              | 0            | 0            | 0           | 0          |                |
| CHILDREN                        | 0            | 0            | 0           | 0          | 0              |
| TOTAL MHK/MHF/TMH               |              |              |             |            |                |
| FAMILIES                        | 1,147        | 3,024        | 746         | 1,634      | 474            |
| PARENTS/CARETAKERS              | 373          | 861          | 183         | 550        |                |
| CHILDREN                        | 2,214        | 5,945        | 1,382       | 3,239      | 906            |
|                                 | •            | •            | ,           | ,          |                |
| NEWBORNS                        |              |              |             |            |                |
| CHILDREN                        | 253          | 893          | 132         | 381        | 110            |
|                                 |              |              |             |            |                |
| MPW                             |              |              |             |            |                |
| MO HEALTHNET FOR PREG WOMEN     | 94           | 287          | 55          | 148        |                |
| EXTENDED WOMEN'S HEALTH         | 119          | 370          | 64          | 160        | 41             |
| UWHS                            |              |              |             |            |                |
| PERSONS                         | 128          | 389          | 87          | 226        | 53             |
| LINGONG                         | 120          | 369          | 67          | 220        | 33             |
| SHOW ME HEALTHY BABIES          |              |              |             |            |                |
| PERSONS                         | 2            | 29           | 0           | 3          | 1              |
|                                 |              |              |             |            |                |
| *** BCCT                        |              |              |             |            |                |
| PERSONS                         | 5            | 12           | 3           | 1          | 4              |
| PRESUMPTIVE ELIGIBILITY PERSONS | 0            | 0            | 0           | 0          | 0              |
| *** PE FOR KIDS                 | 5            | 3            | 0           | 0          | 0              |
| FETOR RIDS                      | 5            | <u> </u>     | 0           | 0          | 0              |
| *** MHCC                        |              |              |             |            |                |
| APPLICATIONS RECEIVED           | 0            | 0            | 0           | 0          | 0              |
| APPLICATIONS APPROVED           | 0            | 0            | 0           | 0          | 0              |
| APPLICATIONS REJECTED           | 0            | 0            | 0           | 0          | 0              |
| APPLICATIONS PENDING            | 0            | 0            | 0           | 0          | 0              |
| PERSONS                         | 2            | 5            | 0           | 8          | 0              |
|                                 |              |              |             |            |                |
| *** REFUGEE                     | _            |              | -           | -          | _              |
| APPLICATIONS RECEIVED           | 0            | 0            | 0           |            |                |
| APPLICATIONS APPROVED           | 0            | 0            | 0           | 0          | C              |

|  | SW       | SW        | SW      | SW       | SW       |
|--|----------|-----------|---------|----------|----------|
|  | MORGAN   | NEWTON    | OZARK   | POLK     | ST CLAIR |
| *** REFUGEE (CONTINUED)                            |          | 1,2,7,0,7 | 02      | , , , ,  | 0,02,02  |
| APPLICATIONS REJECTED                              | 0        | 0         | 0       | 0        | 0        |
| APPLICATIONS PENDING                               | 0        | 0         | 0       | 0        | 0        |
| CASES  | 0        | 0         | 0       | 0        | 0        |
| PERSONS  | 0        | 0         | 0       | 0        | 0        |
| TOTAL PAYMENTS                                     | \$0      | \$0       | \$0     | \$0      | \$0      |
|  |          |           |         |          |          |
| *** SSI ONLY                                       |          |           |         |          |          |
| PERSONS  | 0        | 1         | 0       | 0        | 0        |
|  |          |           |         |          |          |
| *** SSI-SP   |          |           |         |          |          |
| PERSONS  | 0        | 0         | 0       | 2        |          |
| TOTAL PAYMENTS                                     | \$0      | \$0       | \$0     | \$203    | \$0      |
| *** SP ONLY  |          |           |         |          |          |
| PERSONS  | 0        | 0         | 0       | 0        | 0        |
| TOTAL PAYMENTS                                     | 0        | 0<br>\$0  | 0       | 0        |          |
| TOTAL PATMENTS                                     | \$0      | \$0       | \$0     | \$0      | Φ0       |
| *** MHABD  |          |           |         |          |          |
| APPLICATIONS RECEIVED                              | 66       | 127       | 35      | 108      | 32       |
| APPLICATIONS APPROVED                              | 33       | 73        | 14      | 32       | 11       |
| APPLICATIONS REJECTED                              | 49       | 89        | 21      | 47       | 22       |
| APPLICATIONS PENDING                               | 70       | 149       | 34      | 94       | 22       |
| 7.1. 2.0/(1.0.10.10.10.10.10.10.10.10.10.10.10.10. |          | 110       | 01      | 01       |          |
| BLIND PENSION                                      |          |           |         |          |          |
| PERSONS  | 14       | 28        | 6       | 5        | 10       |
| PAYMENTS   | \$10,192 | \$20,384  | \$4,368 | \$3,640  | \$7,280  |
|  | , ,      | , ,       | , ,     | . ,      | , ,      |
| SUPPLEMENTAL AID TO THE BLIND                      |          |           |         |          |          |
| PERSONS  | 5        | 12        | 4       | 4        | 3        |
| PAYMENTS   | \$3,284  | \$7,555   | \$2,140 | \$2,296  | \$2,184  |
|  |          |           |         |          |          |
| SPENDDOWN  |          |           |         |          |          |
| PERSONS  | 79       | 181       | 27      | 115      | 33       |
| V-11-0-11-0-11-0-11-0-11-0-11-0-11-0-11            |          |           |         |          |          |
| NON-SPENDDOWN                                      | 2.10     |           |         | 4 0 4 0  | 400      |
| PERSONS  | 848      | 1,442     | 398     | 1,019    | 403      |
| TICKET-TO-WORK                                     |          |           |         |          |          |
| NON-PREMIUM PERSONS                                | 1        | 2         | 0       | 1        | 0        |
| PREMIUM PERSONS                                    | 8        | 10        | 1       | 7        |          |
|  |          | 10        |         | ,        |          |
| NURSING CARE                                       |          |           |         |          |          |
| TOTAL PERSONS                                      | 22       | 41        | 8       | 117      | 1        |
| RCF-II   | 19       | 29        | 7       | 100      | 1        |
| RCF-I  | 3        | 12        | 1       | 17       | 0        |
| SNF-ICF  | 0        | 0         | 0       | 0        |          |
| TOTAL PAYMENTS                                     | \$6,774  | \$12,340  | \$2,600 | \$36,914 |          |
| RCF-II   | \$6,156  | \$9,868   | \$2,394 | \$33,537 | \$342    |
| RCF-I  | \$0      | \$0       | \$0     | \$0      | \$0      |
| SNF-ICF  | \$618    | \$2,472   | \$206   | \$3,377  | \$0      |
|  |          |           |         |          |          |
| QMB  |          |           |         |          |          |
| PERSONS  | 103      | 138       | 57      | 125      | 49       |
|  |          |           |         |          |          |
| SLMB   |          |           |         |          |          |
| PERSONS  | 163      | 302       | 86      | 180      | 82       |
|  |          |           |         |          |          |
| VENDOR   |          |           |         |          |          |
| PERSONS  | 173      | 386       | 119     | 279      | 72       |

|  | SW     | SW    | SW         | SW      | KC         |
|--|--------|-------|------------|---------|------------|
|  | STONE  | TANEY | VERNON     | WEBSTER | ANDREW     |
| *** FAMILY MO HEALTHNET NON-FFM              | 010112 |       | 72.1.10.11 | 172572K | 7111211211 |
| APPLICATIONS RECEIVED                        | 48     | 146   | 25         | 72      | 20         |
| APPLICATIONS APPROVED                        | 14     | 49    | 7          | 24      | 3          |
| APPLICATIONS REJECTED                        | 7      | 28    | 3          | 17      | 5          |
| APPLICATIONS WITHDRAWN                       | 19     | 59    | 8          | 22      | 6          |
| APPLICATIONS PENDING                         | 51     | 136   | 41         | 64      | 20         |
| *** FAMILY MO HEALTHNET FFM                  |        |       |            |         |            |
| APPLICATIONS RECEIVED                        | 5      | 22    | 5          | 6       | 1          |
| APPLICATIONS APPROVED                        | 2      | 4     | 0          |         | 0          |
| APPLICATIONS REJECTED                        | 6      | 4     | 0          |         | 1          |
| APPLICATIONS WITHDRAWN                       | 5      | 9     | 4          |         | 1          |
| APPLICATIONS PENDING                         | 15     | 19    | 6          |         | 3          |
| 74 FEIGHTIGHT ENDING                         | 10     | 19    | 0          |         |            |
| MO HEALTHNET FOR KIDS                        |        |       |            |         |            |
| NON-CHIP POVERTY CHILDREN                    | 1,773  | 4,148 | 1,354      | 2,463   | 632        |
| CHIP NO COST CHILDREN                        | 4      | 24    | 2          | 8       | 4          |
| CHIP PREMIUM CHILDREN                        | 152    | 357   | 121        | 194     | 53         |
| MO HEALTHNET FOR FAMILIES                    |        |       |            |         |            |
| PARENTS/CARETAKERS                           | 470    | 926   | 344        | 598     | 163        |
| CHILDREN                                     | 780    | 1,638 | 675        | 1,095   | 348        |
| TRANSITIONAL MOUSALTUNET                     |        |       |            |         |            |
| TRANSITIONAL MO HEALTHNET                    |        |       |            |         |            |
| PARENTS/CARETAKERS                           | 0      | 0     | 0          |         | 0          |
| CHILDREN                                     | 0      | 0     | 0          | 0       | 0          |
| TOTAL MHK/MHF/TMH                            |        |       |            |         |            |
| FAMILIES                                     | 1,424  | 3,324 | 1,112      | 1,906   | 551        |
| PARENTS/CARETAKERS                           | 470    | 926   | 344        | 598     | 163        |
| CHILDREN                                     | 2,709  | 6,167 | 2,152      | 3,760   | 1,037      |
| NEWBORNS                                     |        |       |            |         |            |
| CHILDREN                                     | 286    | 806   | 321        | 468     | 147        |
| CHEDICEN                                     | 200    | 800   | 321        | 400     | 147        |
| MPW  |        |       |            |         |            |
| MO HEALTHNET FOR PREG WOMEN                  | 115    | 344   | 113        | 196     | 47         |
| EXTENDED WOMEN'S HEALTH                      | 145    | 401   | 129        | 215     | 60         |
| UWHS   |        |       |            |         |            |
| PERSONS                                      | 146    | 455   | 124        | 239     | 59         |
| I ENGINE                                     | 140    | +55   | 124        | 233     |            |
| SHOW ME HEALTHY BABIES                       |        |       |            |         |            |
| PERSONS                                      | 2      | 18    | 0          | 1       | 0          |
| *** BCCT                                     |        |       |            |         |            |
| PERSONS                                      | 8      | 25    | 6          | 7       | 2          |
| PRESUMPTIVE ELIGIBILITY PERSONS              | 0      | 0     | 0          |         | 0          |
|  |        |       |            |         |            |
| *** PE FOR KIDS                              | 0      | 6     | 0          | 1       | 0          |
| *** MHCC                                     |        |       |            |         |            |
| APPLICATIONS RECEIVED                        | 0      | 0     | 0          | 0       | 0          |
| APPLICATIONS APPROVED                        | 0      | 0     | 0          | 0       | 0          |
| APPLICATIONS REJECTED                        | 0      | 0     | 0          | 0       | 0          |
| APPLICATIONS PENDING                         | 0      | 0     | 0          | 0       | 0          |
| PERSONS                                      | 0      | 21    | 13         | 4       | 1          |
| *** REFUGEE                                  |        |       |            |         |            |
| APPLICATIONS RECEIVED                        | 0      | ^     | ^          | ^       |            |
| APPLICATIONS RECEIVED  APPLICATIONS APPROVED | 0      | 0     | 0          |         |            |

|                               | SW             | SW             | SW              | SW               | KC                 |
|-------------------------------|----------------|----------------|-----------------|------------------|--------------------|
|                               | STONE          | TANEY          | VERNON          | WEBSTER          | ANDREW             |
| *** REFUGEE (CONTINUED)       |                |                |                 |                  |                    |
| APPLICATIONS REJECTED         | 0              | 0              | 0               | 0                | 0                  |
| APPLICATIONS PENDING          | 0              | 0              | 0               | 0                | 0                  |
| CASES                         | 0              | 0              | 0               | 0                | 0                  |
| PERSONS                       | 0              | 0              | 0               | 0                | 0                  |
| TOTAL PAYMENTS                | \$0            | \$0            | \$0             | \$0              | \$0                |
|                               |                |                |                 |                  |                    |
| *** SSI ONLY                  |                | _              |                 |                  | _                  |
| PERSONS                       | 1              | 0              | 0               | 1                | 0                  |
| *** SSI-SP                    |                |                |                 |                  |                    |
| PERSONS                       | 0              | 0              | 0               | 0                | 0                  |
| TOTAL PAYMENTS                | \$0            | \$0            | \$0             | \$0              | \$0                |
|                               | Ψ0             | 40             | Ψ.              | 40               | 40                 |
| *** SP ONLY                   |                |                |                 |                  |                    |
| PERSONS                       | 0              | 0              | 0               | 0                | 0                  |
| TOTAL PAYMENTS                | \$0            | \$0            | \$0             | \$0              | \$0                |
| *** MUADO                     |                |                |                 |                  |                    |
| *** MHABD                     |                | 150            | _,              |                  |                    |
| APPLICATIONS RECEIVED         | 65             | 156            | 71              | 87               | 28                 |
| APPLICATIONS APPROVED         | 33             | 62             | 35              | 32               | 10                 |
| APPLICATIONS REJECTED         | 47             | 108            | 32              | 49               | 9                  |
| APPLICATIONS PENDING          | 80             | 170            | 67              | 93               | 24                 |
| BLIND PENSION                 |                |                |                 |                  |                    |
| PERSONS                       | 9              | 28             | 10              | 9                | 3                  |
| PAYMENTS                      | \$6,552        | \$20,384       | \$7,280         | \$6,552          | \$2,184            |
|                               | <b>**</b>      | <del></del>    | <b>*</b> ,      | <b>**</b>        | <del>*=</del> ,:•: |
| SUPPLEMENTAL AID TO THE BLIND |                |                |                 |                  |                    |
| PERSONS                       | 3              | 7              | 3               | 7                | 2                  |
| PAYMENTS                      | \$1,766        | \$4,247        | \$1,648         | \$3,530          | \$1,153            |
|                               |                |                |                 |                  |                    |
| SPENDDOWN                     |                |                |                 |                  |                    |
| PERSONS                       | 74             | 131            | 107             | 102              | 32                 |
| NON-SPENDDOWN                 |                |                |                 |                  |                    |
| PERSONS                       | 702            | 1,488          | 809             | 930              | 266                |
|                               | 7.02           | 1,100          | 000             |                  | 200                |
| TICKET-TO-WORK                |                |                |                 |                  |                    |
| NON-PREMIUM PERSONS           | 0              | 2              | 0               | 1                | 0                  |
| PREMIUM PERSONS               | 3              | 20             | 7               | 1                | 0                  |
|                               |                |                |                 |                  |                    |
| NURSING CARE                  |                |                |                 |                  |                    |
| TOTAL PERSONS                 | 30             | 43             | 48              | 22               | 0                  |
| RCF-II                        | 1              | 11             | 36              | 20               | 0                  |
| RCF-I                         | 29             | 32             | 12              | 1                | 0                  |
| SNF-ICF<br>TOTAL PAYMENTS     | 0              | 0<br>\$10.334  | 0               | <u> </u>         | 0<br>\$0           |
|                               | \$6,166        | \$10,234       | \$14,436        | \$7,217          |                    |
| RCF-II<br>RCF-I               | \$342<br>\$0   | \$3,762<br>\$0 | \$12,114<br>\$0 | \$6,669<br>\$342 |                    |
| SNF-ICF                       | \$0<br>\$5,824 | \$0<br>\$6,472 | \$0<br>\$2,322  | \$342<br>\$206   |                    |
| 151                           | ψ0,024         | ψ0,472         | Ψ2,322          | ΨΖΟΟ             | φ0                 |
| QMB                           |                |                |                 |                  |                    |
| PERSONS                       | 82             | 196            | 72              | 146              | 30                 |
|                               |                |                |                 |                  |                    |
| SLMB                          |                |                |                 |                  |                    |
| PERSONS                       | 172            | 310            | 118             | 215              | 46                 |
|                               |                |                |                 |                  |                    |
| VENDOR                        |                |                |                 |                  |                    |
| PERSONS                       | 167            | 263            | 179             | 161              | 107                |

|                                 | KC       | KC     | KC      | KC      | KC     |
|---------------------------------|----------|--------|---------|---------|--------|
|                                 | BUCHANAN | CLAY   | DE KALB | JACKSON | PLATTE |
| *** FAMILY MO HEALTHNET NON-FFM |          |        |         |         |        |
| APPLICATIONS RECEIVED           | 198      | 288    | 11      | 1,170   | 108    |
| APPLICATIONS APPROVED           | 69       | 134    | 4       | 474     | 41     |
| APPLICATIONS REJECTED           | 17       | 82     | 2       | 289     | 31     |
| APPLICATIONS WITHDRAWN          | 56       | 86     | 2       | 399     | 34     |
| APPLICATIONS PENDING            | 217      | 263    | 15      | 1,126   | 97     |
| *** FAMILY MO HEALTHNET FFM     |          |        |         |         |        |
| APPLICATIONS RECEIVED           | 18       | 49     | 0       | 138     | 23     |
| APPLICATIONS APPROVED           | 3        | 8      | 1       | 52      | 8      |
| APPLICATIONS REJECTED           | 5        | 15     | 0       |         | 13     |
| APPLICATIONS WITHDRAWN          | 8        | 24     | 1       | 76      | 15     |
| APPLICATIONS PENDING            | 20       | 64     | 2       | 176     | 21     |
| ALL ELOCATIONS I ENDING         | 20       | 04     |         | 170     | 21     |
| MO HEALTHNET FOR KIDS           |          |        |         |         |        |
| NON-CHIP POVERTY CHILDREN       | 5,212    | 8,624  | 415     | 40,388  | 2,542  |
| CHIP NO COST CHILDREN           | 9        | 46     | 2       | 178     | 11     |
| CHIP PREMIUM CHILDREN           | 315      | 832    | 36      | 2,606   | 275    |
|                                 |          |        |         |         |        |
| MO HEALTHNET FOR FAMILIES       |          |        |         |         |        |
| PARENTS/CARETAKERS              | 1,870    | 2,449  | 112     | 12,778  | 800    |
| CHILDREN                        | 3,756    | 4,708  | 198     | 29,124  | 1,479  |
| TRANSITIONAL MO HEALTHNET       |          |        |         |         |        |
| PARENTS/CARETAKERS              | 0        | 0      | 0       | 0       | 0      |
| CHILDREN                        | 0        | 0      | 0       |         |        |
| CHIEDREN                        | 0        | 0      | 0       | 0       | 0      |
| TOTAL MHK/MHF/TMH               |          |        |         |         |        |
| FAMILIES                        | 4,968    | 7,522  | 345     | 36,753  | 2,371  |
| PARENTS/CARETAKERS              | 1,870    | 2,449  | 112     | 12,778  | 800    |
| CHILDREN                        | 9,292    | 14,210 | 651     | 72,296  | 4,307  |
|                                 |          |        |         |         |        |
| NEWBORNS                        |          | 4.004  | 105     | 0.55    | 205    |
| CHILDREN                        | 1,479    | 1,834  | 105     | 9,350   | 605    |
| MPW                             |          |        |         |         |        |
| MO HEALTHNET FOR PREG WOMEN     | 476      | 684    | 29      | 3.078   | 217    |
| EXTENDED WOMEN'S HEALTH         | 591      | 860    |         | -,      | 255    |
|                                 |          |        |         |         |        |
| UWHS                            |          |        |         |         |        |
| PERSONS                         | 614      | 944    | 36      | 4,722   | 291    |
| SHOW ME HEALTHY BABIES          |          |        |         |         |        |
| PERSONS                         | 12       | 43     | 0       | 288     | 20     |
| LINGONG                         | 12       | 43     | 0       | 200     | 20     |
| *** BCCT                        |          |        |         |         |        |
| PERSONS                         | 32       | 15     | 1       | 113     | 9      |
| PRESUMPTIVE ELIGIBILITY PERSONS | 3        | 0      | 0       | 14      | 0      |
|                                 |          |        |         |         |        |
| *** PE FOR KIDS                 | 4        | 8      | 0       | 91      | 4      |
| *** MHCC                        |          |        |         |         |        |
| APPLICATIONS RECEIVED           | 1        | 6      | 1       | 21      | 0      |
| APPLICATIONS APPROVED           | 1        | 6      | 1       | 20      | 0      |
| APPLICATIONS REJECTED           | 0        | 0      |         |         | 0      |
| APPLICATIONS PENDING            | 0        | 0      | 0       |         | 0      |
| PERSONS                         | 19       | 90     |         |         | 8      |
|                                 | 13       | 30     | 3       | 107     |        |
| *** REFUGEE                     |          |        |         |         |        |
| APPLICATIONS RECEIVED           | 1        | 2      | 0       | 18      | 0      |
| APPLICATIONS APPROVED           | 2        | 2      | 0       | 18      | 0      |

### TABLE 9 MO HEALTHNET ELIGIBILITY BY REGION AND COUNTY FOR AUGUST 2016

|                               | KC       | KC       | KC       | KC        | KC       |
|-------------------------------|----------|----------|----------|-----------|----------|
|                               | BUCHANAN | CLAY     | DE KALB  | JACKSON   | PLATTE   |
| *** REFUGEE (CONTINUED)       |          |          |          |           |          |
| APPLICATIONS REJECTED         | 1        | 0        | 0        | 2         | 0        |
| APPLICATIONS PENDING          | 0        | 0        | 0        | 1         | 0        |
| CASES                         | 18       | 24       | 0        | 143       | 2        |
| PERSONS                       | 21       | 25       | 0        | 148       | 2        |
| TOTAL PAYMENTS                | \$2,742  | \$3,090  | \$0      | \$14,128  | \$0      |
| *** SSI ONLY                  |          |          |          |           |          |
| PERSONS                       |          | 0        | 0        | 40        |          |
| PERSONS                       | 3        | 0        | 0        | 10        | 0        |
| *** SSI-SP                    |          |          |          |           |          |
| PERSONS                       | 0        | 1        | 0        | 2         | 0        |
| TOTAL PAYMENTS                | \$0      | \$5      | \$0      | \$127     | \$0      |
|                               |          |          |          |           |          |
| *** SP ONLY                   |          |          |          |           |          |
| PERSONS                       | 0        | 0        | 0        | 2         | 0        |
| TOTAL PAYMENTS                | \$0      | \$0      | \$0      | \$102     | \$0      |
| *** MHABD                     |          |          |          |           |          |
| APPLICATIONS RECEIVED         | 233      | 318      | 21       | 1,760     | 75       |
| APPLICATIONS APPROVED         | 104      | 120      | 7        | 714       | 32       |
| APPLICATIONS REJECTED         | 106      | 189      | 7        | 845       | 67       |
| APPLICATIONS PENDING          | 246      | 349      | 22       | 1,969     | 86       |
| ALL EIGHTIONS LENDING         | 240      | 343      | 22       | 1,505     |          |
| BLIND PENSION                 |          |          |          |           |          |
| PERSONS                       | 39       | 97       | 5        | 510       | 19       |
| PAYMENTS                      | \$28,382 | \$70,606 | \$3,640  | \$370,522 | \$13,832 |
|                               |          |          |          |           |          |
| SUPPLEMENTAL AID TO THE BLIND |          |          |          |           |          |
| PERSONS                       | 16       | 21       | 1        | 207       | 5        |
| PAYMENTS                      | \$9,254  | \$13,518 | \$728    | \$126,580 | \$2,172  |
| SPENDDOWN                     |          |          |          |           |          |
| PERSONS                       | 353      | 501      | 42       | 1,913     | 107      |
|                               |          |          |          | •         |          |
| NON-SPENDDOWN                 |          |          |          |           |          |
| PERSONS                       | 2,921    | 2,897    | 222      | 17,328    | 730      |
| TICKET-TO-WORK                |          |          |          |           |          |
| NON-PREMIUM PERSONS           | 4        | 6        | 0        | 16        | 1        |
| PREMIUM PERSONS               | 19       | 30       | 3        | 127       | 19       |
|                               | -        |          | -        |           |          |
| NURSING CARE                  |          |          |          |           |          |
| TOTAL PERSONS                 | 159      | 150      | 36       | 548       | 82       |
| RCF-II                        | 84       | 132      | 30       | 361       | 43       |
| RCF-I                         | 74       | 18       | 5        | 127       | 38       |
| SNF-ICF                       | 1        | 0        | 1        | 60        | 1        |
| TOTAL PAYMENTS                | \$38,629 | \$48,350 | \$11,582 | \$164,087 | \$21,449 |
| RCF-II                        | \$25,106 | \$44,997 | \$10,210 | \$116,178 | \$13,409 |
| RCF-I                         | \$205    | \$0      | \$342    | \$24,348  | \$292    |
| SNF-ICF                       | \$13,318 | \$3,353  | \$1,030  | \$23,561  | \$7,748  |
| QMB                           |          |          |          |           |          |
| PERSONS                       | 233      | 306      | 30       | 1,630     | 76       |
| . 20010                       | 233      | 300      | 30       | 1,030     | 70       |
| SLMB                          |          |          |          |           |          |
| PERSONS                       | 434      | 528      | 48       | 2,660     | 132      |
|                               |          |          |          |           |          |
| VENDOR                        |          |          |          | 2 ===     |          |
| PERSONS                       | 522      | 572      | 102      | 3,736     | 206      |

### TABLE 9 MO HEALTHNET ELIGIBILITY BY REGION AND COUNTY FOR AUGUST 2016

|                                 | 0=1             | 2=1              | 2=1               |                        | 2=:                  |         |
|---------------------------------|-----------------|------------------|-------------------|------------------------|----------------------|---------|
|                                 | STL<br>FRANKLIN | STL<br>JEFFERSON | STL<br>ST CHARLES | STL<br>ST LOUIS COUNTY | STL<br>ST LOUIS CITY | UNKNOWN |
| *** FAMILY MO HEALTHNET NON-FFM | TRAINCH         | JEIT EKSON       | 31 CHARLES        | 31 20013 0001111       | 31 20013 011 1       | ONKNOWN |
| APPLICATIONS RECEIVED           | 151             | 248              | 272               | 1,026                  | 464                  | 128     |
| APPLICATIONS APPROVED           | 49              | 95               | 103               | 379                    | 204                  | 8       |
| APPLICATIONS REJECTED           | 26              | 52               | 61                | 242                    | 94                   | 35      |
| APPLICATIONS WITHDRAWN          | 58              | 78               | 99                | 334                    | 168                  | 29      |
| APPLICATIONS PENDING            | 136             | 246              | 255               | 1,001                  | 397                  | 108     |
|                                 |                 |                  |                   | ,                      |                      |         |
| *** FAMILY MO HEALTHNET FFM     |                 |                  |                   |                        |                      |         |
| APPLICATIONS RECEIVED           | 19              | 35               | 45                | 146                    | 41                   | 839     |
| APPLICATIONS APPROVED           | 6               | 10               | 14                | 56                     | 16                   | 26      |
| APPLICATIONS REJECTED           | 9               | 21               | 18                | 63                     | 16                   | 502     |
| APPLICATIONS WITHDRAWN          | 10              | 18               | 25                | 77                     | 25                   | 101     |
| APPLICATIONS PENDING            | 30              | 49               | 48                | 176                    | 52                   | 1,084   |
| MO HEALTHNET FOR KIDS           |                 |                  |                   |                        |                      |         |
| NON-CHIP POVERTY CHILDREN       | 4,760           | 8,925            | 9,317             | 41,058                 | 21,441               | 141     |
| CHIP NO COST CHILDREN           | 15              | 39               | 53                | 139                    | 49                   | 0       |
| CHIP PREMIUM CHILDREN           | 382             | 832              | 945               | 2,769                  | 765                  | 10      |
| MO HEALTHNET FOR FAMILIES       |                 |                  |                   |                        |                      |         |
| PARENTS/CARETAKERS              | 1,495           | 3,031            | 2,700             | 11,676                 | 7,788                | 104     |
| CHILDREN                        | 2,664           | 5,212            | 5,034             | 25,137                 | 17,895               | 170     |
| TRANSITIONAL MO HEALTHNET       |                 |                  |                   |                        |                      |         |
| PARENTS/CARETAKERS              | 0               | 0                | 0                 | 0                      | 0                    | 0       |
| CHILDREN                        | 0               | 0                | 0                 | 0                      | 0                    | 0       |
| OTHER TOTAL                     | <u> </u>        | 0                | Ü                 |                        | - U                  |         |
| TOTAL MHK/MHF/TMH               |                 |                  |                   |                        |                      |         |
| FAMILIES                        | 4,234           | 8,407            | 8,383             | 36,796                 | 20,902               | 189     |
| PARENTS/CARETAKERS              | 1,495           | 3,031            | 2,700             | 11,676                 | 7,788                | 104     |
| CHILDREN                        | 7,821           | 15,008           | 15,349            | 69,103                 | 40,150               | 321     |
| NEWBORNS                        |                 |                  |                   |                        |                      |         |
| NEWBORNS<br>CHILDREN            | 4.400           | 0.400            | 0.000             | 0.040                  | 5.050                | 0       |
| CHILDREIN                       | 1,186           | 2,132            | 2,090             | 9,016                  | 5,658                | 3       |
| MPW                             |                 |                  |                   |                        |                      |         |
| MO HEALTHNET FOR PREG WOMEN     | 367             | 768              | 688               | 3,163                  | 1,803                | 0       |
| EXTENDED WOMEN'S HEALTH         | 515             | 965              | 895               | 3,739                  | 2,089                | 3       |
| UWHS                            |                 |                  |                   |                        |                      |         |
| PERSONS                         | 559             | 1,270            | 1,161             | 6,791                  | 4,570                | 26      |
| LINGONG                         | 559             | 1,270            | 1,101             | 0,791                  | 4,370                | 20      |
| SHOW ME HEALTHY BABIES          |                 |                  |                   |                        |                      |         |
| PERSONS                         | 2               | 5                | 38                | 184                    | 104                  | 0       |
| *** BCCT                        |                 |                  |                   |                        |                      |         |
| PERSONS                         | 32              | 27               | 43                | 302                    | 187                  | 0       |
| PRESUMPTIVE ELIGIBILITY PERSONS | 2               | 2                | 1                 | 9                      | 6                    | 0       |
| *** PE FOR KIDS                 | 1               | 0                | 0                 | 43                     | 37                   | 0       |
| 12100000                        |                 | Ü                | Ŭ                 | 40                     | 01                   | 0       |
| *** MHCC                        |                 |                  |                   |                        |                      |         |
| APPLICATIONS RECEIVED           | 0               | 10               | 2                 | 26                     | 10                   | 0       |
| APPLICATIONS APPROVED           | 0               | 8                | 3                 | 26                     | 10                   | 0       |
| APPLICATIONS REJECTED           | 0               | 2                | 0                 | 10                     | 3                    | 0       |
| APPLICATIONS PENDING            | 0               | 0                | 0                 | 0                      | 0                    | 0       |
| PERSONS                         | 5               | 25               | 20                | 251                    | 49                   | С       |
| *** REFUGEE                     |                 |                  |                   |                        |                      |         |
| APPLICATIONS RECEIVED           | 0               | 0                | 0                 | 5                      | 17                   | C       |
| APPLICATIONS APPROVED           | 0               | 0                | 0                 | 5                      | 17                   | 0       |

### TABLE 9 MO HEALTHNET ELIGIBILITY BY REGION AND COUNTY FOR AUGUST 2016

|                               | STL             | STL          | STL        | STL             | STL           |              |
|-------------------------------|-----------------|--------------|------------|-----------------|---------------|--------------|
|                               | FRANKLIN        | JEFFERSON    | ST CHARLES | ST LOUIS COUNTY | ST LOUIS CITY | UNKNOWN      |
| *** REFUGEE (CONTINUED)       | 770 0000        | 02.7.2.100.1 | 0.0        | 0. 200.0 000    | 0. 200.0 0    | 011111101111 |
| APPLICATIONS REJECTED         | 0               | 0            | 0          | 0               | 6             | 0            |
| APPLICATIONS PENDING          | 0               | 0            | 0          | 0               | 0             | 0            |
| CASES                         | 0               | 0            | 0          |                 | 67            | 0            |
| PERSONS                       | 0               | 0            | 0          | 8               | 77            | 0            |
| TOTAL PAYMENTS                | \$0             | \$0          | \$0        | \$816           | \$4,766       | \$0          |
|                               |                 |              |            |                 |               |              |
| *** SSI ONLY                  |                 |              |            |                 |               |              |
| PERSONS                       | 0               | 4            | 2          | 27              | 48            | 0            |
|                               |                 |              |            |                 |               |              |
| *** SSI-SP                    |                 |              |            |                 |               |              |
| PERSONS                       | 0               | 0            | 1          | 5               | 7             | 0            |
| TOTAL PAYMENTS                | \$0             | \$0          | \$110      | \$164           | \$184         | \$0          |
|                               |                 |              | ·          |                 |               |              |
| *** SP ONLY                   |                 |              |            |                 |               |              |
| PERSONS                       | 0               | 0            | 0          | 0               | 1             | 0            |
| TOTAL PAYMENTS                | \$0             | \$0          | \$0        | \$0             | \$63          | \$0          |
|                               | ,,,             | 7.2          | ,,         | **              | ,,,,          | ,,,          |
| *** MHABD                     |                 |              |            |                 |               |              |
| APPLICATIONS RECEIVED         | 204             | 408          | 303        | 1,787           | 1,472         | 0            |
| APPLICATIONS APPROVED         | 104             | 178          | 135        | 905             | 771           | 0            |
| APPLICATIONS REJECTED         | 100             | 186          | 206        | 918             | 593           | 0            |
| APPLICATIONS PENDING          | 216             | 411          | 315        | 1,490           | 1,184         | 0            |
|                               |                 |              |            | 1,100           | 1,101         |              |
| BLIND PENSION                 |                 |              |            |                 |               |              |
| PERSONS                       | 32              | 77           | 81         | 448             | 233           | 0            |
| PAYMENTS                      | \$23,296        | \$56,046     | \$58,968   | \$325,971       | \$169,604     | \$0          |
|                               | <b>\$20,200</b> | φοσ,σ.σ      | φοσίουσ    | φο20,011        | ψ.σσ,σσ.      | Ψ3           |
| SUPPLEMENTAL AID TO THE BLIND |                 |              |            |                 |               |              |
| PERSONS                       | 12              | 23           | 26         | 156             | 96            | 0            |
| PAYMENTS                      | \$6,461         | \$14,741     | \$14,660   | \$96,932        | \$57,202      | \$0          |
|                               | ψο, το τ        | Ψ11,711      | ψ11,000    | ψ00,002         | ψ07,202       | Ψ0           |
| SPENDDOWN                     |                 |              |            |                 |               |              |
| PERSONS                       | 254             | 536          | 584        | 2,377           | 1,480         | 0            |
|                               | 201             |              |            | 2,011           | .,            |              |
| NON-SPENDDOWN                 |                 |              |            |                 |               |              |
| PERSONS                       | 2,037           | 3,762        | 3,271      | 17,737          | 17,309        | 0            |
|                               | 2,00.           | 0,: 02       | 5,2        | ,               | ,000          |              |
| TICKET-TO-WORK                |                 |              |            |                 |               |              |
| NON-PREMIUM PERSONS           | 8               | 1            | 12         | 28              | 7             | 0            |
| PREMIUM PERSONS               | 18              | 24           | 55         |                 | 72            | 0            |
|                               | .0              |              |            |                 |               | -            |
| NURSING CARE                  |                 |              |            |                 |               |              |
| TOTAL PERSONS                 | 125             | 286          | 139        | 366             | 633           | 0            |
| RCF-II                        | 79              | 156          | 101        | 231             | 512           | 0            |
| RCF-I                         | 46              | 130          | 32         | 124             | 107           | 0            |
| SNF-ICF                       | 0               | 0            | 6          | 11              | 107           | 0            |
| TOTAL PAYMENTS                | \$36,197        | \$78,147     | \$41,601   | \$103,936       | \$194,993     | \$0          |
| RCF-II                        | \$26,877        | \$52,161     | \$33,230   |                 | \$169,541     | \$0          |
| RCF-I                         | \$20,877        | \$52,161     | \$2,052    |                 | \$4,788       | \$0          |
| SNF-ICF                       | \$9,320         | \$25,986     | \$6,319    |                 | \$20,664      | \$0          |
| 101                           | ψθ,320          | Ψ20,900      | ψ0,519     | Ψ21,700         | Ψ20,004       | φυ           |
| QMB                           |                 |              |            |                 |               |              |
| PERSONS                       | 222             | 433          | 370        | 1,465           | 1,083         | 0            |
| 1 21.00140                    | 222             | 433          | 370        | 1,405           | 1,063         | 0            |
| SLMB                          |                 |              |            |                 |               |              |
| PERSONS                       | 464             | 678          | 634        | 2,387           | 1,591         | 0            |
| 1 21.00140                    | 404             | 0/8          | 034        | 2,387           | 1,591         | 0            |
| VENDOR                        |                 |              |            |                 |               |              |
| PERSONS                       | 456             | 1,112        | 820        | E 047           | 2,614         |              |
| I LINOUNU                     | 400             | 1,112        | 020        | 5,617           | 2,014         | 0            |

## TABLE 10 FAMILY MO HEALTHNET APPLICATIONS - NON FFM AUGUST 2016

|           |                  |               |            |                |                |                     |                   | DAYS FOR A         | PPLICATION F  | RESOLUTION      |                   |                 |
|-----------|------------------|---------------|------------|----------------|----------------|---------------------|-------------------|--------------------|---------------|-----------------|-------------------|-----------------|
|           |                  | #<br>RECEIVED | #          | #<br>WITHDRAWN | #<br>PE IECTED | PERCENT<br>REJECTED | TOTAL<br>RESOLVED | 15 DAYS<br>OR LESS | 16-30<br>DAYS | OVER 30<br>DAYS | % OVER<br>30 DAYS | AVERAGE<br>DAYS |
| NW REGION | ATCHISON         | 10            | APPROVED 2 | 3              | 2              | 28.6%               | RESOLVED 7        | 3                  | DA15          | DATS 1          | 14.3%             | 17              |
|           | CALDWELL         | 8             | 1          | 1              | 3              |                     | 5                 | 3                  | 0             | 2               | 40.0%             | 30              |
|           | CARROLL          | 15            | 5          | 5              | 1              | 9.1%                | 11                | 3                  | 3             | 5               | 45.5%             | 54              |
|           | CASS             | 154           | 75         | 50             | 26             | 17.2%               | 151               | 52                 | 64            | 35              | 23.2%             | 27              |
|           | CHARITON         | 14            | 2          | 3              | 1              | 16.7%               | 6                 | 1                  | 3             | 2               | 33.3%             | 26              |
|           | CLINTON          | 31            | 20         | 16             | 4              | 10.0%               | 40                | 11                 | 17            | 12              | 30.0%             | 33              |
|           | COOPER           | 29            | 9          | 15             | 3              | 11.1%               | 27                | 11                 | 9             | 7               | 25.9%             | 28              |
|           | DAVIESS          | 13            | 5          | 5              | 3              | 23.1%               | 13                | 7                  | 5             | 1               | 7.7%              | 17              |
|           | GENTRY           | 8             | 2          | 4              | 4              | 40.0%               | 10                | 1                  | 7             | 2               | 20.0%             | 24              |
|           | GRUNDY           | 17            | 8          | 2              | 4              | 28.6%               | 14                | 5                  | 7             | 2               | 14.3%             | 49              |
|           | HARRISON         | 11            | 1          | 1              | 0              | 0.0%                | 2                 | 1                  | 1             | 0               | 0.0%              | 20              |
|           | HOLT             | 12            | 1          | 2              | 1              | 25.0%               | 4                 | 3                  | 1             | 0               | 0.0%              | 16              |
|           | JOHNSON          | 68            | 21         | 18             | 12             | 23.5%               | 51                | 22                 | 19            | 10              | 19.6%             | 22              |
|           | LAFAYETTE        | 42            | 17         | 14             | 10             | 24.4%               | 41                | 12                 | 18            | 11              | 26.8%             | 41              |
|           | LINN             | 17            | 5          | 6              | 2              | 15.4%               | 13                | 3                  | 6             | 4               | 30.8%             | 26              |
|           | LIVINGSTON       | 19            | 8          | 5              | 4              | 23.5%               | 17                | 3                  | 9             | 5               | 29.4%             | 32              |
|           | MERCER           | 4             | 2          | 0              | 0              |                     | 2                 | 1                  | 1             | 0               | 0.0%              | 16              |
|           | NODAWAY          | 16            | 8          | 5              | 5              | 27.8%               | 18                | 6                  | 4             | 8               | 44.4%             | 38              |
|           | PETTIS           | 95            | 40         | 43             | 14             | 14.4%               | 97                | 41                 | 35            | 21              | 21.6%             | 27              |
|           | PUTNAM           | 9             | 6          | 4              | 2              | 16.7%               | 12                | 1                  | 10            | 1               | 8.3%              | 38              |
|           | RAY              | 28            | 8          | 11             | 11             | 36.7%               | 30                | 10                 | 11            | 9               | 30.0%             | 34              |
|           | SALINE           | 37            | 11         | 10             | 4              | 16.0%               | 25                | 7                  | 8             | 10              | 40.0%             | 54              |
|           | SULLIVAN         | 12            | 5          | 2              | 2              | 22.2%               | 9                 | 3                  | 3             | 3               | 33.3%             | 41              |
|           | WORTH            | 2             | 1          | 0              | 1              | 50.0%               | 2                 | 1                  | 1             | 0               | 0.0%              | 10              |
| NE DECION | NW TOTAL         | 671           | 263        | 225<br>11      | 119            | 19.6%               | 607               | 211                | 245           | 151             | 24.9%             | 31<br>20        |
| NE REGION | ADAIR            | 40            | 11         |                | 3              | 12.0%               | 25                | 9                  | 11<br>15      | 5               | 20.0%             | 59              |
|           | AUDRAIN<br>BOONE | 40            | 22         | 11<br>61       | 8<br>40        | 19.5%<br>20.6%      | 41                | 10<br>55           | _             | 16              | 39.0%<br>28.4%    | 33              |
|           | CALLAWAY         | 211<br>61     | 93<br>26   | 20             | 11             | 19.3%               | 194<br>57         | 18                 | 84<br>27      | 55<br>12        | 21.1%             | 43              |
|           | CLARK            | 13            | 6          | 20             | 2              | 20.0%               | 10                | 10                 | 4             | 5               | 50.0%             | 67              |
|           | COLE             | 111           | 48         | 33             | 11             | 12.0%               | 92                | 21                 | 51            | 20              | 21.7%             | 29              |
|           | GASCONADE        | 21            | 13         | 4              | 5              |                     | 22                | 9                  | 8             | 5               | 22.7%             | 21              |
|           | HOWARD           | 17            | 10         | 6              | 0              | 0.0%                | 16                | 5                  | 5             | 6               | 37.5%             | 47              |
|           | KNOX             | 4             | 5          | 1              | 2              | 25.0%               | 8                 | 2                  | 3             | 3               | 37.5%             | 27              |
|           | LEWIS            | 16            | 6          | 4              | 3              | 23.1%               | 13                | 5                  | 5             | 3               | 23.1%             | 25              |
|           | LINCOLN          | 65            | 20         | 28             | 20             | 29.4%               | 68                | 14                 | 26            | 28              | 41.2%             | 39              |
|           | MACON            | 16            | 3          | 5              | 5              | 38.5%               | 13                | 3                  | 2             | 8               | 61.5%             | 50              |
|           | MARION           | 59            | 19         | 10             | 10             | 25.6%               | 39                | 12                 | 17            | 10              | 25.6%             | 34              |
|           | MONITEAU         | 27            | 7          | 14             | 3              | 12.5%               | 24                | 7                  | 9             | 8               | 33.3%             |                 |
|           | MONROE           | 13            | 6          | 1              | 0              |                     | 7                 | 5                  | 2             | 0               |                   | 9               |
|           | MONTGOMERY       | 17            | 4          | 7              | 2              | 15.4%               | 13                | 5                  | 6             | 2               | 15.4%             | 19              |
|           | OSAGE            | 16            | 5          | 6              | 2              | 15.4%               | 13                | 4                  | 6             | 3               | 23.1%             | 30              |
|           | PIKE             | 26            | 10         | 5              | 8              | 34.8%               | 23                | 6                  | 10            | 7               | 30.4%             | 33              |
|           | RALLS            | 10            | 4          | 5              | 2              | 18.2%               | 11                | 5                  | 4             | 2               | 18.2%             | 17              |
|           | RANDOLPH         | 46            | 17         | 14             | 5              | 13.9%               | 36                | 11                 | 16            | 9               | 25.0%             | 28              |
|           | SCHUYLER         | 4             | 1          | 1              | 2              | 50.0%               | 4                 | 0                  | 3             | 1               | 25.0%             | 26              |
|           | SCOTLAND         | 12            | 1          | 2              | 4              | 57.1%               | 7                 | 2                  | 1             | 4               | 57.1%             | 26              |
|           | SHELBY           | 8             | 6          | 3              |                | 18.2%               | 11                | 1                  | 5             | 5               | 45.5%             | 26              |
|           | WARREN           | 52            | 20         | 16             |                |                     | 46                |                    | 17            | 12              | 26.1%             | 23              |
|           | NE TOTAL         | 905           | 363        | 270            | 160            |                     | 793               | 227                | 337           | 229             | 28.9%             | 34              |
| SE REGION | BOLLINGER        | 16            | 5          | 9              | 4              | 22.2%               | 18                |                    | 9             | 5               | 27.8%             | 27              |
|           | BUTLER           | 83            | 34         | 26             | 19             |                     | 79                | 20                 | 36            | 23              |                   | 49              |
|           | CAPE GIRARDEAU   | 101           | 50         | 32             | 20             |                     | 102               | 39                 | 36            | 27              | 26.5%             | 32              |
|           | CARTER           | 11            | 0          | 6              |                |                     | 8                 |                    | 2             | 3               | 37.5%             | 57              |
|           | CRAWFORD         | 39            | 8          | 7              | 4              | 21.1%               | 19                | 5                  | 9             | 5               | 26.3%             | 25              |
|           | DENT             | 21            | 8          | 10             | 5              |                     | 23                | 7                  | 9             | 7               | 30.4%             | 49              |
|           | DUNKLIN          | 90            | 26         | 22             | 10             |                     | 58                |                    | 29            | 10              |                   | 25              |
|           | HOWELL           | 78            | 35         | 24             | 12             |                     | 71                | 16                 | 37            | 18              |                   | 30              |
|           | IRON             | 20            | 6          | 12             | 3              |                     | 21                | 7                  | 8             | 6               | 28.6%             | 33              |
|           | MADISON          | 24            | 6          | 18             |                |                     | 30                |                    | 14            | 9               | 30.0%             | 27              |
|           | MARIES           | 11            | 3          | 3              | 1              | 14.3%               | 7                 | 3                  | 4             | 0               | 0.0%              | 17              |

## TABLE 10 FAMILY MO HEALTHNET APPLICATIONS - NON FFM AUGUST 2016

|                    |                           |          |          |           |       |               |          | DAYS FOR A | PPLICATION F | RESOLUTION | 1              |          |
|--------------------|---------------------------|----------|----------|-----------|-------|---------------|----------|------------|--------------|------------|----------------|----------|
|                    |                           | #        | #        | #         | #     | PERCENT       | TOTAL    | 15 DAYS    | 16-30        | OVER 30    | % OVER         | AVERAGE  |
| OF DECION          | MOOIOOIDDI                | RECEIVED |          | WITHDRAWN |       |               | RESOLVED | OR LESS    | DAYS         | DAYS       | 30 DAYS        | DAYS     |
| SE REGION          | MISSISSIPPI<br>NEW MADRID | 25<br>28 | 15<br>18 | 8<br>7    | 0     | 14.8%<br>0.0% | 27<br>25 | 5<br>9     | 17<br>10     | 5<br>6     |                | 40<br>28 |
|                    | OREGON                    | 30       | 15       | 6         | 6     | 22.2%         | 27       | 5          | 10           | 12         |                | 60       |
|                    | PEMISCOT                  | 34       | 18       | 12        | 12    | 28.6%         | 42       | 16         | 20           | 6          |                | 28       |
|                    | PERRY                     | 18       | 8        | 5         |       | 27.8%         | 18       | 2          | 6            | 10         |                | 57       |
|                    | PHELPS                    | 66       | 29       | 22        | 13    | 20.3%         | 64       | 20         | 20           | 24         |                | 39       |
|                    | PULASKI                   | 62       | 30       | 20        | 8     | 13.8%         | 58       | 11         | 32           | 15         |                | 46       |
|                    | REYNOLDS                  | 7        | 3        | 4         | 2     | 22.2%         | 9        | 3          | 5            | 1          | 11.1%          | 17       |
|                    | RIPLEY                    | 37       | 17       | 16        | 8     | 19.5%         | 41       | 8          | 19           | 14         | 34.1%          | 35       |
|                    | ST FRANCOIS               | 92       | 32       | 37        | 15    | 17.9%         | 84       | 26         | 37           | 21         | 25.0%          | 45       |
|                    | STE GENEVIEVE             | 23       | 7        | 12        | 2     | 9.5%          | 21       | 10         | 8            | 3          | 14.3%          | 16       |
|                    | SCOTT                     | 86       | 30       | 30        | 26    | 30.2%         | 86       | 16         | 42           | 28         | 32.6%          | 40       |
|                    | SHANNON                   | 23       | 9        | 5         | 6     | 30.0%         | 20       | 4          | 9            | 7          | 35.0%          | 34       |
|                    | STODDARD                  | 69       | 22       | 32        | 9     | 14.3%         | 63       | 20         | 26           | 17         | 27.0%          | 32       |
|                    | TEXAS                     | 42       | 19       | 13        | 5     | 13.5%         | 37       | 8          | 20           | 9          |                | 23       |
|                    | WASHINGTON                | 47       | 21       | 18        | 5     |               | 44       | 16         | 19           | 9          |                | 38       |
|                    | WAYNE                     | 24       | 14       | 18        | 4     | 11.1%         | 36       | 12         | 14           | 10         |                | 52       |
|                    | WRIGHT                    | 28       | 13       | 11        | 6     | 20.0%         | 30       | 7          | 19           | 4          | 10.070         | 38       |
| 0111 5 5 0 1 0 1 1 | SE TOTAL                  | 1,235    | 501      | 445       | 222   | 19.0%         | 1,168    | 328        | 526          | 314        |                | 37       |
| SW REGION          | BARRY                     | 61       | 39       | 30        | 11    | 13.8%         | 80       | 25         | 34           | 21         | 26.2%          | 38       |
|                    | BARTON                    | 20       | 8        | 7         | 2     | 11.8%         | 17       | 4          | 10           | 3          |                | 32       |
|                    | BATES<br>BENTON           | 35       | 13       | 12<br>16  | 6     | 19.4%<br>6.9% | 31<br>29 | 12<br>4    | 12<br>17     | 7          | 22.6%<br>27.6% | 20<br>28 |
|                    | CAMDEN                    | 36<br>62 | 11<br>32 | 20        | 20    | 27.8%         | 72       | 18         | 27           | 8<br>27    | 37.5%          | 37       |
|                    | CEDAR                     | 32       | 16       | 8         | 5     | 17.2%         | 29       | 9          | 15           | 5          |                | 43       |
|                    | CHRISTIAN                 | 135      | 51       | 48        | 25    | 20.2%         | 124      | 27         | 55           | 42         | 33.9%          | 40       |
|                    | DADE                      | 9        | 2        | 3         | 1     | 16.7%         | 6        | 0          | 5            | 1          | 16.7%          | 22       |
|                    | DALLAS                    | 24       | 12       | 4         | 4     | 20.0%         | 20       | 5          | 7            | 8          |                | 29       |
|                    | DOUGLAS                   | 29       | 9        | 9         | 3     | 14.3%         | 21       | 6          | 10           | 5          |                | 30       |
|                    | GREENE                    | 525      | 204      | 178       | 93    | 19.6%         | 475      | 177        | 191          | 107        | 22.5%          | 29       |
|                    | HENRY                     | 39       | 20       | 14        | 4     | 10.5%         | 38       | 8          | 19           | 11         | 28.9%          | 43       |
|                    | HICKORY                   | 12       | 2        | 6         | 0     | 0.0%          | 8        | 0          | 7            | 1          | 12.5%          | 25       |
|                    | JASPER                    | 252      | 114      | 89        | 46    | 18.5%         | 249      | 85         | 113          | 51         | 20.5%          | 26       |
|                    | LACLEDE                   | 68       | 32       | 24        | 8     | 12.5%         | 64       | 24         | 26           | 14         | 21.9%          | 31       |
|                    | LAWRENCE                  | 88       | 37       | 22        | 18    | 23.4%         | 77       | 24         | 32           | 21         | 27.3%          | 37       |
|                    | MCDONALD                  | 63       | 20       | 21        | 14    | 25.5%         | 55       | 22         | 15           | 18         |                | 34       |
|                    | MILLER                    | 35       | 16       | 14        | 10    | 25.0%         | 40       | 10         | 24           | 6          |                | 23       |
|                    | MORGAN                    | 41       | 16       | 14        | 3     |               | 33       | 10         | 11           | 12         |                | 24       |
|                    | NEWTON                    | 135      | 61       |           |       |               |          | 37         | 50           | 31         |                | 31       |
|                    | OZARK                     | 17       | 7        |           |       |               | 16       | 7          | 6            | 3          |                | 27       |
|                    | POLK<br>ST CLAIR          | 53<br>16 | 26<br>7  | 14        | 13    |               | 53<br>11 | 15<br>4    | 23<br>6      | 15         | 28.3%<br>9.1%  | 43<br>19 |
|                    | STONE                     | 48       | 14       |           |       | 17.5%         | 40       | 14         | 16           | 10         |                | 28       |
|                    | TANEY                     | 146      | 49       | 59        |       | 20.6%         | 136      | 51         | 53           | 32         |                | 30       |
| -                  | VERNON                    | 25       | 7        |           |       |               | 18       | 31         | 7            | 8          |                | 36       |
|                    | WEBSTER                   | 72       | 24       |           | 17    | 27.0%         | 63       | 19         | 28           | 16         | •              | 27       |
|                    | SW TOTAL                  | 2,078    | 849      | 708       | 366   | 19.0%         | 1,923    | 620        | 819          | 484        |                | 31       |
| KC REGION          | ANDREW                    | 20       | 3        |           |       |               | 14       | 5_5        | 5            | 4          |                | 33       |
|                    | BUCHANAN                  | 198      | 69       | 56        |       | 12.0%         | 142      | 50         | 55           | 37         | 26.1%          | 35       |
|                    | CLAY                      | 288      | 134      | 86        | 82    | 27.2%         | 302      | 91         | 134          | 77         | 25.5%          | 28       |
|                    | DE KALB                   | 11       | 4        | 2         | 2     | 25.0%         | 8        | 2          | 4            | 2          | 25.0%          | 22       |
|                    | JACKSON                   | 1,170    | 474      | 399       | 289   | 24.9%         | 1,162    | 365        | 497          | 300        | 25.8%          | 35       |
|                    | PLATTE                    | 108      | 41       | 34        | 31    | 29.2%         | 106      | 34         | 34           | 38         |                | 46       |
|                    | KC TOTAL                  | 1,795    | 725      | 583       | 426   | 24.6%         | 1,734    | 547        | 729          | 458        | 26.4%          | 35       |
| STL REGION         |                           | 151      | 49       | 58        | 26    | 19.5%         | 133      | 42         | 58           | 33         | •              | 30       |
|                    | JEFFERSON                 | 248      | 95       | 78        |       | 23.1%         | 225      | 71         | 100          | 54         |                | 28       |
|                    | ST CHARLES                | 272      | 103      | 99        | 61    | 23.2%         | 263      | 86         | 110          | 67         | 25.5%          | 28       |
|                    | ST LOUIS COUNTY           | 1,026    | 379      | 334       | 242   | 25.3%         | 955      | 311        | 412          | 232        | 1              | 28       |
| ļ                  | ST LOUIS CITY             | 464      | 204      | 168       | 94    | 20.2%         | 466      | 178        | 191          | 97         | 20.8%          | 28       |
| I IN II COLOR      | STL TOTAL                 | 2,161    | 830      | 737       | 475   |               | 2,042    | 688        | 871          | 483        |                | 28       |
| UNKNOWN            |                           | 128      | 3 530    |           | 35    | 48.6%         | 72       | 21         | 29           | 22         | 30.6%          | 24       |
| STATEWIDE          |                           | 8,973    | 3,539    | 2,997     | 1,803 | 21.6%         | 8,339    | 2,642      | 3,556        | 2,141      | 25.7%          | 32       |



# TABLE 10A FAMILY MO HEALTHNET APPLICATIONS RESOLVED AS OF AUGUST 31, 2016

|                |          | DAYS FOR | APPLICATION RE | SOLUTION |         |         |
|----------------|----------|----------|----------------|----------|---------|---------|
| MONTH RECEIVED | TOTAL    | 15 DAYS  | 16-30          | OVER 30  | % OVER  | AVERAGE |
| BY FSD         | RESOLVED | OR LESS  | DAYS           | DAYS     | 30 DAYS | DAYS    |
| JAN-2014       | 13,676   | 280      | 944            | 12,452   | 91.1%   | 92      |
| FEB-2014       | 13,247   | 1,838    | 1,410          | 9,999    | 75.5%   | 70      |
| MAR-2014       | 20,473   | 2,234    | 3,011          | 15,228   | 74.4%   | 85      |
| APR-2014       | 14,724   | 1,718    | 1,229          | 11,777   | 80.0%   | 87      |
| MAY-2014       | 11,119   | 858      | 1,425          | 8,836    | 79.5%   | 70      |
| JUN-2014       | 12,277   | 1,747    | 1,432          | 9,098    | 74.1%   | 67      |
| JUL-2014       | 14,022   | 2,039    | 2,685          | 9,298    | 66.3%   | 55      |
| AUG-2014       | 14,519   | 2,969    | 2,488          | 9,062    | 62.4%   | 51      |
| SEP-2014       | 14,183   | 2,462    | 2,849          | 8,872    | 62.6%   | 45      |
| OCT-2014       | 13,174   | 1,947    | 975            | 10,252   | 77.8%   | 62      |
| NOV-2014       | 10,969   | 1,757    | 856            | 8,356    | 76.2%   | 62      |
| DEC-2014       | 12,048   | 2,101    | 1,857          | 8,090    | 67.1%   | 47      |
| JAN-2015       | 12,531   | 3,437    | 2,746          | 6,348    | 50.7%   | 37      |
| FEB-2015       | 10,444   | 2,876    | 3,407          | 4,161    | 39.8%   | 36      |
| MAR-2015       | 10,448   | 4,808    | 3,230          | 2,410    | 23.1%   | 24      |
| APR-2015       | 10,415   | 4,579    | 3,576          | 2,260    | 21.7%   | 27      |
| MAY-2015       | 8,501    | 5,698    | 1,839          | 964      | 11.3%   | 24      |
| JUN-2015       | 9,352    | 6,132    | 2,151          | 1,069    | 11.4%   | 22      |
| JUL-2015       | 10,321   | 6,869    | 2,318          | 1,134    | 11.0%   | 22      |
| AUG-2015       | 10,178   | 5,310    | 3,276          | 1,592    | 15.6%   | 25      |
| SEP-2015       | 10,118   | 5,509    | 2,629          | 1,980    | 19.6%   | 24      |
| OCT-2015       | 9,812    | 5,160    | 2,896          | 1,756    | 17.9%   | 24      |
| NOV-2015       | 9,300    | 6,797    | 1,546          | 957      | 10.3%   | 19      |
| DEC-2015       | 9,789    | 5,225    | 2,689          | 1,875    | 19.2%   | 22      |
| JAN-2016       | 10,791   | 3,732    | 4,696          | 2,363    | 21.9%   | 24      |
| FEB-2016       | 8,613    | 2,989    | 3,475          | 2,149    | 25.0%   | 25      |
| MAR-2016       | 8,493    | 3,326    | 3,515          | 1,652    | 19.5%   | 21      |
| APR-2016       | 7,522    | 2,791    | 3,317          | 1,414    | 18.8%   | 21      |
| MAY-2016       | 6,821    | 2,318    | 2,708          | 1,795    | 26.3%   | 23      |
| JUN-2016       | 6,935    | 2,668    | 2,597          | 1,670    | 24.1%   | 22      |
| JUL-2016       | 6,801    | 2,558    | 3,195          | 1,048    | 15.4%   | 18      |
| AUG-2016       | 2,781    | 1,927    | 854            | 0        | 0.0%    | 12      |

NOTE: APPLICATIONS RECEIVED IN ONE MONTH MAY BE RESOLVED IN LATER MONTHS. DAYS TO RESOLVE REPRESENT THE DIFFERENCE BETWEEN THE DATE RESOLVED AND THE DATE RECEIVED BY THE FSD OFFICE FOR THOSE APPLICATIONS THAT HAVE BEEN RESOLVED AS OF THE LAST DAY OF THE REPORT MONTH. APPLICATIONS RESOLVED INCLUDE THOSE APPLICATIONS APPROVED, REJECTED OR WITHDRAWN.

## TABLE 11 FAMILY MO HEALTHNET APPLICATIONS AUGUST 2016

|           |                | HOW APPLICATIONS WERE RECEIVED |     |           |        |       |       |        |       |  |
|-----------|----------------|--------------------------------|-----|-----------|--------|-------|-------|--------|-------|--|
|           |                | FAX                            | FFM | IN PERSON | ONLINE | PAPER | PHONE | SYSTEM | TOTAL |  |
| NW REGION | ATCHISON       | 0                              | 0   | 0         | 6      | 0     | 4     | 0      | 10    |  |
|           | CALDWELL       | 0                              | 3   | 0         | 6      | 0     | 2     | 0      | 11    |  |
|           | CARROLL        | 0                              | 2   | 0         | 7      | 2     | 6     | 0      | 17    |  |
|           | CASS           | 0                              | 26  | 0         | 86     | 13    | 55    | 0      | 180   |  |
|           | CHARITON       | 0                              | 1   | 0         | 7      | 0     | 7     | 0      | 15    |  |
|           | CLINTON        | 0                              | 3   | 1         | 20     | 3     | 7     | 0      | 34    |  |
|           | COOPER         | 0                              | 1   | 0         | 17     | 2     | 10    | 0      | 30    |  |
|           | DAVIESS        | 0                              | 1   | 0         | 7      | 1     | 5     | 0      | 14    |  |
|           | GENTRY         | 0                              | 1   | 0         | 5      | 0     | 3     | 0      | 9     |  |
|           | GRUNDY         | 0                              | 0   | 0         | 4      | 2     | 11    | 0      | 17    |  |
|           | HARRISON       | 0                              | 1   | 0         | 3      | 8     | 0     | 0      | 12    |  |
|           | HOLT           | 0                              | 1   | 0         | 9      | 2     | 1     | 0      | 13    |  |
|           | JOHNSON        | 0                              | 8   | 0         | 38     | 7     | 23    | 0      | 76    |  |
|           | LAFAYETTE      | 0                              | 6   | 0         | 23     | 12    | 7     | 0      | 48    |  |
|           | LINN           | 0                              | 4   | 0         | 12     | 2     | 3     | 0      | 21    |  |
|           | LIVINGSTON     | 0                              | 2   | 0         | 3      | 13    | 3     | 0      | 21    |  |
|           | MERCER         | 0                              | 0   | 0         | 3      | 0     | 1     | 0      | 4     |  |
|           | NODAWAY        | 0                              | 3   | 0         | 14     | 0     | 2     | 0      |       |  |
|           | PETTIS         | 0                              | 8   | 0         | 64     | 5     | 26    | 0      | 103   |  |
|           |                | 0                              | 2   | 0         | 3      | 1     | 5     | 0      | 113   |  |
|           | PUTNAM         | 0                              | 4   | 0         | 20     |       | 2     | 0      | 32    |  |
|           | RAY            |                                |     |           |        | 6     |       |        |       |  |
|           | SALINE         | 0                              | 3   | 0         | 24     | 2     | 11    | 0      | 40    |  |
|           | SULLIVAN       | 0                              | 0   | 0         | 5      | 5     | 2     | 0      | 12    |  |
|           | WORTH          | 0                              | 0   | 0         | 0      | 2     | 0     | 0      | 2     |  |
|           | NW TOTAL       | 0                              | 80  | 1         | 386    | 88    | 196   | 0      | 751   |  |
| NE REGION | ADAIR          | 0                              | 1   | 0         | 19     | 15    | 6     | 0      | 41    |  |
|           | AUDRAIN        | 0                              | 7   | 0         | 16     | 8     | 16    | 0      | 47    |  |
|           | BOONE          | 0                              | 29  | 0         | 117    | 60    | 34    | 0      | 240   |  |
|           | CALLAWAY       | 0                              | 8   | 0         | 36     | 20    | 5     | 0      | 69    |  |
|           | CLARK          | 0                              | 2   | 0         | 1      | 11    | 1     | 0      | 15    |  |
|           | COLE           | 0                              | 15  | 0         | 75     | 13    | 23    | 0      | 126   |  |
|           | GASCONADE      | 0                              | 5   | 0         | 9      | 8     | 4     | 0      | 26    |  |
|           | HOWARD         | 0                              | 1   | 0         | 6      | 3     | 8     | 0      | 18    |  |
|           | KNOX           | 0                              | 0   | 0         | 1      | 2     | 1     | 0      | 4     |  |
|           | LEWIS          | 0                              | 1   | 0         | 4      | 7     | 5     | 0      | 17    |  |
|           | LINCOLN        | 0                              | 6   | 0         | 27     | 17    | 21    | 0      | 71    |  |
|           | MACON          | 0                              | 2   | 0         | 5      | 8     | 3     | 0      | 18    |  |
|           | MARION         | 0                              | 4   | 0         | 19     | 32    | 8     | 0      | 63    |  |
|           | MONITEAU       | 0                              | 2   | 0         | 11     | 9     | 7     | 0      | 29    |  |
|           | MONROE         | 0                              | 0   | 0         | 2      | 7     | 4     | 0      | 13    |  |
|           | MONTGOMERY     | 0                              | 3   |           | 11     | 4     | 2     | 0      | 20    |  |
|           | OSAGE          | 0                              | 0   |           | 8      | 1     | 7     | 0      | 16    |  |
|           | PIKE           | 0                              | 2   | 0         | 12     | 8     | 6     | 0      | 28    |  |
|           | RALLS          | 0                              | 2   | 0         | 6      | 4     | 0     | 0      | 12    |  |
|           | RANDOLPH       | 0                              | 7   | 0         | 27     | 5     | 14    | 0      | 53    |  |
|           | SCHUYLER       | 0                              | 1   | 0         | 1      | 2     | 1     | 0      | 5     |  |
|           | SCHUTLER       | 0                              | 0   |           | 6      | 3     | 3     | 0      | 12    |  |
|           | SHELBY         | 0                              | 1   | 0         | 3      | 3     | 2     | 0      | 9     |  |
|           |                | 0                              | 7   | 0         | 23     | 18    | 11    | 0      | 59    |  |
|           | WARREN         | 0                              | 106 |           |        |       |       |        |       |  |
|           | NE TOTAL       |                                |     | 0         | 445    | 268   | 192   | 0      | 1,011 |  |
| SE REGION | BOLLINGER      | 0                              | 0   | 0         | 7      | 7     | 2     | 0      | 16    |  |
|           | BUTLER         | 0                              | 13  |           | 28     | 36    | 19    | 0      | 96    |  |
|           | CAPE GIRARDEAU | 0                              | 6   | 0         | 46     | 21    | 34    | 0      | 107   |  |
|           | CARTER         | 0                              | 0   |           | 6      | 2     | 3     | 0      | 11    |  |
|           | CRAWFORD       | 0                              | 3   |           | 23     | 3     | 13    | 0      | 42    |  |
|           | DENT           | 0                              | 4   | 0         | 11     | 3     | 7     | 0      | 25    |  |
|           | DUNKLIN        | 0                              | 6   | 0         | 58     | 9     | 23    | 0      | 96    |  |
|           | HOWELL         | 0                              | 6   | 0         | 42     | 7     | 29    | 0      | 84    |  |
|           | IRON           | 0                              | 3   | 0         | 11     | 7     | 2     | 0      | 23    |  |
|           | MADISON        | 0                              | 3   |           | 15     | 1     | 8     | 0      | 27    |  |
|           | MARIES         | 0                              | 0   | 0         | 4      | 4     | 3     | 0      | 11    |  |

## TABLE 11 FAMILY MO HEALTHNET APPLICATIONS AUGUST 2016

|                   | HOW APPLICATIONS WERE RECEIVED |     |       |           |        |       |       |        |       |
|-------------------|--------------------------------|-----|-------|-----------|--------|-------|-------|--------|-------|
|                   |                                | FAX | FFM   | IN PERSON | ONLINE | PAPER | PHONE | SYSTEM | TOTAL |
| SE REGION         | MISSISSIPPI                    | 0   | 1     | 0         | 10     | 8     | 7     | 0      | 26    |
|                   | NEW MADRID                     | 0   | 4     | 0         | 8      | 16    | 4     | 0      | 32    |
|                   | OREGON                         | 0   | 3     | 0         | 16     | 1     | 13    | 0      | 33    |
|                   | PEMISCOT                       | 0   | 1     | 0         | 16     | 6     | 12    | 0      | 35    |
|                   | PERRY                          | 0   | 3     | 0         | 6      | 10    | 2     | 0      | 21    |
|                   | PHELPS                         | 0   | 9     | 0         | 32     | 6     | 28    | 0      | 75    |
|                   | PULASKI                        | 0   | 4     | 0         | 39     | 5     | 18    | 0      | 66    |
|                   | REYNOLDS                       | 0   | 1     | 0         | 4      | 2     | 1     | 0      | 8     |
|                   | RIPLEY                         | 0   | 4     | 0         | 19     | 1     | 17    | 0      | 41    |
|                   | ST FRANCOIS                    | 0   | 4     | 0         | 48     | 8     | 36    | 0      | 96    |
|                   | STE GENEVIEVE                  | 0   | 0     | 0         | 12     | 2     | 9     | 0      | 23    |
|                   | SCOTT                          | 0   | 4     | 0         | 38     | 24    | 24    | 0      | 90    |
|                   | SHANNON                        | 0   | 5     | 0         | 12     | 1     | 10    | 0      | 28    |
|                   |                                | 0   | 8     | 0         | 39     | 18    | 10    | 0      | 77    |
|                   | STODDARD                       | _   |       | _         | 17     | 3     |       |        |       |
|                   | TEXAS                          | 0   | 4     | 0         |        |       | 22    | 0      | 46    |
|                   | WASHINGTON                     | 0   | 1     | 0         | 24     | 20    | 3     | 0      | 48    |
|                   | WAYNE                          | 0   | 3     | 0         | 10     | 6     | 8     | 0      | 27    |
|                   | WRIGHT                         | 0   | 3     | 0         | 12     | 6     | 10    | 0      | 31    |
|                   | SE TOTAL                       | 0   | 106   | 0         | 613    | 243   | 379   | 0      | 1,341 |
| SW REGION         | BARRY                          | 0   | 2     | 0         | 25     | 13    | 23    | 0      | 63    |
|                   | BARTON                         | 0   | 4     | 0         | 8      | 7     | 5     | 0      | 24    |
|                   | BATES                          | 0   | 2     | 0         | 13     | 3     | 19    | 0      | 37    |
|                   | BENTON                         | 0   | 3     | 0         | 19     | 0     | 17    | 0      | 39    |
|                   | CAMDEN                         | 0   | 13    | 0         | 39     | 6     | 17    | 0      | 75    |
|                   | CEDAR                          | 0   | 4     | 0         | 14     | 14    | 4     | 0      | 36    |
|                   | CHRISTIAN                      | 0   | 12    | 0         | 78     | 34    | 23    | 0      | 147   |
|                   | DADE                           | 0   | 2     | 0         | 6      | 1     | 2     | 0      | 11    |
|                   | DALLAS                         | 0   | 0     | 0         | 12     | 1     | 11    | 0      | 24    |
|                   | DOUGLAS                        | 0   | 2     | 0         | 11     | 10    | 8     | 0      | 31    |
|                   | GREENE                         | 0   | 69    | 0         | 350    | 50    | 125   | 0      | 594   |
|                   | HENRY                          | 0   | 4     | 0         | 21     | 5     | 13    | 0      | 43    |
|                   | HICKORY                        | 0   | 1     | 0         | 11     | 0     | 1     | 0      | 13    |
|                   | JASPER                         | 0   | 18    | 0         | 148    | 58    | 46    | 0      | 270   |
|                   | LACLEDE                        | 0   | 3     | 0         | 35     | 6     | 27    | 0      | 71    |
|                   | LAURENCE                       | 0   | 10    | 0         | 43     | 25    | 20    | 0      | 98    |
|                   |                                | 0   | 10    | 0         | 29     | 26    | 8     | 0      | 64    |
|                   | MCDONALD                       | 0   | 6     | 0         | 19     |       | 14    | 0      | 41    |
|                   | MILLER                         | _   |       |           |        | 2     |       |        |       |
|                   | MORGAN                         | 0   | 4     | 0         | 32     | 3     | 6     | 0      | 45    |
|                   | NEWTON                         | 0   |       | _         |        | 52    | 18    |        | 145   |
|                   | OZARK                          | 0   |       | 0         |        | 10    | 3     | 0      | 20    |
|                   | POLK                           | 0   | 12    | 0         | 34     | 7     | 12    | 0      | 65    |
|                   | ST CLAIR                       | 0   | 3     | 0         | 9      | 3     | 4     | 0      | 19    |
|                   | STONE                          | 0   | 5     | 0         | 24     | 11    | 13    | 0      | 53    |
|                   | TANEY                          | 0   | 22    | 0         |        | 27    | 26    | 0      | 168   |
|                   | VERNON                         | 0   | 5     | 0         |        | 14    | 3     | 0      | 30    |
|                   | WEBSTER                        | 0   | 6     | 0         | 45     | 19    | 8     | 0      | 78    |
|                   | SW TOTAL                       | 0   | 226   | 0         | ,      | 407   | 476   | 0      | 2,304 |
| KC REGION         | ANDREW                         | 0   | 1     | 0         | 12     | 1     | 7     | 0      | 21    |
|                   | BUCHANAN                       | 0   | 18    | 0         | 123    | 13    | 62    | 0      | 216   |
|                   | CLAY                           | 0   | 49    | 0         | 170    | 24    | 94    | 0      | 337   |
|                   | DE KALB                        | 0   | 0     | 0         | 6      | 2     | 3     | 0      | 11    |
|                   | JACKSON                        | 1   | 138   | 0         | 633    | 180   | 356   | 0      | 1,308 |
|                   | PLATTE                         | 0   | 23    | 0         | 74     | 10    | 24    | 0      | 131   |
|                   | KC TOTAL                       | 1   | 229   | 0         |        | 230   | 546   | 0      | 2,024 |
| STL REGION        | FRANKLIN                       | 0   |       | 0         | 72     | 53    | 26    | 0      | 170   |
| J.L.KEOIOIV       | JEFFERSON                      | 0   | 35    | 0         | 132    | 16    | 100   | 0      | 283   |
|                   | ST CHARLES                     | 0   | 45    | 0         | 178    | 11    | 83    | 0      | 317   |
|                   | ST LOUIS COUNTY                | 0   | 146   | 1         | 548    | 216   | 261   | 0      | 1,172 |
|                   |                                |     | 41    |           | 230    | 101   | 133   |        | 505   |
|                   | ST LOUIS CITY                  | 0   |       | 0         |        |       |       | 0      |       |
| I IN II A LOVE TO | STL TOTAL                      | 0   | 286   | 1         | 1,160  | 397   | 603   | 0      | 2,447 |
| UNKNOWN           |                                | 0   | 839   | 0         | 98     | 14    | 16    | 0      | 967   |
| STATEWIDE         |                                | 1   | 1,872 | 2         | 4,915  | 1,647 | 2,408 | 0      | 10,84 |

NOTE: EFFECTIVE JANUARY 1, 2014, TABLE 11 WILL PROVIDE INFORMATION ABOUT HOW APPLICATIONS ARE RECEIVED.

#### TABLE 12 MHK, MHF AND TMH FAMILIES AUGUST 2016

|           |                       | NON-CHIP CHILD<br>AND PARENT<br>FAMILIES | NON-CHIP<br>CHILD ONLY<br>FAMILIES | CHIP<br>FAMILIES | CHIP/NON-CHIP<br>CHILD AND<br>PARENT FAMILIES | CHIP/NON-CHIP<br>CHILD ONLY<br>FAMILIES | TOTAL<br>FAMILIES<br>RECEIVING |
|-----------|-----------------------|--|------------------------------------|------------------|---|---|--------------------------------|
| NW REGION | ATCHISON              | 57                                       | 129                                | 12               | 0   | 2                                       | 200                            |
|           | CALDWELL              | 118                                      | 280                                | 23               | 0   | 2                                       | 423                            |
|           | CARROLL               | 117                                      | 254                                | 25               | 0   | 0                                       | 396                            |
|           | CASS                  | 1,154                                    | 2,506                              | 251              | 5   | 8                                       | 3,924                          |
|           | CHARITON              | 90                                       | 215                                | 24               | 1   | 2                                       | 332                            |
|           | CLINTON               | 237                                      | 481                                | 43               | 0   | 2                                       | 763                            |
|           | COOPER                | 201                                      | 507                                | 53               | 0   | 2                                       | 763                            |
|           | DAVIESS               | 121                                      | 287                                | 19               | 0   | 4                                       | 431                            |
|           | GENTRY                | 80                                       | 192                                | 26               | 0   | 1                                       | 299                            |
|           | GRUNDY                | 155                                      | 309                                | 26               | 0   | 1                                       | 491                            |
|           | HARRISON              | 108                                      | 350                                | 41               | 0   | 1                                       | 500                            |
|           | HOLT                  | 43                                       | 125                                | 13               | 1   | 0                                       | 182                            |
|           | JOHNSON               | 545                                      | 1,130                              | 85               | 1   | 5                                       | 1,766                          |
|           | LAFAYETTE             | 426                                      | 939                                | 83               | 4   | 4                                       | 1,456                          |
|           | LINN                  | 159                                      | 380                                | 29               | 0   | 0                                       | 568                            |
|           | LIVINGSTON            | 176                                      | 400                                | 28               | 0   | 5                                       | 609                            |
|           | MERCER                | 37                                       | 89                                 | 4                | 0   | 1                                       | 131                            |
|           | NODAWAY               | 140                                      | 363                                | 47               | 1   | 1                                       | 552                            |
|           | PETTIS                | 683                                      | 1,868                              | 123              | 0   | 6                                       | 2,680                          |
|           | PUTNAM                | 51                                       | 136                                | 17               | 0   | 1                                       | 205                            |
|           | RAY                   | 299                                      | 629                                | 46               | 1   | 1                                       | 976                            |
|           | SALINE                | 346                                      | 785                                | 55               | 1   | 2                                       | 1,189                          |
|           | SULLIVAN              | 117                                      | 231                                | 9                | 0   | 0                                       | 357                            |
|           | WORTH                 | 28                                       | 61                                 | 6                | 0   | 0                                       | 95                             |
|           | NW TOTAL              | 5,488                                    | 12,646                             | 1,088            | 15  | 51                                      | 19,288                         |
| NE REGION | ADAIR                 | 314                                      | 700                                | 86               | 1   | 2                                       | 1,103                          |
| NE REGION | AUDRAIN               | 372                                      | 808                                | 70               | 0   | 1                                       | 1,251                          |
|           | BOONE                 | 1,597                                    | 3,848                              | 373              | 5   | 7                                       | 5,830                          |
|           | CALLAWAY              | 576                                      | 1,207                              | 101              | 1   | 4                                       | 1,889                          |
|           | CLARK                 | 105                                      | 236                                | 33               | 1   | 1                                       | 376                            |
|           | COLE                  | 879                                      | 1,919                              | 162              | 1   | 8                                       | 2,969                          |
|           | GASCONADE             | 164                                      | 429                                | 42               | 0   | 1                                       | 636                            |
|           | HOWARD                | 90                                       | 320                                | 45               | 0   | 1                                       | 456                            |
|           | KNOX                  | 32                                       | 110                                | 21               | 0   | 1                                       | 164                            |
|           | LEWIS                 | 101                                      | 279                                | 23               | 0   | 2                                       | 405                            |
|           | LINCOLN               | 783                                      | 1,555                              | 135              | 2   | 4                                       | 2,479                          |
|           | MACON                 | 174                                      | 473                                | 64               | 0   | 4                                       | 715                            |
|           | MARION                | 415                                      | 1,039                              |                  |   | 4                                       |                                |
|           |                       | 166                                      | 1,039                              | 42               |   | -                                       | ,                              |
|           | MONITEAU<br>MONROE    | 100                                      | 261                                | 28               | 0   | 3<br>2                                  | 655<br>395                     |
|           |                       |  |                                    | 39               |   |   |                                |
|           | MONTGOMERY            | 186                                      | 362                                |                  |   | 0                                       |                                |
|           | OSAGE<br>PIKE         | 85<br>229                                | 242<br>564                         | 28<br>41         |   | 0                                       |                                |
|           |                       |  |                                    |                  |   | 2                                       | 838                            |
|           | RALLS<br>BANDOLDH     | 80                                       | 256                                | 26               |   | 1                                       | 363                            |
|           | RANDOLPH              | 389                                      | 948                                | 83               |   | 6                                       | 1,426                          |
|           | SCHUYLER<br>SCOTI AND | 70                                       | 159                                | 14               |   | 1                                       | 244                            |
|           | SCOTLAND              | 66<br>76                                 | 177                                | 29               |   | 4                                       | 276                            |
|           | SHELBY                | 76<br>484                                | 230                                | 21               | 0   | 0                                       | 327                            |
|           | WARREN                | 481                                      | 971                                | 80               |   | 4                                       | 1,537                          |
| CE DECION | NE TOTAL              | 7,534                                    | 17,537                             | 1,660            |   | 63                                      | 26,810                         |
| SE REGION | BOLLINGER             | 222                                      | 493                                | 56               |   | 0                                       |                                |
|           | BUTLER                | 1,068                                    | 2,018                              | 146              |   | 9                                       | 3,241                          |
|           | CAPE GIRARDEAU        | 953                                      | 2,169                              | 159              |   | 4                                       | 3,286                          |
|           | CARTER                | 113                                      | 323                                | 21               | 1   | 1                                       | 459                            |
|           | CRAWFORD              | 522                                      | 927                                | 60               |   | 4                                       | 1,515                          |
|           | DENT                  | 292                                      | 607                                | 58               |   | 0                                       |                                |
|           | DUNKLIN               | 948                                      | 1,773                              | 74               |   | 0                                       | 2,796                          |
|           | HOWELL                | 781                                      | 1,840                              | 141              | 2   | 3                                       |                                |
|           | IRON                  | 186                                      | 451                                | 28               |   | 0                                       | 665                            |
|           | MADISON               | 215                                      | 502                                | 41               |   | 2                                       |                                |
|           | MARIES                | 115                                      | 213                                | 11               | 1   | 0                                       | 340                            |

#### TABLE 12 MHK, MHF AND TMH FAMILIES AUGUST 2016

|           |                 | NON-CHIP CHILD<br>AND PARENT | NON-CHIP<br>CHILD ONLY | CHIP     | CHIP/NON-CHIP<br>CHILD AND | CHIP/NON-CHIP<br>CHILD ONLY | TOTAL<br>FAMILIES |
|-----------|-----------------|------------------------------|------------------------|----------|----------------------------|-----------------------------|-------------------|
|           |                 | FAMILIES                     | FAMILIES               | FAMILIES | PARENT FAMILIES            | FAMILIES                    | RECEIVING         |
| SE REGION | MISSISSIPPI     | 322                          | 694                    | 36       | 0                          | 2                           | 1,054             |
|           | NEW MADRID      | 379                          | 854                    | 52       | 2                          | 6                           | 1,293             |
|           | OREGON          | 221                          | 502                    | 49       | 0                          | 2                           | 774               |
|           | PEMISCOT        | 634                          | 994                    | 42       | 1                          | 2                           | 1,673             |
|           | PERRY           | 249                          | 520                    | 43       | 0                          | 0                           | 812               |
|           | PHELPS          | 657                          | 1,382                  | 107      | 1                          | 5                           | 2,152             |
|           | PULASKI         | 606                          | 1,150                  | 108      | 2                          | 3                           | 1,869             |
|           | REYNOLDS        | 112                          | 249                    | 21       | 0                          | 0                           | 382               |
|           | RIPLEY          | 352                          | 700                    | 60       | 0                          | 2                           | 1,114             |
|           | ST FRANCOIS     | 1,222                        | 2,400                  | 147      | 1                          | 4                           | 3,774             |
|           | STE GENEVIEVE   | 269                          | 517                    | 29       | 0                          | 2                           | 817               |
|           | SCOTT           | 950                          | 1,820                  | 97       | 3                          | 4                           | 2,874             |
|           | SHANNON         | 174                          | 377                    | 34       | 0                          | 0                           | 585               |
|           | STODDARD        | 523                          | 1,178                  | 125      | 6                          | 2                           | 1,834             |
|           | TEXAS           | 442                          | 843                    | 64       | 1                          | 1                           | 1,351             |
|           | WASHINGTON      | 531                          | 1,115                  | 57       | 3                          | 0                           | 1,706             |
|           | WAYNE           | 253                          | 580                    | 39       | 1                          | 3                           | 876               |
|           | WRIGHT          | 426                          | 881                    | 80       | 0                          | 1                           | 1,388             |
|           | SE TOTAL        | 13,737                       | 28,072                 | 1,985    | 30                         | 62                          | 43,886            |
| SW REGION | BARRY           | 571                          | 1,438                  | 85       | 1                          | 4                           | 2,099             |
|           | BARTON          | 192                          | 461                    | 34       | 0                          | 1                           | 688               |
|           | BATES           | 217                          | 470                    | 48       | 0                          | 1                           | 736               |
|           | BENTON          | 293                          | 612                    | 39       | 0                          | 3                           | 947               |
|           | CAMDEN          | 531                          | 1,388                  | 135      | 1                          | 5                           | 2,060             |
|           | CEDAR           | 215                          | 553                    | 38       | 0                          | 1                           | 807               |
|           | CHRISTIAN       | 962                          | 2,500                  | 272      | 4                          | 13                          | 3,751             |
|           | DADE            | 124                          | 282                    | 23       | 0                          | 5                           | 434               |
|           | DALLAS          | 268                          | 574                    | 68       | 0                          | 3                           | 913               |
|           | DOUGLAS         | 223                          | 572                    | 58       | 0                          | 1                           | 854               |
|           | GREENE          | 3,908                        | 8,566                  | 637      | 12                         | 18                          | 13,141            |
|           | HENRY           | 320                          | 781                    | 61       | 1                          | 3                           | 1,166             |
|           | HICKORY         | 148                          | 281                    | 28       | 0                          | 1                           | 458               |
|           | JASPER          | 1,884                        | 4,857                  | 260      | 5                          | 16                          | 7,022             |
|           | LACLEDE         | 634                          | 1,470                  | 119      | 2                          | 9                           | 2,234             |
|           | LAWRENCE        | 648                          | 1,485                  | 98       | 2                          | 3                           | 2,236             |
|           | MCDONALD        | 403                          | 1,103                  | 52       | 1                          | 1                           | 1,560             |
|           | MILLER          | 424                          | 965                    | 78       | 0                          | 2                           | 1,469             |
|           | MORGAN          | 320                          | 751                    | 72       | 0                          | 4                           | 1,147             |
|           | NEWTON          | 789                          | 2,072                  | 152      | 1                          | 10                          | 3,024             |
|           | OZARK           | 195                          | 507                    | 43       | 0                          | 1                           | 746               |
|           | POLK            | 465                          | 1,081                  | 83       |                            | 3                           | 1,634             |
|           | ST CLAIR        | 150                          | 299                    | 24       | 1                          | 0                           | 474               |
|           | STONE           | 407                          | 937                    | 79       | 0                          | 1                           | 1,424             |
|           | TANEY           | 818                          | 2,291                  | 203      | 4                          | 8                           | 3,324             |
|           | VERNON          | 307                          | 743                    | 62       | 0                          | 0                           | 1,112             |
|           | WEBSTER         | 528                          | 1,273                  | 100      | 2                          | 3                           | 1,906             |
|           | SW TOTAL        | 15,944                       | 38,312                 | 2,951    | 39                         | 120                         | 57,366            |
| KC REGION | ANDREW          | 155                          | 369                    | 26       |                            | 1                           | 551               |
|           | BUCHANAN        | 1,663                        | 3,119                  | 173      | 5                          | 8                           | 4,968             |
|           | CLAY            | 2,214                        | 4,854                  | 420      | 14                         | 20                          | 7,522             |
|           | DE KALB         | 93                           | 228                    | 23       | 1                          | 0                           | 345               |
|           | JACKSON         | 11,728                       | 23,475                 | 1,461    | 25                         | 64                          | 36,753            |
|           | PLATTE          | 734                          | 1,488                  | 138      | 2                          | 9                           | 2,371             |
|           | KC TOTAL        | 16,587                       | 33,533                 | 2,241    | 47                         | 102                         | 52,510            |
|           | FRANKLIN        | 1,351                        | 2,665                  | 198      | 4                          | 16                          | 4,234             |
|           | JEFFERSON       | 2,701                        | 5,207                  | 468      | 14                         | 17                          | 8,407             |
|           | ST CHARLES      | 2,457                        | 5,382                  | 514      | 7                          | 23                          | 8,383             |
|           | ST LOUIS COUNTY | 10,927                       | 24,195                 | 1,617    | 19                         | 38                          | 36,796            |
|           | ST LOUIS CITY   | 7,286                        | 13,139                 | 454      | 6                          | 17                          | 20,902            |
|           | STL TOTAL       | 24,722                       | 50,588                 | 3,251    | 50                         | 111                         | 78,722            |
| UNKNOWN   |                 | 98                           | 87                     | 4        | 0                          | 0                           | 189               |
| STATEWIDE |                 | 84,110                       | 180,775                | 13,180   | 197                        | 509                         | 278,771           |

# TABLE 13 FAMILY MO HEALTHNET CHILDREN AUGUST 2016

|            |                      | NON CHIP       | CHIP        | CHIP         |               |     |              | TOTAL          |
|------------|----------------------|----------------|-------------|--------------|---------------|-----|--------------|----------------|
|            |                      | POVERTY        | NON-PREMIUM | PREMIUM      | MHF           | TMH | NEWBORNS     | CHILDREN       |
| NW REGION  | ATCHISON             | 237            | 0           | 21           | 95            | 0   | 53           | 406            |
|            | CALDWELL             | 516            | 3           | 46           | 232           | 0   | 111          | 908            |
|            | CARROLL<br>CASS      | 450<br>4,393   | 0<br>36     | 48<br>485    | 228           | 0   | 94<br>892    | 820            |
|            | CHARITON             | 4,393          | 36          | 485          | 2,546<br>207  | 0   | 77           | 8,352<br>705   |
|            | CLINTON              | 856            | 4           | 83           | 533           | 0   | 191          | 1.667          |
|            | COOPER               | 988            | 4           | 90           | 395           | 0   | 188          | 1,665          |
|            | DAVIESS              | 548            | 2           | 50           | 269           | 0   | 113          | 982            |
|            | GENTRY               | 380            | 5           | 51           | 154           | 0   | 80           | 670            |
|            | GRUNDY               | 552            | 1           | 49           | 312           | 0   | 155          | 1,069          |
|            | HARRISON             | 659            | 4           | 69           | 237           | 0   | 132          | 1,101          |
|            | HOLT                 | 238            | 1           | 21           | 80            | 0   | 44           | 384            |
|            | JOHNSON              | 1,987          | 7           | 161          | 1,162         | 0   | 434          | 3,751          |
|            | LAFAYETTE            | 1,673          | 9           | 167          | 947           | 0   | 356          | 3,152          |
|            | LINN                 | 669            | 2           | 53           | 349           | 0   | 162          | 1,235          |
|            | LIVINGSTON           | 685            | 5           | 67           | 346           | 0   | 165          | 1,268          |
|            | MERCER               | 154            | 0           | 14           | 102           | 0   | 29           | 299            |
|            | NODAWAY              | 675            | 6           | 97           | 276           | 0   | 155          | 1,209          |
|            | PETTIS               | 3,349          | 7           | 243          | 1,762         | 0   | 686          | 6,047          |
|            | PUTNAM               | 267            | 2           | 25           | 117           | 0   | 65           | 476            |
|            | RAY                  | 1,021          | 8           | 79           | 630           | 0   | 253          | 1,991          |
|            | SALINE               | 1,401          | 5           | 99           | 747           | 0   | 294          | 2,546          |
|            | SULLIVAN             | 371            | 0           | 14           | 247           | 0   | 89           | 721            |
|            | WORTH                | 93             | 0           | 15           | 52            | 0   | 17           | 177            |
| NE REGION  | NW TOTAL<br>ADAIR    | 22,535         | 112<br>8    | 2,094<br>147 | 12,025<br>603 | 0   | 4,835<br>327 | 41,601         |
| INE REGION | AUDRAIN              | 1,302<br>1,421 | 12          | 122          | 761           | 0   | 355          | 2,387<br>2,671 |
|            | BOONE                | 6,722          | 29          | 657          | 3,501         | 0   | 1,611        | 12,520         |
|            | CALLAWAY             | 2,224          | 0           | 192          | 1,144         | 0   | 453          | 4,013          |
|            | CLARK                | 413            | 3           | 59           | 212           | 0   | 90           | 777            |
|            | COLE                 | 3.294          | 14          | 299          | 2,103         | 0   | 780          | 6.490          |
|            | GASCONADE            | 835            | 6           | 74           | 326           | 0   | 153          | 1,394          |
|            | HOWARD               | 562            | 4           | 79           | 215           | 0   | 107          | 967            |
|            | KNOX                 | 228            | 0           | 40           | 61            | 0   | 40           | 369            |
|            | LEWIS                | 488            | 1           | 52           | 201           | 0   | 109          | 851            |
|            | LINCOLN              | 2,711          | 26          | 226          | 1,746         | 0   | 643          | 5,352          |
|            | MACON                | 874            | 4           | 123          | 355           | 0   | 171          | 1,527          |
|            | MARION               | 1,813          | 13          | 142          | 898           | 0   | 419          | 3,285          |
|            | MONITEAU             | 858            |             | 79           |               |     |              | 1,431          |
|            | MONROE               | 425            | 3           | 48           | 232           | 0   | 110          | 818            |
|            | MONTGOMERY           | 648            | 2           | 71           | 401           | 0   | 130          | 1,252          |
|            | OSAGE                | 404            | 12          | 45           | 194           | 0   | 94           | 749            |
|            | PIKE                 | 1,046          | 3           | 85           | 449           | 0   | 239          | 1,822          |
|            | RALLS                | 418            | 0           | 58           | 185           | 0   | 72           | 733            |
|            | RANDOLPH<br>SCHUYLER | 1,633<br>267   | 8<br>0      | 174<br>26    | 841<br>159    | 0   | 356<br>59    | 3,012<br>511   |
|            | SCOTLAND             | 297            | 0           | 52           | 148           | 0   | 51           | 548            |
|            | SHELBY               | 416            |             | 41           | 145           | 0   | 83           | 690            |
|            | WARREN               | 1,682          | 1           | 158          | 1,177         | 0   | 338          | 3,356          |
|            | NE TOTAL             | 30.981         | 159         | 3,049        | 16,402        | 0   | 6,934        | 57,525         |
| SE REGION  | BOLLINGER            | 902            | 6           | 99           | 488           | 0   | 187          | 1,682          |
|            | BUTLER               | 3,404          | 11          | 271          | 2,205         | 0   | 809          | 6,700          |
|            | CAPE GIRARDEAU       | 3,728          | 13          | 291          | 2,171         | 0   | 915          | 7,118          |
|            | CARTER               | 592            | 2           | 42           | 236           | 0   | 111          | 983            |
|            | CRAWFORD             | 1,675          | 5           | 122          | 1,067         | 0   | 378          | 3,247          |
|            | DENT                 | 1,099          | 5           | 113          | 629           | 0   | 234          | 2,080          |
|            | DUNKLIN              | 2,825          | 8           | 130          | 2,417         | 0   | 722          | 6,102          |
|            | HOWELL               | 3,270          | 7           | 282          | 1,768         | 0   | 717          | 6,044          |
|            | IRON                 | 773            | 0           | 49           | 405           | 0   | 166          | 1,393          |
|            | MADISON              | 900            | 7           | 71           | 462           | 0   | 174          | 1,614          |
|            | MARIES               | 402            | 2           | 27           | 224           | 0   | 86           | 741            |

# TABLE 13 FAMILY MO HEALTHNET CHILDREN AUGUST 2016

|             |                      | NON CHIP      | CHIP        | CHIP        |               |     |               | TOTAL           |
|-------------|----------------------|---------------|-------------|-------------|---------------|-----|---------------|-----------------|
| SE REGION   | MICCICCIDDI          | POVERTY       | NON-PREMIUM | PREMIUM     | MHF           | TMH | NEWBORNS      | CHILDREN        |
| SE REGION   | MISSISSIPPI          | 1,166         | 6           | 57          | 726           | 0   | 228           | 2,183           |
|             | NEW MADRID<br>OREGON | 1,414<br>903  | 5<br>9      | 90          | 902<br>517    | 0   | 294<br>194    | 2,705<br>1.703  |
|             | PEMISCOT             | 1,658         | 5           | 70          | 1,511         | 0   | 425           | 3,669           |
|             | PERRY                | 914           | 0           | 82          | 538           | 0   | 214           | 1,748           |
|             | PHELPS               | 2.382         | 8           | 205         | 1,358         | 0   | 523           | 4.476           |
|             | PULASKI              | 2,362         | 16          | 205         | 1,254         | 0   | 411           | 3,896           |
|             | REYNOLDS             | 453           | 0           | 36          | 231           | 0   | 83            | 803             |
|             | RIPLEY               | 1.211         | 3           | 106         | 740           | 0   | 281           | 2,341           |
|             | ST FRANCOIS          | 3,983         | 8           | 251         | 2,565         | 0   | 891           | 7,698           |
|             | STE GENEVIEVE        | 892           | 2           | 51          | 543           | 0   | 165           | 1,653           |
|             | SCOTT                | 2.932         | 9           | 175         | 2,206         | 0   | 635           | 5,957           |
|             | SHANNON              | 704           | 0           | 59          | 355           | 0   | 120           | 1,238           |
|             | STODDARD             | 1,970         | 13          | 232         | 1,123         | 0   | 456           | 3,794           |
|             | TEXAS                | 1,540         | 2           | 120         | 949           | 0   | 335           | 2,946           |
|             | WASHINGTON           | 1,831         | 7           | 104         | 1,132         | 0   | 403           | 3,477           |
|             | WAYNE                | 1,011         | 8           | 72          | 540           | 0   | 211           | 1,842           |
|             | WRIGHT               | 1,650         | 4           | 171         | 916           | 0   | 320           | 3,061           |
|             | SE TOTAL             | 48,193        | 171         | 3,664       | 30,178        | 0   | 10,688        | 92,894          |
| SW REGION   | BARRY                | 2,680         | 10          | 150         | 1,329         | 0   | 519           | 4,688           |
|             | BARTON               | 903           | 6           | 68          | 403           | 0   | 166           | 1,546           |
|             | BATES                | 874           | 2           | 93          | 463           | 0   | 184           | 1,616           |
|             | BENTON               | 1,091         | 5           | 83          | 562           | 0   | 202           | 1,943           |
|             | CAMDEN               | 2,534         | 13          | 228         | 1,062         | 0   | 457           | 4,294           |
|             | CEDAR                | 1,063         | 8           | 67          | 476           | 0   | 187           | 1,801           |
|             | CHRISTIAN            | 4,677         | 18          | 524         | 1,925         | 0   | 912           | 8,056           |
|             | DADE                 | 563           | 4           | 52          | 237           | 0   | 72            | 928             |
| [<br>]      | DALLAS               | 1,029         | 5           | 136         | 564           | 0   | 215           | 1,949           |
|             | DOUGLAS              | 1,090         | 6           | 101         | 485           | 0   | 187           | 1,869           |
|             | GREENE               | 15,313        | 57          | 1,184       | 7,931         | 0   | 3,664         | 28,149          |
|             | HENRY                | 1,389         | 9           | 115         | 691           | 0   | 294           | 2,498           |
|             | HICKORY              | 528           | 9           | 42          | 265           | 0   | 96            | 940             |
|             | JASPER               | 8,477         | 20          | 472         | 4,463         | 0   | 1,946         | 15,378          |
|             | LACLEDE              | 2,689         | 14          | 256         | 1,337         | 0   | 656           | 4,952           |
|             | LAWRENCE             | 2,821         | 16          | 196         | 1,417         | 0   | 584           | 5,034           |
|             | MCDONALD             | 2,128         | 4           | 105         | 1,032         | 0   | 385           | 3,654           |
|             | MILLER               | 1,717         | 10          | 161         | 837           | 0   | 361           | 3,086           |
|             | MORGAN               | 1,373         | 4           | 143         | 694           | 0   | 253           | 2,467           |
|             | NEWTON               | 3,831         |             | 289         | ,             | 0   |               | 6,838           |
|             | OZARK                | 905           | 5           | 80          | 392           | 0   | 132           | 1,514           |
|             | POLK                 | 2,070         | 11          | 160         | 998           | 0   | 381           | 3,620           |
|             | ST CLAIR             | 559           | 0           | 43          | 304           | 0   | 110           | 1,016           |
|             | STONE                | 1,773         | 4           | 152         | 780           | 0   | 286           | 2,995           |
|             | TANEY                | 4,148         | 24          | 357         | 1,638         | 0   | 806           | 6,973           |
|             | VERNON               | 1,354         | 2           | 121         | 675<br>1 005  | 0   | 321           | 2,473           |
|             | WEBSTER              | 2,463         | 8           | 194         | 1,095         | 0   | 468           | 4,228           |
| KC REGION   | SW TOTAL<br>ANDREW   | 70,042<br>632 | 297<br>4    | 5,572<br>53 | 33,857<br>348 | 0   | 14,737<br>147 | 124,505         |
| NO NEGION   | BUCHANAN             | 5,212         | 9           | 315         | 3,756         | 0   | 1,479         | 1,184<br>10,771 |
|             | CLAY                 | 8,624         | 46          | 832         | 4,708         | 0   | 1,479         | 16,044          |
|             | DE KALB              | 415           | 2           | 36          | 198           | 0   | 1,034         | 756             |
|             | JACKSON              | 40,388        | 178         | 2,606       | 29,124        | 0   | 9,350         | 81,646          |
|             | PLATTE               | 2,542         | 176         | 2,606       | 1,479         | 0   | 9,330         | 4,912           |
|             | KC TOTAL             | 57,813        | 250         | 4,117       | 39,613        | 0   | 13,520        | 115,313         |
|             | FRANKLIN             | 4,760         | 250<br>15   | 382         | 2,664         | 0   | 1,186         | 9,007           |
| STERESION . | JEFFERSON            | 8,925         | 39          | 832         | 5,212         | 0   | 2,132         | 17,140          |
|             | ST CHARLES           | 9,317         | 53          | 945         | 5,034         | 0   | 2,132         | 17,140          |
|             | ST LOUIS COUNTY      | 41,058        | 139         | 2,769       | 25,137        | 0   | 9,016         | 78,119          |
|             | ST LOUIS CITY        | 21,441        | 49          | 765         | 17,895        | 0   | 5,658         | 45,808          |
|             | STL TOTAL            | 85,501        | 295         | 5,693       | 55,942        | 0   | 20,082        | 167,513         |
| UNKNOWN     | JIE TOTAL            | 141           | 293         | 10          | 170           |     | 20,082        | 324             |
| STATEWIDE   |                      | 315,206       | 1,284       | 24,199      |               | 0   |               | 599,675         |
|             |                      | 5.5,200       | 1,207       | ==,100      | .00,107       | 0   | . 5,7 55      | 555,57          |

## TABLE 14 FAMILY MO HEALTHNET PARENTS/CARETAKERS AUGUST 2016

| MERCI NODAY PETTIS PUTNA RAY SALINI SULLIY WORT NW TO NE REGION ADAIR BOONI CALLA CLARA COLE GASCO HOWA KNOX  | WELL OLL ITON ON ER SS RY DY ISON SON ZETTE GSTON ER WAY S | 68<br>129<br>131<br>1,287<br>101<br>262<br>222<br>129<br>89<br>178<br>131<br>46<br>611<br>476<br>187<br>202<br>45 | 0<br>0<br>0<br>0<br>0<br>0<br>0<br>0<br>0<br>0<br>0<br>0 | 19<br>34<br>32<br>326<br>26<br>81<br>69<br>38<br>19<br>60<br>50<br>11 | 27<br>55<br>33<br>385<br>32<br>83<br>80<br>62<br>39<br>67<br>57<br>19 | 23<br>33<br>67<br>491<br>44<br>86<br>127<br>38<br>42<br>46<br>58<br>21 | 137<br>251<br>263<br>2,489<br>203<br>512<br>498<br>267<br>189<br>351<br>296 |
|---|--|---|--|---|---|--|---|
| CARRO CASS CHARI CLINTO COOPI DAVIE GENTE GRUNI HARRI HOLT JOHNS LAFAY LINN LIVING MERCI NODA' PETTIS PUTNA RAY SALINI SULLI WORT NW TO NE REGION ADAIR AUDRA BOONI CALLA CLARA COLE GASCO HOWA | OLL  ITON ON ER SS RY DY ISON SON ZETTE GSTON ER WAY S     | 131<br>1,287<br>101<br>262<br>222<br>129<br>89<br>178<br>131<br>46<br>611<br>476<br>187<br>202<br>45              | 0<br>0<br>0<br>0<br>0<br>0<br>0<br>0<br>0<br>0           | 32<br>326<br>26<br>81<br>69<br>38<br>19<br>60<br>50<br>11             | 33<br>385<br>32<br>83<br>80<br>62<br>39<br>67<br>57                   | 67<br>491<br>44<br>86<br>127<br>38<br>42<br>46<br>58                   | 263<br>2,489<br>203<br>512<br>498<br>267<br>189<br>351                      |
| CASS CHARI CLINTO COOPI DAVIE GENTF GRUNI HARRI HOLT JOHNS LAFAY LINN LIVING MERCI NODA' PETTIS PUTNA RAY SALINI SULLIV WORT NW TC NE REGION ADAIR AUDRA BOONI CALLA CLARA COLE GASCO HOWA      | ITON ON ER SS RY DY ISON SON /ETTE GSTON ER WAY S          | 1,287<br>101<br>262<br>222<br>129<br>89<br>178<br>131<br>46<br>611<br>476<br>187<br>202<br>45                     | 0<br>0<br>0<br>0<br>0<br>0<br>0<br>0<br>0                | 326<br>26<br>81<br>69<br>38<br>19<br>60<br>50<br>11                   | 385<br>32<br>83<br>80<br>62<br>39<br>67<br>57                         | 491<br>44<br>86<br>127<br>38<br>42<br>46<br>58                         | 2,489<br>203<br>512<br>498<br>267<br>189<br>351                             |
| CHARI CLINTO COOP DAVIE GENTH GRUNI HARRI HOLT JOHNS LAFAY LINN LIVING MERCI NODA' PETTIS PUTNA RAY SALINI SULLIV WORT NW TC NE REGION ADAIR AUDRA BOONI CALLA CLARA COLE GASCO HOWA            | ITON ON ER SS RY DY ISON SON /ETTE GSTON ER WAY S          | 101<br>262<br>222<br>129<br>89<br>178<br>131<br>46<br>611<br>476<br>187<br>202<br>45                              | 0<br>0<br>0<br>0<br>0<br>0<br>0<br>0                     | 26<br>81<br>69<br>38<br>19<br>60<br>50<br>11                          | 32<br>83<br>80<br>62<br>39<br>67<br>57                                | 44<br>86<br>127<br>38<br>42<br>46<br>58                                | 203<br>512<br>498<br>267<br>189<br>351<br>296                               |
| CLINTO COOPI DAVIE GENTH GRUNI HARRI HOLT JOHNS LAFAY LINN LIVING MERCI NODA' PETTIS PUTNA RAY SALINI SULLIV WORT NW TC NE REGION ADAIR AUDRA BOONI CALLA CLARA COLE GASCO HOWA                 | ON ER SS RY DY ISON SON FETTE GSTON ER WAY S               | 262<br>222<br>129<br>89<br>178<br>131<br>46<br>611<br>476<br>187<br>202<br>45                                     | 0<br>0<br>0<br>0<br>0<br>0<br>0                          | 81<br>69<br>38<br>19<br>60<br>50<br>11                                | 83<br>80<br>62<br>39<br>67<br>57                                      | 86<br>127<br>38<br>42<br>46<br>58<br>21                                | 512<br>498<br>267<br>189<br>351<br>296                                      |
| COOP DAVIE GENTH GRUNI HARRI HOLT JOHNS LAFAY LINN LIVING MERCI NODAY PETTIS PUTNA RAY SALINI SULLIV WORT NW TC NE REGION ADAIR AUDRA BOONI CALLA CLARA COLE GASCO HOWA                         | ER SS RY DY ISON SON FETTE GSTON ER WAY S                  | 222<br>129<br>89<br>178<br>131<br>46<br>611<br>476<br>187<br>202<br>45  | 0<br>0<br>0<br>0<br>0<br>0<br>0                          | 69<br>38<br>19<br>60<br>50<br>11                                      | 80<br>62<br>39<br>67<br>57  | 127<br>38<br>42<br>46<br>58<br>21                                      | 498<br>267<br>189<br>351<br>296   |
| DAVIE GENTF GRUNI HARRI HOLT JOHNS LAFAY LINN LIVING MERCI NODA' PETTIS PUTNA RAY SALINI SULLIV WORT NW TC NE REGION ADAIR AUDRA BOONI CALLA CLARA COLE GASCO HOWA                              | SS RY DY ISON SON CETTE SSTON ER WAY S                     | 129<br>89<br>178<br>131<br>46<br>611<br>476<br>187<br>202<br>45   | 0<br>0<br>0<br>0<br>0<br>0                               | 38<br>19<br>60<br>50<br>11<br>148                                     | 62<br>39<br>67<br>57<br>19  | 38<br>42<br>46<br>58<br>21   | 267<br>189<br>351<br>296  |
| GENTE GRUNI HARRI HOLT JOHNS LAFAY LINN LIVING MERCI NODAY PETTIS PUTNA RAY SALINI SULLIV WORT NW TC NE REGION ADAIR AUDRA BOONI CALLA CLARA COLE GASCO HOWA                                    | RY DY ISON SON YETTE GSTON ER WAY S                        | 89<br>178<br>131<br>46<br>611<br>476<br>187<br>202<br>45  | 0<br>0<br>0<br>0<br>0                                    | 19<br>60<br>50<br>11<br>148   | 39<br>67<br>57<br>19  | 42<br>46<br>58<br>21   | 189<br>351<br>296   |
| GRUNI HARRI HOLT JOHNS LAFAY LINN LIVING MERCI NODAI PETTIS PUTNA RAY SALINI SULLIV WORT NW TC NE REGION ADAIR AUDRA BOONI CALLA CLARA COLE GASCO HOWA  | DY ISON SON FETTE SSTON ER WAY S                           | 178<br>131<br>46<br>611<br>476<br>187<br>202<br>45  | 0<br>0<br>0<br>0   | 60<br>50<br>11<br>148   | 67<br>57<br>19  | 46<br>58<br>21   | 351<br>296  |
| HARRI HOLT JOHNS LAFAY LINN LIVING MERCI NODAI PETTIS PUTNA RAY SALINI SULLIV WORT NW TO NE REGION ADAIR AUDRA BOONI CALLA CLARA COLE GASCO HOWA  | SON SON FETTE SSTON ER WAY S                               | 131<br>46<br>611<br>476<br>187<br>202<br>45   | 0 0  | 50<br>11<br>148   | 57<br>19  | 58<br>21   | 296   |
| HOLT JOHNS LAFAY LINN LIVING MERCI NODAI PETTIS PUTNA RAY SALINI SULLIN WORT NW TO NE REGION ADAIR AUDRA BOONI CALLA CLARA COLE GASCO HOWA  | SON /ETTE  GSTON ER WAY S                                  | 46<br>611<br>476<br>187<br>202<br>45  | 0 0  | 11<br>148   | 19  | 21   |   |
| JOHNS LAFAY LINN LIVING MERCI NODA PETTIS PUTNA RAY SALINI SULLIN WORT NW TO NE REGION ADAIR BOONI CALLA CLARA COLE GASCO HOWA  | GSTON ER WAY S   | 611<br>476<br>187<br>202<br>45  | 0  | 148   |   |  | 071   |
| LAFAY LINN LIVING MERCI NODA' PETTIS PUTNA RAY SALINI SULLIN WORT NW TO NE REGION ADAIR BOONI CALLA CLARA COLE GASCO HOWA KNOX  | GSTON ER WAY S   | 476<br>187<br>202<br>45   | 0  |   | 171   | 000  |   |
| LINN LIVING MERCI NODA' PETTIS PUTNA RAY SALINI SULLIN WORT NW TC NE REGION ADAIR BOONI CALLA CLARA COLE GASCO HOWA KNOX  | GSTON<br>ER<br>WAY<br>S                                    | 187<br>202<br>45  | 0  | 134   |   | 238  | 1,168   |
| LIVING MERCI NODA' PETTIS PUTNA RAY SALINI SULLIN WORT NW TO NE REGION ADAIR AUDRA BOONI CALLA CLARA COLE GASCO HOWA KNOX   | ER<br>WAY<br>S   | 202<br>45   | -  |   | 153   | 185  | 948   |
| MERCI NODA NODA PETTIS PUTNA RAY SALINI SULLIN WORT NW TO NE REGION ADAIR AUDRA BOONI CALLA CLARA COLE GASCO HOWA KNOX  | ER<br>WAY<br>S   | 45  |  | 63  | 67  | 70   | 387   |
| NODAY PETTIS PUTNA RAY SALINI SULLIV WORT NW TO NE REGION ADAIR AUDRA BOON CALLA CLARA CLARA COLE GASCO HOWA KNOX   | WAY<br>S   |   | 0  | 54  | 71  | 77   | 404   |
| PETTIS PUTNA RAY SALINI SULLIV WORT NW TO NE REGION ADAIR AUDRA BOONI CALLA CLARA COLE GASCO HOWA KNOX  | S  | 161   | 0  | 12  | 6   | 17   | 80  |
| PUTNA RAY SALINI SULLI WORT NW TO NE REGION ADAIR AUDRA BOONI CALLA CLARA COLE GASCO HOWA KNOX  |  |   | 0  | 52  | 68  | 79   | 360   |
| RAY SALINI SULLIV WORT NW TO NE REGION ADAIR AUDR/ BOONI CALLA CLARI COLE GASCO HOWA KNOX   | A N /  | 781   | 0  | 224   | 278   | 323  | 1,606   |
| SALINI SULLIV WORT NW TO NE REGION ADAIR AUDR/ BOONI CALLA CLARI COLE GASCO HOWA KNOX   | HIVI   | 59  | 0  | 23  | 21  | 20   | 123   |
| SULLIV WORT NW TC NE REGION ADAIR AUDR/ BOONI CALLA CLARK COLE GASCO HOWA KNOX  |  | 340   | 0  | 96  | 101   | 130  | 667   |
| WORT NW TO NE REGION ADAIR AUDR/ BOONI CALLA CLARK COLE GASCO HOWA KNOX   | E  | 389   | 0  | 92  | 100   | 139  | 720   |
| NW TO NE REGION ADAIR AUDRA BOONI CALLA CLARA COLE GASCO HOWA KNOX  |  | 130   | 0  | 37  | 36  | 37   | 240   |
| NE REGION ADAIR AUDR/ BOONI CALLA CLARK COLE GASCO HOWA KNOX  |  | 32  | 0  | 8   | 7   | 10   | 57  |
| AUDR/ BOONI CALLA CLARK COLE GASCO HOWA KNOX  |  | 5,186   | 0  | 1,708   | 2,018   | 2,401  | 12,313  |
| BOON CALLA CLARK COLE GASCO HOWA KNOX   | 1  | 398   | 0  | 134   | 160   | 140  | 832   |
| CALLA CLARK COLE GASCO HOWA KNOX  |  | 404   | 0  | 115   | 143   | 150  | 812   |
| CLARM<br>COLE<br>GASCO<br>HOWA<br>KNOX  |  | 1,781   | 0  | 560   | 666   | 1,028  | 4,035   |
| COLE<br>GASCO<br>HOWA<br>KNOX   |  | 646   | 0  | 176   | 197   | 291  | 1,310   |
| GASCO<br>HOWA<br>KNOX   | <  | 120   | 0  | 24  | 40  | 38   | 222   |
| HOWA<br>KNOX  |  | 973   | 0  | 300   | 330   | 452  | 2,055   |
| KNOX  |  | 188   | 0  | 48  | 69  | 92   | 397   |
|   |  | 99  | 0  | 44  | 47  | 72   | 262   |
|   |  | 40  | 0  | 19  | 20  | 17   | 96  |
| LEWIS   |  | 113   | 0  | 31  | 60  | 50   | 254   |
| LINCO   |  | 893   | 0  | 239   | 262   | 332  | 1,726   |
| MACO  |  | 198   | 0  | 66  | 80  | 100  | 444   |
| MARIC   |  | 462   | 0  | 167   | 187   |  | ,-  |
| MONIT   |  | 188   | 0  | 51  | 65  | 80   | 384   |
| MONR  |  | 114   | 0  | 58  | 53  | 53   | 278   |
|   | GOMERY   | 209   | 0  | 49  | 43  | 77   | 378   |
| OSAGI   | E  | 97  | 0  | 32  | 41  | 46   | 216   |
| PIKE  |  | 250   | 0  | 96  | 109   | 124  | 579   |
| RALLS   |  | 91  | 0  | 28  | 36  | 55   | 210   |
| RANDO   |  | 440   | 0  | 125   | 150   |  | 970   |
| SCHU'   |  | 74  | 0  | 23  | 26  | 29   | 152   |
| SCOTI   |  | 58  | 0  | 20  | 25  | 27<br>47   | 130   |
| SHELE   |  | 91<br>530   | 0  | 27  | 38<br>139   | 206  | 203<br>1,014  |
| WARR  |  |   | -  | 139   |   |  |   |
| NE TO   |  | 3,457<br>265  | 0  | 2,571<br>60   | 2,986<br>68   | 4,017  | 18,031<br>509   |
| SE REGION BOLLIN  |  | 265<br>1,228  | 0  | 316   | 327   | 116<br>373   | 2,244   |
|   |  | 1,228<br>1,077  | 0  | 316   | 401   | 520  | 2,244   |
| CAPE  |  | 126   | 0  | 329   | 52  | 520<br>76  | 2,327   |
| CRAW  |  | 601   | 0  | 122   | 150   | 76<br>171  | 1,044   |
| DENT  |  | 349   | 0  | 84  | 116   | 171  | 681   |
| DUNKI   | FORD   | 349   | 0  | 221   | 257   | 325  | 1,872   |
| HOWE  |  |   | 0  | 279   |   | 325  |   |
|   | LIN  | 901   | _  |   | 335   |  | 1,819<br>425  |
| IRON  | LIN  | 227   |  |   |   | 77   | 4.76  |
| MADIS<br>MARIE  | LIN  | 237<br>258  | 0  | 52<br>60  | 59<br>63  | 77<br>103  | 484   |

# TABLE 14 FAMILY MO HEALTHNET PARENTS/CARETAKERS AUGUST 2016

|            |                 |              |     |             | EXTENDED<br>WOMEN'S | UNINSURED<br>WOMEN'S | TOTAL<br>PARENTS/ |
|------------|-----------------|--------------|-----|-------------|---------------------|----------------------|-------------------|
|            |                 | MHF          | TMH | MPW         | HEALTH              | HEALTH               | CARETAKERS        |
| SE REGION  | MISSISSIPPI     | 344          | 0   | 97          | 95                  | 174                  | 710               |
|            | NEW MADRID      | 422          | 0   | 142         | 129                 | 165                  | 858               |
|            | OREGON          | 266          | 0   | 71          | 73                  | 91                   | 501               |
|            | PEMISCOT        | 685          | 0   | 137         | 146                 | 204                  | 1,172             |
|            | PERRY           | 287          | 0   | 64          | 82                  | 105                  | 538               |
|            | PHELPS          | 757          | 0   | 159         | 218                 | 271                  | 1,405             |
|            | PULASKI         | 693          | 0   | 169         | 188                 | 249                  | 1,299             |
|            | REYNOLDS        | 124          | 0   | 27          | 40                  | 49                   | 240               |
|            | RIPLEY          | 405          | 0   | 93          | 122                 | 117                  | 737               |
|            | ST FRANCOIS     | 1,392        | 0   | 342         | 379                 | 494                  | 2,607             |
|            | STE GENEVIEVE   | 262          | 0   | 67          | 70                  | 99                   | 498               |
|            | SCOTT           | 1,038        | 0   | 251         | 249                 | 379                  | 1,917             |
|            | SHANNON         | 209          | 0   | 47          | 47                  | 100                  | 403               |
|            | STODDARD        | 606          | 0   | 160         | 198                 | 247                  | 1,211             |
|            | TEXAS           | 528          | 0   | 124         | 156                 | 180                  | 988               |
|            | WASHINGTON      | 620          | 0   | 160         | 169                 | 227                  | 1,176             |
|            | WAYNE           | 300          | 0   | 103         | 86                  | 119                  | 608               |
|            | WRIGHT          | 497          | 0   | 128         | 140                 | 193                  | 958               |
|            | SE TOTAL        | 15,674       | 0   | 3,921       | 4,459               | 5,695                | 29,749            |
| SW REGION  | BARRY           | 660          | 0   | 205         | 212                 | 237                  | 1,314             |
|            | BARTON          | 213          | 0   | 60          | 55                  | 79                   | 407               |
|            | BATES           | 250          | 0   | 72          | 76                  | 106                  | 504               |
|            | BENTON          | 329          | 0   | 62          | 78                  | 111                  | 580               |
|            | CAMDEN          | 617          | 0   | 152         | 193                 | 257                  | 1,219             |
|            | CEDAR           | 246          | 0   | 98          | 77                  | 96                   | 517               |
|            | CHRISTIAN       | 1,093        | 0   | 337         | 437                 | 504                  | 2,371             |
|            | DALLAS          | 140          | 0   | 32          | 36                  | 39                   | 247               |
|            | DALLAS          | 336          | 0   | 77          | 89                  | 103                  | 605               |
|            | DOUGLAS         | 274          | 0   | 97<br>1,470 | 87<br>1,684         | 126<br>2.083         | 584<br>9,677      |
|            | GREENE<br>HENRY | 4,440<br>372 | 0   | 1,470       | 1,064               | 2,063                | 758               |
|            | HICKORY         | 164          | 0   | 35          | 39                  | 58                   | 296               |
|            | JASPER          | 2,128        | 0   | 716         | 763                 | 922                  | 4,529             |
|            | LACLEDE         | 738          | 0   | 239         | 290                 | 264                  | 1,531             |
|            | LAWRENCE        | 736          | 0   | 228         | 272                 | 241                  | 1,467             |
|            | MCDONALD        | 452          | 0   | 163         | 144                 | 126                  | 885               |
|            | MILLER          | 463          | 0   | 126         | 162                 | 182                  | 933               |
|            | MORGAN          | 373          | 0   | 94          | 119                 | _                    |                   |
|            | NEWTON          | 861          | 0   | 287         | 370                 | 389                  | 1,907             |
|            | OZARK           | 183          | 0   | 55          | 64                  | 87                   | 389               |
|            | POLK            | 550          | 0   | 148         | 160                 | 226                  | 1,084             |
|            | ST CLAIR        | 176          | 0   | 48          | 41                  | 53                   | 318               |
|            | STONE           | 470          | 0   | 115         | 145                 | 146                  | 876               |
|            | TANEY           | 926          | 0   | 344         | 401                 | 455                  | 2,126             |
|            | VERNON          | 344          | 0   | 113         | 129                 | 124                  | 710               |
|            | WEBSTER         | 598          | 0   | 196         | 215                 | 239                  | 1,248             |
|            | SW TOTAL        | 18,122       | 0   | 5,661       | 6,458               | 7,555                | 37,796            |
| KC REGION  | ANDREW          | 163          | 0   | 47          | 60                  | 59                   | 329               |
|            | BUCHANAN        | 1,870        | 0   | 476         | 591                 | 614                  | 3,551             |
|            | CLAY            | 2,449        | 0   | 684         | 860                 | 944                  | 4,937             |
|            | DE KALB         | 112          | 0   | 29          | 44                  | 36                   | 221               |
|            | JACKSON         | 12,778       | 0   | 3,078       | 3,529               | 4,722                | 24,107            |
|            | PLATTE          | 800          | 0   | 217         | 255                 | 291                  | 1,563             |
|            | KC TOTAL        | 18,172       | 0   | 4,531       | 5,339               | 6,666                | 34,708            |
| STL REGION | FRANKLIN        | 1,495        | 0   | 367         | 515                 | 559                  | 2,936             |
|            | JEFFERSON       | 3,031        | 0   | 768         | 965                 | 1,270                | 6,034             |
|            | ST CHARLES      | 2,700        | 0   | 688         | 895                 | 1,161                | 5,444             |
|            | ST LOUIS COUNTY | 11,676       | 0   | 3,163       | 3,739               | 6,791                | 25,369            |
|            | ST LOUIS CITY   | 7,788        | 0   | 1,803       | 2,089               | 4,570                | 16,250            |
|            | STL TOTAL       | 26,690       | 0   | 6,789       | 8,203               | 14,351               | 56,033            |
| UNKNOWN    |                 | 104          | 0   | 0           | 3                   | 26                   | 133               |
| STATEWIDE  |                 | 93,405       | 0   | 25,181      | 29,466              | 40,711               | 188,763           |

## TABLE 15 MHABD NON-BLIND APPLICATIONS FOR PERSONS < 65 YEARS OF AGE AUGUST 2016

|               |                   |          |          |                |          | DAYS     | S FOR APPL | ICATION F | RESOLUTIO | ON       |              |          |
|---------------|-------------------|----------|----------|----------------|----------|----------|------------|-----------|-----------|----------|--------------|----------|
|               |                   | #        | #        | PERCENT        | TOTAL    | 30 DAYS  | 31-45      | 46-90     | 91-105    | OVER     | % OVER       | AVERAGE  |
| NW DECICAL    | I A TOURISON      | APPROVED | REJECTED | REJECTED       | RESOLVED | OR LESS  | DAYS       | DAYS      | DAYS      | 105 DAYS |              | DAYS     |
| NW REGION     |                   | 4        | 10       | 71.4%          | 14       | 4        | 6          | 2         | 0         | 2        | 14.3%        |          |
|               | CALDWELL          | 4        | 3        | 42.9%          | 7        | 5        | 1          | 0         | 0         | 1        | 14.3%        |          |
|               | CARROLL           | 6        | 13       | 68.4%          | 19       | 8        | 4          | 1         | 2         | 4        | 31.6%        |          |
|               | CASS              | 38       | 81       | 68.1%          | 119      | 49       | 41         | 15        | 2         | 12       | 11.8%        | 50<br>47 |
|               | CHARITON          | 6        | 14       | 70.0%          | 20       | 8        | 7          | 3         | 0         | 2        | 10.0%        |          |
|               | CLINTON<br>COOPER | 14<br>14 | 8<br>10  | 36.4%<br>41.7% | 22<br>24 | 14<br>12 | 5<br>6     | 2<br>4    | 1<br>0    | 2        | 4.5%<br>8.3% | •        |
|               |                   | 6        | 7        | 53.8%          | 13       | 5        | 3          | 1         | 0         | 4        |              | 66       |
|               | DAVIESS<br>GENTRY | 5        | 3        | 37.5%          | 8        | <u> </u> | 2          | 0         | 0         | 1        |              |          |
|               | GRUNDY            | 9        | 9        |                | 18       | 9        | 6          | 3         | 0         | 0        | ,            | 34       |
|               | HARRISON          | 14       | 7        | 50.0%<br>33.3% | 21       | 12       | 4          | 2         | 2         | 1        |              | 41       |
|               | HOLT              | 3        | 4        | 57.1%          | 7        | 3        | 1          | 1         | 2         | 0        |              | 1        |
|               | JOHNSON           | 21       | 47       | 69.1%          | 68       | 21       | 31         | 11        | 3         | 2        |              | 1        |
|               | LAFAYETTE         | 26       | 25       | 49.0%          | 51       | 22       | 20         | 5         | 0         | 4        |              | 43       |
|               | LINN              | 11       | 21       | 65.6%          | 32       | 14       | 10         | 5         | 0         | 3        | ,            | 44       |
|               | LIVINGSTON        | 11       | 12       | 52.2%          | 23       | 9        | 4          | 7         | 1         | 2        | 13.0%        | 48       |
|               | MERCER            | 3        | 4        | 57.1%          | 7        | 4        | 0          | 2         | 0         | 1        | 14.3%        | 49       |
|               | NODAWAY           | 14       | 17       | 54.8%          | 31       | 19       | 8          | 3         | 1         | 0        |              | •        |
| -             | PETTIS            | 45       | 67       | 59.8%          | 112      | 55       | 24         | 27        | 0         | 6        | 0            |          |
|               | PUTNAM            | 2        | 9        | 81.8%          | 112      | 4        | 5          | 1         | 0         | 1        |              | •        |
|               | RAY               | 7        | 17       | 70.8%          | 24       | 7        | 13         | 1         | 1         | 2        | 12.5%        | 43       |
|               | SALINE            | 18       | 20       | 52.6%          | 38       | 18       | 12         | 5         | 1         | 2        |              | 38       |
|               | SULLIVAN          | 10       | 4        | 28.6%          | 14       | 6        | 6          | 2         | 0         | 0        |              | 33       |
|               | WORTH             | 1        | 6        | 85.7%          | 7        | 3        | 4          | 0         | 0         | 0        |              | 28       |
|               | NW TOTAL          | 292      | 418      | 58.9%          | 710      | 316      | 223        | 103       | 16        | 52       | 9.6%         | 1        |
| NE REGION     | ADAIR             | 22       | 30       | 57.7%          | 52       | 23       | 15         | 10        | 1         | 3        |              |          |
| THE TREGICITY | AUDRAIN           | 26       | 41       | 61.2%          | 67       | 26       | 19         | 15        | 4         | 3        | 10.4%        | 43       |
|               | BOONE             | 112      | 160      | 58.8%          | 272      | 117      | 85         | 47        | 5         | 18       |              |          |
|               | CALLAWAY          | 44       | 48       | 52.2%          | 92       | 40       | 28         | 17        | 0         | 7        | 7.6%         | 41       |
|               | CLARK             | 7        | 8        | 53.3%          | 15       | 10       | 3          | 2         | 0         | 0        |              | 27       |
|               | COLE              | 43       | 81       | 65.3%          | 124      | 69       | 26         | 19        | 4         | 6        |              |          |
|               | GASCONADE         | 15       | 8        | 34.8%          | 23       | 9        | 8          | 4         | 1         | 1        | 8.7%         |          |
|               | HOWARD            | 7        | 11       | 61.1%          | 18       | 7        | 5          | 5         | 0         | 1        | 5.6%         | 38       |
|               | KNOX              | 4        | 5        | 55.6%          | 9        | 5        | 1          | 2         | 0         | 1        | 11.1%        |          |
|               | LEWIS             | 3        | 13       | 81.3%          | 16       | 5        | 3          | 7         | 0         | 1        | 6.3%         | 56       |
|               | LINCOLN           | 38       | 50       | 56.8%          | 88       | 39       | 26         | 16        | 0         | 7        | 8.0%         | 42       |
|               | MACON             | 8        | 20       | 71.4%          | 28       | 12       | 8          | 8         | 0         | 0        | 0.0%         | -        |
|               | MARION            | 31       | 32       | 50.8%          | 63       | 33       | 13         | 10        | 1         | 6        | 11.1%        |          |
|               | MONITEAU          | 8        | 13       | 61.9%          | 21       | 5        | 10         | 5         | 1         | 0        | 4.8%         | 42       |
|               | MONROE            | 5        | 6        | 54.5%          | 11       | 5        | 3          | 3         | 0         | 0        | 0.0%         | 32       |
|               | MONTGOMERY        | 7        | 8        | 53.3%          | 15       | 9        | 1          | 3         | 0         | 2        | 13.3%        | 44       |
|               | OSAGE             | 10       | 8        | 44.4%          | 18       | 10       | 4          | 3         | 1         | 0        |              |          |
|               | PIKE              | 17       | 24       | 58.5%          | 41       | 24       | 9          | 5         | 1         | 2        | 7.3%         |          |
|               | RALLS             | 3        | 12       | 80.0%          | 15       | 9        | 6          | 0         | 0         | 0        | 0.0%         | 29       |
|               | RANDOLPH          | 26       | 27       | 50.9%          | 53       | 21       | 15         | 12        | 1         | 4        | 9.4%         |          |
|               | SCHUYLER          | 5        | 6        | 54.5%          | 11       | 6        | 3          | 1         | 0         | 1        | 9.1%         | 36       |
|               | SCOTLAND          | 1        | 3        | 75.0%          | 4        | 0        | 1          | 1         | 1         | 1        | 50.0%        | 104      |
|               | SHELBY            | 4        | 8        | 66.7%          | 12       | 3        | 5          | 2         | 1         | 1        | 16.7%        |          |
|               | WARREN            | 17       | 30       | 63.8%          | 47       | 27       | 7          | 11        | 0         | 2        | 4.3%         |          |
|               | NE TOTAL          | 463      | 652      | 58.5%          | 1,115    | 514      | 304        | 208       | 22        | 67       | 8.0%         | 40       |
| SE REGION     | BOLLINGER         | 9        | 24       | 72.7%          | 33       | 12       | 9          | 8         | 1         | 3        |              |          |
|               | BUTLER            | 63       | 80       | 55.9%          | 143      | 84       | 25         | 22        | 3         | 9        | 8.4%         |          |
|               | CAPE GIRARDEAU    | 37       | 86       | 69.9%          | 123      | 47       | 41         | 23        | 7         | 5        | 9.8%         | 43       |
|               | CARTER            | 7        | 9        | 56.3%          | 16       | 4        | 5          | 4         | 0         | 3        | 18.8%        | 64       |
|               | CRAWFORD          | 30       | 31       | 50.8%          | 61       | 23       | 16         | 14        | 2         | 6        |              |          |
|               | DENT              | 15       | 29       | 65.9%          | 44       | 19       | 13         | 7         | 1         | 4        |              |          |
|               | DUNKLIN           | 55       | 69       | 55.6%          | 124      | 68       | 27         | 13        | 1         | 15       |              |          |
|               | HOWELL            | 48       | 62       | 56.4%          | 110      | 49       | 30         | 15        | 0         | 16       |              |          |
|               | IRON              | 8        | 21       | 72.4%          | 29       | 8        | 9          | 8         | 0         | 4        |              |          |
|               | MADISON           | 14       | 16       | 53.3%          | 30       | 14       | 11         | 3         | 0         | 2        |              |          |
|               | MARIES            | 9        | 9        | 50.0%          | 18       | 6        | 6          | 2         | 1         | 3        | 22.2%        | 53       |

## TABLE 15 MHABD NON-BLIND APPLICATIONS FOR PERSONS < 65 YEARS OF AGE AUGUST 2016

| WRIGHT 22 33 60.0% 555 22 16 8 4 5 16.4% 44 SE TOTAL 714 1,062 59.8% 1,776 806 482 277 49 162 11.9% 44 SW REGION BARRY 35 39 52.7% 74 35 22 112 0 5 6.8% 34 BARTON 11 11 11 50.0% 22 111 7 3 0 1 1 4.5% 34 BARTON 11 11 11 50.0% 22 111 7 3 0 1 1 4.5% 34 BARTON 22 39 63.9% 61 38 15 3 1 4 4 8.2% 37 CAMDEN 23 31 17 56.7% 30 13 9 2 1 5 20.0% 53 GAMDEN 23 31 57.4% 54 25 16 10 1 1 2 5.6% 33 GAMDEN 23 31 57.4% 54 25 16 10 1 1 2 5.6% 33 GAMDEN 23 31 57.4% 54 25 16 10 1 1 2 5.6% 33 GAMDEN 24 3 31 57.4% 54 25 16 10 1 2 5.6% 33 GAMDEN 24 3 31 57.4% 54 25 16 10 1 1 2 5.6% 33 GAMDEN 24 3 31 57.4% 54 25 16 10 1 1 2 5.6% 33 GAMDEN 24 3 31 57.4% 54 25 16 10 1 1 2 5.6% 33 GAMDEN 24 3 31 57.4% 54 25 16 10 1 1 2 5.6% 33 GAMDEN 24 3 31 57.4% 54 25 16 10 1 1 2 5.6% 33 GAMDEN 24 3 5 55.6% 9 3 3 3 1 1 0 2 22.2% 63 GAMDEN 24 4 5 55.6% 9 3 3 3 1 1 0 2 22.2% 63 GAMDEN 24 4 5 55.6% 9 3 3 3 1 1 0 2 22.2% 63 GAMDEN 24 5 55.6% 9 3 3 3 1 1 0 2 22.2% 63 GAMDEN 24 2 1 1 1 1 1 1 1 1 1 1 1 1 1 1 1 1 1  |            |             |     |       |       | JGUS1 201 | •   |     |     |    |     |       |    |
|--|------------|-------------|-----|-------|-------|-----------|-----|-----|-----|----|-----|-------|----|
| REGION MISSISSIPPI 14 24 65.2% 30 13 13 6 2 5 6 184% 50 5 6 6 6 6 6 6 6 6 6 6 6 6 6 6 6 6 6  |            |             |     |       |       |           |     |     |     |    |     |       |    |
| SEREGION   MISSISSIPP    14  |            |             |     |       | _     | -         |     |     |     |    | _   |       |    |
| NEW MADRID  18 30 62.5% 48 17 12 13 1 5 12.5% 58 12.5% OREGON  REGON  REMSCOT  38 34 47.2% 72 72 39 18 8 1 1 0 0 1 3.2% 30 16 8 1 1 0 0 1 3.2% 30 16 8 1 1 0 0 1 3.2% 30 16 8 1 1 0 0 1 3.2% 30 16 1 1 0 0 1 1 3.2% 30 16 1 1 0 0 1 1 3.2% 30 16 1 1 0 0 1 1 3.2% 30 16 1 1 0 0 1 1 3.2% 30 16 1 1 0 0 1 1 3.2% 30 16 1 1 0 0 1 1 3.2% 30 16 1 1 0 0 1 1 3.2% 30 16 1 1 0 0 1 1 3.2% 30 16 1 1 0 0 1 1 3.2% 30 16 1 1 0 0 1 1 3.2% 30 16 1 1 0 0 1 1 3.2% 30 10 1 1 0 1 1 1 1 1 1 1 1 1 1 1 1 1 1  | CE DECION  | MICCICCIDDI |     |       |       |           |     |     |     |    |     |       |    |
| OREGON 11 1 19 6 33 % 30 16 7 4 0 3 10.07% 34 9 PEMISCOT 38 54 72 31 10 10 13 3.2% 35 30 16 7 4 0 13 10.07% 34 9 PEMISCOT 38 54 52 52 52 8 18 8 1 6 6 3 10.07% 34 9 PERRY 9 22 71.07% 31 10 13 1 0 0 1 3.2% 35 30 PEMISCOT 38 50 52 2% 34 32 28 16 4 4 10 1 3.2% 35 32 PEMISCOT 38 10 10 53 2% 34 10 10 10 10 10 10 10 10 10 10 10 10 10   | SE REGION  |             |     |       |       |           |     |     |     |    |     |       |    |
| PEMISCOT   38   34   47.2%   72   39   18   8   1   6   9.7%   44     PERRY   9   22   71.0%   31   16   13   1   0   1   3.2%   32   32   34   32   32   34   34   35   32   34   34   35   34   34   |            |             |     |       |       | _         |     |     |     |    |     |       |    |
| PERRY  |            |             |     |       |       |           |     |     |     |    | _   |       | -  |
| PHELPS   |            |             |     |       |       |           |     |     |     |    |     |       |    |
| PULASKI   34   60   63.89%   94   31   30   24   0   9   9.89%   44   REYNOLDS   8   11   57.99%   19   7   5   4   1   2   15.89%   44   2   15.89%   4   2   15.89%   4   2   15.89%   4   2   15.89%   4   2   15.89%   |            |             |     |       |       |           |     |     |     |    |     | 0/-   |    |
| REYNOLDS 8 111 57.9% 19 7 5 4 1 1 2 15.8% 4 4 RIPLEY 15 40 72.7% 155 28 14 10 3 3 0 5.5% 33 ST FRANCOIS 66 66 66 50.0% 1332 68 31 11 6 6 16 16.7% 44 ST GENEVIEVE 12 19 61.3% 31 14 7 5 5 1 4 6 16 16.7% 44 ST GENEVIEVE 12 19 61.3% 32 68 33 1 11 6 6 16 16.7% 44 ST GENEVIEVE 12 19 61.3% 32 68 33 1 11 6 6 16 16.7% 44 ST GENEVIEVE 12 19 61.3% 32 68 33 1 11 6 6 16 16.7% 44 ST GENEVIEVE 12 19 61.3% 32 68 33 1 11 6 6 16 16.7% 44 ST GENEVIEVE 12 19 61.3% 32 68 13 1 11 2 2 12 18 10.5% 44 ST GENEVIEVE 12 19 61.3% 32 68 18 2 2 2 2 18 10.5% 44 ST GENEVIEVE 12 18 16.7% 45 18 18 18 18 18 18 18 18 18 18 18 18 18   |            |             |     |       |       |           |     |     | _   |    |     |       |    |
| RIPLEY 15 40 72.7% 55 28 14 10 3 0 5.5% 3 3 STRANCOIS 66 66 50.0% 132 68 31 11 6 16 16 16.7% 44 STERANCOIS 66 66 50.0% 132 68 31 11 6 1 6 16 16.7% 44 STERANCOIS 67 60.0% 132 68 31 11 6 1 6 16 12 6 16.7% 44 STERANCOIS 67 60.0% 132 68 31 11 6 1 6 16 12 6 16.7% 44 STERANCOIS 71 138 57 60.0% 196 44 26 16 2 8 10 14 16.3% 44 STERANCOIN 7 14 66.7% 21 7 8 8 2 2 2 2 19.0% 44 STERANCOIN 7 14 66.7% 21 7 8 8 2 2 2 2 19.0% 44 STERANCOIN 7 14 66.7% 7 12 1 7 8 8 2 2 2 2 19.0% 44 STERANCOIN 7 14 66.7% 7 12 13 8 0 0 2 4 7% 33 STERANCOIN 12 5 7 67.1% 8 85 43 22 11 2 7 4 78.3 STERANCOIN 12 5 7 67.1% 8 85 43 22 11 2 2 7 4 78.3 STERANCOIN 12 5 7 67.1% 8 85 43 22 11 2 2 6 5.3% 43 STERANCOIN 12 5 7 67.1% 8 85 43 22 11 2 0 5 6.7% 44 STERANCOIN 12 1 10.00 15 15 50.0% 30 17 5 6 10 0 2 2 6.7% 44 STERANCOIN 12 1 10.00 15 15 50.0% 30 17 5 6 10 0 2 2 6.7% 44 STERANCOIN 12 1 10.00 15 15 50.0% 30 17 5 6 10 0 2 2 6.7% 44 STERANCOIN 12 1 10.00 15 5 8.0% 13 STERANCOIN 13 11 10 50.0% 15 22 11 0 0 5 6.0% 30 STERANCOIN 11 11 15 50.0% 12 11 7 3 0 1 1 4.5% 30 STERANCOIN 11 11 15 50.0% 12 11 7 3 5 0 1 1 4.5% 30 STERANCOIN 11 11 15 50.0% 12 11 7 3 5 0 1 1 4.5% 30 STERANCOIN 12 3 5 5 5 5 5 5 5 5 5 5 5 5 5 5 5 5 5 5  |            |             |     |       |       |           |     |     |     |    |     | 0.070 |    |
| ST FRANCOIS  |            |             |     |       |       |           |     |     |     |    |     |       |    |
| STE GENEVIEVE  |            |             |     | _     |       |           | _   |     | _   |    |     | 0.070 |    |
| SCOTT   38   57   60.0%   95   44   25   16   2   8   10.9%   44     SHANNON   7   14   66.7%   21   7   8   2   2   19.0%   44     STODDARD   25   47   66.3%   72   38   22   6   4   2   2.3%   33     TEXAS   15   28   65.1%   43   20   13   8   0   2   4.7%   33     WASHINGTON   26   57   67.1%   88   43   22   11   2   7   10.6%   38     WAYNE   15   15   50.0%   30   17   5   6   0   2   6.7%   44     WRIGHT   22   33   60.0%   55   22   16   8   4   5   16.4%   44     SE TOTAL   714   1.062   59.8%   1.776   806   482   277   49   162   11.9%   44     SE TOTAL   714   1.062   59.8%   1.776   806   482   277   49   162   11.9%   44     SW REGION BARRY   35   39   52.7%   74   36   22   12   0   5   6.8%   35     BATES   13   17   56.7%   30   13   9   2   1   6   20.0%   55     BENTON   21   39   63.9%   61   38   15   3   1   4   82.%   33     CAMDEN   23   31   57.4%   54   25   16   10   1   2   5.5%   33     CEDAR   14   17   54.8%   31   16   9   2   0   2   6.5%   33     DALE   4   5   56.6%   9   3   3   1   0   2   2   2   2   2   6.5%   33     DALE   4   5   56.6%   9   3   3   1   0   2   2   2   2   2   6.5%   34     DOUGLAS   11   18   62.1%   42   15   11   9   1   6   16.7%   55     JASPER   234   320   57.8%   554   281   147   92   9   45   9.7%   44     HICKORY   10   20   66.7%   63   37   19   4   0   3   4   9.5%   34     LACILEDE   33   53   61.6%   86   44   23   11   1   7   7   9.9%   44     HICKORY   10   20   66.7%   63   37   19   4   0   3   1   0   2   2   2   2   3   3   3   3   3   3  |            |             |     |       |       |           |     |     |     |    | _   |       |    |
| SHANNON  |            | -           |     | _     |       |           |     |     |     |    |     |       |    |
| STODDARD   |            |             |     |       |       |           |     |     |     |    |     |       |    |
| TEXAS 15 22 65.1% 43 20 113 8 0 2 4.7% 53 WASHINGTON 28 57 67.1% 85 43 22 111 2 7 10.67% 33 WASHINGTON 28 157 67.1% 85 43 22 111 2 7 10.67% 34 WRIGHT 22 33 60.0% 55 22 16 8 4 5 16.4% 44 WRIGHT 22 33 60.0% 55 22 16 8 8 4 5 16.4% 44 WRIGHT 22 33 60.0% 55 22 16 8 8 4 5 16.4% 44 WRIGHT 22 33 60.0% 55 22 16 8 8 4 5 16.4% 54 WRIGHT 22 33 60.0% 55 22 16 8 8 4 5 16.4% 54 WRIGHT 22 33 60.0% 55 22 16 8 8 4 5 16.4% 54 WRIGHT 22 33 60.0% 55 22 16 8 8 4 5 16.4% 54 WRIGHT 22 33 60.0% 55 22 16 8 8 4 5 16.4% 54 WRIGHT 22 33 6 3.0% 61 3 8 22 112 0 5 6 6.8% 33 BARTON 11 11 50.0% 22 111 7 3 0 1 4.5% 34 WRIGHT 23 20 11 1 7 3 0 1 4.5% 34 WRIGHT 24 20 1 1 1 1 5 6.7% 35 22 112 0 5 6 6.8% 33 WRIGHT 24 20 1 1 1 1 1 5 6.7% 30 13 9 2 1 1 5 20.0% 55 8 WRIGHT 24 20 1 1 1 1 1 5 6.7% 30 13 9 2 1 1 5 20.0% 55 8 WRIGHT 24 20 1 1 1 1 1 5 20.0% 55 8 WRIGHT 24 20 1 1 1 1 1 5 20.0% 55 8 WRIGHT 24 20 1 1 1 1 1 5 20.0% 55 8 WRIGHT 24 20 1 1 1 1 1 5 20.0% 55 8 WRIGHT 24 20 1 2 2 5 6 5 8 3 3 2 2 1 2 2 1 2 2 5 6 5 8 3 3 2 2 1 2 2 1 2 2 5 6 5 8 3 3 2 2 1 2 2 1 2 2 5 6 5 8 3 3 2 2 1 2 2 1 2 2 5 6 5 8 3 3 2 2 1 2 2 2 5 6 5 8 3 3 2 2 1 2 2 5 2 5 8 8 4 2 2 4 3 3 3 4.9% 33 4 4 5 4 2 2 4 3 3 3 4.9% 33 4 1 1 1 1 1 1 1 1 1 1 1 1 1 1 1 1 1  |            |             |     |       |       |           |     |     |     |    |     |       |    |
| WASHINGTON   28   57   67.1%   85   43   22   11   2   7   10.6%   33   WAYNE   15   15   50.0%   30   17   5   6   0   2   6.7%   44   WRIGHT   22   33   60.0%   55   22   16   8   4   5   16.4%   44   SETOTAL   714   1,062   59.8%   1,776   806   482   277   49   162   11.9%   44   45   51.0%   39   52.7%   74   35   22   12   0   5   6.8%   33   52.7%   74   35   22   12   0   5   6.8%   33   52.7%   74   35   22   12   0   5   6.8%   33   52.7%   74   35   22   12   0   5   6.8%   33   52.7%   74   35   22   12   0   5   6.8%   33   54.7%   35   22   12   0   5   6.8%   33   38   49   21   5   20.0%   55   68.7%   30   31   3   9   2   1   5   20.0%   55   68.7%   30   31   39   2   1   5   20.0%   55   68.7%   30   31   39   2   1   5   20.0%   55   68.7%   30   31   39   2   1   5   20.0%   55   68.7%   30   31   39   2   1   5   20.0%   55   68.7%   30   31   39   2   1   5   20.0%   55   68.7%   30   30   30   30   30   30   30   3  |            |             |     |       |       |           |     |     |     |    |     |       |    |
| WAYNE  |            |             |     |       |       |           |     |     |     |    |     |       |    |
| WRIGHT 22 33 60.0% 555 22 16 8 4 5 16.4% 44 SE TOTAL 714 1,062 59.8% 1,776 806 482 277 49 162 11.9% 44 SW REGION BARRY 35 39 52.7% 74 35 22 112 0 5 6.8% 34 BARTON 11 11 11 50.0% 22 111 7 3 0 1 1 4.5% 34 BARTON 11 11 11 50.0% 22 111 7 3 0 1 1 4.5% 34 BARTON 22 39 63.9% 61 38 15 3 1 4 8.2% 33 CAMDEN 23 31 17 56.7% 30 13 9 2 1 5 20.0% 53 CAMDEN 23 31 57.4% 54 25 16 10 1 1 2 5.6% 33 CAMDEN 23 31 57.4% 54 25 16 10 1 1 2 5.6% 33 CAMDEN 24 31 31 77 56.8% 31 18 9 2 0 0 2 6.5% 33 CAMDEN 24 31 15 55.6% 9 3 3 1 1 0 2 22.2% 63 CAMDEN 24 32 55.6% 9 3 3 3 1 1 0 2 22.2% 63 CAMDEN 24 32 55.6% 9 3 3 3 1 1 0 2 22.2% 63 CAMDEN 24 32 55.6% 42 5 11 1 9 1 1 6 16.7% 55.6% 55.6% 9 3 3 3 1 1 0 2 22.2% 63 CAMDEN 24 25 55.6% 9 3 3 3 1 1 0 2 22.2% 63 CAMDEN 24 25 55.6% 9 3 3 3 1 1 0 2 22.2% 63 CAMDEN 24 25 55.6% 9 3 3 3 1 1 0 2 22.2% 63 CAMDEN 24 25 55.6% 9 3 3 3 3 1 0 0 2 22.5% 63 CAMDEN 24 25 55.6% 9 3 3 3 3 1 0 0 2 22.5% 63 CAMDEN 24 25 55.6% 9 3 3 3 3 1 0 0 2 22.5% 63 CAMDEN 24 25 55.6% 9 3 3 3 3 1 0 0 2 22.5% 63 CAMDEN 24 25 55.6% 9 3 3 3 3 1 0 0 2 22.5% 63 CAMDEN 24 25 55.6% 9 3 3 3 3 1 0 0 2 22.5% 63 CAMDEN 24 25 55.6% 9 3 3 3 3 1 0 0 2 22.5% 63 CAMDEN 24 25 55.6% 9 3 3 3 3 1 0 0 2 22.5% 63 CAMDEN 24 25 55.6% 9 3 3 3 3 1 0 0 2 22.5% 63 CAMDEN 24 25 55.6% 9 3 3 3 3 1 0 0 2 22.5% 63 CAMDEN 24 25 55.6% 55.6% 9 3 3 3 3 1 0 0 2 22.5% 63 CAMDEN 24 25 55.6% 9 3 3 3 3 1 0 0 2 22.5% 63 CAMDEN 24 25 55.6% 9 3 3 3 3 1 0 0 2 22.5% 63 CAMDEN 24 25 55.6% 55.6% 55 CAMDEN 24 25  |            |             |     |       | , .   |           | _   |     |     |    |     |       |    |
| SW REGION BARRY 35 39 52.7% 74 35 22 17 49 162 11.9% 4.  SW REGION BARRY 35 39 52.7% 74 35 22 12 0 5 6.8% 33  BARTON 111 111 50.0% 22 111 7 3 0 1 4.5% 33  BARTON 111 111 50.0% 22 111 7 3 0 1 4.5% 33  BARTON 22 39 63.9% 61 38 15 3 1 4 8.2% 55  BENTON 22 39 63.9% 61 38 15 3 1 4 8.2% 55  CAMBEN 23 31 57.4% 54 25 16 10 1 2 5.6% 33  CEDAR 14 17 54.8% 31 18 9 2 0 2 6.5% 33  CHRISTIAN 47 76 61.8% 123 45 48 24 3 3 4.9% 33  DADE 4 5 55.6% 9 3 3 3 1 0 0 2 22.2% 66  DALLAS 20 22 52.4% 42 15 11 9 1 6 16.7% 55  GREENE 234 320 57.8% 554 261 147 92 9 455 97.9% 55  GREENE 234 320 57.8% 554 261 147 92 9 455 97.9% 55  HENRY 21 42 66.7% 63 23 18 15 1 6 11.1% 4.  HICKORY 10 20 66.7% 63 23 18 15 1 6 11.1% 14.  HICKORY 10 20 66.7% 83 30 9 10 5 2 4 20.0% 55  LACLEDE 33 53 61.6% 86 44 23 11 1 7 9.3% 44  MARBENCE 37 68 61.1% 95 43 31 10 6 6 11.1% 4.  MILLER 23 31 57.4% 54 23 13 10 6 6 11.1% 4.  MILLER 23 31 57.4% 54 23 13 10 6 6 11.1% 4.  MILLER 23 31 57.4% 54 23 13 10 6 6 11.1% 4.  MILLER 23 31 57.4% 54 23 13 10 6 6 11.1% 4.  MILLER 23 31 57.4% 54 23 13 10 6 6 11.1% 4.  MILLER 23 31 57.4% 54 23 13 10 6 6 11.1% 4.  MILLER 23 31 57.4% 54 23 13 10 6 6 1.1.1% 4.  MILLER 23 31 57.4% 54 23 13 12 1 5 11.1% 4.  MILLER 23 31 57.4% 54 23 13 12 1 5 11.1% 4.  MILLER 23 31 57.4% 54 23 13 12 1 5 11.1% 4.  MILLER 23 31 57.4% 54 23 13 12 1 5 6 11.1% 4.  MILLER 23 31 57.4% 54 23 13 12 1 5 6 11.1% 4.  MILLER 23 31 57.4% 54 23 13 12 1 5 6 11.1% 4.  MILLER 23 31 57.4% 54 23 19 10 10 3 0 4 8.8% 4.  MILLER 23 31 57.4% 54 23 19 10 10 4 7 15.9% 4.  MORGAN 22 32 56.5% 63 29 19 10 10 4 7 15.9% 4.  MORGAN 22 32 56.5% 63 20 19 19 10 4 7 15.9% 4.  MORGAN 22 32 56.5% 63 37 58.7% 63 37 19 4 0 0 1 3.7% 3.  STONE 19 30 61.2% 43 60 29 19 10 10 4 7 15.9% 4.  MENTON 44 76 63.3% 120 39 40 26 3 12 12.5% 4.  MENTON 47 66 63.3% 120 39 40 26 3 12 12.5% 4.  MENTON 47 66 63.3% 120 39 40 26 3 12 12.5% 4.  MENTON 47 66 63.3% 120 39 40 26 3 12 12.5% 4.  MENTON 47 66 63.3% 120 39 40 26 3 12 12.5% 4.  MENTON 47 66 63.3% 120 39 40 26 3 12 12.5% 4.  MENTON 47 66 63.3% 120 39 40 26 3  |            |             |     |       |       |           |     |     |     |    |     |       |    |
| SWREGION BARRY 35 39 52.7% 74 35 22 12 0 5 6.8% 33 BARTON 11 11 11 50.0% 22 11 7 3 0 1 4.5% 34 BARTON 11 11 11 50.0% 22 11 7 3 0 1 4.5% 34 BARTON 22 39 63.9% 61 38 15 3 1 4 8.2% 33 CAMDEN 23 31 57.4% 54 25 16 10 1 1 2 5.6% 33 CAMDEN 23 31 57.4% 54 25 16 10 1 2 5.6% 33 CAMDEN 23 31 57.4% 54 25 16 10 1 2 5.6% 33 CAMDEN 23 31 57.4% 54 25 16 10 10 1 2 5.6% 33 CAMDEN 24 14 17 54.8% 31 18 9 2 0 0 2 6.5% 33 CAMDEN 24 14 17 54.8% 31 18 9 2 0 0 2 6.5% 33 CAMDEN 24 15 11 9 1 0 1 0 2 22.2% 68 25 25 25.4% 42 15 11 9 1 1 6 16.7% 55 25 25 25 25 25 25 25 25 25 25 25 25   |            |             |     |       |       |           |     |     |     | -  |     |       |    |
| BARTON 11 1 11 50.0% 22 111 7 3 0 1 1 4.5% 3 3 BATES 13 17 56.7% 30 13 9 2 1 5 20.0% 5 5 BENTON 22 39 63.9% 661 38 15 3 1 4 8.2% 3   |            |             |     | ,     |       | ,         |     |     |     |    |     |       |    |
| BATES 13 17 56.7% 30 13 9 2 1 5 20.0% 55 BENTON 22 39 63.9% 61 38 15 3 1 4 8.2% 33 CAMDEN 23 31 57.4% 54 25 16 10 1 1 2 5.6% 34 CEDAR 14 17 54.9% 31 18 9 2 0 2 6.5% 33 DADE 4 5 55.6% 9 3 3 3 1 0 0 2 22.2% 66 DALLAS 20 22 55.4% 42 15 11 9 1 6 16.7% 53 DOUGLAS 11 1 8 62.1% 29 12 11 0 1 5 20.7% 55 GREENE 234 320 57.8% 554 261 147 92 9 45 9.7% 55 GREENE 234 320 57.8% 554 261 147 92 9 45 9.7% 55 GREENE 033 53 53 66.7% 30 9 10 5 2 4 20.0% 56 JASPER 106 199 65.2% 305 136 86 53 3 27 9.8% 44 LACLEDE 33 53 53 61.6% 88 44 23 11 1 7 9.3% 44 MCDONALD 22 23 51.1% 45 19 19 3 0 4 8.9% 44 MILLER 23 31 57.4% 54 23 13 10 5 6 11.1% 44 MMCRGAN 22 23 51.1% 45 19 19 3 0 4 8.9% 44 MILLER 23 31 57.4% 54 23 15 6 1 9 19 3 0 4 8.9% 44 MILLER 23 31 57.4% 54 23 15 6 1 9 19 3 0 4 8.9% 44 MILLER 23 31 57.4% 54 23 15 6 1 9 18.5% 55 NEWTON 44 76 63.3% 120 39 40 26 3 12 15 6 1 1 9 18.5% 55 NEWTON 44 76 63.3% 120 39 40 26 3 12 1.5% 44 MORGAN 22 32 55.7% 54 23 15 6 1 9 18.5% 55 NEWTON 44 76 63.3% 120 39 40 26 3 12 1.5% 43 MORGAN 22 33 55.7% 63 37 19 4 0 1 3 3 0 4 8.9% 44 MCDONALD 47 76 63.3% 120 39 40 26 3 12 1.55 6 1 1.1% 45 MORGAN 22 33 55.7% 63 37 19 4 0 1 3 3 1 2.25 6 1 1.1% 45 MORGAN 22 33 55.7% 63 37 19 4 0 1 3 3 1 2.25 6 1 1.1% 45 MORGAN 22 31 55.7% 63 37 19 4 0 1 3 3 1 2.25 6 1 1.1% 45 NEWTON 44 76 63.3% 120 39 40 26 3 12 1.25% 44 MCDONALD 47 76 66.3% 69 29 11 10 0 4 7 15.5% 55 STONE 19 30 61.2% 49 20 18 6 0 0 5 10.2% 44 MCBSTER 26 44 63.8% 69 29 14 12 0 0 3 5.2% 31 MEBSTER 26 44 63.8% 69 29 14 12 0 0 3 5.2% 31 MEBSTER 26 44 63.8% 69 29 14 12 0 0 3 5.2% 31 MEBSTER 26 6 17 77.8% 27 13 9 4 0 0 1 1 3.7% 33 4 0 3 4 0 0 1 1 3.7% 34 1 1 0 0 1 1 3.7% 34 1 1 0 0 1 1 3.7% 34 1 1 1 0 1 1 1 1 1 1 1 1 1 1 1 1 1 1 1  | SW REGION  | BARRY       |     |       | 52.7% |           |     |     |     |    |     |       | 39 |
| BENTON 22 39 63.9% 61 38 15 3 1 4 4 8.2% 33 CAMDEN 22 31 57.4% 54 25 16 10 1 1 2 5.6% 33 CEDAR 14 17 54.8% 31 18 9 2 0 2 6.5% 33 CEDAR 14 17 56.6% 31 18 9 9 2 0 0 2 6.5% 33 CEDAR 14 17 76 61.8% 123 45 48 24 3 3 3 4.9% 33 DADE 4 5 55.6% 9 3 3 3 1 1 0 2 22.2% 66 DALLAS 20 22 552.4% 42 15 11 9 1 6 16.7% 55 CEDAR 11 18 62.1% 29 12 11 0 1 5 20.7% 55 CEDAR 11 18 62.1% 29 12 11 0 1 5 20.7% 55 CEDAR 11 18 62.1% 29 12 11 0 1 5 20.7% 55 CEDAR 14 CEDA |            | BARTON      |     |       | 50.0% |           |     |     |     |    |     |       | 34 |
| CAMDEN  23 31 57.4% 54 25 16 10 1 1 2 5.6% 33  CEDAR  14 17 58.4% 31 18 9 2 0 2 2 6.5% 33  CHRISTIAN 47 76 61.8% 123 45 48 24 3 3 3 4.9% 33  DADE 4 5 55.6% 9 3 3 3 1 0 0 2 22.2% 61  DALLAS 20 22 52.4% 42 15 11 9 1 6 16.7% 55  DOUGLAS 11 18 62.1% 29 12 11 0 1 5 20.7% 56  GREENE 234 320 57.9% 554 261 147 92 9 45 9.7% 56  GREENE 234 320 57.9% 554 261 147 92 9 45 9.7% 56  GREENE 324 66.7% 63 23 18 15 1 6 11 6 11.1% 44  HICKORY 10 20 66.7% 30 9 10 5 2 4 4 20.0% 55  JASPER 106 199 65.2% 305 136 86 53 3 27 9.8% 44  LACLEDE 33 53 61.6% 86 44 23 11 1 7 9.3% 44  MCDONALD 22 23 51.1% 45 19 19 3 0 4 8.9% 44  MILLER 23 31 57.4% 54 23 13 10 5 6 11.6% 44  MILLER 23 31 57.4% 54 23 13 10 5 6 11.6% 44  MILLER 23 31 57.4% 54 23 13 12 1 5 11.1% 44  MILLER 23 31 57.4% 54 23 13 12 1 5 11.1% 44  MILLER 23 31 57.4% 54 23 13 12 1 5 11.1% 44  MORGAN 22 32 59.3% 54 23 15 6 1 9 9 18.5% 55  NEWTON 44 76 63.3% 120 39 40 26 3 12 12.5% 44  POLK 26 37 58.7% 63 33 9 6 6 0 0 2 8.7% 43  STONE 19 30 61.2% 49 20 18 6 0 0 2 8.7% 43  STONE 19 30 61.2% 49 20 18 6 0 0 2 8.7% 44  EXENTIAL 40 4 76 63.3% 120 39 40 26 3 12 12.5% 44  POLK 26 37 58.7% 58.7% 63 37 19 4 0 1 3.7% 33  STONE 19 30 61.2% 49 20 18 6 0 0 2 8.7% 44  EXENTIAL 90 91 1.99 4 0 1 1 3.7% 33  STONE 19 30 61.2% 49 20 18 6 0 0 2 8.7% 44  EXENTIAL 90 91 1.99 4 0 1 1 3.7% 33  STONE 19 30 61.2% 49 20 18 6 0 0 2 8.7% 44  EXENTIAL 90 91 1.99 4 0 0 1 3.7% 33  STONE 19 30 61.2% 49 20 18 6 0 0 2 13.3% 33  STONE 19 30 61.2% 49 20 18 6 0 0 2 13.3% 33  STONE 19 30 61.2% 49 20 18 6 0 0 2 13.3% 33  STOLAIR 6 27 77.8% 27 13 9 4 0 1 3.7% 33  STONE 19 30 61.2% 49 20 18 6 0 0 2 2 7.7% 44  EXENTIAL 90 91 1.99 4 0 0 1 3.7% 45  SW TOTAL 90 91 1.99 4 0 0.5% 2.303 1.027 675 366 41 1 94 10.2% 44  EXENTIAL 90 91 1.99 4 0 0.5% 2.303 1.027 675 366 41 1 94 10.2% 44  EXENTIAL 90 91 1.99 4 0 0.5% 2.303 1.027 675 366 41 1 94 10.2% 44  EXENTIAL 90 91 1.99 4 0 0.5% 2.303 1.027 675 366 41 1 94 10.2% 44  EXENTIAL 90 91 1.99 4 0 0.5% 2.303 1.027 675 366 41 1 94 10.2% 44  EXENTIAL 90 91 1.99 4 0 0.5% 2.303 1 10.02 6 6 6 0 0 0 0 |            | BATES       |     |       |       |           | -   |     |     |    |     |       | 51 |
| CEDAR 14 17 54.8% 31 18 9 2 0 0 2 6.5% 33 CHRISTIAN 47 76 61.8% 123 45 48 24 3 3 4.9% 33 DADE 4 5 55.6% 9 3 3 1 1 0 2 22.2% 61 DALLAS 20 22 52.4% 42 15 11 9 1 6 16.7% 55 GRENE 234 320 57.8% 554 261 147 92 9 44 9.7% 55 GRENE 234 320 57.8% 554 261 147 92 9 48 9.7% 54 HENRY 21 42 66.7% 63 23 18 15 1 6 11.1% 4 HICKORY 10 20 66.7% 63 23 18 15 1 6 11.1% 64 1 |            | BENTON      |     | 39    |       | 61        |     | 15  | 3   | 1  |     |       |    |
| CHRISTIAN 47 76 61.8% 123 45 48 24 3 3 4.9% 33 DADE 4 5 55.6% 9 3 3 3 1 0 2 22.2% 66 DALLAS 20 22 52.4% 42 15 11 9 1 6 16.7% 55 DALLAS 20 22 52.4% 42 15 11 9 9 1 6 16.7% 55 DALLAS 20 22 52.4% 42 15 11 9 9 1 6 16.7% 55 DALLAS 20 DOUGLAS 11 18 62.1% 29 12 11 0 1 5 20.7% 55 DOUGLAS 11 18 62.1% 29 12 11 0 1 5 20.7% 55 DALLAS 20 21 42 66.7% 554 261 147 92 9 45 9.7% 42 HENRY 21 42 66.7% 63 23 18 15 1 6 11.1% 41 HICKORY 10 20 66.7% 30 9 10 5 2 4 20.0% 55 JASPER 106 199 65.2% 305 136 86 53 3 27 9.8% 42 LACLEDE 33 55 61.6% 86 44 23 11 1 7 9.3% 44 DALLACLEDE 33 55 61.6% 86 44 23 11 1 7 9.3% 44 DALLACLEDE 33 55 61.6% 86 44 23 11 1 7 9.3% 44 DALLACLEDE 33 15 61.6% 86 DALLACLEDE 33 15 16 6 11.8% 95 43 31 10 5 6 11.6% 44 DALLACLEDE 37 58 61.1% 95 43 31 10 5 6 11.6% 44 DALLACLEDE 37 66 3.3% 54 123 11 1 7 9.3% 44 DALLACLEDE 37 66 3.3% 54 19 19 3 0 4 8.9% 44 DALLACLEDE 37 66 3.3% 54 23 15 6 1 9 18.5% 55 DALLACLEDE 38 31 57.4% 54 23 13 12 1 5 11.1% 44 DALLACLEDE 37 66 3.3% 54 23 15 6 1 9 18.5% 55 DALLACLEDE 38 31 57.4% 54 23 13 12 1 5 11.1% 44 DALLACLEDE 39 31 57.4% 54 23 13 12 1 5 11.1% 44 DALLACLEDE 39 31 57.4% 54 23 13 12 1 5 11.1% 44 DALLACLEDE 39 31 57.4% 54 23 13 12 1 5 11.1% 44 DALLACLEDE 39 31 57.4% 54 23 13 12 1 5 11.1% 44 DALLACLEDE 39 31 57.4% 54 23 13 12 1 5 11.1% 44 DALLACLEDE 39 31 57.4% 54 23 13 12 1 5 11.1% 44 DALLACLEDE 39 31 57.4% 54 23 13 12 1 5 11.1% 44 DALLACLEDE 39 31 57.4% 54 23 13 12 1 5 11.1% 44 DALLACLEDE 39 31 57.4% 54 23 13 12 1 5 11.1% 44 DALLACLEDE 39 31 57.4% 54 23 13 12 1 5 11.1% 44 DALLACLEDE 39 31 57.4% 54 23 13 12 1 5 11.1% 44 DALLACLEDE 39 31 5 6 1 9 18.5% 55 55 56 3 13 12.2% 44 00.0% 54 |            | CAMDEN      | 23  |       | 57.4% |           | 25  | 16  | 10  |    |     |       |    |
| DADE 4 5 55.6% 9 3 3 3 1 0 2 2 22.2% 66 DALLAS 20 22 52.4% 42 15 11 9 1 6 16.7% 55 DOUGLAS 111 18 62.1% 29 12 111 0 1 5 20.7% 56 GREENE 234 320 57.8% 554 261 147 92 9 45 9.7% 44 HENRY 21 42 66.7% 63 23 18 15 1 6 11.1% 45 HICKORY 10 20 66.7% 63 23 18 15 1 6 11.1% 45 HICKORY 10 20 66.7% 63 23 18 15 1 6 11.1% 45 LACLEDE 33 53 61.6% 86 44 23 11 1 7 7 9.3% 44 LACLEDE 33 53 61.6% 86 44 23 11 1 7 7 9.3% 44 MILLER 23 31 57.4% 54 19 19 3 0 4 8.9% 44 MILLER 23 31 57.4% 54 23 13 10 5 6 11.1% 45 MORGONALD 22 23 51.1% 45 19 19 3 0 4 8.9% 44 MORGAN 22 32 59.3% 54 23 15 6 1 9 18.5% 55 NEWTON 44 76 63.3% 120 39 40 26 3 12 12.5% 48 DOLK 26 37 58.7% 63 37 19 4 0 3 4.8% 33 ST CLAIR 6 21 77.8% 27 13 9 4 0 1 3.7% 33 ST CLAIR 6 21 77.8% 27 13 9 4 0 1 3.7% 33 STONE 19 30 61.2% 49 20 18 60 0 5 10.2% 44 CRESION ADDRESSER 25 44 63.8% 69 29 14 12 0 3 5.2% 36 WESSTER 26 64  |            | CEDAR       | 14  |       | 54.8% |           |     |     |     |    |     |       |    |
| DALLAS   |            | CHRISTIAN   | 47  | 76    | 61.8% | 123       | 45  | 48  | 24  | 3  | 3   | 4.9%  | 39 |
| DOUGLAS 111 18 62.1% 29 12 111 0 1 1 5 20.7% 56 GREENE 234 320 57.8% 554 261 147 92 9 45 9.7% 42 HENRY 21 42 66.7% 63 23 18 15 1 6 11.1% 42 HICKORY 10 20 66.7% 30 9 10 5 2 4 20.0% 56 JASPER 106 199 65.2% 305 136 86 53 3 27 9.8% 42 LACLEDE 33 53 61.6% 86 44 23 111 1 7, 9.3% 44 LAWRENCE 37 58 61.1% 95 43 31 10 5 6 11.6% 44 MCDONALD 22 23 51.1% 45 19 19 3 0 4 8.9% 44 MILLER 23 31 57.4% 54 23 13 12 1 5 11.1% 44 MORGAN 22 32 59.3% 54 23 15 6 1 9 19 19 3 0 4 8.9% 44 MORGAN 22 52 59.3% 54 23 15 6 1 9 18.5% 55 NEWTON 44 76 63.3% 120 39 40 26 3 12 12.5% 44 POLK 26 37 58.7% 63 37 19 4 0 3 4.8% 33 ST CLAIR 6 21 77.8% 27 13 9 4 0 1 3.7% 33 STONE 19 30 61.2% 49 20 18 6 0 0 1 3.7% 33 STONE 19 30 61.2% 49 20 18 6 0 0 1 3.7% 33 STONE 19 30 61.2% 49 20 18 6 0 0 5 10.2% 44 KCREGION ANDREW 8 7 46.7% 133 55 37 25 3 13 12.0% 44 KCREGION ANDREW 8 7 46.7% 133 55 37 25 3 13 12.0% 44 KCREGION ANDREW 8 7 46.7% 135 59 9 3 1 0 0 2 13.3% 33 BUCHANAN 84 97 53.6% 181 80 47 32 5 17 12.2% 44 CLAY 76 16 67.8% 23.0 1,027 675 366 41 10.2% 44 STLARES 89 1.73 56.0% 12.0 59 19 10 0 4 7 15.9% 44 STLARES 89 1.73 56.0% 23 9 5 5 2 2 0 0 0 0.0% 33 JACKSON 513 687 57.6% 12.10 561 316 207 29 97 10.4% 45 CLAY 76 16 67.8% 23 10 10.07 50 36 41 10.2% 44 STLARES 89 1.73 56.0% 12.0 50 13 10.07 675 366 41 10.2% 44 STLARES 89 1.73 56.0% 12.0 50 13.0 60 3 3 11 10.0 2 13.3% 33 STLARES 99 16 6 6 7 6 7 50.3% 11.07 675 366 41 10.2% 44 STLARES 89 1.73 56.0% 12.0 50 13.0 60 3 3 11 10.0 2 13.3% 33 STLARES 99 15 2 2 0 0 0 0.0% 33 STLARES 99 11.2 10.5 55.6% 19 5 5 2 2 0 0 0 0.0% 33 STLARES 99 11.2 10.5 55.6% 19 5 5 2 2 0 0 0 0.0% 33 STLARES 99 11.2 10.5 55.6% 19 5 5 2 2 0 0 0 0.0% 33 STLARES 99 11.3 14 52.9% 200 130 80 36 31 31 12.1% 42 STLARES 99 173 66.0% 262 128 674 31 12 19 48 60.0% 33 STLOUS COUNTY 624 734 54.1% 13.38 752 349 170 21 66 6.4% 33 STLOUS COUNTY 624 734 54.1% 13.58 752 349 170 21 66 6.4% 33 STLOUS COUNTY 624 734 54.1% 13.58 752 349 170 21 66 6.4% 33 STLOUS COUNTY 625 734 54.5% 13.173 805 124 129 48 6.0% 33 STLOUS COUNTY 625 734 54.1% 13.58 752 349 170 21 66 |            | DADE        | 4   | 5     | 55.6% | 9         | 3   | 3   | 1   | 0  | 2   | 22.2% | 68 |
| GREENE 234 320 57.8% 554 261 147 92 9 45 9.7% 42 HENRY 21 42 66.7% 63 23 18 15 1 6 11.1% 41 HICKORY 10 20 66.7% 30 9 10 5 2 4 20.0% 55 JASPER 106 199 65.2% 305 136 86 53 3 27 9.8% 42 LACLEDE 33 53 61.6% 86 44 23 11 1 7 9.93% 44 LACLEDE 37 58 61.1% 95 43 31 10 5 6 11.6% 44 MCDONALD 22 23 51.1% 45 19 19 3 0 4 8.9% 44 MILLER 23 31 57.4% 54 23 13 12 1 5 11.1% 511.1% MORGAN 22 32 59.3% 54 23 15 6 1 9 19 19 3 0 4 8.9% 44 MORGAN 22 32 59.3% 54 23 15 6 1 9 19 15 51.1% 45 19 19 19 15 11.1% 45 19 19 19 19 19 19 19 19 19 19 19 19 19  |            | DALLAS      | 20  | 22    | 52.4% | 42        | 15  | 11  | 9   | 1  | 6   | 16.7% | 52 |
| HENRY  |            | DOUGLAS     | 11  | 18    | 62.1% | 29        | 12  | 11  | 0   | 1  | 5   | 20.7% | 50 |
| HICKORY  |            | GREENE      | 234 | 320   | 57.8% | 554       | 261 | 147 | 92  | 9  | 45  | 9.7%  |    |
| JASPER   |            | HENRY       | 21  | 42    | 66.7% | 63        | 23  | 18  | 15  | 1  | 6   | 11.1% | 47 |
| LACLEDE 33 53 61.6% 86 44 23 11 1 7 9.3% 4  LAWRENCE 37 58 61.1% 95 43 31 10 5 6 11.6% 44  MCDONALD 22 23 51.1% 45 19 19 3 0 4 8.9% 44  MILLER 23 31 57.4% 54 23 13 12 1 5 11.1% 44  MORGAN 22 32 59.3% 54 23 15 6 1 9 9 18.5% 55  NEWTON 44 76 63.3% 120 39 40 26 3 12 12.5% 44  OZARK 7 16 69.6% 23 9 6 6 0 0 2 8.7% 44  POLK 26 37 58.7% 63 37 19 4 0 3 4.8% 33  STOLAIR 6 21 77.8% 27 13 9 4 0 1 3.7% 33  STONE 19 30 61.2% 49 20 18 6 0 5 10.2% 44  VERNON 27 31 53.4% 58 29 14 12 0 3 3 5.2% 34  VERNON 27 31 53.4% 58 29 14 12 0 3 3 5.2% 34  WEBSTER 25 44 63.8% 69 29 19 10 4 7 15.9% 44  KC REGION ANDREW 8 7 66.78% 230 1,027 675 366 41 194 10.2% 44  KC REGION ANDREW 8 7 66.78% 230 1,027 675 366 41 194 10.2% 44  CLAY 76 160 67.8% 236 108 70 40 2 16 7.6% 42  DE KALB 4 5 55.6% 9 5 2 2 0 0 0 0.0% 34  JACKSON 513 697 57.6% 1,210 561 316 207 29 97 10.4% 44  PLATTE 19 61 76.3% 80 42 18 13 0 7 8.8% 44  KC TOTAL 704 1,027 59.3% 1,731 805 456 295 36 139 10.1% 44  STI CHARLES 89 173 66.0% 262 128 67 43 1 23 9.2% 44  STI CHARLES 89 173 66.0% 262 128 67 43 1 23 9.2% 44  STI CHARLES 89 173 66.0% 262 128 67 43 1 23 9.2% 44  STI COUNTY 624 734 54.1% 1,358 752 349 170 21 66 6.4% 33  STI COUNTY 624 734 54.1% 1,358 752 349 170 21 66 6.4% 33  STI COUNTY 624 734 54.1% 1,358 752 349 170 21 66 6.4% 33  STI COUNTY 624 734 54.1% 1,358 752 349 170 21 66 6.4% 33  STI COUNTY 624 734 54.1% 1,358 752 349 170 21 66 6.4% 33  STI COUNTY 624 734 54.1% 1,358 752 349 170 21 66 6.4% 33  STI COUNTY 624 734 54.1% 1,358 752 349 170 21 66 6.4% 33  STI COUNTY 624 734 54.1% 1,358 752 349 170 21 66 6.4% 33  STI COUNTY 624 734 54.1% 1,358 752 349 170 21 66 6.4% 33  STI COUNTY 624 734 54.1% 1,358 752 349 170 21 66 6.4% 33  STI COUNTY 624 734 54.1% 1,358 752 349 170 21 66 6.4% 33  STI COUNTY 624 734 54.1% 1,358 752 349 170 21 66 6.4% 33  STI COUNTY 624 734 54.1% 1,358 752 349 170 21 66 6.4% 33  STI COUNTY 624 734 54.1% 1,358 752 349 170 21 66 6.4% 33  STI COUNTY 624 734 54.1% 1,358 752 349 170 21 66 6.4% 33  |            | HICKORY     | 10  | 20    | 66.7% | 30        | 9   | 10  | 5   | 2  | 4   | 20.0% | 56 |
| LAWRENCE   37   58   61.1%   95   43   31   10   5   6   11.6%   44  |            | JASPER      | 106 | 199   | 65.2% | 305       | 136 | 86  | 53  | 3  | 27  | 9.8%  | 42 |
| MCDONALD         22         23         51.1%         45         19         19         3         0         4         8.9%         44           MILLER         23         31         57.4%         54         23         13         12         1         5         11.1%         44           MORGAN         22         32         59.3%         54         23         15         6         1         9         18.5%         54           NEWTON         44         76         63.3%         120         39         40         26         3         12         12.5%         44           OZARK         7         16         69.6%         23         9         6         6         0         2         8.7%         42           POLK         26         37         58.7%         63         37         19         4         0         3         4.8%         33           ST CLAIR         6         21         77.8%         27         13         9         4         0         1         3.7%         33           STONE         19         30         61.2%         49         20         18         6  |            | LACLEDE     | 33  | 53    | 61.6% | 86        | 44  | 23  | 11  | 1  | 7   | 9.3%  | 41 |
| MILLER 23 31 57.4% 54 23 13 12 1 5 11.1% 44 MORGAN 22 32 59.3% 54 23 15 6 1 9 18.5% 55 MEWTON 44 76 63.3% 120 39 40 26 3 12 12.5% 45 OZARK 7 16 69.6% 23 9 6 6 6 0 2 8.7% 42 POLK 26 37 58.7% 63 37 19 4 0 3 4.6% 33 ST CLAIR 6 21 77.8% 27 13 9 4 0 1 3.37% 33 ST CLAIR 6 21 77.8% 27 13 9 4 0 1 3.37% 33 ST CLAIR 6 21 77.8% 27 13 9 4 0 1 3.37% 33 ST CLAIR 6 21 77.8% 49 20 18 6 0 5 10.2% 44 TANEY 47 86 64.7% 133 55 37 25 3 13 12.0% 44 VERNON 27 31 53.4% 58 29 14 12 0 3 3.5.2% 38 WEBSTER 25 44 63.8% 69 29 19 10 4 7 15.9% 45 SW TOTAL 909 1,394 60.5% 2,303 1,027 675 366 41 194 10.2% 45 KC REGION ANDREW 8 7 46.7% 15 9 3 1 0 2 13.3% 33 BUCHANAN 84 97 53.6% 181 80 47 32 5 17 12.2% 47 CLAY 76 160 67.8% 236 108 70 40 2 16 7.6% 44 CLAY 76 160 67.8% 236 108 70 40 2 16 7.6% 45 CLAY 76 160 67.8% 236 108 70 40 2 2 16 7.6% 45 CLAY 76 160 67.8% 236 108 70 40 2 2 16 7.6% 45 CLAY 76 160 67.8% 236 108 70 40 2 2 16 7.6% 45 CLAY 76 160 67.8% 236 108 70 40 2 2 10 0 0 0.0% 35 CLAY 76 10 10 10 10 10 10 10 10 10 10 10 10 10     |            | LAWRENCE    | 37  | 58    | 61.1% | 95        | 43  | 31  | 10  | 5  | 6   | 11.6% | 44 |
| MORGAN   22   32   59.3%   54   23   15   6   1   9   18.5%   55     NEWTON   44   76   63.3%   120   39   40   26   3   12   12.5%   44     OZARK   7   16   69.6%   23   9   6   6   0   2   8.7%   44     POLK   26   37   58.7%   63   37   19   4   0   3   4.8%   33     ST CLAIR   6   21   77.8%   27   13   9   4   0   1   3.7%   33     STONE   19   30   61.2%   49   20   18   6   0   5   10.2%   44     TANEY   47   86   64.7%   133   55   37   25   3   13   12.0%   44     VERNON   27   31   53.4%   58   29   14   12   0   3   5.2%     WEBSTER   25   44   63.8%   69   29   19   10   4   7   15.9%   44     SW TOTAL   909   1,394   60.5%   2,303   1,027   675   366   41   194   10.2%   44     KC REGION   ANDREW   8   7   46.7%   15   9   3   1   0   2   13.3%   33     BUCHANAN   84   97   53.6%   181   80   47   32   5   17   12.2%   44     CLAY   76   160   67.8%   236   108   70   40   2   16   7.6%   44     DE KALB   4   5   55.6%   9   5   2   2   0   0   0.0%   34     JACKSON   513   697   57.6%   1,210   561   316   207   29   97   10.4%   44     KC TOTAL   704   1,027   59.3%   1,731   805   456   295   36   139   10.1%   44     STL REGION   FRANKLIN   76   77   50.3%   153   71   49   20   2   11   8.5%   44     STL REGION   STL LOUIS COUNTY   624   734   54.1%   1,358   752   349   170   21   66   6.4%   35     STL TOTAL   1,536   1,642   51.7%   3,178   1,739   821   393   46   179   7.1%   33     STL TOTAL   1,536   1,642   51.7%   3,178   1,739   821   393   46   179   7.1%   33     STL TOTAL   1,536   1,642   51.7%   3,178   1,739   821   393   46   179   7.1%   33     STL TOTAL   1,536   1,642   51.7%   3,178   1,739   821   393   46   179   7.1%   33     STL TOTAL   1,536   1,642   51.7%   3,178   1,739   821   393   46   179   7.1%   33     STL TOTAL   1,536   1,642   51.7%   3,178   1,739   821   393   46   179   7.1%   33  |            | MCDONALD    | 22  | 23    | 51.1% | 45        | 19  | 19  | 3   | 0  | 4   | 8.9%  |    |
| NEWTON   |            | MILLER      | 23  | 31    | 57.4% | 54        | 23  | 13  | 12  | 1  | 5   | 11.1% | 44 |
| OZARK         7         16         69.6%         23         9         6         6         0         2         8.7%         42           POLK         26         37         58.7%         63         37         19         4         0         3         4.8%         34           STOLAIR         6         21         77.8%         27         13         9         4         0         1         3.7%         3           STONE         19         30         61.2%         49         20         18         6         0         5         10.2%         44           TANEY         47         86         64.7%         133         55         37         25         3         13         12.0%         44           VERNON         27         31         53.4%         58         29         14         12         0         3         5.2%         33           WEBSTER         25         44         63.8%         69         29         19         10         4         7         15.9%         43           KC REGION ANDREW         8         7         46.7%         15         9         3         1         <   |            | MORGAN      | 22  | 32    | 59.3% | 54        | 23  | 15  | 6   | 1  | 9   | 18.5% | 52 |
| POLK   26   37   58.7%   63   37   19   4   0   3   4.8%   34   35   35   35   35   35   35   35   |            | NEWTON      | 44  | 76    | 63.3% | 120       | 39  | 40  | 26  | 3  | 12  | 12.5% | 49 |
| ST CLAIR         6         21         77.8%         27         13         9         4         0         1         3.7%         3:           STONE         19         30         61.2%         49         20         18         6         0         5         10.2%         44           TANEY         47         86         64.7%         133         55         37         25         3         13         12.0%         44           VERNON         27         31         53.4%         58         29         14         12         0         3         5.2%         3           WEBSTER         25         44         63.8%         69         29         19         10         4         7         15.9%         4           SW TOTAL         909         1,394         60.5%         2,303         1,027         675         366         41         194         10.2%         4           KC REGION ANDREW         8         7         46.7%         15         9         3         1         0         2         13.3%         33           BUCHANAN         84         97         53.6%         181         80         47   |            | OZARK       | 7   | 16    | 69.6% | 23        | 9   | 6   | 6   | 0  | 2   | 8.7%  | 42 |
| STONE         19         30         61.2%         49         20         18         6         0         5         10.2%         44           TANEY         47         86         64.7%         133         55         37         25         3         13         12.0%         47           VERNON         27         31         53.4%         58         29         14         12         0         3         5.2%         36           WEBSTER         25         44         63.8%         69         29         19         10         4         7         15.9%         45           SW TOTAL         909         1,394         60.5%         2,303         1,027         675         366         41         194         10.2%         45           KC REGION ANDREW         8         7         46.7%         15         9         3         1         0         2         13.3%         33           BUCHANAN         84         97         53.6%         181         80         47         32         5         17         12.2%         44           CLAY         76         160         67.8%         236         108         7   |            | POLK        | 26  | 37    | 58.7% | 63        | 37  | 19  | 4   | 0  | 3   | 4.8%  | 34 |
| TANEY 47 86 64.7% 133 55 37 25 3 13 12.0% 47 VERNON 27 31 53.4% 58 29 14 12 0 3 5.2% 36 WEBSTER 25 44 63.8% 69 29 19 10 4 7 15.9% 47 SW TOTAL 909 1,394 60.5% 2,303 1,027 675 366 41 194 10.2% 47 KC REGION ANDREW 8 7 46.7% 15 9 3 1 0 2 13.3% 36 MEDICHANAN 84 97 53.6% 181 80 47 32 5 17 12.2% 47 CLAY 76 160 67.8% 236 108 70 40 2 16 7.6% 42 DE KALB 4 5 55.6% 9 5 2 2 0 0 0.0% 34 DACKSON 513 697 57.6% 1,210 561 316 207 29 97 10.4% 45 MEDICHANAN 84 MEDICHANAN 85 MEDICHANAN 85 MEDICHANAN 86 MEDICHANAN 86 MEDICHANAN 86 MEDICHANAN 86 MEDICHANAN 86 MEDICHANAN 87 MEDICHANAN 88 MEDICHANAN 88 MEDICHANAN 88 MEDICHANAN 88 MEDICHANAN 88 MEDICHANAN 88 MEDICHANAN 89 MEDICHAN 89 MED |            | ST CLAIR    | 6   | 21    | 77.8% | 27        | 13  | 9   | 4   | 0  | 1   | 3.7%  | 31 |
| VERNON         27         31         53.4%         58         29         14         12         0         3         5.2%         36           WEBSTER         25         44         63.8%         69         29         19         10         4         7         15.9%         47           SW TOTAL         909         1,394         60.5%         2,303         1,027         675         366         41         194         10.2%         43           KC REGION ANDREW         8         7         46.7%         15         9         3         1         0         2         13.3%         33           BUCHANAN         84         97         53.6%         181         80         47         32         5         17         12.2%         47           CLAY         76         160         67.8%         236         108         70         40         2         16         7.6%         42           DE KALB         4         5         55.6%         9         5         2         2         0         0         0.0%         34           PLATTE         19         61         76.3%         80         42         18 <td></td> <td>STONE</td> <td>19</td> <td>30</td> <td>61.2%</td> <td>49</td> <td>20</td> <td>18</td> <td>6</td> <td>0</td> <td>5</td> <td>10.2%</td> <td>44</td>   |            | STONE       | 19  | 30    | 61.2% | 49        | 20  | 18  | 6   | 0  | 5   | 10.2% | 44 |
| VERNON         27         31         53.4%         58         29         14         12         0         3         5.2%         36           WEBSTER         25         44         63.8%         69         29         19         10         4         7         15.9%         47           SW TOTAL         909         1,394         60.5%         2,303         1,027         675         366         41         194         10.2%         43           KC REGION ANDREW         8         7         46.7%         15         9         3         1         0         2         13.3%         33           BUCHANAN         84         97         53.6%         181         80         47         32         5         17         12.2%         47           CLAY         76         160         67.8%         236         108         70         40         2         16         7.6%         42           DE KALB         4         5         55.6%         9         5         2         2         0         0         0.0%         34           PLATTE         19         61         76.3%         80         42         18 <td></td> <td></td> <td>47</td> <td>86</td> <td></td> <td></td> <td>55</td> <td>37</td> <td>25</td> <td>3</td> <td>13</td> <td>12.0%</td> <td></td>   |            |             | 47  | 86    |       |           | 55  | 37  | 25  | 3  | 13  | 12.0% |    |
| WEBSTER         25         44         63.8%         69         29         19         10         4         7         15.9%         47           SW TOTAL         909         1,394         60.5%         2,303         1,027         675         366         41         194         10.2%         43           KC REGION ANDREW         8         7         46.7%         15         9         3         1         0         2         13.3%         38           BUCHANAN         84         97         53.6%         181         80         47         32         5         17         12.2%         47           CLAY         76         160         67.8%         236         108         70         40         2         16         7.6%         42           DE KALB         4         5         55.6%         9         5         2         2         0         0         0.0%         34           JACKSON         513         697         57.6%         1,210         561         316         207         29         97         10.4%         43           PLATTE         19         61         76.3%         80         42  |            |             | 27  | 31    | 53.4% |           | 29  | 14  | 12  | 0  |     |       |    |
| SW TOTAL         909         1,394         60.5%         2,303         1,027         675         366         41         194         10.2%         43           KC REGION ANDREW         8         7         46.7%         15         9         3         1         0         2         13.3%         33           BUCHANAN         84         97         53.6%         181         80         47         32         5         17         12.2%         47           CLAY         76         160         67.8%         236         108         70         40         2         16         7.6%         42           DE KALB         4         5         55.6%         9         5         2         2         0         0         0.0%         34           JACKSON         513         697         57.6%         1,210         561         316         207         29         97         10.4%         42           PLATTE         19         61         76.3%         80         42         18         13         0         7         8.8%         46           KC TOTAL         704         1,027         59.3%         1,731         805 <td></td> <td></td> <td>25</td> <td>44</td> <td>63.8%</td> <td>69</td> <td>29</td> <td>19</td> <td>10</td> <td>4</td> <td>7</td> <td>15.9%</td> <td></td>  |            |             | 25  | 44    | 63.8% | 69        | 29  | 19  | 10  | 4  | 7   | 15.9% |    |
| KC REGION         ANDREW         8         7         46.7%         15         9         3         1         0         2         13.3%         33           BUCHANAN         84         97         53.6%         181         80         47         32         5         17         12.2%         47           CLAY         76         160         67.8%         236         108         70         40         2         16         7.6%         42           DE KALB         4         5         55.6%         9         5         2         2         0         0         0.0%         34           JACKSON         513         697         57.6%         1,210         561         316         207         29         97         10.4%         43           PLATTE         19         61         76.3%         80         42         18         13         0         7         8.8%         46           KC TOTAL         704         1,027         59.3%         1,731         805         456         295         36         139         10.1%         43           STL REGION FRANKLIN         76         77         50.3%         153   |            |             | 909 | 1,394 |       |           |     | 675 | 366 | 41 | 194 |       |    |
| BUCHANAN         84         97         53.6%         181         80         47         32         5         17         12.2%         47           CLAY         76         160         67.8%         236         108         70         40         2         16         7.6%         42           DE KALB         4         5         55.6%         9         5         2         2         0         0         0.0%         34           JACKSON         513         697         57.6%         1,210         561         316         207         29         97         10.4%         45           PLATTE         19         61         76.3%         80         42         18         13         0         7         8.8%         46           KC TOTAL         704         1,027         59.3%         1,731         805         456         295         36         139         10.1%         43           STL REGION FRANKLIN         76         77         50.3%         153         71         49         20         2         11         8.5%         42           JEFFERSON         132         148         52.9%         280         130  | KC REGION  | ANDREW      | 8   |       |       |           | 9   | 3   | 1   | 0  | 2   | 13.3% | -  |
| CLAY         76         160         67.8%         236         108         70         40         2         16         7.6%         42           DE KALB         4         5         55.6%         9         5         2         2         0         0         0.0%         34           JACKSON         513         697         57.6%         1,210         561         316         207         29         97         10.4%         45           PLATTE         19         61         76.3%         80         42         18         13         0         7         8.8%         46           KC TOTAL         704         1,027         59.3%         1,731         805         456         295         36         139         10.1%         43           STL REGION FRANKLIN         76         77         50.3%         153         71         49         20         2         11         8.5%         42           JEFFERSON         132         148         52.9%         280         130         80         36         3         31         12.1%         44           ST CHARLES         89         173         66.0%         262 <td< td=""><td></td><td></td><td></td><td>97</td><td></td><td></td><td></td><td></td><td>32</td><td></td><td></td><td>-</td><td>-</td></td<>   |            |             |     | 97    |       |           |     |     | 32  |    |     | -     | -  |
| DE KALB         4         5         55.6%         9         5         2         2         0         0         0.0%         34           JACKSON         513         697         57.6%         1,210         561         316         207         29         97         10.4%         42           PLATTE         19         61         76.3%         80         42         18         13         0         7         8.8%         46           KC TOTAL         704         1,027         59.3%         1,731         805         456         295         36         139         10.1%         43           STL REGION FRANKLIN         76         77         50.3%         153         71         49         20         2         11         8.5%         42           JEFFERSON         132         148         52.9%         280         130         80         36         3         31         12.1%         44           ST CHARLES         89         173         66.0%         262         128         67         43         1         23         9.2%         42           ST LOUIS COUNTY         624         734         54.1%         1,358 <td></td>  |            |             |     |       |       |           |     |     |     |    |     |       |    |
| JACKSON         513         697         57.6%         1,210         561         316         207         29         97         10.4%         43           PLATTE         19         61         76.3%         80         42         18         13         0         7         8.8%         46           KC TOTAL         704         1,027         59.3%         1,731         805         456         295         36         139         10.1%         43           STL REGION FRANKLIN         76         77         50.3%         153         71         49         20         2         11         8.5%         42           JEFFERSON         132         148         52.9%         280         130         80         36         3         31         12.1%         44           ST CHARLES         89         173         66.0%         262         128         67         43         1         23         9.2%         42           ST LOUIS COUNTY         624         734         54.1%         1,358         752         349         170         21         66         6.4%         36           STL TOTAL         1,536         1,642         51.7% <td></td>  |            |             |     |       |       |           |     |     |     |    |     |       |    |
| PLATTE         19         61         76.3%         80         42         18         13         0         7         8.8%         44           KC TOTAL         704         1,027         59.3%         1,731         805         456         295         36         139         10.1%         43           STL REGION FRANKLIN         76         77         50.3%         153         71         49         20         2         11         8.5%         42           JEFFERSON         132         148         52.9%         280         130         80         36         3         31         12.1%         44           ST CHARLES         89         173         66.0%         262         128         67         43         1         23         9.2%         42           ST LOUIS COUNTY         624         734         54.1%         1,358         752         349         170         21         66         6.4%         32           ST LOUIS CITY         615         510         45.3%         1,125         658         276         124         19         48         6.0%         37           STL TOTAL         1,536         1,642         51.7  |            |             |     |       |       |           |     |     |     |    |     |       |    |
| KC TOTAL         704         1,027         59.3%         1,731         805         456         295         36         139         10.1%         43           STL REGION FRANKLIN         76         77         50.3%         153         71         49         20         2         11         8.5%         42           JEFFERSON         132         148         52.9%         280         130         80         36         3         31         12.1%         44           ST CHARLES         89         173         66.0%         262         128         67         43         1         23         9.2%         42           ST LOUIS COUNTY         624         734         54.1%         1,358         752         349         170         21         66         6.4%         34           ST LOUIS CITY         615         510         45.3%         1,125         658         276         124         19         48         6.0%         37           STL TOTAL         1,536         1,642         51.7%         3,178         1,739         821         393         46         179         7.1%         35   |            |             |     |       |       |           |     |     |     |    |     |       |    |
| STL REGION FRANKLIN         76         77         50.3%         153         71         49         20         2         11         8.5%         42           JEFFERSON         132         148         52.9%         280         130         80         36         3         31         12.1%         44           ST CHARLES         89         173         66.0%         262         128         67         43         1         23         9.2%         42           ST LOUIS COUNTY         624         734         54.1%         1,358         752         349         170         21         66         6.4%         34           ST LOUIS CITY         615         510         45.3%         1,125         658         276         124         19         48         6.0%         37           STL TOTAL         1,536         1,642         51.7%         3,178         1,739         821         393         46         179         7.1%         35  |            |             |     |       |       |           |     |     |     |    |     |       | 1  |
| JEFFERSON         132         148         52.9%         280         130         80         36         3         31         12.1%         44           ST CHARLES         89         173         66.0%         262         128         67         43         1         23         9.2%         42           ST LOUIS COUNTY         624         734         54.1%         1,358         752         349         170         21         66         6.4%         34           ST LOUIS CITY         615         510         45.3%         1,125         658         276         124         19         48         6.0%         33           STL TOTAL         1,536         1,642         51.7%         3,178         1,739         821         393         46         179         7.1%         35  | STL REGION |             |     |       |       |           |     |     |     |    |     | -     |    |
| ST CHARLES         89         173         66.0%         262         128         67         43         1         23         9.2%         42           ST LOUIS COUNTY         624         734         54.1%         1,358         752         349         170         21         66         6.4%         34           ST LOUIS CITY         615         510         45.3%         1,125         658         276         124         19         48         6.0%         33           STL TOTAL         1,536         1,642         51.7%         3,178         1,739         821         393         46         179         7.1%         35  |            |             |     |       |       |           |     |     |     |    |     |       |    |
| ST LOUIS COUNTY         624         734         54.1%         1,358         752         349         170         21         66         6.4%         34           ST LOUIS CITY         615         510         45.3%         1,125         658         276         124         19         48         6.0%         33           STL TOTAL         1,536         1,642         51.7%         3,178         1,739         821         393         46         179         7.1%         38   |            |             |     |       |       |           |     |     |     |    |     |       |    |
| ST LOUIS CITY         615         510         45.3%         1,125         658         276         124         19         48         6.0%         3°           STL TOTAL         1,536         1,642         51.7%         3,178         1,739         821         393         46         179         7.1%         38   |            |             |     |       |       |           |     |     |     |    |     | -     | 1  |
| STL TOTAL 1,536 1,642 51.7% 3,178 1,739 821 393 46 179 7.1% 3  |            |             |     |       |       |           |     |     |     |    |     |       | -  |
|  |            |             |     |       |       |           |     |     |     |    |     |       |    |
|  | STATEWIDE  | JIL I JIAL  |     |       |       |           |     |     |     |    |     |       |    |

## TABLE 16 MHABD NON-BLIND APPLICATIONS FOR PERSONS 65+ YEARS OF AGE AUGUST 2016

|            |                 |          |         | 7.00          | 3031 2010 |         |           |           |         |          |       |          |
|------------|-----------------|----------|---------|---------------|-----------|---------|-----------|-----------|---------|----------|-------|----------|
|            |                 |          |         |               |           | DAY     | S FOR APF | PLICATION | RESOLUT | TION     |       |          |
|            |                 | #        | #       | PERCENT       | TOTAL     | 30 DAYS | 31-45     | 46-90     | 91-105  | OVER     |       | AVERAGE  |
| NIM DECION | ATCHICON        |          |         |               | RESOLVED  | OR LESS | DAYS      | DAYS      | DAYS    | 105 DAYS |       | DAYS     |
| NW REGION  | CALDWELL        | 2        | 0       | 0.0%<br>25.0% | 2<br>4    | 3       | 2<br>1    | 0         | 0       |          | 0.070 | 44<br>27 |
|            |                 | <u> </u> | 6       |               |           | 9       | 2         | 0         | 0       |          |       | 16       |
|            | CARROLL<br>CASS | 18       | 22      | 55.0%         | 11<br>40  | 26      | 14        | 0         | 0       |          |       | 24       |
|            | CHARITON        | 4        | 3       |               | 7         | 4       | 2         | 1         | 0       |          |       | 25       |
|            | CLINTON         | 1        | 2       | 66.7%         | 3         | 1       | 2         | 0         | 0       |          |       | 29       |
|            | COOPER          | 9        | 5       |               | 14        | 7       | 6         | 1         | 0       |          |       | 29       |
|            | DAVIESS         | 1        | 4       |               | 5         | 4       | 1         | 0         | 0       |          | , ,   | 23       |
|            | GENTRY          | 0        | 3       |               | 3         | 2       | 1         | 0         | 0       |          | 0.070 | 28       |
|            | GRUNDY          | 5        | 2       |               | 7         | 4       | 2         | 1         | 0       |          | 0.070 | 27       |
|            | HARRISON        | 8        | 7       |               | 15        | 13      | 2         | 0         | 0       |          |       | 18       |
|            | HOLT            | 5        | 0       |               | 5         | 5       | 0         | 0         | 0       |          |       | 8        |
|            | JOHNSON         | 6        | 10      | 62.5%         | 16        | 8       | 7         | 1         | 0       |          |       | 28       |
|            | LAFAYETTE       | 5        | 4       | 44.4%         | 9         | 5       | 2         | 2         | 0       |          |       | 29       |
|            | LINN            | 8        | 3       |               | 11        | 6       | 3         | 0         | 0       |          |       | 48       |
|            | LIVINGSTON      | 5        | 3       |               | 8         | 7       | 1         | 0         | 0       |          |       | 17       |
|            | MERCER          | 1        | 2       |               | 3         | 2       | 1         | 0         | 0       |          |       | 24       |
|            | NODAWAY         | 3        | 3       |               | 6         | 1       | 3         | 2         | 0       |          | 0.070 | 39       |
|            | PETTIS          | 12       | 11      | 47.8%         | 23        | 15      | 7         | 0         | 0       |          | 4.3%  | 28       |
|            | PUTNAM          | 2        | 3       | 60.0%         | 5         | 5       | 0         | 0         | 0       | 0        |       | 14       |
|            | RAY             | 7        | 5       |               | 12        | 7       | 4         | 1         | 0       | 0        | 8.3%  | 22       |
|            | SALINE          | 6        | 5       |               | 11        | 6       | 4         | 1         | 0       | 0        |       | 28       |
|            | SULLIVAN        | 4        | 2       | 33.3%         | 6         | 4       | 1         | 1         | 0       | 0        | 16.7% | 27       |
|            | WORTH           | 1        | 4       | 80.0%         | 5         | 4       | 1         | 0         | 0       | 0        | 0.0%  | 23       |
|            | NW TOTAL        | 121      | 110     | 47.6%         | 231       | 148     | 69        | 11        | 0       | 3        | 6.1%  | 26       |
| NE REGION  | ADAIR           | 7        | 5       | 41.7%         | 12        | 9       | 3         | 0         | 0       | 0        | 0.0%  | 18       |
|            | AUDRAIN         | 4        | 8       | 66.7%         | 12        | 6       | 5         | 1         | 0       | 0        | 8.3%  | 27       |
|            | BOONE           | 37       | 13      | 26.0%         | 50        | 29      | 18        | 3         | 0       | 0        | 6.0%  | 24       |
|            | CALLAWAY        | 15       | 7       | 31.8%         | 22        | 16      | 5         | 0         | 0       | 1        | 4.5%  | 33       |
|            | CLARK           | 4        | 2       | 33.3%         | 6         | 3       | 3         | 0         | 0       | 0        | 0.0%  | 27       |
|            | COLE            | 11       | 13      | 54.2%         | 24        | 9       | 10        | 5         | 0       | 0        | 20.8% | 33       |
|            | GASCONADE       | 7        | 6       | 46.2%         | 13        | 9       | 4         | 0         | 0       | 0        | 0.0%  | 23       |
|            | HOWARD          | 4        | 1       | 20.0%         | 5         | 4       | 0         | 1         | 0       | 0        | 20.0% | 21       |
|            | KNOX            | 3        | 1       | 25.0%         | 4         | 3       | 1         | 0         | 0       | 0        | 0.0%  | 18       |
|            | LEWIS           | 2        | 1       | 33.3%         | 3         | 2       | 1         | 0         | 0       | 0        | 0.0%  | 18       |
|            | LINCOLN         | 19       | 3       | 13.6%         | 22        | 17      | 2         | 3         | 0       | 0        | 13.6% | 22       |
|            | MACON           | 3        | 2       | 40.0%         | 5         | 3       | 2         | 0         | 0       | 0        | 0.0%  |          |
|            | MARION          | 8        | 3       |               | 11        | 9       | 0         | 1         | 0       | 1        |       | 32       |
|            | MONITEAU        | 4        | 4       |               | 8         | 5       | 0         | 1         | 0       |          |       | 94       |
|            | MONROE          | 4        | 3       |               | 7         | 3       | 1         | 3         | 0       |          |       | 34       |
|            | MONTGOMERY      | 6        | 1       |               | 7         | 4       | 3         | 0         | 0       |          |       | 27       |
|            | OSAGE           | 6        | 1       |               | 7         | 2       | 5         | 0         | 0       |          |       |          |
|            | PIKE            | 8        | 6       |               | 14        | 9       | 5         | 0         | 0       |          |       | 23       |
|            | RALLS           | 1        | 4       |               | 5         | 5       | 0         | 0         | 0       |          |       | 15       |
|            | RANDOLPH        | 8        | 5       |               | 13        | 8       | 4         | 1         | 0       |          |       | 26       |
|            | SCHUYLER        | 2        | 0       |               | 2         | 2       | 0         | 0         | 0       |          |       | 17       |
|            | SCOTLAND        | 1        | 2       |               | 3         | 2       | 1         | 0         | 0       |          |       | 22       |
|            | SHELBY          | 2        | 1       |               | 3         | 1       | 2         | 0         | 0       |          |       |          |
|            | WARREN          | 6        | 5       |               | 11        | 6       | 5         | 0         | 0       |          |       | 27       |
| 05 0501011 | NE TOTAL        | 172      | 97      | 36.1%         | 269       | 166     | 80        | 19        | 0       |          |       | 28       |
| SE REGION  | BOLLINGER       | 0        | 2       |               | 2         | 1       | 1         | 0         | 0       |          |       | 28       |
|            | BUTLER          | 17       | 18      |               | 35        | 21      | 13        | 1         | 0       |          |       | 26       |
|            | CAPE GIRARDEAU  | 15       | 9       |               | 24        | 15      | 7         | 2         | 0       |          |       | 27       |
|            | CARTER          | 3        | 3       |               | 6         | 5       | 0         | 0         | 0       |          |       |          |
|            | CRAWFORD        | 8        | 11      |               |           | 8       | 9         | 2         | 0       |          |       | 33       |
|            | DENT            | 7        | 7       |               |           | 7       | 4         | 3         | 0       |          |       |          |
|            | DUNKLIN         | 19       | 14      |               | 33        | 20      | 10        | 3         | 0       |          |       | 23       |
|            | HOWELL<br>IRON  | 23<br>3  | 13<br>6 |               | 36<br>9   | 25<br>6 | 10<br>3   | 1<br>0    | 0       |          |       | 23<br>24 |
|            | MADISON         | 1        | 6       |               | 7         | 5       | 2         | 0         | 0       |          |       | 28       |
|            | MARIES          | 0        | 2       |               |           | 0       | 2         | 0         | 0       |          |       | 42       |
| 1          | MAINILO         | U        |         | 100.0%        | 2         | U       |           | U         | U       | 0        | 0.0%  | 42       |

## TABLE 16 MHABD NON-BLIND APPLICATIONS FOR PERSONS 65+ YEARS OF AGE AUGUST 2016

|             |                            |            |         | AUC      | 1031 2016 |         |           |       |        |          |       |          |
|-------------|----------------------------|------------|---------|----------|-----------|---------|-----------|-------|--------|----------|-------|----------|
|             |                            |            |         |          |           |         | S FOR APP |       |        | _        |       |          |
|             |                            | #          | #       | PERCENT  | TOTAL     | 30 DAYS | 31-45     | 46-90 | 91-105 | OVER     |       | AVERAGE  |
| CE DECION I | MICCICCIDDI                | APPROVED   |         | REJECTED |           | OR LESS | DAYS      | DAYS  | DAYS   | 105 DAYS |       | DAYS     |
|             | MISSISSIPPI                | 4          | 2       | 33.3%    | 6         | 9       | 3         | 0     | 0      |          | 0.070 | 26       |
|             | NEW MADRID                 | 9          | 11      | 55.0%    | 20        | ·       | 9         | 2     | 0      |          |       | 31       |
|             | OREGON                     | 5          | 4       |          | 9         | 6       | 3         | 0     | 0      |          | 0.070 | 21       |
|             | PEMISCOT                   | 7          | 7       | 50.0%    | 14        | 8       | 4         | 2     | 0      |          |       | 31       |
|             | PERRY                      | 5          | 1       | 16.7%    | 6         | 3       | 3         | 0     | 0      |          |       | 32       |
|             | PHELPS                     | 19         | 5       |          | 24        | 14      | 10        | 0     | 0      |          | 0.070 | 25       |
|             | PULASKI                    | 4          | 6       |          | 10        | 8       | 2         | 0     | 0      |          | 0.070 | 22       |
| -           | REYNOLDS                   | 4          | 5       |          | 9         | 1       | 7         | 1     | 0      |          |       | 39       |
|             | RIPLEY                     | 7          | 2       |          | 9         | 8       | 1         | 0     | 0      |          |       | 17       |
|             | ST FRANCOIS                | 25         | 9       |          | 34        | 20      | 14        | 0     | 0      |          |       | 24       |
|             | STE GENEVIEVE              | 3          | 5       |          | 8         | 7       | 1         | 0     | 0      |          | 0.070 | 16       |
|             | SCOTT                      | 20         | 9       | 31.0%    | 29        | 20      | 9         | 0     | 0      | 0        | 0.0%  | 24       |
|             | SHANNON                    | 5          | 10      | 66.7%    | 15        | 7       | 7         | 1     | 0      | 0        | 6.7%  | 27       |
|             | STODDARD                   | 12         | 12      | 50.0%    | 24        | 14      | 8         | 1     | 0      | 1        | 0.070 | 36       |
|             | TEXAS                      | 14         | 8       | 36.4%    | 22        | 17      | 5         | 0     | 0      | 0        | 0.0%  | 16       |
|             | WASHINGTON                 | 9          | 8       | 47.1%    | 17        | 10      | 6         | 0     | 0      | 1        | 5.9%  | 30       |
|             | WAYNE                      | 6          | 0       | 0.0%     | 6         | 4       | 2         | 0     | 0      | 0        | 0.0%  | 26       |
|             | WRIGHT                     | 6          | 5       | 45.5%    | 11        | 7       | 4         | 0     | 0      | 0        | 0.0%  | 19       |
|             | SE TOTAL                   | 260        | 200     | 43.5%    | 460       | 279     | 159       | 19    | 0      | 3        | 4.8%  | 26       |
| SW REGION   | BARRY                      | 8          | 6       | 42.9%    | 14        | 10      | 3         | 0     | 1      | 0        | 7.1%  | 27       |
|             | BARTON                     | 8          | 0       | 0.0%     | 8         | 7       | 0         | 0     | 0      | 1        | 12.5% | 24       |
|             | BATES                      | 5          | 4       |          | 9         | 4       | 4         | 0     | 1      | 0        |       | 31       |
| <b>-</b>    | BENTON                     | 5          | 11      | 68.8%    | 16        | 11      | 5         | 0     | 0      |          |       | 21       |
|             | CAMDEN                     | 5          | 2       |          | 7         | 7       | 0         | 0     | 0      |          | 0.070 | 12       |
|             | CEDAR                      | 1          | 6       |          | 7         | 6       | 0         | 1     | 0      |          | 0.070 | 22       |
|             | CHRISTIAN                  | 18         | 13      | 41.9%    | 31        | 21      | 9         | 1     | 0      |          |       | 23       |
|             | DADE                       | 10         | 2       |          | 3         | 2       | 1         | 0     | 0      |          | 0     | 25       |
| <b>-</b>    | DALLAS                     | 4          | 6       |          | 10        | 9       | 1         | 0     | 0      |          |       | 15       |
| -           | DOUGLAS                    | 5          | 0       |          | 5         | 3       | 2         | 0     | 0      |          | 0.070 | 25       |
|             |                            | 79         | ~       |          |           | 78      | _         | 7     | 0      |          | 0.070 | 27       |
|             | GREENE                     | _          | 50<br>4 |          | 129       |         | 44        |       | 0      |          | 0     |          |
|             | HENRY                      | 11<br>0    |         | _0 /0    | 15        | 11      | 3         | 1     | 0      |          |       | 21<br>27 |
| -           | HICKORY                    | -          | 6       |          | 6         | 3       |           | 0     |        |          | 0.070 |          |
| <b>-</b>    | JASPER                     | 33         | 21      | 38.9%    | 54        | 34      | 15        | 4     | 0      | -        | 0.070 | 32       |
| <b>-</b>    | LACLEDE                    | 21         | 14      | 40.0%    | 35        | 18      | 16        | 0     | 0      |          |       | 30       |
|             | LAWRENCE                   | 16         | 15      | 48.4%    | 31        | 15      | 15        | 1     | 0      |          | 0     | 30       |
|             | MCDONALD                   | 7          | 4       | 36.4%    | 11        | 6       | 2         | 3     | 0      |          |       | 28       |
|             | MILLER                     | 10         |         |          | 16        | 11      |           | 2     | 1      | ·        |       |          |
|             | MORGAN                     | 11         | 17      | 60.7%    | 28        | 11      | 15        | 2     | 0      |          |       |          |
|             | NEWTON                     | 28         | 12      |          | 40        | 22      | 15        | 3     | 0      |          |       | 29       |
|             | OZARK                      | 7          | 5       |          | 12        | 8       | 4         | 0     |        |          |       | 20       |
|             | POLK                       | 6          |         |          | 15        | 11      | 3         | 1     | 0      |          |       | 20       |
|             | ST CLAIR                   | 5          | 1       |          | 6         | 5       | 1         | 0     | 0      |          |       |          |
|             | STONE                      | 14         |         |          | 28        | 13      | 9         | 5     | 0      |          |       | 36       |
|             | TANEY                      | 14         | 19      |          | 33        | 16      |           | 1     | 0      |          |       | 35       |
|             | VERNON                     | 8          |         |          | 9         | 6       | 3         | 0     | 0      |          |       | 22       |
|             | WEBSTER                    | 7          | 4       |          | 11        | 5       | 5         | 0     | 0      |          |       | 52       |
|             | SW TOTAL                   | 337        | 252     | 42.8%    | 589       | 353     | 195       | 32    | 3      |          |       | 28       |
| KC REGION   | ANDREW                     | 2          | 2       |          | 4         | 3       | 1         | 0     | 0      | 0        |       |          |
|             | BUCHANAN                   | 20         | 8       |          | 28        | 19      | 7         | 2     | 0      | 0        |       | 24       |
|             | CLAY                       | 44         | 25      | 36.2%    | 69        | 43      | 16        | 9     | 1      | 0        | 14.5% | 29       |
|             | DE KALB                    | 3          | 2       | 40.0%    | 5         | 5       | 0         | 0     | 0      | 0        | 0.0%  | 12       |
|             | JACKSON                    | 198        | 124     | 38.5%    | 322       | 203     | 100       | 17    | 1      | 1        | 5.9%  | 25       |
|             | PLATTE                     | 13         | 5       | 27.8%    | 18        | 8       | 7         | 2     | 0      | 1        | 16.7% | 35       |
|             | KC TOTAL                   | 280        | 166     |          | 446       | 281     | 131       | 30    | 2      | 2        |       | 26       |
| STL REGION  |                            | 28         | 20      |          | 48        | 26      | 21        | 1     | 0      |          |       | 27       |
|             | JEFFERSON                  | 45         | 36      |          | 81        | 48      | 28        | 5     | 0      |          |       |          |
|             | ST CHARLES                 | 44         | 30      |          | 74        | 44      | 26        | 4     | 0      |          |       | 26       |
|             | ST LOUIS COUNTY            | 276        | 170     |          | 446       | 274     | 149       | 20    | 0      |          |       | 26       |
|             |                            |            |         | 32.5%    | 231       | 162     | 66        |       | 0      |          |       | 22       |
|             | ST LOUIS CITY              | 156        | 75      | 32.370   | 201       | 102     | 00        | 3     | ()     | ().      | 1.3%  |          |
|             | ST LOUIS CITY<br>STL TOTAL | 156<br>549 | 331     | 37.6%    | 880       | 554     | 290       | 33    | 0      |          |       |          |

# TABLE 17 MHABD BLIND APPLICATIONS AUGUST 2016

|           |                          |          |          |          |          | DAY     | S FOR APP | PLICATION | I RESOLU | TION     |         |         |
|-----------|--------------------------|----------|----------|----------|----------|---------|-----------|-----------|----------|----------|---------|---------|
|           |                          | #        | #        | PERCENT  | TOTAL    | 30 DAYS | 31-45     | 46-90     | 91-105   | OVER     | % OVER  | AVERAGE |
|           |                          | APPROVED | REJECTED | REJECTED | RESOLVED | OR LESS | DAYS      | DAYS      | DAYS     | 105 DAYS | 90 DAYS | DAYS    |
| NW REGION | ATCHISON                 | 0        | 0        | 0.0%     | 0        | 0       | 0         | 0         | 0        | 0        | 0.0%    | 0       |
|           | CALDWELL                 | 0        | 1        | 100.0%   | 1        | 0       | 1         | 0         | 0        | 0        |         | 43      |
|           | CARROLL                  | 0        | 0        | 0.0%     | 0        | 0       | 0         | 0         | 0        | 0        | 0.0%    | 0       |
|           | CASS                     | 0        | 4        | 100.0%   | 4        | 1       | 2         | 0         | 0        | 1        | 25.0%   | 138     |
|           | CHARITON                 | 0        | 0        | 0.0%     | 0        | 0       | 0         | 0         | 0        | 0        | 0.0%    | 0       |
|           | CLINTON                  | 0        | 0        | 0.0%     | 0        | 0       | 0         | 0         | 0        | 0        | 0.0%    | 0       |
|           | COOPER                   | 0        | 0        | 0.0%     | 0        | 0       | 0         | 0         | 0        | 0        | 0.0%    | 0       |
|           | DAVIESS                  | 0        | 0        | 0.0%     | 0        | 0       | 0         | 0         | 0        | 0        | 0.0%    | 0       |
|           | GENTRY                   | 0        | 0        | 0.0%     | 0        | 0       | 0         | 0         | 0        | 0        | 0.0%    | 0       |
|           | GRUNDY                   | 0        | 0        | 0.0%     | 0        | 0       | 0         | 0         | 0        | 0        | 0.0%    | 0       |
|           | HARRISON                 | 0        | 0        | 0.0%     | 0        | 0       | 0         | 0         | 0        | 0        | 0.0%    | 0       |
|           | HOLT                     | 0        | 0        | 0.0%     | 0        | 0       | 0         | 0         | 0        | 0        | 0.0%    | 0       |
|           | JOHNSON                  | 0        | 0        | 0.0%     | 0        | 0       | 0         | 0         | 0        | 0        | 0.0%    | 0       |
|           | LAFAYETTE                | 0        | 0        | 0.0%     | 0        | 0       | 0         | 0         | 0        | 0        | 0.0%    | 0       |
|           | LINN                     | 0        | 1        | 100.0%   | 1        | 0       | 1         | 0         | 0        | 0        | 0.0%    | 44      |
|           | LIVINGSTON               | 0        | 0        | 0.0%     | 0        | 0       | 0         | 0         | 0        | 0        | 0.0%    | 0       |
|           | MERCER                   | 0        | 0        | 0.0%     | 0        | 0       | 0         | 0         | 0        | 0        | 0.0%    | 0       |
|           | NODAWAY                  | 0        | 0        | 0.0%     | 0        | 0       | 0         | 0         | 0        | 0        | 0.0%    | 0       |
|           | PETTIS                   | 1        | 0        | 0.0%     | 1        | 0       | 0         | 0         | 0        | 1        | 100.0%  | 123     |
|           | PUTNAM                   | 0        | 0        | 0.0%     | 0        | 0       | 0         | 0         | 0        | 0        |         | 0       |
|           | RAY                      | 0        | 0        | 0.0%     | 0        | 0       | 0         | 0         | 0        | 0        | 0.0%    | 0       |
|           | SALINE                   | 0        | 0        | 0.0%     | 0        | 0       | 0         | 0         | 0        | 0        |         | 0       |
|           | SULLIVAN                 | 0        | 0        | 0.0%     | 0        | 0       | 0         | 0         | 0        | 0        | 0.0%    | 0       |
|           | WORTH                    | 0        | 0        | 0.0%     | 0        | 0       | 0         | 0         | 0        | 0        | 0.0%    | 0       |
|           | NW TOTAL                 | 1        | 6        | 85.7%    | 7        | 1       | 4         | 0         | 0        | 2        |         | 109     |
| NE REGION | ADAIR                    | 0        |          | 100.0%   | 1        | 0       | 1         | 0         | 0        | 0        |         | 44      |
|           | AUDRAIN                  | 0        | 0        |          | 0        | 0       | 0         | 0         | 0        | 0        |         | 0       |
|           | BOONE                    | 1        | 1        | 50.0%    | 2        | 1       | 0         | 1         | 0        | 0        |         | 40      |
|           | CALLAWAY                 | 0        | 0        |          | 0        | 0       | 0         | 0         | 0        | 0        | 0.070   | 0       |
|           | CLARK                    | 0        | 1        | 100.0%   | 1        | 0       | 1         | 0         | 0        | 0        |         | 44      |
|           | COLE                     | 0        | 3        |          | 3        | 0       | 1         | 0         | 0        | 2        |         | 216     |
|           | GASCONADE                | 0        |          |          | 0        | 0       | 0         | 0         | 0        | 0        |         | 0       |
|           | HOWARD                   | 0        | 0        |          | 0        | 0       | 0         | 0         | 0        | 0        |         | 0       |
|           | KNOX                     | 0        | 0        | 0.0%     | 0        | 0       | 0         | 0         | 0        | 0        |         | 0       |
|           | LEWIS                    | 0        | 0        |          | 0        | 0       | 0         | 0         | 0        | 0        |         | 0       |
|           | LINCOLN                  | 0        | 0        | 0.0%     | 0        | 0       | 0         | 0         | 0        | 0        |         | 0       |
|           | MACON                    | 0        | 0        | 0.0%     | 0        | 0       | 0         | 0         | 0        | 0        | 0.070   |         |
|           | MARION                   | 0        |          |          | 1        |         |           | 0         | 0        | _        |         |         |
|           | MONITEAU                 | 0        |          |          | 0        | 0       | 0         | 0         | 0        | 0        |         |         |
|           | MONROE                   | 0        | •        |          | 0        | 0       | 0         | 0         | 0        | 0        |         |         |
|           | MONTGOMERY               | 0        |          |          | 0        | 0       | 0         | 0         | 0        | 0        |         |         |
|           | OSAGE                    | 0        |          |          | 0        | 0       | 0         | 0         | 0        | 0        |         |         |
|           | PIKE                     | 0        |          |          | 0        | 0       | 0         | 0         | 0        | 0        |         |         |
|           | RALLS                    | 0        |          |          | 0        | 0       | 0         | 0         | 0        | 0        |         |         |
|           | RANDOLPH                 | 0        |          | 100.0%   | 1        | 0       | 1         | 0         | 0        | 0        |         |         |
|           | SCHUYLER                 | 0        |          |          | 0        | 0       | 0         | 0         | 0        | 0        |         |         |
|           | SCOTLAND                 | 0        |          |          | 0        | 0       | 0         | 0         | 0        | 0        |         |         |
|           | SHELBY                   | 0        |          |          | 0        | 0       |           | 0         | 0        | 0        |         |         |
| -         | WARREN                   | 0        |          | 100.0%   | 1        | 0       | 1         | 0         | 0        | 0        |         |         |
|           | NE TOTAL                 | 1        | 9        |          | 10       | 1       | 6         | 1         | 0        | 2        |         |         |
| SE REGION | BOLLINGER                | 0        |          |          | 0        | 0       | 0         | 0         | 0        | 0        |         |         |
| OL INLUIN | BUTLER                   | 1        | 1        | 50.0%    | 2        | 0       | 0         | 1         | 0        | 1        | 50.0%   |         |
| -         | CAPE GIRARDEAU           | 0        |          |          | 1        | 0       | 1         | 0         | 0        | 0        |         | 36      |
| -         | CAPE GIRARDEAU<br>CARTER | 0        |          |          | 1        | 0       | 0         | 0         | 0        | 1        |         | 111     |
| <u> </u>  | CRAWFORD                 |          |          |          |          | 0       |           |           | 0        | 0        |         |         |
| <u> </u>  |                          | 0        |          |          | 3        | 0       | 2         | 1         |          |          |         |         |
| <u> </u>  | DENT                     | 0        |          | 100.0%   | 1        |         | 0         | 1         | 0        | 0        |         |         |
| -         | DUNKLIN                  | 0        |          | 100.0%   | 2        | 0       |           | 2         | 0        | 0        |         |         |
|           | HOWELL                   | 0        |          | 100.0%   | 1        | 0       | 1         | 0         | 0        | 0        |         |         |
|           | IRON                     | 0        |          | 100.0%   | 1        | 0       | 1         | 0         | 0        | 0        |         |         |
| <u> </u>  | MADISON                  | 1        | 1        |          | 2        | 0       |           | 1         | 0        | 1        |         | 143     |
|           | MARIES                   | 0        | 0        | 0.0%     | 0        | 0       | 0         | 0         | 0        | 0        | 0.0%    | 0       |

# TABLE 17 MHABD BLIND APPLICATIONS AUGUST 2016

|            |                    |          |          |                  |       | DAY     | 'S FOR API | PLICATION | I RESOLU | TION |   |              |
|------------|--------------------|----------|----------|------------------|-------|---------|------------|-----------|----------|------|---|--------------|
|            |                    | #        | #        | PERCENT          | TOTAL | 30 DAYS | 31-45      | 46-90     | 91-105   | OVER | % OVER                                  | AVERAGE      |
| 05.0501011 | Lucaicainni        | APPROVED | REJECTED |                  |       |         | DAYS       | DAYS      | DAYS     |      | 90 DAYS                                 | DAYS         |
| SE REGION  | MISSISSIPPI        | 1        | 0        |                  | 1     | 0       | 0          | 0         | 1        | 0    |   |              |
|            | NEW MADRID         | 0        | 0        | 0.0%             | 0     | 0       | 0          | 0         | 0        | 0    |   | •            |
|            | OREGON             | 0        | 0        | 0.0%             | 0     | 0       | 0          | 0         | 0        | 0    | 0.070                                   |              |
|            | PEMISCOT           | 0        | 2        | 100.0%           | 2     | 0       | 1          | 1         | 0        | 0    | 0.070                                   |              |
|            | PERRY              | 0        | 2        | 100.0%           | 2     | 0       | 1          | 0         | 0        | 1    |   | 1            |
|            | PHELPS             | 0        | 0        | 100.0%           | 0     | 1 0     | 1<br>0     | 0         | 0        | 0    |   |              |
|            | PULASKI            | 0        | 1        |                  | 1     | 0       | 0          | 0         | 0        | 1    | 0.070                                   |              |
|            | REYNOLDS<br>RIPLEY | 0        | 1        | 100.0%<br>100.0% | 1     | 0       | 1          | 0         | 0        | 0    | 100.0%                                  | 1            |
|            | ST FRANCOIS        | 0        | 1        | 100.0%           | 1     | 0       | 0          | 1         | 0        | 0    |   |              |
|            | STE GENEVIEVE      | 0        | 0        |                  | 0     | 0       | 0          | 0         | 0        | 0    |   | 1            |
|            | SCOTT              | 0        | 2        | 100.0%           | 2     | 0       | 0          | 2         | 0        | 0    |   | •            |
|            | SHANNON            | 0        | 1        | 100.0%           | 1     | 1       | 0          | 0         | 0        | 0    |   | 1            |
|            | STODDARD           | 0        | 0        |                  | 0     | 0       | 0          | 0         | 0        | 0    |   |              |
|            | TEXAS              | 0        | 3        | 100.0%           | 3     | 0       | 2          | 0         | 0        | 1    |   |              |
|            | WASHINGTON         | 0        | 4        | 100.0%           | 4     | 2       | 1          | 1         | 0        | 0    |   | 44           |
|            | WASHINGTON         | 0        | 2        | 100.0%           | 2     | 0       | 0          | 2         | 0        | 0    |   | 63           |
|            | WRIGHT             | 1        | 0        | 0.0%             | 1     | 1       | 0          | 0         | 0        | 0    | 0.070                                   | 1            |
|            | SE TOTAL           | 4        | 35       | 89.7%            | 39    | 5       | 12         | 14        | 2        | 6    | 0.070                                   | 1            |
| SW REGION  |                    | 1        | 2        | 66.7%            | 39    | 0       | 1          | 1         | 0        | 1    | ł – – – – – – – – – – – – – – – – – – – |              |
| OW REGION  | BARTON             | 0        | 0        |                  | 0     | 0       | 0          | 0         | 0        | 0    | 00.070                                  |              |
|            | BATES              | 0        | 1        | 100.0%           | 1     | 0       | 1          | 0         | 0        | 0    |   | 1            |
|            | BENTON             | 0        | 0        |                  | 0     | 0       | 0          | 0         | 0        | 0    |   |              |
|            | CAMDEN             | 0        | 1        | 100.0%           | 1     | 0       | 0          | 1         | 0        | 0    |   |              |
|            | CEDAR              | 0        | 0        |                  | 0     | 0       | 0          | 0         | 0        | 0    |   | 1            |
|            | CHRISTIAN          | 0        |          |                  | 0     | 0       | 0          | 0         | 0        |      |   | •            |
|            | DADE               | 0        | 0        | 0.0%             | 0     | 0       | 0          | 0         | 0        | 0    |   |              |
|            | DALLAS             | 0        | 0        | 0.0%             | 0     | 0       | 0          | 0         | 0        | 0    | ł – – – – – – – – – – – – – – – – – – – |              |
|            | DOUGLAS            | 0        | 0        | 0.0%             | 0     | 0       | 0          | 0         | 0        | 0    |   | <del> </del> |
|            | GREENE             | 0        | 10       | 100.0%           | 10    | 1       | 1          | 7         | 0        | 1    | 10.0%                                   | 66           |
|            | HENRY              | 1        | 1        | 50.0%            | 2     | 0       | 0          | 1         | 0        | 1    | 50.0%                                   | 1            |
|            | HICKORY            | 0        | 0        | 0.0%             | 0     | 0       | 0          | 0         | 0        | 0    | 0.0%                                    | 0            |
|            | JASPER             | 0        | 5        | 100.0%           | 5     | 0       | 3          | 2         | 0        | 0    | 0.0%                                    | 58           |
|            | LACLEDE            | 0        | 1        | 100.0%           | 1     | 0       | 0          | 0         | 0        | 1    | 100.0%                                  | 132          |
|            | LAWRENCE           | 0        | 0        | 0.0%             | 0     | 0       | 0          | 0         | 0        | 0    | 0.0%                                    | 0            |
|            | MCDONALD           | 0        | 0        | 0.0%             | 0     | 0       | 0          | 0         | 0        | 0    | 0.0%                                    | 0            |
|            | MILLER             | 0        | 1        | 100.0%           | 1     | 0       | 1          | 0         | 0        | 0    | 0.0%                                    | 43           |
|            | MORGAN             | 0        | 0        | 0.0%             | 0     | 0       | 0          | 0         | 0        | 0    | 0.0%                                    | 0            |
|            | NEWTON             | 1        | 1        | 50.0%            | 2     | 0       | 0          | 1         | 0        | 1    | 50.0%                                   | 106          |
|            | OZARK              | 0        | 0        | 0.0%             | 0     | 0       | 0          | 0         | 0        | 0    | 0.0%                                    | 0            |
|            | POLK               | 0        | 1        | 100.0%           | 1     | 0       | 1          | 0         | 0        | 0    | 0.0%                                    | 42           |
|            | ST CLAIR           | 0        | 0        | 0.0%             | 0     | 0       | 0          | 0         | 0        | 0    | 0.0%                                    | 0            |
|            | STONE              | 0        | 3        | 100.0%           | 3     | 0       | 2          | 1         | 0        | 0    | 0.0%                                    |              |
|            | TANEY              | 1        | 3        | 75.0%            | 4     | 0       |            | 2         | 0        | 0    | 0.0%                                    | 61           |
|            | VERNON             | 0        | 0        | 0.0%             | 0     | 0       | 0          | 0         | 0        | 0    | 0.0%                                    |              |
|            | WEBSTER            | 0        | 1        | 100.0%           | 1     | 0       | 0          | 0         | 0        | 1    | 100.0%                                  |              |
|            | SW TOTAL           | 4        | 31       | 88.6%            | 35    | 1       | 12         | 16        | 0        | 6    | 17.1%                                   | 74           |
| KC REGION  | ANDREW             | 0        |          |                  | 0     |         |            | 0         | 0        |      |   |              |
|            | BUCHANAN           | 0        | 1        | 100.0%           | 1     | 0       | 0          | 1         | 0        | 0    | 0.0%                                    |              |
|            | CLAY               | 0        | 4        | 100.0%           | 4     | 1       | 0          | 3         | 0        |      |   |              |
|            | DE KALB            | 0        |          |                  | 0     |         |            | 0         | 0        |      |   |              |
|            | JACKSON            | 3        | 24       | 88.9%            | 27    | 6       | 7          | 7         | 0        | 7    | 25.9%                                   |              |
|            | PLATTE             | 0        |          | 100.0%           | 1     | 0       | 0          | 0         | 1        | 0    |   |              |
|            | KC TOTAL           | 3        |          |                  | 33    | 7       | 7          | 11        | 1        | 7    |   |              |
| STL REGION |                    | 0        |          |                  | 3     | 1       | 0          | 2         | 0        | 0    | ł – – – – – – – – – – – – – – – – – – – |              |
|            | JEFFERSON          | 1        | 2        |                  | 3     | 0       | 2          | 0         | 0        |      |   |              |
|            | ST CHARLES         | 2        | 3        |                  | 5     |         | 0          | 2         | 0        |      |   |              |
|            | ST LOUIS COUNTY    | 5        | 14       |                  | 19    |         | 2          | 10        | 0        | 2    |   |              |
|            | ST LOUIS CITY      | 0        | 8        | 100.0%           | 8     | 3       |            | 1         | 0        | 1    | 12.5%                                   |              |
|            | STL TOTAL          | 8        |          |                  | 38    | 9       |            | 15        | 0        |      |   |              |
| STATEWIDE  |                    | 21       | 141      | 87.0%            | 162   | 24      | 48         | 57        | 3        | 30   | 20.4%                                   | 77           |

# TABLE 18 MO HEALTHNET FOR THE AGED, BLIND AND DISABLED AUGUST 2016

|           |                      |                    |            | 001 1411400                     |                    |                     |                 | NO                     | TOTAL                         |
|-----------|----------------------|--------------------|------------|---------------------------------|--------------------|---------------------|-----------------|------------------------|-------------------------------|
|           |                      | SSI-SP,<br>SP ONLY | BP,<br>SAB | SSI, MHABD<br>NON-<br>SPENDDOWN | MHABD<br>SPENDDOWN | TWHA<br>NON-PREMIUM | TWHA<br>PREMIUM | NC,<br>VENDOR<br>CASES | TOTAL<br>PERSONS<br>RECEIVING |
| NW REGION | ATCHISON             | 0                  | 3          | 134                             | 17                 | 1                   | 3               | 62                     | 220                           |
|           | CALDWELL             | 0                  | 7          | 188                             | 21                 | 0                   | 1               | 54                     | 271                           |
|           | CARROLL              | 0                  | 5          | 259                             | 44                 | 0                   | 0               | 82                     | 390                           |
|           | CASS                 | 0                  | 49         | 1,349                           | 197                | 6                   | 20              | 554                    | 2,175                         |
|           | CHARITON             | 0                  | 5          | 186                             | 22                 | 0                   | 1               | 167                    | 381                           |
|           | CLINTON              | 0                  | 11         | 286                             | 54                 | 0                   | 3               | 133                    | 487                           |
|           | COOPER               | 0                  | 9          | 447                             | 77                 | 1                   | 5               | 145                    | 684                           |
|           | DAVIESS              | 0                  | 6          | 207                             | 27                 | 1                   | 1               | 31                     | 273                           |
|           | GENTRY               | 0                  | 6          | 183                             | 37                 | 7                   | 4               | 70                     | 307                           |
|           | GRUNDY               | 0                  | 8          | 341                             | 48                 | 0                   | 4               | 163                    | 564                           |
|           | HARRISON             | 1<br>0             | 3          | 298<br>95                       | 48<br>8            | 0                   | 4               | 83<br>44               | 437<br>152                    |
|           | HOLT<br>JOHNSON      | 0                  | 19         | 763                             | 87                 | 2                   | 11              | 235                    | 1,117                         |
|           | LAFAYETTE            | 0                  | 19         | 765                             | 142                | 1                   | 7               | 318                    | 1,117                         |
|           | LINN                 | 0                  | 2          | 407                             | 46                 | 0                   | 2               | 149                    | 606                           |
|           | LIVINGSTON           | 0                  | 14         | 428                             | 65                 | 3                   | 9               | 239                    | 758                           |
|           | MERCER               | 0                  | 1          | 91                              | 14                 | 0                   | 1               | 39                     | 146                           |
|           | NODAWAY              | 1                  | 7          | 352                             | 72                 | 2                   | 3               | 119                    | 556                           |
|           | PETTIS               | 0                  | 37         | 1,360                           | 165                | 7                   | 10              | 522                    | 2,101                         |
|           | PUTNAM               | 0                  | 4          | 142                             | 17                 | 0                   | 0               | 48                     | 211                           |
|           | RAY                  | 0                  | 14         | 477                             | 87                 | 3                   | 3               | 168                    | 752                           |
|           | SALINE               | 0                  | 16         | 700                             | 127                | 1                   | 9               | 249                    | 1,102                         |
|           | SULLIVAN             | 0                  | 2          | 203                             | 27                 | 0                   | 3               | 137                    | 372                           |
|           | WORTH                | 0                  | 1          | 46                              | 8                  | 1                   | 1               | 20                     | 77                            |
|           | NW TOTAL             | 2                  | 252        | 9,707                           | 1,457              | 36                  | 106             | 3,831                  | 15,391                        |
| NE REGION | ADAIR                | 1                  | 22         | 786                             | 118                | 1                   | 14              | 161                    | 1,103                         |
|           | AUDRAIN              | 2                  | 21         | 697                             | 96                 | 0                   | 8               | 200                    | 1,024                         |
|           | BOONE                | 0                  | 67         | 3,120                           | 438                | 10                  | 58              | 511                    | 4,204                         |
|           | CALLAWAY             | 1                  | 13         | 1,021                           | 101                | 1                   | 12              | 245                    | 1,394                         |
|           | CLARK                | 0                  | 6          | 176                             | 21                 | 2                   | 3               | 32                     | 240                           |
|           | COLE                 | 0                  | 54         | 1,463                           | 182                | 2                   | 24              | 351                    | 2,076                         |
|           | GASCONADE            | 0                  | 9          | 365                             | 42                 | 0                   | 2               | 173                    | 591                           |
|           | HOWARD               | 0                  | 7          | 285                             | 33                 | 0                   | 0               | 112                    | 437                           |
|           | KNOX                 | 0                  | 1          | 97                              | 13                 | 0                   | 0               | 73                     | 184                           |
|           | LEWIS                | 0                  | 3          | 228                             | 29                 | 1                   | 2               | 100                    | 363                           |
|           | LINCOLN              | 8                  | 20         | 1,085                           | 132                | 7                   | 9               | 443                    | 1,704                         |
|           | MACON                | 0                  | 13         | 398                             | 61                 | 3                   | 9               | 151                    | 635                           |
|           | MARION<br>MONITEAU   | 2<br>0             | 20         |                                 | 120<br>34          | 1                   | 25              | 588<br>100             | 1,849<br>431                  |
|           |                      | 0                  | 6          |                                 |                    | 0                   | 1               | 100                    |                               |
|           | MONROE<br>MONTGOMERY | 0                  | 14         | 358                             | 36<br>35           | 0                   | 2<br>0          | 184                    | 352<br>591                    |
|           | OSAGE                | 0                  | 13         | 194                             | 23                 | 3                   | 4               | 79                     | 316                           |
|           | PIKE                 | 0                  | 15         | 524                             | 85                 | 2                   | 9               | 134                    | 769                           |
|           | RALLS                | 1                  | 4          | 211                             | 34                 | 1                   | 4               | 81                     | 336                           |
|           | RANDOLPH             | 1                  | 23         |                                 |                    | 0                   | 3               | 375                    | 1,473                         |
|           | SCHUYLER             | 0                  | 0          |                                 |                    | 0                   | 0               | 37                     | 182                           |
|           | SCOTLAND             | 0                  | 2          | 88                              | 12                 | 1                   | 0               | 31                     | 134                           |
|           | SHELBY               | 0                  | 2          | 147                             | 24                 | 1                   | 1               | 68                     | 243                           |
|           | WARREN               | 0                  | 18         | 737                             | 99                 | 3                   | 10              | 106                    | 973                           |
|           | NE TOTAL             | 16                 | 355        | 14,672                          | 1,885              | 40                  | 200             | 4,436                  | 21,604                        |
| SE REGION | BOLLINGER            | 0                  | 1          | 535                             | 92                 | 0                   | 1               | 191                    | 820                           |
|           | BUTLER               | 2                  | 45         | 2,504                           | 304                | 2                   | 10              | 688                    | 3,555                         |
|           | CAPE GIRARDEAU       | 0                  | 39         | 1,837                           | 246                | 5                   | 12              | 673                    | 2,812                         |
|           | CARTER               | 0                  | 1          | 391                             | 49                 | 0                   | 1               | 84                     | 526                           |
|           | CRAWFORD             | 0                  | 19         | 983                             | 110                | 1                   | 5               | 299                    | 1,417                         |
|           | DENT                 | 0                  | 9          |                                 | 97                 | 2                   | 5               | 165                    | 1,055                         |
|           | DUNKLIN              | 1                  | 40         |                                 | 256                | 2                   | 4               | 678                    | 3,399                         |
|           | HOWELL               | 0                  | 33         | ,                               | 203                | 4                   | 7               | 512                    | 2,804                         |
|           | IRON                 | 1                  | 13         |                                 | 76                 | 2                   | 2               | 330                    | 1,031                         |
|           | MADISON              | 0                  | 13         |                                 | 93                 | 1                   | 2               | 311                    | 987                           |
|           | MARIES               | 1                  | 8          | 217                             | 32                 | 1                   | 0               | 78                     | 337                           |

DSS MONTHLY MANAGEMENT REPORT / PAGE 90

# TABLE 18 MO HEALTHNET FOR THE AGED, BLIND AND DISABLED AUGUST 2016

|              |                   |              |           | SSI, MHABD            |                  |               |           | NC,          | TOTAL              |
|--------------|-------------------|--------------|-----------|-----------------------|------------------|---------------|-----------|--------------|--------------------|
|              |                   | SSI-SP,      | BP,       | NON-                  | MHABD            | TWHA          | TWHA      | VENDOR       | PERSONS            |
| SE REGION    | MISSISSIPPI       | SP ONLY<br>0 | SAB<br>13 | SPENDDOWN<br>850      | SPENDDOWN<br>103 | NON-PREMIUM 2 | PREMIUM 3 | CASES<br>248 | RECEIVING<br>1,219 |
|              | NEW MADRID        | 1            | 18        | 1,039                 | 147              | 0             | 0         | 347          | 1,552              |
|              | OREGON            | 0            | 5         | 685                   | 82               | 1             | 2         | 115          | 890                |
|              | PEMISCOT          | 0            | 25        | 1,440                 | 181              | 0             | 5         | 292          | 1,943              |
|              | PERRY             | 0            | 7         | 452                   | 65               | 4             | 19        | 179          | 726                |
|              | PHELPS            | 1            | 25        | 1.440                 | 141              | 1             | 12        | 372          | 1,992              |
|              | PULASKI           | 0            | 20        | 992                   | 98               | 1             | 3         | 181          | 1,295              |
|              | REYNOLDS          | 0            | 8         | 349                   | 53               | 0             | 1         | 92           | 503                |
|              | RIPLEY            | 0            | 17        | 972                   | 136              | 1             | 1         | 234          | 1,361              |
|              | ST FRANCOIS       | 1            | 83        | 2,887                 | 326              | 3             | 11        | 1,071        | 4,382              |
|              | STE GENEVIEVE     | 0            | 6         | 396                   | 61               | 3             | 5         | 149          | 620                |
|              | SCOTT             | 0            | 35        | 1,983                 | 255              | 2             | 13        | 538          | 2,826              |
|              | SHANNON           | 0            | 7         | 490                   | 45               | 0             | 1         | 88           | 631                |
|              | STODDARD          | 0            | 27        | 1,399                 | 212              | 2             | 3         | 433          | 2,076              |
|              | TEXAS             | 0            | 16        | 992                   | 113              | 1             | 3         | 195          | 1,320              |
|              | WASHINGTON        | 1            | 26        | 1,502                 | 153              | 1             | 3         | 280          | 1,966              |
|              | WAYNE             | 1            | 24        | 880                   | 125              | 1             | 2         | 160          | 1,193              |
|              | WRIGHT            | 1            | 17        | 1,008                 | 101              | 2             | 1         | 194          | 1,324              |
|              | SE TOTAL          | 11           | 600       | 32,637                | 3,955            | 45            | 137       | 9,177        | 46,562             |
| SW REGION    | BARRY             | 0            | 24        | 1,203                 | 132              | 1             | 2         | 255          | 1,617              |
|              | BARTON            | 0            | 6         | 403                   | 44               | 0             | 1         | 120          | 574                |
|              | BATES             | 1            | 13        | 509                   | 63               | 0             | 2         | 147          | 735                |
|              | BENTON            | 0            | 21        | 756                   | 84               | 1             | 2         | 206          | 1,070              |
|              | CAMDEN            | 0            | 13        | 985                   | 135              | 2             | 6         | 170          | 1,311              |
|              | CEDAR             | 0            | 10        | 583                   | 66               | 0             | 4         | 151          | 814                |
|              | CHRISTIAN         | 0            | 28        | 1,291                 | 148              | 0             | 5         | 430          | 1,902              |
|              | DADE              | 0            | 4         | 238                   | 20               | 0             | 1         | 50           | 313                |
|              | DALLAS            | 0            | 8         | 681                   | 64               | 0             | 2         | 178          | 933                |
|              | DOUGLAS           | 1            | 5         | 602                   | 71               | 2             | 2         | 93           | 776                |
|              | GREENE            | 6            | 179       | 8,052                 | 810              | 7             | 62        | 1,844        | 10,960             |
|              | HENRY             | 0            | 22        | 918                   | 93               | 1             | 8         | 221          | 1,263              |
|              | HICKORY           | 0            | 7         | 348                   | 44               | 0             | 0         | 72           | 471                |
|              | JASPER            | 0            | 70        | 3,725                 | 480              | 5             | 26        | 638          | 4,944              |
|              | LACLEDE           | 0            | 32        | 1,399                 | 136              | 1             | 5         | 291          | 1,864              |
|              | LAWRENCE          | 0            | 17        | 1,145                 | 165              | 1             | 2         | 223          | 1,553              |
|              | MCDONALD          | 0            | 13        | 668                   | 82               | 1             | 5         | 112          | 881                |
|              | MILLER            | 1            | 12        | 819                   | 80               | 0             | 8         | 247          | 1,167              |
|              | MORGAN            | 0            |           | 848                   |                  |               | 8         |              | 1,150              |
|              | NEWTON            | 0            | 40        | 1,443                 | 181              | 2             | 10        |              | 2,103              |
|              | OZARK             | 0            | 10        | 398                   | 27               | 0             | 1         | 127          | 563                |
|              | POLK              | 2            | 9         | 1,019                 | 115              | 1             | 7         | 396          | 1,549              |
|              | ST CLAIR<br>STONE | 0            | 13<br>12  | 403<br>703            | 33<br>74         | 0             | 1         | 73<br>197    | 523<br>989         |
|              | TANEY             | 0            | 35        |                       | 131              | 0             | 3<br>20   |              |                    |
|              |                   | 0            | 13        | 1,488<br>809          | 107              | 0             | 20<br>7   | 306<br>227   | 1,982              |
|              | VERNON<br>WEBSTER | 0            | 16        | 931                   | 107              | 1             | 1         | 183          | 1,163<br>1,234     |
|              | SW TOTAL          | 11           | 651       | 32,367                | 3,566            | 29            | 201       | 7,579        | 44,404             |
|              | ANDREW            | 0            | 5         | 32,36 <i>1</i><br>266 | 3,300            | 0             | 0         |              | 44,404             |
|              | BUCHANAN          | 0            | 55<br>55  | 2,924                 | 353              | 4             | 19        | 681          | 4,036              |
|              | CLAY              | 1            | 118       | 2,924                 | 501              | 6             | 30        | 722          | 4,036              |
|              | DE KALB           | 0            | 6         | 222                   | 42               | 0             | 30        | 138          | 4,273              |
|              | JACKSON           | 4            | 717       | 17,338                | 1,913            | 16            | 127       | 4,284        | 24,399             |
|              | PLATTE            | 0            | 24        | 730                   | 1,313            | 1             | 19        | 288          | 1,169              |
|              | KC TOTAL          | 5            | 925       | 24,377                | 2,948            | 27            | 198       | 6,220        | 34,700             |
|              | FRANKLIN          | 0            | 44        | 2,037                 | 254              | 8             | 18        | 581          | 2,942              |
| 3.2 ((2010)) | JEFFERSON         | 0            | 100       | 3,766                 | 536              | 1             | 24        | 1,398        | 5,825              |
|              | ST CHARLES        | 1            | 107       | 3,273                 | 584              | 12            | 55        | 959          | 4,991              |
|              | ST LOUIS COUNTY   | 5            | 604       | 17,764                | 2,377            | 28            | 161       | 5,983        | 26,922             |
|              | ST LOUIS CITY     | 8            | 329       | 17,764                | 1,480            | 7             | 72        | 3,247        | 22,500             |
|              | STL TOTAL         | 14           | 1,184     | 44,197                | 5,231            | 56            | 330       | 12,168       | 63,180             |
| STATEWIDE    |                   | 59           | 3,967     | 157,957               | 19,042           | 233           | 1,172     | 43,411       | 225,841            |

# TABLE 19 QUALIFIED MEDICARE BENEFICIARY AUGUST 2016

|           |                   | QMB ONLY<br>PERSONS | QMB ONLY<br>% OF TOTAL | QMB & MHABD<br>PERSONS | QMB & MHABD<br>% OF TOTAL | TOTAL<br>QMB PERSONS |
|-----------|-------------------|---------------------|------------------------|------------------------|---------------------------|----------------------|
| NW REGION | ATCHISON          | 16                  | 14.5%                  | 94                     | 85.5%                     | 110                  |
|           | CALDWELL          | 28                  | 19.6%                  | 115                    | 80.4%                     | 143                  |
|           | CARROLL           | 32                  | 17.8%                  | 148                    | 82.2%                     | 180                  |
|           | CASS              | 138                 | 14.7%                  | 800                    | 85.3%                     | 938                  |
|           | CHARITON          | 20                  | 10.8%                  | 165                    | 89.2%                     | 185                  |
|           | CLINTON           | 30                  | 15.0%                  | 170                    | 85.0%                     | 200                  |
|           | COOPER            | 43                  | 12.8%                  | 292                    | 87.2%                     | 335                  |
|           | DAVIESS           | 27                  | 20.3%                  | 106                    | 79.7%                     | 133                  |
|           | GENTRY            | 15                  | 9.5%                   | 143                    | 90.5%                     | 158                  |
|           | GRUNDY            | 29                  | 11.3%                  | 228                    | 88.7%                     | 257                  |
|           | HARRISON          | 31                  | 15.3%                  | 171                    | 84.7%                     | 202                  |
|           | HOLT              | 13                  | 20.6%                  | 50                     | 79.4%                     | 63                   |
|           | JOHNSON           | 78                  | 15.7%                  | 418                    | 84.3%                     | 496                  |
|           | LAFAYETTE         | 74                  | 13.5%                  | 474                    | 86.5%                     | 548                  |
|           | LINN              | 57                  | 18.6%                  | 249                    | 81.4%                     | 306                  |
|           | LIVINGSTON        | 44                  | 12.6%                  | 305                    | 87.4%                     | 349                  |
|           | MERCER            | 10                  | 12.3%                  | 71                     | 87.7%                     | 81                   |
|           | NODAWAY           | 91                  | 31.0%                  | 203                    | 69.0%                     | 294                  |
|           | PETTIS            | 133                 | 13.3%                  | 866                    | 86.7%                     | 999                  |
|           | PUTNAM            | 20                  | 17.5%                  | 94                     | 82.5%                     | 114                  |
|           | RAY               | 52                  | 16.6%                  | 262                    | 83.4%                     | 314                  |
|           | SALINE            | 62                  | 11.5%                  | 475                    | 88.5%                     | 537                  |
|           | SULLIVAN          | 17                  | 9.4%                   | 163                    | 90.6%                     | 180                  |
|           | WORTH<br>NW TOTAL | 12<br>1,072         | 29.3%<br>15.0%         | 29                     | 70.7%<br>85.0%            | 41                   |
| NE REGION | ADAIR             | 77                  | 13.9%                  | 6,091<br>476           | 86.1%                     | 7,163<br>553         |
| NE REGION | AUDRAIN           | 77                  | 16.7%                  | 389                    | 83.3%                     | 467                  |
|           | BOONE             | 257                 | 14.5%                  | 1,512                  | 85.5%                     | 1,769                |
|           | CALLAWAY          | 127                 | 18.8%                  | 550                    | 81.2%                     | 677                  |
|           | CLARK             | 22                  | 16.2%                  | 114                    | 83.8%                     | 136                  |
|           | COLE              | 131                 | 14.4%                  | 778                    | 85.6%                     | 909                  |
|           | GASCONADE         | 45                  | 16.4%                  | 229                    | 83.6%                     | 274                  |
|           | HOWARD            | 23                  | 10.5%                  | 197                    | 89.5%                     | 220                  |
|           | KNOX              | 14                  | 13.3%                  | 91                     | 86.7%                     | 105                  |
|           | LEWIS             | 22                  | 11.1%                  | 177                    | 88.9%                     | 199                  |
|           | LINCOLN           | 119                 | 16.1%                  | 620                    | 83.9%                     | 739                  |
|           | MACON             | 36                  | 12.3%                  | 257                    | 87.7%                     | 293                  |
|           | MARION            | 82                  | 9.6%                   | 768                    | 90.4%                     | 850                  |
|           | MONITEAU          | 31                  | 16.7%                  | 155                    | 83.3%                     | 186                  |
|           | MONROE            | 30                  | 15.5%                  | 164                    | 84.5%                     | 194                  |
|           | MONTGOMERY        | 43                  | 15.1%                  | 242                    | 84.9%                     | 285                  |
|           | OSAGE             | 27                  | 18.6%                  | 118                    | 81.4%                     | 145                  |
|           | PIKE              | 47                  | 13.2%                  | 308                    | 86.8%                     | 355                  |
|           | RALLS             | 16                  | 9.1%                   | 160                    | 90.9%                     | 176                  |
|           | RANDOLPH          | 98                  | 14.1%                  | 595                    | 85.9%                     | 693                  |
|           | SCHUYLER          | 11                  | 11.2%                  | 87                     | 88.8%                     | 98                   |
|           | SCOTLAND          | 14                  | 17.1%                  | 68                     | 82.9%                     | 82                   |
|           | SHELBY            | 13                  | 12.0%                  | 95                     | 88.0%                     | 108                  |
|           | WARREN            | 85                  | 19.1%                  | 360                    | 80.9%                     | 445                  |
|           | NE TOTAL          | 1,448               | 14.5%                  | 8,510                  | 85.5%                     | 9,958                |
| SE REGION | BOLLINGER         | 43                  | 10.4%                  | 371                    | 89.6%                     | 414                  |
|           | BUTLER            | 180                 | 10.5%                  | 1,536                  | 89.5%                     | 1,716                |
|           | CAPE GIRARDEAU    | 139                 | 10.5%                  | 1,185                  | 89.5%                     | 1,324                |
|           | CARTER            | 26                  | 10.0%                  | 233                    | 90.0%                     | 259                  |
|           | CRAWFORD          | 93                  | 14.4%                  | 554                    | 85.6%                     | 647                  |
|           | DENT              | 52                  | 10.6%                  | 440                    | 89.4%                     | 492                  |
|           | DUNKLIN           | 179                 | 10.8%                  | 1,485                  | 89.2%                     | 1,664                |
|           | HOWELL            | 226                 | 15.4%                  | 1,239                  | 84.6%                     | 1,465                |
|           | IRON              | 39                  | 8.5%                   | 418                    | 91.5%                     | 457                  |
|           | MADISON           | 34                  | 8.3%                   | 375                    | 91.7%                     | 409                  |
|           | MARIES            | 33                  | 18.6%                  | 144                    | 81.4%                     | 177                  |

# TABLE 19 QUALIFIED MEDICARE BENEFICIARY AUGUST 2016

| NEW ORE PEMI PERI PHEI PULA REYI RIPL ST F STE SCO SHAI STOI TEXA WAS WAY WRIC SE T SW REGION BARI BARE BARE BEN' CAM CED CHRI DADI DALL DOU GRE HENI HICK JASF LACL LAW MCD MILL MOR | ELPS ASKI YOLDS LEY FRANCOIS GENEVIEVE DTT INNON DDDARD AS SHINGTON YNE IGHT FOTAL ERY ETON IES ITON  | PERSONS 71 67 55 68 33 145 83 21 59 220 32 156 37 133 141 108 59 118 2,650 130 37 64 109 114 60                                 | % OF TOTAL  11.6%  8.8%  11.4%  7.2%  10.1%  15.8%  14.9%  8.8%  9.5%  11.8%  11.9%  11.5%  10.2%  12.5%  19.8%  12.7%  10.3%  17.0%  11.9%  16.3%  13.4%  18.7%  20.8%  17.9% | PERSONS  543  697  426  883  294  771  474  218  565  1,652  237  1,196  324  929  570  740  516  576  19,591  669  240  279  414                      | % OF TOTAL 88.4% 91.2% 88.6% 92.8% 89.9% 84.2% 85.1% 91.2% 90.5% 88.2% 88.1% 88.5% 89.8% 87.5% 80.2% 87.3% 89.7% 83.0% 88.1% 88.1%   | QMB PERSONS 614 764 481 951 327 916 557 239 624 1,872 269 1,352 361 1,062 711 848 575 694 22,241 799 277 343                               |
|---|---|---|--|--|--|--|
| ORE PEMI PEMI PHEI PULA REYI RIPL ST F STE SCO' SHAI STOI TEXA WAS WAY WRIC SE T SW REGION BARI BARI BATE BEN' CAM CEDA CHRI DADI DALL DOU GRE HENI HICK JASF LACL LAW MCD MILL MOR   | EGON MISCOT RY ELPS ASKI NOLDS LEY FRANCOIS GENEVIEVE DITT NNON DDARD AS SHINGTON YNE IGHT FOTAL RY ETON ES ITON MIDEN DAR                  | 55<br>68<br>33<br>145<br>83<br>21<br>59<br>220<br>32<br>156<br>37<br>133<br>141<br>108<br>59<br>118<br>2,650<br>130<br>37<br>64 | 11.4% 7.2% 10.1% 15.8% 14.9% 8.8% 9.5% 11.8% 11.9% 12.5% 10.2% 12.5% 19.8% 11.9% 10.3% 17.0% 11.9% 11.9% 11.9% 11.9%   | 426<br>883<br>294<br>771<br>474<br>218<br>565<br>1,652<br>237<br>1,196<br>324<br>929<br>570<br>740<br>516<br>576<br>19,591<br>669<br>240<br>279<br>414 | 88.6%<br>92.8%<br>89.9%<br>84.2%<br>85.1%<br>91.2%<br>90.5%<br>88.2%<br>88.1%<br>88.5%<br>89.8%<br>87.5%<br>80.2%<br>87.3%<br>89.7%<br>83.0%<br>83.7%<br>86.6%<br>81.3%<br>79.2% | 481<br>951<br>327<br>916<br>557<br>239<br>624<br>1,872<br>269<br>1,352<br>361<br>1,062<br>711<br>848<br>575<br>694<br>22,241<br>799<br>277 |
| PEM PERI PHEI PULA REYI RIPL ST F STE SCO' SHAI STOI TEXA WAS WAY WRI SE T SW REGION BARI BATE BEN' CAM CED, CHR DADI DALL DOU GRE HENI HICK JASF LACL LAW MCD MILL MOR               | IISCOT IRY IRY ILPS ASKI NOLDS LEY FRANCOIS GENEVIEVE DITT INNON DDDARD AS SHINGTON YNE GHT FOTAL IRY ITON IES ITON JOAR                    | 68 33 145 83 21 59 220 32 156 37 133 141 108 59 118 2,650 130 37 64 109 114   | 7.2% 10.1% 15.8% 14.9% 8.8% 9.5% 11.8% 11.9% 12.5% 10.2% 12.5% 19.8% 11.9% 10.3% 11.9% 11.9% 11.9% 11.9% 11.9%   | 883 294 771 474 218 565 1,652 237 1,196 324 929 570 740 516 576 19,591 669 240 279 414   | 92.8% 89.9% 84.2% 85.1% 91.2% 90.5% 88.2% 88.1% 88.5% 89.8% 87.5% 80.2% 87.3% 83.0% 83.7% 83.0% 88.1% 83.7% 86.6% 81.3% 79.2%  | 951<br>327<br>916<br>557<br>239<br>624<br>1,872<br>269<br>1,352<br>361<br>1,062<br>711<br>848<br>575<br>694<br>22,241<br>799<br>277        |
| PERI PHEI PULA REYI RIPL ST F STE SCO' SHAI STOI TEXA WAS WAY WRIG SE T SW REGION BARI BATE BEN' CAM CED CHR DADI DALL DOU GREE HENI HICK JASF LACL LAW MCD MILL MOR                  | RY ELPS ASKI NOLDS LEY FRANCOIS GENEVIEVE DITT NNON DDDARD AS SHINGTON YNE GHT FOTAL ERY ETON ES ITON JOEN JOEN JOEN JOEN JOEN JOEN JOEN JO | 33 145 83 21 59 220 32 156 37 133 141 108 59 118 2,650 130 37 64 109 114  | 10.1% 15.8% 14.9% 8.8% 9.5% 11.8% 11.9% 11.5% 10.2% 12.5% 19.8% 12.7% 10.3% 17.0% 11.9% 16.3% 13.4% 18.7% 20.8% 17.9%  | 294 771 474 218 565 1,652 237 1,196 324 929 570 740 516 576 19,591 669 240 279 414   | 89.9% 84.2% 85.1% 91.2% 90.5% 88.2% 88.1% 88.5% 89.8% 87.5% 80.2% 87.3% 83.0% 83.0% 83.7% 86.6% 81.3% 79.2%  | 327<br>916<br>557<br>239<br>624<br>1,872<br>269<br>1,352<br>361<br>1,062<br>711<br>848<br>575<br>694<br>22,241<br>799<br>277               |
| PHEI PULA REYI RIPL ST F STE SCO SHAI STOI TEXA WAS WAY WRIG SE T SW REGION BARI BATE BEN CAM CED CHR DADI DALL DOU GREE HENI HICK JASF LACL LAW MCD MILL MOR                         | ELPS ASKI YOLDS LEY FRANCOIS GENEVIEVE DITT WINNON DDDARD AS SHINGTON YNE GHT FOTAL ERY ETON ES ITON JOEN JOEN JOEN JOEN JOEN JOEN JOEN JO  | 145 83 21 59 220 32 156 37 133 141 108 59 118 2,650 130 37 64 109 114   | 15.8% 14.9% 8.8% 9.5% 11.8% 11.9% 11.5% 10.2% 12.5% 19.8% 12.7% 10.3% 17.0% 11.9% 16.3% 13.4% 18.7% 20.8% 17.9%  | 771 474 218 565 1,652 237 1,196 324 929 570 740 516 576 19,591 669 240 279 414   | 84.2%<br>85.1%<br>91.2%<br>90.5%<br>88.2%<br>88.1%<br>88.5%<br>89.8%<br>87.5%<br>80.2%<br>87.3%<br>89.7%<br>83.0%<br>83.7%<br>86.6%<br>81.3%                                     | 916<br>557<br>239<br>624<br>1,872<br>269<br>1,352<br>361<br>1,062<br>711<br>848<br>575<br>694<br>22,241<br>799<br>277                      |
| PULAREYI REYI RIPL ST F STE SCO SHAI STOI TEXA WAS WAY WRIG SE T SW REGION BARI BATE BEN' CAM CEDA CHR DADI DALL DOU GRE HENI HICK JASF LACL LAW MCD MILL MOR NEW                     | ASKI 'NOLDS LEY FRANCOIS GENEVIEVE DIT INNON DDDARD AS SHINGTON YNE GHT FOTAL IRY ETON JES JITON JOAR                                       | 83 21 59 220 32 156 37 133 141 108 59 118 2,650 130 37 64 109 114   | 14.9% 8.8% 9.5% 11.8% 11.9% 11.5% 10.2% 12.5% 19.8% 12.7% 10.3% 17.0% 11.9% 16.3% 13.4% 18.7% 20.8% 17.9%  | 474<br>218<br>565<br>1,652<br>237<br>1,196<br>324<br>929<br>570<br>740<br>516<br>576<br>19,591<br>669<br>240<br>279                                    | 85.1%<br>91.2%<br>90.5%<br>88.2%<br>88.1%<br>88.5%<br>89.8%<br>87.5%<br>80.2%<br>87.3%<br>89.7%<br>83.0%<br>83.0%<br>88.1%<br>83.7%<br>86.6%<br>81.3%<br>79.2%                   | 557<br>239<br>624<br>1,872<br>269<br>1,352<br>361<br>1,062<br>711<br>848<br>575<br>694<br>22,241<br>799<br>277                             |
| REYI RIPL ST F STE SCO SHAI STOI TEXA WAS WAY WRIG SE T SW REGION BARI BATE BEN CAM CEDA CHR DADI DALL DOU GRE HENI HICK JASF LACL LAW MCD MILL MOR NEW                               | TNOLDS LEY FRANCOIS GENEVIEVE DIT INNON DDDARD AS SHINGTON YNE GHT FOTAL IRY ETON ES ITON DAR   | 21<br>59<br>220<br>32<br>156<br>37<br>133<br>141<br>108<br>59<br>118<br>2,650<br>130<br>37<br>64<br>109<br>114<br>60            | 8.8% 9.5% 11.8% 11.9% 11.5% 10.2% 12.5% 19.8% 12.7% 10.3% 17.0% 11.9% 16.3% 13.4% 18.7% 20.8% 17.9%  | 218<br>565<br>1,652<br>237<br>1,196<br>324<br>929<br>570<br>740<br>516<br>576<br>19,591<br>669<br>240<br>279<br>414                                    | 91.2%<br>90.5%<br>88.2%<br>88.1%<br>88.5%<br>89.8%<br>87.5%<br>80.2%<br>87.3%<br>89.7%<br>83.0%<br>88.1%<br>83.7%<br>86.6%<br>81.3%<br>79.2%                                     | 239 624 1,872 269 1,352 361 1,062 711 848 575 694 22,241 799 277 343   |
| RIPL ST F STE SCO' SHAI STOI TEXA WAS WAY WRIG SE T SW REGION BARI BATE BEN' CAM CEDA CHR DADI DALL DOU GREI HENI HICK JASF LACL LAW MCD MILL MOR                                     | EY FRANCOIS GENEVIEVE DIT INNON DDARD AS SHINGTON YNE IGHT FOTAL IRY ETON ES ITON DAR DAR   | 59 220 32 156 37 133 141 108 59 118 2,650 130 37 64 109 114   | 9.5% 11.8% 11.9% 11.5% 10.2% 12.5% 19.8% 12.7% 10.3% 17.0% 11.9% 16.3% 13.4% 18.7% 20.8% 17.9%   | 565 1,652 237 1,196 324 929 570 740 516 576 19,591 669 240 279 414   | 90.5%<br>88.2%<br>88.1%<br>88.5%<br>89.8%<br>87.5%<br>80.2%<br>87.3%<br>89.7%<br>83.0%<br>88.1%<br>83.7%<br>86.6%<br>81.3%   | 624<br>1,872<br>269<br>1,352<br>361<br>1,062<br>711<br>848<br>575<br>694<br>22,241<br>799<br>277   |
| ST F STE SCO' SHAI STOI TEXA WAS WAY WRIG SE T SW REGION BARI BATE BEN' CAM CEDA CHR DADI DALL DOU GREI HENI HICK JASF LACL LAW MCD MILL MOR NEW                                      | FRANCOIS GENEVIEVE DIT INNON DDARD AS SHINGTON YNE IGHT FOTAL RY ETON ES ITON DAR DAR   | 220<br>32<br>156<br>37<br>133<br>141<br>108<br>59<br>118<br>2,650<br>130<br>37<br>64<br>109<br>114<br>60                        | 11.8% 11.9% 11.5% 10.2% 12.5% 19.8% 12.7% 10.3% 17.0% 11.9% 16.3% 13.4% 18.7% 20.8% 17.9%  | 1,652<br>237<br>1,196<br>324<br>929<br>570<br>740<br>516<br>576<br>19,591<br>669<br>240<br>279   | 88.2%<br>88.1%<br>88.5%<br>89.8%<br>87.5%<br>80.2%<br>87.3%<br>89.7%<br>83.0%<br>88.1%<br>83.7%<br>86.6%<br>81.3%  | 1,872 269 1,352 361 1,062 711 848 575 694 22,241 799 277 343   |
| STE SCO SHAI STOI TEXA WAS WAY WRIC SE T SW REGION BARI BATE BENT CAM CEDA CHR DADI DALL DOU GREI HENI HICK JASE LACL LAW MCD MILL MOR NEW  | GENEVIEVE DTT INNON DDARD AS SHINGTON YNE IGHT FOTAL RY ETON ES ITON DAR  | 32<br>156<br>37<br>133<br>141<br>108<br>59<br>118<br>2,650<br>130<br>37<br>64<br>109<br>114                                     | 11.9% 11.5% 10.2% 12.5% 19.8% 12.7% 10.3% 17.0% 11.9% 16.3% 13.4% 18.7% 20.8% 17.9%  | 237<br>1,196<br>324<br>929<br>570<br>740<br>516<br>576<br>19,591<br>669<br>240<br>279  | 88.1%<br>88.5%<br>89.8%<br>87.5%<br>80.2%<br>87.3%<br>89.7%<br>83.0%<br>88.1%<br>83.7%<br>86.6%<br>81.3%   | 269 1,352 361 1,062 711 848 575 694 22,241 799 277 343   |
| SCO SHAI STOI TEXA WAS WAY WRIG SE T SW REGION BARI BATE BENT CAM CEDA CHR DADI DALL DOU GREI HENI HICK JASE LACL LAW MCD MILL MOR NEW  | OTT INNON ODDARD AS SHINGTON YNE IGHT FOTAL RY ETON ES ITON JAR   | 156<br>37<br>133<br>141<br>108<br>59<br>118<br>2,650<br>130<br>37<br>64<br>109<br>114   | 11.5%<br>10.2%<br>12.5%<br>19.8%<br>12.7%<br>10.3%<br>17.0%<br>11.9%<br>16.3%<br>13.4%<br>18.7%<br>20.8%   | 1,196 324 929 570 740 516 576 19,591 669 240 279   | 88.5%<br>89.8%<br>87.5%<br>80.2%<br>87.3%<br>89.7%<br>83.0%<br>88.1%<br>83.7%<br>86.6%<br>81.3%  | 1,352<br>361<br>1,062<br>711<br>848<br>575<br>694<br>22,241<br>799<br>277<br>343   |
| SHAI STOI TEXA WAS WAY WRIG SE T SW REGION BARI BATE BEN' CAM CED, CHR DADI DALL DOU GRE HENI HICK JASF LACL LAW MCD MILL MOR NEW   | INNON DDDARD AS SHINGTON YNE IGHT TOTAL ERY ITON ES ITON DAR  | 37<br>133<br>141<br>108<br>59<br>118<br>2,650<br>130<br>37<br>64<br>109<br>114  | 10.2%<br>12.5%<br>19.8%<br>12.7%<br>10.3%<br>17.0%<br>11.9%<br>16.3%<br>13.4%<br>18.7%<br>20.8%  | 324<br>929<br>570<br>740<br>516<br>576<br>19,591<br>669<br>240<br>279  | 89.8%<br>87.5%<br>80.2%<br>87.3%<br>89.7%<br>83.0%<br>88.1%<br>83.7%<br>86.6%<br>81.3%   | 361<br>1,062<br>711<br>848<br>575<br>694<br>22,241<br>799<br>277   |
| STOI TEXA WAS WAY WRIG SE T SW REGION BARI BATE BENT CAM CEDA CHR DADI DALL DOU GRE HENI HICK JASF LACL LAW MCD MILL MOR NEW  | DDDARD AS SHINGTON YNE GHT FOTAL ERY ETON ES ITON DAR   | 133<br>141<br>108<br>59<br>118<br>2,650<br>130<br>37<br>64<br>109<br>114  | 12.5%<br>19.8%<br>12.7%<br>10.3%<br>17.0%<br>11.9%<br>16.3%<br>13.4%<br>18.7%<br>20.8%<br>17.9%  | 929<br>570<br>740<br>516<br>576<br>19,591<br>669<br>240<br>279   | 87.5%<br>80.2%<br>87.3%<br>89.7%<br>83.0%<br>88.1%<br>83.7%<br>86.6%<br>81.3%  | 1,062<br>711<br>848<br>575<br>694<br>22,241<br>799<br>277<br>343   |
| TEXA WAS WAY WRIC SE T SW REGION BARI BATE BEN' CAM CED, CHRI DADI DALL DOU GRE HENI HICK JASF LACL LAW MCD MILL MOR NEW  | AS SHINGTON YNE GHT FOTAL RY STON ES ITON MDEN DAR  | 141<br>108<br>59<br>118<br>2,650<br>130<br>37<br>64<br>109<br>114   | 19.8%<br>12.7%<br>10.3%<br>17.0%<br>11.9%<br>16.3%<br>13.4%<br>18.7%<br>20.8%<br>17.9%   | 570<br>740<br>516<br>576<br>19,591<br>669<br>240<br>279  | 80.2%<br>87.3%<br>89.7%<br>83.0%<br>88.1%<br>83.7%<br>86.6%<br>81.3%<br>79.2%  | 711<br>848<br>575<br>694<br>22,241<br>799<br>277<br>343  |
| WAS WAY WRIC SE T SW REGION BARI BATE BEN' CAM CED, CHRI DADI DALL DOU GRE HENI HICK JASF LACL LAW MCD MILL MOR NEW   | SHINGTON YNE IGHT FOTAL RY TON ES ITON JAR  | 108<br>59<br>118<br>2,650<br>130<br>37<br>64<br>109<br>114  | 12.7%<br>10.3%<br>17.0%<br>11.9%<br>16.3%<br>13.4%<br>18.7%<br>20.8%<br>17.9%  | 740<br>516<br>576<br>19,591<br>669<br>240<br>279<br>414  | 87.3%<br>89.7%<br>83.0%<br>88.1%<br>83.7%<br>86.6%<br>81.3%<br>79.2%   | 848<br>575<br>694<br>22,241<br>799<br>277<br>343   |
| WAY WRIC SE T SW REGION BARI BART BATE BEN' CAM CED, CHRI DADI DALL DOU GREI HENI HICK JASF LACL LAW MCD MILL MOR NEW   | YNE GHT FOTAL RY TON ES ITON MDEN DAR   | 59<br>118<br>2,650<br>130<br>37<br>64<br>109<br>114   | 10.3%<br>17.0%<br>11.9%<br>16.3%<br>13.4%<br>18.7%<br>20.8%<br>17.9%   | 516<br>576<br>19,591<br>669<br>240<br>279<br>414   | 89.7%<br>83.0%<br>88.1%<br>83.7%<br>86.6%<br>81.3%<br>79.2%  | 575<br>694<br>22,241<br>799<br>277<br>343  |
| WRIG<br>SE T<br>SW REGION BARF<br>BATE<br>BEN'<br>CAM<br>CED,<br>CHR<br>DADI<br>DALL<br>DOU<br>GREI<br>HENI<br>HICK<br>JASF<br>LACL<br>LAW<br>MCD<br>MILL<br>MOR                      | GHT FOTAL RY TON ES ITON MDEN DAR   | 118<br>2,650<br>130<br>37<br>64<br>109<br>114   | 17.0%<br>11.9%<br>16.3%<br>13.4%<br>18.7%<br>20.8%<br>17.9%  | 576<br>19,591<br>669<br>240<br>279<br>414  | 83.0%<br>88.1%<br>83.7%<br>86.6%<br>81.3%<br>79.2%   | 694<br>22,241<br>799<br>277<br>343   |
| SE T SW REGION BARF BARF BATE BENT CAM CED CHR DADI DALL DOU GREE HENI HICK JASF LACL LAW MCD MILL MOR NEW  | TOTAL IRY ITON ES ITON IDEN JAR   | 2,650<br>130<br>37<br>64<br>109<br>114<br>60  | 11.9%<br>16.3%<br>13.4%<br>18.7%<br>20.8%<br>17.9%   | 19,591<br>669<br>240<br>279<br>414   | 88.1%<br>83.7%<br>86.6%<br>81.3%<br>79.2%  | 22,241<br>799<br>277<br>343  |
| SW REGION BARI BARI BATE BEN' CAM CED CHR DADI DALL DOU GRE HENI HICK JASF LACL LAW MCD MILL MOR NEW  | RY<br>ETON<br>ES<br>ITON<br>IDEN<br>DAR   | 130<br>37<br>64<br>109<br>114   | 16.3%<br>13.4%<br>18.7%<br>20.8%<br>17.9%  | 669<br>240<br>279<br>414   | 83.7%<br>86.6%<br>81.3%<br>79.2%   | 799<br>277<br>343  |
| BART BATE BENT CAM CED, CHR DADI DALL DOU GREI HENI HICK JASF LACL LAW MCD MILL MOR NEW   | ETON ES ITON IDEN DAR   | 37<br>64<br>109<br>114<br>60  | 13.4%<br>18.7%<br>20.8%<br>17.9%   | 240<br>279<br>414  | 86.6%<br>81.3%<br>79.2%  | 277<br>343   |
| BATE BENT CAM CED, CHR DADI DALL DOU GREI HENI HICK JASF LACL LAW MCD MILL MOR NEW  | ES<br>ITON<br>MDEN<br>DAR   | 64<br>109<br>114<br>60  | 18.7%<br>20.8%<br>17.9%  | 279<br>414   | 81.3%<br>79.2%   | 343  |
| BENT CAM CED, CHR DADI DALL DOU GREI HENI HICK JASF LACL LAW MCD MILL MOR NEW   | ITON<br>IDEN<br>DAR   | 109<br>114<br>60  | 20.8%<br>17.9%   | 414  | 79.2%  |  |
| CAM CED, CHR DADI DALL DOU GRE HENI HICK JASF LACL LAW MCD MILL MOR NEW   | IDEN<br>DAR   | 114<br>60   | 17.9%  |  |  | 523  |
| CED/ CHRI DADI DALL DOU GRE HENI HICK JASF LACL LAW MCD MILL MOR NEW  | )AR   | 60  |  |  |  |  |
| CHR DADI DALL DOU GRE HENI HICK JASF LACL LAW MCD MILL MOR NEW  |   |   |  | 524  | 82.1%  | 638  |
| DADI DALL DOU GRE HENI HICK JASF LACL LAW MCD MILL MOR  | RISTIAN   | 150   | 16.0%  | 315  | 84.0%  | 375  |
| DALL DOU GRE HENI HICK JASF LACL LAW MCD MILL MOR NEW   |   |   | 16.6%  | 755  | 83.4%  | 905  |
| DOU GRE HENI HICK JASF LACL LAW MCD MILL MOR NEW  |   | 40  | 23.3%  | 132  | 76.7%  | 172  |
| GRE HENI HICK JASF LACL LAW MCD MILL MOR  |   | 92  | 20.0%  | 368  | 80.0%  | 460  |
| HENI HICK JASF LACL LAW MCD MILL MOR  |   | 69  | 16.8%  | 341  | 83.2%  | 410  |
| HICK JASF LACL LAW MCD MILL MOR NEW   |   | 818   | 16.2%  | 4,239  | 83.8%  | 5,057  |
| JASF LACL LAW MCD MILL MOR NEW  |   | 72  | 12.5%  | 503  | 87.5%  | 575  |
| LACU LAW MCD MILL MOR NEW   |   | 46  | 17.0%  | 225  | 83.0%  | 271  |
| LAW MCD MILL MOR NEW  |   | 333   | 14.3%  | 1,998  | 85.7%  | 2,331  |
| MCD<br>MILL<br>MOR<br>NEW   |   | 158   | 17.5%  | 744  | 82.5%  | 902  |
| MILL<br>MOR<br>NEW  |   | 143   | 17.4%  | 681  | 82.6%  | 824  |
| MOR<br>NEW  |   | 73<br>108   | 17.3%<br>18.4%   | 349<br>480   | 82.7%<br>81.6%   | 422<br>588   |
| NEW   |   | 103   |  |  | 81.0%  | 542  |
|   |   | 138   | 14.3%  | 826  | 85.7%  | 964  |
|   |   | 57  | 20.9%  | 216  | 79.1%  | 273  |
| OZAI<br>POLI  |   | 125   | 17.2%  | 603  | 82.8%  | 728  |
|   | CLAIR   | 49  | 17.2%  | 238  | 82.9%  | 287  |
| STO   |   | 82  | 16.8%  | 405  | 83.2%  | 487  |
| TANE  |   | 196   | 18.9%  | 841  | 81.1%  | 1,037  |
|   | NON   | 72  | 13.8%  | 451  | 86.2%  | 523  |
|   | BSTER   | 146   | 23.0%  | 489  | 77.0%  | 635  |
|   | TOTAL   | 3,584   | 16.8%  | 17,764   | 83.2%  | 21,348   |
|   | DREW  | 3,364   | 17.4%  | 142  | 82.6%  | 172  |
|   | CHANAN  | 233   | 13.7%  | 1,473  | 86.3%  | 1,706  |
| CLAY  |   | 306   | 17.0%  | 1,497  | 83.0%  | 1,803  |
|   | KALB  | 30  | 14.7%  | 174  | 85.3%  | 204  |
|   | KSON  | 1,630   | 15.8%  | 8,712  | 84.2%  | 10,342   |
| PLAT  |   | 76  | 16.6%  | 381  | 83.4%  | 457  |
|   | TOTAL   | 2,305   | 15.7%  | 12,379   | 84.3%  | 14,684   |
|   | NKLIN   | 2,303   | 16.5%  | 1,124  | 83.5%  | 1,346  |
|   |   | 433   | 17.0%  | 2,117  | 83.0%  | 2,550  |
|   | FERSON I  | 370   | 18.2%  | 1,667  | 81.8%  | 2,037  |
|   | FERSON<br>CHARLES   | 1,465   | 13.1%  | 9,701  | 86.9%  | 11,166   |
|   | CHARLES   | 1,083   | 11.4%  | 8,427  | 88.6%  | 9,510  |
|   | CHARLES<br>LOUIS COUNTY   |   | 13.4%  | 23,036   | 86.6%  | 26,609   |
| STATEWIDE   | CHARLES   | 3,573   | 14.3%  | ·  | 85.7%  | 102,003  |

#### TABLE 20 SPECIFIED LOW-INCOME MEDICARE BENEFICIARY AUGUST 2016

|           |                | SLMB ONLY<br>PERSONS | SLMB ONLY<br>% OF TOTAL | SLMB & MHABD<br>PERSONS | SLMB & MHABD<br>% OF TOTAL | TOTAL<br>SLMB PERSONS |
|-----------|----------------|----------------------|-------------------------|-------------------------|----------------------------|-----------------------|
| NW REGION | ATCHISON       | 28                   | 57.1%                   | 21                      | 42.9%                      | 49                    |
|           | CALDWELL       | 43                   | 79.6%                   | 11                      | 20.4%                      | 54                    |
|           | CARROLL        | 44                   | 61.1%                   | 28                      | 38.9%                      | 72                    |
|           | CASS           | 298                  | 71.8%                   | 117                     | 28.2%                      | 415                   |
|           | CHARITON       | 28                   | 49.1%                   | 29                      | 50.9%                      | 57                    |
|           | CLINTON        | 74                   | 77.9%                   | 21                      | 22.1%                      | 95                    |
|           | COOPER         | 82                   | 67.8%                   | 39                      | 32.2%                      | 121                   |
|           | DAVIESS        | 60                   | 89.6%                   | 7                       | 10.4%                      | 67                    |
|           | GENTRY         | 28                   | 58.3%                   | 20                      | 41.7%                      | 48                    |
|           | GRUNDY         | 55                   | 65.5%                   | 29                      | 34.5%                      | 84                    |
|           | HARRISON       | 63                   | 75.9%                   | 20                      | 24.1%                      | 83                    |
|           | HOLT           | 18                   | 56.3%                   | 14                      | 43.8%                      | 32                    |
|           | JOHNSON        | 148                  | 72.9%                   | 55                      | 27.1%                      | 203                   |
|           | LAFAYETTE      | 131                  | 63.3%                   | 76                      | 36.7%                      | 207                   |
|           | LINN           | 66                   | 61.7%                   | 41                      | 38.3%                      | 107                   |
|           | LIVINGSTON     | 66                   | 55.0%                   | 54                      | 45.0%                      | 120                   |
|           | MERCER         | 14                   | 66.7%                   | 7                       | 33.3%                      | 21                    |
|           | NODAWAY        | 59                   | 60.8%                   | 38                      | 39.2%                      | 97                    |
|           | PETTIS         | 216                  | 66.7%                   | 108                     | 33.3%                      | 324                   |
|           | PUTNAM         | 38                   | 69.1%                   | 17                      | 30.9%                      | 55                    |
|           | RAY            | 83                   | 60.6%                   | 54                      | 39.4%                      | 137                   |
|           | SALINE         | 111                  | 62.4%                   | 67                      | 37.6%                      | 178                   |
|           | SULLIVAN       | 40                   | 69.0%                   | 18                      | 31.0%                      | 58                    |
|           | WORTH          | 10                   | 62.5%                   | 6                       | 37.5%                      | 16                    |
|           | NW TOTAL       | 1,803                | 66.8%                   | 897                     | 33.2%                      | 2,700                 |
| NE REGION | ADAIR          | 107                  | 65.2%                   | 57                      | 34.8%                      | 164                   |
|           | AUDRAIN        | 98                   | 67.1%                   | 48                      | 32.9%                      | 146                   |
|           | BOONE          | 413                  | 66.7%                   | 206                     | 33.3%                      | 619                   |
|           | CALLAWAY       | 169                  | 75.1%                   | 56                      | 24.9%                      | 225                   |
|           | CLARK          | 43                   | 74.1%                   | 15                      | 25.9%                      | 58                    |
|           | COLE           | 209                  | 70.4%                   | 88                      | 29.6%                      | 297                   |
|           | GASCONADE      | 82                   | 66.7%                   | 41                      | 33.3%                      | 123                   |
|           | HOWARD         | 42                   | 61.8%                   | 26                      | 38.2%                      | 68                    |
|           | KNOX           | 27                   | 65.9%                   | 14                      | 34.1%                      | 41                    |
|           | LEWIS          | 36                   | 58.1%                   | 26                      | 41.9%                      | 62                    |
|           | LINCOLN        | 231                  | 71.1%                   | 94                      | 28.9%                      | 325                   |
|           | MACON          | 68                   | 66.0%                   | 35                      | 34.0%                      | 103                   |
|           | MARION         | 155                  | 59.2%                   | 107                     | 40.8%                      | 262                   |
|           | MONITEAU       | 45                   | 57.7%                   | 33                      | 42.3%                      | 78                    |
|           | MONROE         | 41                   | 63.1%                   | 24                      | 36.9%                      | 65                    |
|           | MONTGOMERY     | 78                   | 75.7%                   | 25                      | 24.3%                      | 103                   |
|           | OSAGE          | 42                   | 73.7%                   | 15                      | 26.3%                      | 57                    |
|           | PIKE           | 92                   | 71.3%                   | 37                      | 28.7%                      | 129                   |
|           | RALLS          | 35                   | 68.6%                   | 16                      | 31.4%                      | 51                    |
|           | RANDOLPH       | 157                  | 67.7%                   | 75                      | 32.3%                      | 232                   |
|           | SCHUYLER       | 24                   | 82.8%                   | 5                       | 17.2%                      | 29                    |
|           | SCOTLAND       | 18                   | 64.3%                   | 10                      | 35.7%                      | 28                    |
|           | SHELBY         | 26                   | 63.4%                   | 15                      | 36.6%                      | 41                    |
|           | WARREN         | 119                  | 71.7%                   | 47                      | 28.3%                      | 166                   |
|           | NE TOTAL       | 2,357                | 67.9%                   | 1,115                   | 32.1%                      | 3,472                 |
| SE REGION | BOLLINGER      | 75                   | 62.5%                   | 45                      | 37.5%                      | 120                   |
|           | BUTLER         | 313                  | 63.5%                   | 180                     | 36.5%                      | 493                   |
|           | CAPE GIRARDEAU | 291                  | 61.0%                   | 186                     | 39.0%                      | 477                   |
|           | CARTER         | 56                   | 67.5%                   | 27                      | 32.5%                      | 83                    |
|           | CRAWFORD       | 197                  | 73.8%                   | 70                      | 26.2%                      | 267                   |
|           | DENT           | 107                  | 66.9%                   | 53                      | 33.1%                      | 160                   |
|           | DUNKLIN        | 261                  | 55.5%                   | 209                     | 44.5%                      | 470                   |
|           | HOWELL         | 413                  | 74.1%                   | 144                     | 25.9%                      | 557                   |
|           | IRON           | 86                   | 60.6%                   | 56                      | 39.4%                      | 142                   |
|           | MADISON        | 89                   | 53.0%                   | 79                      | 47.0%                      | 168                   |
|           | MARIES         | 35                   | 72.9%                   | 13                      | 27.1%                      | 48                    |

#### TABLE 20 SPECIFIED LOW-INCOME MEDICARE BENEFICIARY AUGUST 2016

|            |                 | SLMB ONLY     | SLMB ONLY           | SLMB & MHABD  | SLMB & MHABD        | TOTAL               |
|------------|-----------------|---------------|---------------------|---------------|---------------------|---------------------|
| SE REGION  | MISSISSIPPI     | PERSONS<br>88 | % OF TOTAL<br>51.8% | PERSONS<br>82 | % OF TOTAL<br>48.2% | SLMB PERSONS<br>170 |
| 3L KLGION  | NEW MADRID      | 115           | 50.9%               | 111           | 49.1%               | 226                 |
|            | OREGON          | 96            | 71.6%               | 38            | 28.4%               | 134                 |
|            | PEMISCOT        | 133           | 51.2%               | 127           | 48.8%               | 260                 |
|            | PERRY           | 59            | 57.8%               | 43            | 42.2%               | 102                 |
|            | PHELPS          | 230           | 68.0%               | 108           | 32.0%               | 338                 |
|            | PULASKI         | 123           | 73.2%               | 45            | 26.8%               | 168                 |
|            | REYNOLDS        | 49            | 65.3%               | 26            | 34.7%               | 75                  |
|            | RIPLEY          | 131           | 56.5%               | 101           | 43.5%               | 232                 |
|            | ST FRANCOIS     | 448           | 67.8%               | 213           | 32.2%               | 661                 |
|            | STE GENEVIEVE   | 59            | 67.8%               | 28            | 32.2%               | 87                  |
|            | SCOTT           | 299           | 63.9%               | 169           | 36.1%               | 468                 |
|            | SHANNON         | 73            | 76.0%               | 23            | 24.0%               | 96                  |
|            | STODDARD        | 223           | 61.4%               | 140           | 38.6%               | 363                 |
|            | TEXAS           | 193           | 69.7%               | 84            | 30.3%               | 277                 |
|            | WASHINGTON      | 193           | 66.8%               | 96            | 33.2%               | 289                 |
|            | WAYNE           | 121           | 61.7%               | 75            | 38.3%               | 196                 |
|            | WRIGHT          | 189           | 77.8%               | 54            | 22.2%               | 243                 |
|            | SE TOTAL        | 4,745         | 64.4%               | 2,625         | 35.6%               | 7,370               |
| SW REGION  | BARRY           | 250           | 82.5%               | 53            | 17.5%               | 303                 |
|            | BARTON          | 81            | 78.6%               | 22            | 21.4%               | 103                 |
|            | BATES           | 99            | 76.7%               | 30            | 23.3%               | 129                 |
|            | BENTON          | 159           | 79.1%               | 42            | 20.9%               | 201                 |
|            | CAMDEN          | 202           | 79.5%               | 52            | 20.5%               | 254                 |
|            | CEDAR           | 125           | 71.4%               | 50            | 28.6%               | 175                 |
|            | CHRISTIAN       | 347           | 77.1%               | 103           | 22.9%               | 450                 |
|            | DADE            | 60            | 82.2%               | 13            | 17.8%               | 73                  |
|            | DALLAS          | 155           | 85.6%               | 26            | 14.4%               | 181                 |
|            | DOUGLAS         | 126           | 82.9%               | 26            | 17.1%               | 152                 |
|            | GREENE          | 1,233         | 72.5%               | 468           | 27.5%               | 1,701               |
|            | HENRY           | 170           | 73.9%               | 60            | 26.1%               | 230                 |
|            | HICKORY         | 83            | 82.2%               | 18            | 17.8%               | 101                 |
|            | JASPER          | 598           | 72.6%               | 226           | 27.4%               | 824                 |
|            | LACLEDE         | 237           | 76.7%               | 72            | 23.3%               | 309                 |
|            | LAWRENCE        | 250           | 79.9%               | 63            | 20.1%               | 313                 |
|            | MCDONALD        | 133           | 79.2%               | 35            | 20.8%               | 168                 |
|            | MILLER          | 170           | 74.2%               | 59            | 25.8%               | 229                 |
|            | MORGAN          | 163           | 73.8%               | 58            | 26.2%               | 221                 |
|            | NEWTON          | 302           | 73.5%               | 109           | 26.5%               | 411                 |
|            | OZARK           | 86            | 78.2%               | 24            | 21.8%               | 110                 |
|            | POLK            | 180           | 69.8%               | 78            | 30.2%               | 258                 |
|            | ST CLAIR        | 82            | 83.7%               | 16            | 16.3%               | 98                  |
|            | STONE           | 172           | 78.9%               | 46            | 21.1%               | 218                 |
|            | TANEY           | 310           | 80.3%               | 76            | 19.7%               | 386                 |
|            | VERNON          | 118           | 64.5%               | 65            | 35.5%               | 183                 |
|            | WEBSTER         | 215           | 82.7%               | 45            | 17.3%               | 260                 |
|            | SW TOTAL        | 6,106         | 75.9%               | 1,935         | 24.1%               | 8,041               |
| KC REGION  | ANDREW          | 46            | 67.6%               | 22            | 32.4%               | 68                  |
|            | BUCHANAN        | 434           | 72.2%               | 167           | 27.8%               | 601                 |
|            | CLAY            | 528           | 71.0%               | 216           | 29.0%               | 744                 |
|            | DE KALB         | 48            | 62.3%               | 29            | 37.7%               | 77                  |
|            | JACKSON         | 2,660         | 72.5%               | 1,008         | 27.5%               | 3,668               |
|            | PLATTE          | 132           | 68.4%               | 61            | 31.6%               | 193                 |
|            | KC TOTAL        | 3,848         | 71.9%               | 1,503         | 28.1%               | 5,351               |
| STL REGION | FRANKLIN        | 464           | 77.1%               | 138           | 22.9%               | 602                 |
|            | JEFFERSON       | 678           | 70.1%               | 289           | 29.9%               | 967                 |
|            | ST CHARLES      | 634           | 71.6%               | 251           | 28.4%               | 885                 |
|            | ST LOUIS COUNTY | 2,387         | 65.0%               | 1,287         | 35.0%               | 3,674               |
|            | ST LOUIS CITY   | 1,591         | 64.2%               | 886           | 35.8%               | 2,477               |
|            | STL TOTAL       | 5,754         | 66.9%               | 2,851         | 33.1%               | 8,605               |
| STATEWIDE  |                 | 24,613        | 69.3%               | 10,926        | 30.7%               | 35,539              |

Figure 4
Missouri MO HealthNet Recipients
60-Month Trend through August 2016

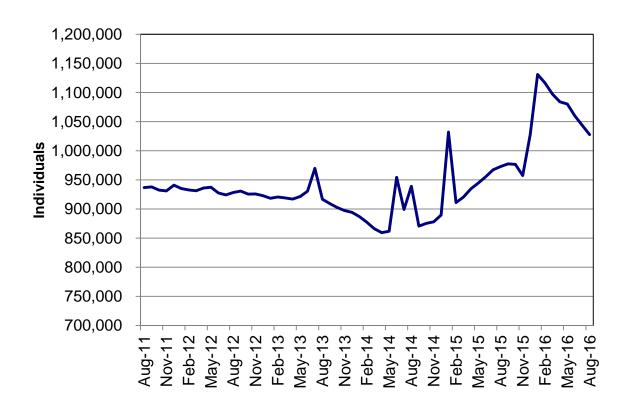
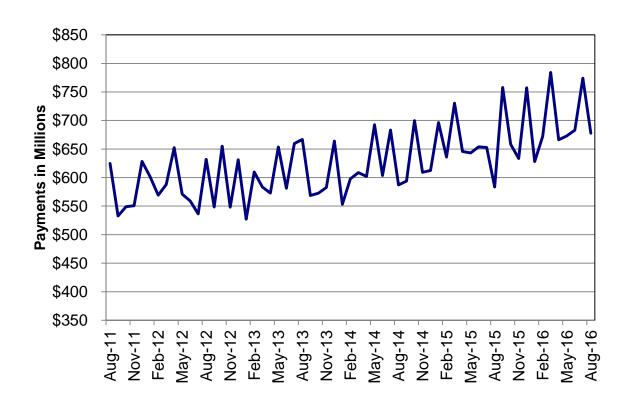


Figure 5
Missouri MO HealthNet Payments
60-Month Trend through August 2016



| TOTAL   TOTAL   TOTAL   TOTAL   TOTAL   TOTAL   HEALTH   MAYER   MAYER   WAYER   WAYER   RECHENTS   PAYMENTS  |                |             |               | ADULT DAY  | ADULT DAY   | AIDS       | AIDS       | ACED/DISABLED | ACED/DISABLED | AMPLII ANCE | AMBULANCE   |
|---|----------------|-------------|---------------|------------|-------------|------------|------------|---------------|---------------|-------------|-------------|
| STATE TOTAL 1.022.08 5669.029.506 1.106 \$1.244.411 41 318.17.744 10.300 \$5.103.617 10.008 \$A.220.63 ADDREW 1.988 \$1,184.548 0 0 \$0 0 0 50 0 5 5 \$27.450 22 \$20.88 ADDREW 1.988 \$1,184.548 0 0 \$0 0 0 30 0 5 \$ \$27.450 22 \$20.88 ADDREW 1.988 \$1,184.548 0 0 \$0 0 30 0 5 \$ \$44 \$13.22 20 \$31.30 ADDRAM 4.868 \$3.010.256 0 0 \$0 0 30 0 5 \$ \$44 \$20.153 30 \$31.05 ADDRAM 4.868 \$3.010.256 0 0 \$0 0 30 0 77 \$30.643 1 32 \$35.05 ADDRAM 4.868 \$3.010.256 0 0 \$0 0 30 0 77 \$30.643 1 32 \$35.05 ADDRAM 5.00 \$1.00 \$ |                | TOTAL       | TOTAL         |            | _           | _          | _          |               |               |             |             |
| ADAME 4.96 53.294.127 0 50 50 50 50 50 50 50 50 51 57.499 32 2826.88 ATCHISON 729 5444.107 0 0 50 0 50 0 50 51 544 530.11 31 34.52 AUDIRAIN 4.968 53.010.255 6 537.439 33 310.355 34.62 34  |                | RECIPIENTS  | PAYMENTS      | RECIPIENTS | PAYMENTS    | RECIPIENTS | PAYMENTS   | RECIPIENTS    | PAYMENTS      | RECIPIENTS  | PAYMENTS    |
| ANDREW 1.888 51,144,548 0 5 50 0 50 6 5 342 28 28 313,28 ATCHISON 729 544,1407 0 50 0 50 5 5 344 13 34,525 AUDRAIN 4.888 53,010,254 0 50 0 50 0 50 47 520,113 32 510,59 540,47 7,522 33,040,361 0 50 0 50 0 72 53,040,37 13 34,52 54  | STATE TOTAL    | 1,022,186   | \$659,929,506 | 1,106      | \$1,264,411 | 41         | \$181,744  | 10,300        | \$5,103,617   | 10,808      | \$4,929,635 |
| ATCHESON 729 \$444.107 0 \$50 0 \$50 \$5 \$44 133 \$45.22 AURDRAIN 4.568 \$3.3010.254 0 \$50 0 \$50 47 \$20.113 22 \$150.54 BARRYY 7.5630 \$3.480.360 0 \$50 0 \$50 72 \$50.043 71 \$54.05 BARRYY 7.5630 \$3.480.360 0 \$50 0 \$50 77 \$1.886 71 \$54.05 BARRYY 7.5630 \$3.480.360 0 \$50 0 \$50 77 \$1.886 71 \$54.05 BARRYN 7.5630 \$3.480.360 0 \$50 0 \$50 77 \$1.886 71 \$54.05 BARRYN 7.5630 \$3.480.360 0 \$50 0 \$50 77 \$1.886 71 \$54.05 BARRYN 7.5630 \$3.480.360 0 \$50 0 \$50 77 \$1.886 73 \$175.05 BARRYN 7.5630 \$3.480.360 0 \$50 0 \$50 25 \$50.00 1 \$5 \$50.00 1 \$5 \$50.00 BENTON 3.728 \$2.480.271 0 \$50 0 \$50 0 \$50 \$5 \$50.00 1 \$5 \$50.00 \$12 \$50.00 \$10 \$50 0 \$50 \$1 \$5 \$50.00 \$12 \$5 \$50.00 \$12 \$5 \$50.00 \$12 \$5 \$50.00 \$12 \$5 \$50.00 \$12 \$5 \$50.00 \$12 \$5 \$50.00 \$12 \$5 \$50.00 \$12 \$5 \$50.00 \$12 \$5 \$50.00 \$12 \$5 \$50.00 \$12 \$5 \$50.00 \$12 \$5 \$50.00 \$12 \$5 \$50.00 \$12 \$5 \$50.00 \$12 \$5 \$50.00 \$12 \$5 \$50.00 \$12 \$5 \$50.00 \$12 \$5 \$50.00 \$12 \$5 \$50.00 \$10 \$50 \$12 \$13 \$10.00 \$10 \$10 \$12 \$14 \$10 \$10 \$10 \$10 \$10 \$10 \$10 \$10 \$10 \$10   | ADAIR          | 4,256       | \$3,294,123   | 0          | \$0         | 0          | \$0        | 55            | \$27,459      | 32          | \$26,885    |
| ALDRAIN   | ANDREW         | 1,898       | \$1,184,548   | 0          | \$0         | 0          | \$0        | 6             | \$123         | 26          | \$13,969    |
| BARRY 7, 523 83,460,30 0 50 0 50 72 830,649 77 546,646 ABRATON 2,556 81,330,650 0 50 0 50 72 830,649 77 546,646 ABRATON 2,556 81,330,650 0 50 0 50 77 5186,691 15 546,656 ABRATON 2,556 81,330,650 0 50 0 50 77 5186,691 15 546,656 ABRATON 2,556 81,330,650 0 50 0 50 0 50 75 5186,691 15 546,656 ABRATON 2,556 81,330,650 0 50 0 50 0 50 50 50 50 50 50 50 50 5   | ATCHISON       | 729         | \$444,107     | 0          | \$0         | 0          | \$0        | 5             | \$44          | 13          | \$4,522     |
| BARTON 2,666 \$1,383,083 O \$50 O \$50 7 \$18,866 \$0 \$17,898 ARTES 2,094 \$2,408,271 O \$50 O \$50 C \$5 \$6,001 15 \$58,000 BENTON 3,726 \$2,686,890 O \$50 O \$50 S \$5 \$10,050 42 \$40,020 BENTON 3,726 \$2,686,890 O \$50 O \$50 S \$6 \$10,050 42 \$40,020 BENTON 3,726 \$2,686,890 O \$50 O \$50 S \$6 \$10,050 42 \$40,020 BENTON 17,844 \$1,881,299 O \$50 O \$50 S \$6 \$10,050 \$21,277 22 \$10,000 BENTON 17,844 \$1,184,184 O \$50 O \$50 S \$0 \$100 \$51,277 22 \$10,000 BUTLER 12,543 \$30,000,517 4 \$54,271 O \$50 S \$0 \$100 \$51,277 33 \$13,350 BUTLER 12,543 \$30,000,517 4 \$54,273 O \$50 C \$50 \$78,189 233 \$13,350 BUTLER 12,543 \$30,000,517 4 \$54,273 O \$50 C \$50 \$78,189 233 \$13,350 BUTLER 12,543 \$30,000,517 4 \$54,273 O \$50 C \$299 \$88,929 166 \$72,886 CALLAWAY 6,829 \$45,553,346 2 \$52,380 O \$50 C \$50 \$78,189 6 \$72,886 CALLAWAY 6,829 \$45,553,346 2 \$52,380 O \$50 C \$50 \$78,189 6 \$72,886 CALLAWAY 6,829 \$45,553,346 2 \$52,380 O \$50 C \$50 \$73,886 40 \$51,277 CAMPEN 6,898 \$33,000,744 O \$50 O \$50 C \$6 \$467 12 \$860,000 CARPOLL 1,444 \$57,788,767 18 \$18,010 C \$50 C \$50 C \$6 \$467 12 \$860,000 CARROLL 1,444 \$51,018,877 O \$50 C \$50 C \$50 C \$70 \$8 \$18,006 50 \$21,370 CARROLL 1,444 \$51,018,877 O \$50 C \$50 C \$50 C \$107 \$778,308 132 \$969,470 CARROLL 1,444 \$51,018,877 O \$50 C \$50 C \$50 C \$107 \$778,308 132 \$969,470 CARROLL 1,444 \$51,018,877 O \$50 C \$50 C \$50 C \$50 C \$10 C \$70,000 CEDAR 3,144 \$2,000,380 O \$10 \$10 C   | AUDRAIN        | 4,588       | \$3,010,254   | 0          | \$0         | 0          | \$0        | 47            | \$20,113      | 32          | \$10,590    |
| BATES 2.934 \$2.493,77  | BARRY          | 7,523       | \$3,460,361   | 0          | \$0         | 0          | \$0        | 72            | \$30,643      | 71          | \$54,052    |
| BENTON  | BARTON         | 2,556       | \$1,393,053   | 0          | \$0         | 0          | \$0        | 7             | \$1,895       | 30          | \$17,894    |
| BOLLINGER  2.948 \$1,881,939 0 \$0 \$0 \$0 \$4 \$21,737 22 \$109.00  BIOCHE  2.1279 \$152,77.49 12 \$10.00  BIOCHE  2.1279 \$152,77.49 12 \$12.50 0 \$0 \$0 \$50 \$52,818.80  BIJCHANAN  17,944 \$11,364,814 0 \$50 0 \$0 \$5 \$5.28,188  233 \$93,50 0 \$72.95  BIJCHANAN  17,944 \$11,364,814 0 \$50 0 \$0 \$5 \$5.28,188  233 \$93,50 0 \$72.95  CALDWELL  1,269 \$50,219 0 \$50 \$0 \$50 \$52,818.80  235 \$90,05,17 4 \$4.270 0 \$50 \$2.95  S90,05,17 4 \$4.270 0 \$50 \$2.95  CALDWELL  1,269 \$50,219 0 \$50 0 \$50 \$6 \$467 12 \$50.65  CALLWHAY  6,260 \$50,219 0 \$50 0 \$50 0 \$50 \$6 \$467 12 \$50.65  CALLWHAY  6,260 \$50,219 0 \$50,219 0 \$50 0 \$50 0 \$50 \$50 \$50.85  CALLWHAY  6,260 \$50,219 0 \$50,219 0 \$50 0 \$50 0 \$50 \$50 \$50 \$50 \$50 \$50 \$   | BATES          | 2,934       | \$2,493,271   | 0          | \$0         | 0          | \$0        | 25            | \$6,601       | 15          | \$5,997     |
| BUCHAMAN 17944 \$11364.81   | BENTON         | 3,726       | \$2,686,890   | 0          | \$0         | 0          | \$0        | 58            | \$10,953      | 42          | \$40,627    |
| BUCHANAN 17.944 \$11.964,814 0 \$0 \$0 \$ \$0 \$5 \$22,188 233 \$83,50 BUTLER 12.545 \$50,000.517 4 \$4.273 0 \$0 \$29 \$99.203 106 \$72.95 \$60.000.000 \$10 \$72.000 \$10 \$72.000 \$10 \$72.000 \$10 \$72.000 \$10 \$10 \$72.000 \$10 \$10 \$72.000 \$10 \$10 \$72.000 \$10 \$10 \$72.000 \$10 \$10 \$72.000 \$10 \$10 \$10 \$72.000 \$11.370 \$10 \$10.000 \$10 \$10 \$10 \$10.000 \$10 \$10 \$10.000 \$10 \$10 \$10.000 \$10 \$10 \$10.000 \$10 \$10 \$10.000 \$10 \$10 \$10.000 \$10 \$10 \$10.000 \$10 \$10 \$10.000 \$10 \$10 \$10.000 \$10 \$10 \$10.0000 \$10 \$10 \$10.0000 \$10 \$10 \$10.0000 \$10 \$10 \$10.0000 \$10 \$10 \$10.0000 \$10 \$10 \$10.0000 \$10 \$10 \$10.0000 \$10 \$10 \$10.0000 \$10 \$10 \$10.0000 \$10 \$10 \$10.0000 \$10 \$10 \$10.0000 \$10.0000 \$10 \$10.0000 \$10.0000 \$10.0000 \$10.0000 \$10.0000 \$10.0000 \$10.0000 \$10.0000 \$10.0000 \$10.0000 \$10.0000 \$10.0000 \$10.0000 \$10.0000 \$10.0000 \$10.0000 \$10.00000 \$10.0000 \$10.00000 \$10.00000 \$10.00000 \$10.00000 \$10.00000 \$10.00000 \$10.00000 \$10.00000 \$10.00000 \$10.00000 \$10.00000 \$10.000000 \$10.00000 \$10.00000 \$10.00000 \$10.00000 \$10.00000 \$10.00000 \$10.000000 \$10.000000 \$10.000000 \$10.000000 \$10.0000000 \$10.00000000 \$10.0000000000   | BOLLINGER      | 2,948       | \$1,881,293   | 0          | \$0         | 0          | \$0        | 49            | \$21,737      | 22          | \$10,934    |
| BUTLER 12-543 \$9,020-517 4 \$4.273 0 \$90 299 \$99,200 196 \$72.95 CALDWELL 1,420 \$262,219 0 \$90 50 0 \$0 6 \$467 12 \$526 CALLAWAY 6,829 \$4,553,346 2 \$2.3280 0 \$90 30 30 \$13.805 40 \$11.37 CAMDEN 7,827 67 18 \$18.016 0 \$90 30 38 \$16.095 50 \$21.84 CAMPEGRAPH 1,1967 0 \$90 0 \$90 31 \$15.095 50 \$21.84 CAMPEGRAPH 1,1967 0 \$90 0 \$90 21 \$2.637 9 \$7.40 CARFEGRAPH 1,1967 0 \$90 0 \$90 21 \$2.637 9 \$7.40 CARFEGRAPH 1,1749 \$1,071,667 0 \$90 0 \$90 21 \$2.637 9 \$7.40 CARFEGRAPH 1,1749 \$1,071,667 0 \$90 0 \$90 21 \$2.637 9 \$7.40 CARFEGRAPH 1,1749 \$1,071,667 0 \$90 0 \$90 21 \$2.637 9 \$7.40 CARFEGRAPH 2,1749 \$1,077,515 0 \$90 0 \$90 89 \$25,648 27 \$21.31 CARFEGRAPH 2,1749 \$1,077,515 0 \$90 0 \$90 89 \$2.637 9 \$7.40 CARFEGRAPH 2,1749 \$1,077,515 0 \$90 0 \$90 89 \$2.637 9 \$7.40 CARFEGRAPH 2,1749 \$1,075,575 0 \$90 0 \$90 89 \$2.637 9 \$7.40 CARFEGRAPH 2,1749 \$1,075,575 0 \$90 0 \$90 89 \$2.637 9 \$7.40 CARFEGRAPH 2,1749 \$1,075,575 10 \$1.75,575   | BOONE          | 21,279      | \$15,277,491  | 12         | \$14,221    | 0          | \$0        | 103           | \$51,277      | 33          | \$13,350    |
| CALDWELL 1.429 S062.219 O S0 O S0 O S0 S0 S447 12 S6.64 CALLAWAY 6.829 \$4.5633.48 2 \$2.3290 O S0 S0 S0 S18,895 S16,905 S0 221 S2.637 S21,845 CAMPEN CARPEGIRARDEAU 11,954 \$7.788,767 18 \$18,018 O S0 O S0 S0 S0 S21 S25,637 S27,886,767 S37,786,767 S38 S39,867 S39,87 S39,8  | BUCHANAN       | 17,944      | \$11,364,814  | 0          | \$0         | 0          | \$0        | 55            | \$28,188      | 233         | \$93,505    |
| CALLAWAY 6,829 \$4,553,346 2 \$2,3380 0 \$90 \$31,3895 40 \$11,370 CAMDEN 6,598 \$3,598,744 0 \$90 \$90 \$3 \$16,096 \$6 \$65 \$27,000 \$60 \$3 \$16,096 \$6 \$60 \$21 \$2,637 9 \$7,68,767 18 \$18,018 0 \$90 \$90 \$187 \$78,398 132 \$69,47 \$64,770 \$18 \$11,000 \$90 \$90 \$187 \$78,398 132 \$69,47 \$64,770 \$18 \$10,775 \$10 \$90 \$90 \$21 \$2,637 9 \$7,400 \$20 \$25,448 \$27 \$21,31 \$64,725 \$13 \$2,637 9 \$7,400 \$20 \$25,448 \$27 \$21,31 \$64,725 \$13 \$2,637 9 \$7,400 \$20 \$20 \$25,448 \$27 \$21,31 \$64,800 \$21 \$21,500 \$25,448 \$27 \$21,31 \$64,800 \$21 \$21,500 \$25,448 \$27 \$21,31 \$64,800 \$21 \$21,500                          | BUTLER         | 12,543      | \$9,020,517   | 4          | \$4,273     | 0          |            | 259           | \$98,293      | 166         | \$72,955    |
| CAMDEN 6,983 S3,008,744 0 S0 0 S0 38 S16,096 S0 S2184 CAPE GRANDEAU 11,954 S7,768,767 18 S16,018 0 S0 187 S78,398 132 S89,47. CARROLL 1,444 S1,011,667 0 S0 0 S0 21 S2,637 9 S7,40 CARTER 1,749 S1,077,515 0 S0 0 S0 21 S2,637 9 S7,40 CARTER 1,749 S1,077,515 0 S0 0 S0 89 S25,448 27 S21,31 CAPE S1,011,667 1 S16,398 49 S25,448 27 S21,31 S1,94 S2,003,310 1 S85,018,307 10 S11,754 1 S16,398 49 S25,448 27 S21,31 S1,940 S2,003,310 1 S85 0 S0 49 S5,996 12 S21,50 CHARITON 1,270 S5,268,689 3 S1,949 0 S0 29 S5,996 12 S21,50 CHARITON 1,270 S5,268,689 3 S1,949 0 S0 77 S14,722 87 S44,90 CLAPK 1,228 S5,956 57 0 S0 0 S0 18 S5,177 19 S15,818 CLAPK 2,588 S15,583,559 4 S5,565,70 0 S0 0 S0 18 S5,577 19 S15,50 CLAPK 2,588 S15,563,559 4 S5,566 0 S0 0 S0 77 S26,760 159 S52,20 CLINTON 2,617 S1,600,000 0 S0 0 S0 175 S26,760 159 S52,20 CLINTON 2,617 S1,600,000 0 S0 0 S0 55 S27,357 96 S86,11 COLE 10,805 S6,555,738 15 S15,273 0 S0 5 S5 S27,357 96 S86,11 COLE 10,805 S2,505,503 15 S15,273 0 S0 0 S0 55 S27,357 96 S86,11 COLE 10,805 S2,505,503 15 S15,273 0 S0 0 S0 55 S27,357 96 S86,11 COLPER 2,828 S2,185,500 0 S0 0 S0 66 S897 12 S5,75 COLE 10,800 S2,505,505,505 15 S15,273 0 S0 0 S0 55 S27,357 96 S86,11 COLPER 2,828 S2,185,500 0 S0 0 S0 66 S86,187 90 S96,14 DADE 1,473 S848,276 0 S0 0 S0 66 S86,187 90 S96,14 DADE 1,473 S848,276 0 S0 0 S0 18 S2,850 11 S12,28 10 DALLAS 3,462 S2,004,259 5 S6,068 0 S0 49 S16,291 1 S12,28 11 S10,43 DALLAS 3,462 S2,004,259 5 S6,068 0 S0 49 S16,291 1 S12,28 1 S10,43 DALLAS 3,462 S2,004,259 5 S6,068 0 S0 49 S16,291 46 S36,000 S0 0 S0 49 S16,291 50 S66,000 S0 0 S0 44 S43,000 S0 S0 5  | CALDWELL       | 1,429       | \$628,219     | 0          | \$0         | 0          |            | 6             | \$467         | 12          | \$6,642     |
| CAPE GIRARDEAU 11,954   | CALLAWAY       | 6,829       | \$4,553,346   | 2          | \$2,380     |            |            | 30            | \$13,895      | 40          | \$11,370    |
| CARROLL 1, 1,444 S1,011,867 0 S0 0 S0 21 S2,637 9 \$7.40 CARTER 1,749 \$1,077,515 0 S0 0 S0 89 S25,448 27 S21,31 CASS 13,349 \$3,06,570 10 \$11,754 1 \$15,388 49 \$14,725 136 \$49,00 CEDAR 3,144 \$2,053,810 1 \$855 0 \$0 \$0 43 \$6,990 21 \$21,50 CEDAR 3,144 \$2,053,810 1 \$855 0 \$0 \$0 43 \$6,990 21 \$21,50 CEDAR 3,144 \$2,053,810 1 \$1,865 0 \$0 \$0 43 \$6,990 21 \$21,50 CEDAR 1 \$1,00 \$1,189,527 1 \$1,383 0 \$0 0 \$0 43 \$6,990 1 \$21,55,44 CHRISTIAN 12,000 \$5,266,683 3 \$1,999 0 \$0 73 \$14,722 87 \$44,90 CHRISTIAN 12,000 \$5,266,683 3 \$1,999 0 \$0 73 \$14,722 87 \$44,90 CLAFK 1,236 \$595,257 0 \$0 0 \$0 0 \$0 13 \$54,722 87 \$44,90 CLAFK 1,236 \$595,257 0 \$0 0 \$0 0 \$0 75 \$26,760 159 \$52,20 CLAFK 1,236 \$595,257 0 \$0 0 0 \$0 0 75 \$26,760 159 \$52,20 CLAFK 2,564 \$15,163,559 4 \$53,344 0 \$0 \$0 75 \$26,760 159 \$52,20 CLAFY 2,586 4 \$15,163,559 4 \$53,344 0 \$0 \$0 75 \$26,760 159 \$52,20 CLAFY 2,586 4 \$15,163,559 4 \$53,344 0 \$0 \$0 75 \$26,760 159 \$52,20 CLAFY 2,586 4 \$15,163,559 4 \$53,344 0 \$0 \$0 \$0 \$0 \$0 \$6 \$897 12 \$5,57 COLE 10,005 \$56,555,738 15 \$15,273 0 \$0 \$0 \$5 \$6 \$27,357 99 \$50,114 \$20,000 \$2,000 \$  | CAMDEN         | 6,983       | \$3,908,744   | 0          | \$0         | 0          |            | 38            | \$16,095      | 50          | \$21,841    |
| CARTER 1,749 \$1,077,515 0 \$0 0 \$0 88 \$25,448 27 \$21,315  | CAPE GIRARDEAU | 11,954      | \$7,788,767   | 18         | \$18,018    | 0          | \$0        | 187           | \$78,398      | 132         | \$69,472    |
| CASS 13,349 \$8,308,570 10 \$11,754 1 \$15,388 49 \$14,725 135 \$49,00 CEDAR 3,144 \$2,066,361 1 \$85 0 \$0 \$0 43 \$6,990 21 \$21,50 CHARITON 1,270 \$1,189,527 1 \$1,383 0 \$0 \$0 29 \$5,996 12 \$5,440 CHRISTIAN 12,000 \$5,286,683 3 \$1,999 0 \$0 \$0 73 \$14,722 87 \$44,90 CLARK 11236 \$595,257 0 \$0 0 \$0 18 \$5,177 19 \$15,81 CLAY 25,864 \$11,63,559 4 \$5,364 0 \$0 \$0 75 \$26,760 159 \$55,20 CLARK 1,236 \$595,257 0 \$0 0 \$0 18 \$5,177 19 \$15,81 CLAY 25,864 \$11,63,559 4 \$5,364 0 \$0 \$0 75 \$26,760 159 \$52,20 CLINTON 2,617 \$1,602,000 0 \$0 \$0 0 \$0 6 \$697 12 \$5,57 COLE 10,805 \$86,555,738 15 \$15,273 0 \$0 \$0 55 \$27,357 9 \$36,11 COOPER 2,828 \$2,189,503 0 \$0 0 \$0 0 \$0 6 \$697 12 \$5,57 COLE 10,805 \$36,555,738 15 \$15,273 0 \$0 \$0 56 \$27,357 9 \$36,11 COOPER 2,828 \$2,189,503 0 \$0 0 \$0 0 \$0 6 \$26,187 90 \$59,14 DADE 1,473 \$3848,276 0 \$0 0 \$0 6 \$6 \$26,187 90 \$59,14 DADE 1,473 \$3848,276 0 \$0 0 \$0 0 \$0 6 \$26,187 90 \$59,14 DADE 1,473 \$3848,276 0 \$0 0 \$0 0 \$0 18 \$2,280 11 \$11,29 DANIESS 1,509 \$659,887 0 \$0 0 \$0 0 \$0 18 \$2,280 11 \$1,20 DANIESS 1,509 \$659,887 0 \$0 0 \$0 0 \$0 18 \$2,280 11 \$1,20 DANIESS 1,509 \$659,887 0 \$0 0 \$0 0 \$0 74 \$45,688 11 \$10,20 DENT 3,769 \$2,251,000 6 \$43,325 0 \$0 0 \$0 74 \$45,688 14 \$39,80 DUNKLIN 11,374 \$7,779,772 0 \$0 \$0 0 \$0 14 \$1,20 \$20 \$20,80 \$20,80 DUNKLIN 15,340 \$8,476,141 0 \$0 0 \$0 \$0 6 \$8,80,031 47 \$24,226 205 \$115,30 CRINTY 1,130 \$1,226,454 0 \$0 0 \$0 0 \$0 74 \$45,688 41 \$39,63 \$20 \$2,60 \$2,78 \$2,79,79,772 0 \$0 0 \$0 0 \$0 18 \$14,205 20 \$2,515 \$2,50 \$   | CARROLL        | 1,444       | \$1,011,867   | _          |             | _          | * -        |               | \$2,637       |             | \$7,407     |
| CEDAR 3.144 \$2.063.810 1 \$85 0 \$0 43 \$8.990 21 \$21.50 CHARITON 1,270 \$1.189.527 1 \$1.383 0 \$0 0 29 \$5.996 12 \$5.40 CHARITON 1,270 \$1.189.527 1 \$1.383 0 \$0 0 29 \$5.996 12 \$5.44 CHARITON 1,270 \$1.189.527 1 \$1.383 0 \$0 0 29 \$5.996 12 \$5.44 CHARITON 1,270 \$1.189.527 1 \$1.383 0 \$0 0 0 73 \$14.722 67 \$44.90 CLARK 1,236 \$5.985.277 0 \$0 0 0 0 0 18 \$5.677 19 \$15.810 CLARK 1,236 \$15.913.559 4 \$5.304 0 \$0 0 \$0 18 \$5.777 19 \$15.810 CLARY 25.864 \$15.163.559 4 \$5.304 0 \$0 0 \$0 18 \$5.777 19 \$15.810 CLARY 25.864 \$15.163.559 4 \$5.304 0 \$0 0 \$0 18 \$5.777 19 \$15.810 CLARY 25.864 \$15.163.559 4 \$5.304 0 \$0 0 \$0 6 \$6.077 12 \$5.577 COLE 10.805 \$6.555.738 15 \$15.273 0 \$0 0 \$0 5 6 \$697 12 \$5.577 COLE 10.805 \$6.555.738 15 \$15.273 0 \$0 0 50 5 5 \$73.596 28 \$7.685 11 \$0.000 \$1.0000 \$1.000 \$1.000 \$1.0000 \$1.000 \$1.0000 \$1.0000 \$1.0000 \$1.0000 \$1.0000 \$1.0000 \$1   | CARTER         | 1,749       |               | _          |             | _          |            |               |               |             | \$21,317    |
| CHARITON 1,270 \$1,189,527 1 \$1,383 0 \$0 \$0 29 \$5,996 12 \$5,446 CHRISTIAN 12,000 \$2,526,683 3 \$1,989 0 \$0 73 \$14,722 87 \$44,90 CLARK 1,236 \$595,227 0 \$0 0 \$0 0 \$0 16 \$5,177 19 \$15,81 CLAY 25,864 \$11,183,559 4 \$5,364 0 \$0 0 75 \$26,760 159 \$52,20 CLINTON 2,617 \$1,602,008 0 \$0 0 \$0 6 \$6,077 12 \$5,577 COLE 10,805 \$6,555,738 15 \$15,273 0 \$0 50 55 \$27,357 95 \$36,11 COOPER 2,828 \$2,185,503 0 \$0 0 \$0 0 50 6 \$6,07 12 \$5,577 COLE 10,805 \$6,555,738 15 \$15,273 0 \$0 50 55 \$27,357 95 \$36,11 COOPER 2,828 \$2,185,503 0 \$0 0 \$0 0 50 6 \$6,167 90 \$59,140 DADE 1,473 \$848,278 0 \$0 0 \$0 0 \$0 6 \$6,167 90 \$59,140 DADE 1,473 \$848,278 0 \$0 0 \$0 0 \$0 18 \$2,800 11 \$11,29 DAVIESS 1,509 \$669,887 0 \$0 0 \$0 18 \$2,800 11 \$11,29 DAVIESS 1,509 \$669,887 0 \$0 0 \$0 18 \$2,800 11 \$10,433 DEKALB 1,386 \$990,929 0 \$0 0 \$0 0 \$0 8 \$1,400 13 \$10,291 45 \$36,191 DENT 3,769 \$2,531,000 6 \$4,325 0 \$0 0 \$0 74 \$45,688 41 \$39,630 DOUGLAS 3,186 \$1,373,656 0 \$0 0 \$0 0 \$0 74 \$45,688 41 \$39,630 DOUGLAS 3,186 \$1,373,656 0 \$0 0 \$0 0 \$0 37 \$12,2266 20 \$11,590 DENT 3,769 \$2,531,000 6 \$4,325 0 \$0 0 \$0 37 \$12,2266 20 \$115,300 DRINKLIN 11,374 \$7,779,772 0 \$0 0 \$0 0 \$0 31 \$14,205 26 \$315,500 FRANKLIN 15,340 \$8,476,141 0 \$0 1 \$6,231 47 \$24,423 138 \$57,77 GASCONADE 2,378 \$1,652,525 0 \$0 0 \$0 0 \$0 1 \$1,474 11 \$3,474 \$24,423 138 \$57,77 GASCONADE 1,378 \$5,759,177 0 \$0 0 \$0 0 \$0 77 \$44,423 138 \$57,77 GASCONADE 1,378 \$5,759,177 0 \$0 0 \$0 0 \$0 77 \$44,423 138 \$57,77 \$6,860 14 \$14,205 \$25,215 \$6,868 14 \$13,93,340 HOLT 642 \$362,399 0 \$0 0 0 \$0 0 \$0 1 \$1,474 11 \$3,127 \$1,479 \$1,470  |                | 13,349      | \$8,308,570   | 10         | . ,         | _          |            |               | \$14,725      | 135         | \$49,003    |
| CHRISTIAN 12,000 \$5,286,683 3 \$1,989 0 \$0 73 \$14,722 87 \$44,90 CLARK 1,236 \$599,277 0 \$0 0 \$0 0 \$0 18 \$5,177 19 \$15,151 1  | CEDAR          | 3,144       | \$2,063,810   | 1          | \$85        |            |            |               | \$6,990       | 21          | \$21,501    |
| CLARK 1,236 \$595,257 0 \$0 \$0 \$0 \$0 \$18 \$5,177 19 \$15,81 \$10.147 25,864 \$15,163,559 4 \$5,364 0 \$0 \$0 \$75 \$26,760 159 \$52,20 \$10.1170N 2,617 \$1,602,008 0 \$0 \$0 \$0 \$0 \$6 \$6977 12 \$5,57 \$70.01 \$1,002,008 0 \$0 \$0 \$0 \$0 \$6 \$6977 12 \$5,57 \$70.01 \$10,000                                 | CHARITON       | 1,270       | \$1,189,527   | 1          | \$1,383     |            |            |               |               | 12          | \$5,448     |
| CLAY  | CHRISTIAN      | 12,000      | \$5,286,683   |            | \$1,989     |            |            |               | ' '           | 87          | \$44,901    |
| CLINTON 2,617 \$1,602,008 0 \$0 \$0 \$0 \$0 \$6 \$697 12 \$5,57  COLE 10,005 \$6,555,738 15 \$15,273 0 \$0 \$0 \$5  COOPER 2,228 \$2,188,503 0 \$0 \$0 \$0 \$0 \$21 \$9,996 28 \$7,66  CRAWFORD 5,631 \$3,241,505 0 \$0 \$0 \$0 \$0 \$6 \$26,187 90 \$59,144  DADE 1,473 \$848,278 0 \$0 \$0 \$0 \$0 \$18 \$2,850 11 \$11,29  DALIAS 3,482 \$2,004,259 5 \$6,668 0 \$0 \$0 \$18 \$2,850 11 \$11,29  DAVIESS 1,509 \$659,887 0 \$0 \$0 \$0 \$0 \$1 \$51,22 \$11 \$10,430  DEKALB 1,386 \$3980,929 0 \$0 \$0 \$0 \$0 \$1 \$1,466 23 \$11,503  DEKALB 1,386 \$3980,929 0 \$0 \$0 \$0 \$0 \$1 \$1,466 23 \$11,503  DOUGLAS 3,186 \$1,373,656 0 \$0 \$0 \$0 \$0 \$1 \$4,466 \$2 \$2,505  FRANKLIN 11,374 \$7,779,772 0 \$0 \$0 \$0 \$0 \$0 \$1 \$2,266 205  FRANKLIN 15,340 \$8,476,141 0 \$0 \$1 \$6,231 47 \$24,423 138 \$57,77  GASCONADE 2,376 \$1,625,252 0 \$0 \$0 \$0 \$1 \$14,417 11 \$3,142  GREENE 47,940 \$30,385,273 57 \$74,592 0 \$0 \$0 \$0 \$1 \$14,47 11 \$3,142  GREENE 47,940 \$30,385,273 57 \$74,592 0 \$0 \$0 \$0 \$1 \$1,477  HARRISON 1,106 \$1,565 0 \$0 \$0 \$0 \$0 \$1 \$1,477  HARRISON 1,106 \$1,566 \$1,525,597 \$0 \$0 \$0 \$0 \$0 \$0 \$0 \$1 \$1,477  HARRISON 1,106 \$1,106,55 0 \$0 \$0 \$0 \$0 \$0 \$1 \$1,477  HARRISON 1,106 \$1,106,55 0 \$0 \$0 \$0 \$0 \$0 \$1 \$1,477  HARRISON 1,106 \$1,106,55 0 \$0 \$0 \$0 \$0 \$0 \$1 \$1,477  HARRISON 1,106 \$1,106,55 0 \$0 \$0 \$0 \$0 \$0 \$0 \$1,500,500  GRUNDY 1,106 \$1,107,555 0 \$0 \$0 \$0 \$0 \$0 \$0 \$1,500,500  HENRY 4,644 \$2,2851,266 1 \$3,5555 0 \$0 \$0 \$0 \$0 \$0 \$1,500,500  HOWARD 1,686 \$1,664,641 0 \$0 \$0 \$0 \$0 \$0 \$0 \$1 \$6,231 47 \$2,422 \$138 \$50,700  HOWARD 1,686 \$1,664,641 0 \$0 \$0 \$0 \$0 \$0 \$0 \$0 \$0 \$0 \$0 \$0 \$0 \$  | CLARK          | · · · · · · |               | 0          |             |            |            |               | . ,           |             | \$15,819    |
| COLE 10,805 \$6,555,738 15 \$15,273 0 \$0 \$0 55 \$27,357 95 \$36,11 COOPER 2,828 \$2,185,503 0 \$0 \$0 \$0 \$21 \$9,996 28 \$7,66 CRAWFORD 5,631 \$32,241,505 0 \$0 \$0 \$0 \$0 \$21 \$9,996 28 \$7,66 CRAWFORD 5,631 \$32,241,505 0 \$0 \$0 \$0 \$0 \$6 \$26,187 90 \$59,140 DADE 1,473 \$848,278 0 \$0 \$0 \$0 \$0 \$0 \$18 \$2,850 11 \$11,29 DALLAS 3,482 \$2,004,259 5 \$6,068 0 \$0 \$0 49 \$16,291 45 \$36,19 DALLAS 3,482 \$2,004,259 5 \$6,068 0 \$0 \$0 49 \$16,291 45 \$36,19 DALLAS 3,482 \$2,004,259 5 \$6,068 0 \$0 \$0 49 \$16,291 45 \$36,19 DALLAS 3,482 \$2,004,259 5 \$6,068 0 \$0 \$0 \$0 \$1 \$18 \$2,850 \$11 \$11,29 DALLAS 3,482 \$2,004,259 0 \$0 \$0 \$0 \$0 \$1 \$1828 11 \$10,43 DEKALB 1,386 \$980,929 0 \$0 \$0 \$0 \$0 \$0 \$1 \$1828 11 \$10,43 DEKALB 1,386 \$980,929 0 \$0 \$0 \$0 \$0 \$0 \$8 \$11,456 23 \$11,59 DENT 3,769 \$2,531,060 6 \$43,925 0 \$0 \$0 \$74 \$45,688 41 \$39,63 DOUGLAS 3,186 \$13,73,656 0 \$0 \$0 \$0 \$0 \$41 \$8,845 35 \$29,90 DUNKLIN 11,374 \$7,779,772 0 \$0 \$0 \$0 \$0 \$0 \$41 \$8,845 35 \$29,90 DUNKLIN 11,374 \$7,779,772 0 \$0 \$0 \$0 \$0 \$0 \$375 \$122,266 205 \$115,30 PUNKLIN 15,340 \$8,476,141 0 \$0 \$1 \$6,231 47 \$24,423 138 \$57,77 \$6,850 CONADE 2,378 \$16,5252 0 \$0 \$0 \$0 \$0 \$1 \$14205 26 \$21,555 GENTRY 1,130 \$1,286,945 0 \$0 \$0 \$0 \$0 \$1 \$1447 11 \$3,12 \$6,850 DENT \$1,900 \$1,900 \$1,900 \$1 \$1,900 \$1                    |                |             |               |            |             |            |            |               |               |             | \$52,202    |
| COOPER 2,828 \$2,188,503 0 \$0 0 \$0 21 \$9,996 28 \$7,66 CRAWFORD 5,631 \$3,241,505 0 \$0 0 \$0 66 \$2,6187 90 \$59,14 DADE 1,473 \$848,278 0 \$0 0 \$0 18 \$2,2650 111 \$11,23 DALLAS 3,482 \$2,004,259 5 \$6,068 0 \$0 \$0 49 \$16,291 45 \$36,19 DALLAS 3,482 \$2,004,259 5 \$6,068 0 \$0 \$0 49 \$16,291 45 \$36,19 DALLAS 1,509 \$659,887 0 \$0 0 \$0 8 1 \$128 11 \$11,23 DEKALB 1,366 \$890,929 0 \$0 \$0 0 \$0 8 \$1,466 23 \$11,59 DENT 3,769 \$2,531,060 6 \$43,325 0 \$0 \$0 74 \$45,688 41 \$39,63 DEWNT 3,769 \$2,531,060 6 \$43,325 0 \$0 \$0 74 \$45,688 41 \$39,63 DEWNT 1,374 \$7,779,772 0 \$0 0 \$0 \$0 375 \$122,266 205 \$115,30 DUNKLIN 11,374 \$7,779,772 0 \$0 0 \$0 375 \$122,266 205 \$115,30 FRANKLIN 15,340 \$8,476,141 0 \$0 0 1 \$6,231 47 \$24,423 138 \$57,77 \$68CONADE 2,378 \$1,625,252 0 \$0 0 \$0 0 \$0 1 \$14,405 26 \$21,55 \$GENTRY 1,130 \$1,286,945 0 \$0 0 \$0 1 \$1,417 11 \$3,12 \$GREENE 47,940 \$30,385,273 57 \$74,592 0 \$0 \$0 366 \$89,031 479 \$209,88 \$GRUNDY 1,965 \$1,525,917 0 \$0 0 \$0 0 \$0 366 \$89,031 479 \$209,88 \$GRUNDY 1,965 \$1,525,917 0 \$0 0 \$0 0 \$0 366 \$89,031 479 \$209,88 \$GRUNDY 1,965 \$1,525,917 0 \$0 0 \$0 0 \$0 70 \$18,470 42 \$28,89 HICKORY 1,709 \$881,202 1 \$746 0 \$0 0 \$0 77 \$948 5 \$6,252 1 \$13,33 HICKORY 1,709 \$881,202 1 \$746 0 \$0 0 \$0 77 \$948 5 \$6,252 1 \$13,33 HICKORY 1,709 \$881,202 1 \$746 0 \$0 0 \$0 77 \$948 5 \$6,252 1 \$15,30 HICKORY 1,709 \$881,202 1 \$746 0 \$0 0 \$0 77 \$948 5 \$6,252 1 \$15,30 HICKORY 1,709 \$881,202 1 \$746 0 \$0 0 \$0 77 \$948 5 \$6,252 1 \$15,30 HICKORY 1,709 \$881,202 1 \$746 0 \$0 0 \$0 77 \$948 5 \$6,252 1 \$15,30 HICKORY 1,709 \$881,202 1 \$746 0 \$0 0 \$0 77 \$948 5 \$6,252 1 \$15,30 HICKORY 1,709 \$881,202 1 \$746 0 \$0 0 \$0 77 \$948 5 \$6,252 1 \$15,30 HICKORY 1,709 \$881,202 1 \$746 0 \$0 0 \$0 77 \$948 5 \$6,252 1 \$15,30 HICKORY 1,709 \$881,202 1 \$746 0 \$0 0 \$0 77 \$948 5 \$6,252 1 \$15,30 HICKORY 1,709 \$881,202 1 \$746 0 \$0 0 \$0 77 \$948 5 \$6,25 \$15,266 1 \$1,260 \$10,24   |                | · · ·       | . , , ,       |            |             |            |            |               | *             |             | \$5,571     |
| CRAWFORD 5,631 \$3,241,505 0 \$0 0 \$0 66 \$26,187 90 \$59,14 DADE 1,473 \$848,278 0 \$0 0 \$0 18 \$2,850 11 \$11,290 DADE 1,473 \$848,278 0 \$0 0 \$0 0 \$0 18 \$2,850 11 \$11,291 45 \$36,00 DALLAS 3,482 \$2,004,259 5 \$6,068 0 \$0 0 49 \$16,291 45 \$36,290 DAVIESS 1,509 \$659,887 0 \$0 0 \$0 1 \$11,212 11 \$10,43 DEVALB 1,386 \$980,929 0 \$0 0 0 \$0 0 8 \$11,456 23 \$11,590 DENT 3,769 \$2,531,060 6 \$43,35 0 0 \$0 74 \$45,688 41 \$39,63 DOUGLAS 3,186 \$1,373,656 0 \$0 0 \$0 0 \$0 41 \$8,845 33 \$29,80 DUNKLIN 11,374 \$7,779,772 0 \$0 0 0 0 \$0 375 \$122,266 205 \$115,30 FRANKLIN 5,300 \$8,476,141 0 \$0 0 1 \$6,231 47 \$24,423 138 \$57,77 GASCONADE 2,378 \$1,625,252 0 \$0 0 \$0 30 31 \$14,205 26 \$21,55 GENTRY 1,130 \$1,286,945 0 \$0 0 \$0 30 1 \$1 \$417 11 \$3,12 GREENE 47,940 \$30,385,273 57 \$74,592 0 \$0 0 \$0 8 8 \$374 22 \$25,21 HARRISON 1,801 \$1,101,565 0 \$0 0 \$0 0 \$0 8 8 \$374 22 \$25,21 HARRISON 1,801 \$1,101,565 0 \$0 0 \$0 0 \$0 0 \$0 \$75 \$18,470 42 \$20,450 HENRY 4,644 \$2,851,266 1 \$3,555 0 \$0 0 \$0 27 \$5,716 14 \$13,33 HOUT 64,24 \$362,399 0 \$0 0 \$0 0 \$0 70 \$18,470 42 \$28,66 HENRY 1,103 \$1,266,441 0 \$0 \$0 0 \$0 0 \$0 70 \$18,470 42 \$28,66 HENRY 4,644 \$2,851,266 1 \$3,555 0 \$0 0 \$0 70 \$18,470 42 \$28,66 HOWARD 1,668 \$1,664,641 0 \$0 0 0 \$0 0 77 \$246 \$6 \$20,45 HOWARD 1,686 \$1,664,641 0 \$0 0 0 \$0 0 77 \$246 \$2 \$29,1007 \$25,261 67 \$45,87 HOWARD 1,35,598 \$87,551,643 183 \$197,251 6 \$6,940 524 \$29,1007 1,257 \$456,89  0 \$0 0 \$0 12 \$5,22,26  167 \$45,87 HOWARD 1,35,598 \$87,551,643 183 \$197,251 6 \$6,940 524 \$29,1007 1,257 \$456,89  0 \$0 0 \$0 11 \$3,370 6 \$3,38 \$43,599 \$42,599 \$10,014 \$10,015 \$1,014 \$1,015 \$1,014,014,015 \$1,014,015 \$1,014,015 \$1,014,015 \$1,014,015 \$1,014,015 \$1   |                | · · ·       |               |            |             |            |            |               |               |             | \$36,110    |
| DADE 1,473 \$848,278 0 \$0 0 0 18 \$2,850 11 \$11,29 DALLAS 3,482 \$2,004,259 5 \$6,068 0 \$0 49 \$16,291 45 \$36,19 DALLAS 1,509 \$659,887 0 \$0 0 0 50 11 \$128 11 \$11,29 DENT 1,366 \$980,929 0 \$0 0 50 0 8 \$1,456 23 \$11,59 DENT 3,769 \$2,531,060 6 \$4,325 0 50 74 \$45,688 41 \$39,63 DENT 3,769 \$2,531,060 6 \$4,325 0 50 74 \$45,688 41 \$39,63 DOUGLAS 3,186 \$1,373,656 0 \$0 0 50 41 \$8,845 35 \$29,80 DUNKLIN 11,374 \$7,779,772 0 \$0 0 \$0 0 \$0 375 \$122,266 205 \$115,30 ERNIKUN 15,340 \$8,476,141 0 \$0 1 \$6,231 47 \$24,423 138 \$57,77 GASCONADE 2,378 \$1,625,252 0 \$0 0 \$0 31 \$14,205 26 \$21,55 GENTRY 1,130 \$1,266,945 0 \$0 0 \$0 1 \$8 \$374 28 \$25,21 HARRISON 1,801 \$1,101,565 0 \$0 \$0 0 \$0 44 \$473 26 \$25,21 HARRISON 1,801 \$1,101,565 0 \$0 \$0 0 \$0 70 \$18,470 42 \$28,86 HICKORY 1,709 \$881,202 11 \$746 0 \$0 0 \$0 77 \$25,261 67 \$45,802 HOWELL 10,435 \$5,740,858 0 \$0 0 \$0 12 \$4,462 190 \$10,444 HOWELL 10,435 \$5,740,858 0 \$0 0 \$0 12 \$4,462 190 \$10,444 HRON 2,849 \$2,791,054 1 \$13,33 0 \$0 0 \$0 11 \$40,129 \$22,86 \$45,802 JEFFRSON 2,849 \$2,791,054 1 \$1,338 0 \$0 0 \$0 11 \$3,402 22 \$12,866 HOWAED 1,686 \$1,684,641 0 \$0 0 0 0 0 12 \$5,502 190 \$10,014 HRON 2,849 \$2,791,054 1 \$1,338 0 \$0 0 \$0 11 \$40,129 229 \$126,82 JEFFRSON 2,849 \$2,791,054 1 \$1,338 0 \$0 0 \$0 11 \$3,373 6 \$22,455 JACKSON 133,598 \$87,581,643 183 \$197,251 6 \$6,940 524 \$291,007 1,257 \$456,89 JACKSON 133,598 \$87,581,643 183 \$197,251 6 \$6,940 524 \$291,007 1,257 \$456,89 JACKSON 133,598 \$87,581,643 183 \$197,251 6 \$6,940 524 \$291,007 1,257 \$456,89 JACKEON 133,598 \$87,581,643 183 \$197,251 6 \$6,940 524 \$291,007 1,257 \$456,89 JACKEON 133,598 \$87,581,643 183 \$197,251 6 \$6,940 524 \$291,007 1,257 \$456,89 JACKEON 133,598 \$87,581,643 183 \$197,251 6 \$6,940 524 \$291,007 1,257 \$456,89 JACKEON 133,598 \$87,581,643 183 \$197,251 6 \$6,940 524 \$291,007 1,257 \$456,89 JACKEON 133,598 \$87,581,643 183 \$197,251 6 \$6,940 524 \$291,007 1,257 \$456,89 JACKEON 133,598 \$87,581,643 183 \$197,251 6 \$6,940 524 \$291,007 1,257 \$456,89 JACKEON 133,598 \$87,581,643 183 \$197,251 6 \$6,940 524 \$291,007 1,257 \$456,89 JACKEON 133,598 \$87,581,640 183 \$374,291   |                | · · · · · · |               | _          |             |            |            |               | . ,           |             | \$7,667     |
| DALLAS 3,482 \$2,004,259 \$ \$ \$6,068 0 \$ \$0 49 \$16,291 45 \$36,199 DAVIESS 1,509 \$659,887 0 \$0 0 0 \$0 1 \$128 11 \$10,43 DAVIESS 1,509 \$659,887 0 \$0 0 \$0 0 \$0 1 \$128 11 \$10,43 DEKALB 1,386 \$980,929 0 \$0 \$0 0 \$0 8 \$1,456 23 \$11,59 DENT 3,769 \$2,531,060 6 \$4,325 0 \$0 74 \$45,688 41 \$39,63 DOUGLAS 3,186 \$1,373,656 0 \$0 0 \$0 \$0 41 \$8,845 35 \$29,80 DUNKLIN 11,374 \$7,779,772 0 \$0 0 \$0 375 \$122,266 205 \$115,50 DERT 15,340 \$8,476,141 0 \$0 1 \$6,231 47 \$24,423 138 \$57,77 GASCONADE 2,378 \$1,625,252 0 \$0 0 \$0 0 \$0 31 \$14,205 26 \$21,55 GENTRY 1,130 \$1,286,945 0 \$0 0 \$0 1 \$6,231 47 \$24,423 138 \$57,77 GASCONADE 4,7940 \$30,385,273 57 \$74,592 0 \$0 366 \$89,031 479 \$20,968 GRUNDY 1,965 \$1,525,917 0 \$0 0 \$0 \$0 \$8 \$374 28 \$25,21 HARRISON 1,801 \$1,101,565 0 \$0 0 \$0 \$0 \$8 \$374 28 \$25,21 HARRISON 1,801 \$1,101,565 0 \$0 0 \$0 \$0 \$70 \$18,470 42 \$28,86 HICKORY 1,709 \$881,202 1 \$746 0 \$0 \$0 7 \$948 5 \$6,354 HICKORY 1,709 \$881,202 1 \$746 0 \$0 \$0 7 \$948 5 \$6,354 HOUT 642 \$362,399 0 \$0 0 \$0 \$0 77 \$948 5 \$6,354 HOWALD 1,666 \$1,564,641 0 \$0 \$0 0 \$0 77 \$948 5 \$6,354 HOWALD 1,666 \$1,564,641 0 \$0 \$0 0 \$0 77 \$948 5 \$6,354 HOWALD 1,666 \$1,664 0 \$0 \$0 0 \$0 77 \$948 5 \$6,354 HOWALD 1,666 \$1,664 1 0 \$0 \$0 0 \$0 12 \$5,822 6 \$1,55 HOWALD 1,666 \$1,664 1 0 \$0 \$0 0 \$0 12 \$5,822 6 \$1,55 HOWALD 1,666 \$1,664 1 0 \$0 \$0 0 \$0 12 \$5,822 6 \$1,55 HOWALD 1,666 \$1,664 1 0 \$0 \$0 0 \$0 12 \$5,822 6 \$1,55 HOWALD 1,666 \$1,664 1 0 \$0 \$0 0 \$0 12 \$5,822 6 \$1,55 HOWALD 1,666 \$1,664 1 0 \$0 \$0 0 \$0 12 \$5,822 6 \$1,55 HOWALD 1,666 \$1,664 1 0 \$0 \$0 0 \$0 12 \$5,822 6 \$1,55 HOWALD 1,666 \$1,664,641 0 \$0 \$0 0 \$0 12 \$5,822 6 \$1,55 HOWALD 1,666 \$1,664 1 0 \$0 \$0 0 \$0 12 \$5,822 6 \$1,55 HOWALD 1,666 \$1,664 1 0 \$0 \$0 0 \$0 12 \$5,822 6 \$1,55 HOWALD 1,666 \$1,664 1 0 \$0 \$0 0 \$0 12 \$5,822 6 \$1,55 HOWALD 1,666 \$1,664 1 0 \$0 \$0 0 \$0 12 \$5,822 6 \$1,55 HOWALD 1,666 \$1,664 1 0 \$0 \$0 0 \$0 12 \$5,822 6 \$1,55 HOWALD 1,666 \$1,664 1 0 \$0 \$0 0 \$0 12 \$1,87,725 275 \$94,32 HOLT 642 \$362,399 0 \$0 0 \$0 0 \$0 12 \$1,87,725 275 \$94,32 HOLT 642 \$362,399 0 \$0 0 0 \$0 0 \$0 11 \$1,37,725 275 \$94,62 HOWALD 1,666 \$1,664 \$1,664 \$1,664 \$1  |                | · · · · · · |               | _          |             |            |            |               | ' '           |             | \$59,140    |
| DAVIESS 1,509 \$659,887 0 \$0 \$0 \$0 \$0 \$1 \$128 11 \$10,43 DEKALB 1,366 \$980,929 0 \$0 \$0 0 \$0 8 \$1,456 23 \$11,59 DENT 3,769 \$2,531,060 6 \$4,325 0 \$0 \$0 74 \$45,688 41 \$39,63 DOUGLAS 3,166 \$1,373,656 0 \$0 \$0 \$0 \$0 41 \$8,845 35 \$29,80 DUNKLIN 11,374 \$7,779,772 0 \$0 \$0 0 \$0 41 \$8,845 35 \$29,80 DUNKLIN 11,374 \$7,779,772 0 \$0 \$0 1 \$6,231 47 \$24,423 138 \$57,77 \$6,66 0 \$0 1 \$6,231 47 \$24,423 138 \$57,77 \$6,65 0 \$0 \$0 \$0 \$0 \$1 \$1,374 \$2,423 138 \$57,77 \$6,65 0 \$0 \$0 \$0 \$0 \$0 \$1 \$1,477 \$11,30 \$1,265,252 0 \$0 \$0 \$0 \$0 \$0 \$1 \$1,477 \$11 \$3,12 \$6,845 \$0 \$1,266,945 \$0 \$0 \$0 \$0 \$0 \$1 \$1,477 \$11 \$3,12 \$6,845 \$0 \$1,266,945 \$0 \$0 \$0 \$0 \$0 \$0 \$0 \$0 \$0 \$0 \$0 \$0 \$0   |                | · · · · · · |               | _          | , -         |            |            | _             | + ,           |             |             |
| DEKALB         1,386         \$980,929         0         \$0         \$0         \$0         \$1,456         23         \$11,59           DENT         3,769         \$2,531,060         6         \$4,325         0         \$0         74         \$45,688         41         \$39,63           DUNKLIN         11,374         \$7,779,772         0         \$0         0         \$0         41         \$8,845         35         \$29,80           DUNKLIN         11,374         \$7,779,772         0         \$0         0         \$0         375         \$122,266         205         \$115,30           FRANKLIN         15,340         \$8,476,141         0         \$0         1         \$6,231         47         \$24,423         138         \$57,777           GASCONADE         2,378         \$1,625,252         0         \$0         0         \$0         31         \$14,205         26         \$21,55           GRENTRY         1,130         \$1,286,945         0         \$0         \$0         \$1         \$147         \$1         \$11         \$21,52           GREENE         47,940         \$30,355         57         \$74,592         0         \$0         \$6         \$89,031   |                |             |               |            | . ,         |            |            |               | ' '           |             |             |
| DENT 3,769 \$2,531,060 6 \$4,325 0 \$0 74 \$45,688 41 \$39,63 DOUGLAS 3,186 \$1,373,656 0 \$0 \$0 0 \$0 41 \$8,845 35 \$29,80 DUNKLIN 11,374 \$7,779,772 0 \$0 \$0 0 \$0 375 \$122,266 205 \$115,30 FRANKLIN 15,340 \$8,476,141 0 \$0 1 \$6,231 47 \$24,423 138 \$57,77 GASCONADE 2,378 \$1,625,252 0 \$0 \$0 0 \$0 31 \$14,205 26 \$21,55 GENTRY 1,130 \$1,286,945 0 \$0 0 \$0 1 \$14,77 11 \$3,12 GREENE 47,940 \$30,385,273 57 \$74,592 0 \$0 \$0 366 \$89,031 479 \$20,88 GRUNDY 1,965 \$1,525,917 0 \$0 0 \$0 8 \$374 28 \$25,21 HARRISON 1,801 \$1,101,565 0 \$0 \$0 \$0 \$0 \$0 \$0 \$4 \$473 26 \$20,45 HENRY 4,644 \$2,851,266 1 \$3,555 0 \$0 \$0 70 \$18,470 42 \$28,86 HICKORY 1,709 \$881,202 1 \$746 0 \$0 \$0 \$0 \$7 \$948 5 \$6,35 HOWARD 1,868 \$1,664,641 0 \$0 \$0 \$0 \$0 \$0 \$7 \$948 5 \$6,35 HOWARD 1,868 \$1,664,641 0 \$0 \$0 \$0 \$0 \$0 \$7 \$948 5 \$86,35 HOWARD 1,868 \$1,664,641 0 \$0 \$0 \$0 \$0 \$0 \$7 \$948 5 \$86,35 HOWARD 1,35,98 \$87,581,643 183 \$197,251 6 \$6,940 524 \$291,007 1,257 \$456,89 JASPER 24,935 \$13,218,364 0 \$0 \$0 \$0 \$0 \$11 \$3,730 6 \$3,89 JASPER 24,935 \$13,218,364 0 \$0 \$0 \$0 \$0 \$11 \$3,730 6 \$3,89 JASPER 24,935 \$13,218,364 0 \$0 \$0 \$0 \$0 \$11 \$3,730 6 \$3,89 JASPER 24,935 \$13,218,364 0 \$0 \$0 \$0 \$0 \$11 \$3,730 6 \$3,89 JASPER 24,935 \$13,218,364 0 \$0 \$0 \$0 \$0 \$11 \$3,730 6 \$3,89 JASPER 24,935 \$13,218,364 0 \$0 \$0 \$0 \$0 \$11 \$3,730 6 \$3,89 JASPER 24,935 \$13,218,364 0 \$0 \$0 \$0 \$0 \$11 \$3,730 6 \$3,89 JASPER 24,935 \$13,218,364 0 \$0 \$0 \$0 \$0 \$11 \$3,730 6 \$3,89 JASPER 24,935 \$13,218,364 0 \$0 \$0 \$0 \$0 \$11 \$3,730 6 \$3,89 JASPER 24,935 \$13,218,364 0 \$0 \$0 \$0 \$0 \$11 \$3,730 6 \$3,89 JASPER 24,935 \$13,218,364 0 \$0 \$0 \$0 \$0 \$11 \$3,730 6 \$3,89 JASPER 24,935 \$13,218,364 0 \$0 \$0 \$0 \$0 \$0 \$11 \$3,730 6 \$3,89 JASPER 24,935 \$13,218,364 0 \$0 \$0 \$0 \$0 \$0 \$11 \$3,730 6 \$3,89 JASPER 24,935 \$13,218,364 0 \$0 \$0 \$0 \$0 \$0 \$11 \$3,730 6 \$3,89 JASPER 24,935 \$13,218,364 0 \$0 \$0 \$0 \$0 \$0 \$11 \$3,730 6 \$3,89 JASPER 24,935 \$13,218,364 0 \$0 \$0 \$0 \$0 \$0 \$11 \$3,730 6 \$3,89 JASPER 24,935 \$13,218,364 0 \$0 \$0 \$0 \$0 \$0 \$11 \$3,730 6 \$3,89 JASPER 24,935 \$13,218,364 0 \$0 \$0 \$0 \$0 \$11 \$3,730 6 \$3,89 JASPER 24,935 \$13,218,364 0 \$0 \$0 \$0 \$0 \$11 \$3,730 6 \$3,89 JA                                    |                |             | <u> </u>      |            |             |            |            | ·             | •             |             |             |
| DOUGLAS         3,186         \$1,373,656         0         \$0         0         \$0         41         \$8,845         35         \$29,80           DUNKLIN         11,374         \$7,779,772         0         \$0         0         \$0         375         \$122,266         205         \$115,30           GASCONADE         15,340         \$8,476,141         0         \$0         1         \$6,231         47         \$24,423         138         \$57,77           GASCONADE         2,378         \$1,625,252         0         \$0         0         \$0         31         \$14,205         26         \$21,55           GENTRY         1,130         \$1,286,945         0         \$0         0         \$0         366         \$89,031         479         \$209,68           GRUNDY         1,965         \$1,525,917         0         \$0         0         \$0         8         \$374         28         \$252,21           HERNY         1,801         \$1,101,565         0         \$0         \$0         \$0         \$4         \$473         26         \$20,45           HENRY         4,644         \$2,851,266         1         \$3,555         0         \$0         70         \$18,4  |                | · · ·       |               |            |             | _          |            |               | . ,           |             |             |
| DUNKLIN         11,374         \$7,779,772         0         \$0         0         \$0         375         \$122,266         205         \$115,30           FRANKLIN         15,340         \$8,476,141         0         \$0         1         \$6,231         47         \$24,423         138         \$57,777           GASCONADE         2,378         \$1,625,252         0         \$0         0         \$0         31         \$14,205         26         \$21,55           GENTRY         1,130         \$1,286,945         0         \$0         \$0         1         \$147         11         \$3,225           GRENENE         47,940         \$30,385,273         57         \$74,592         0         \$0         366         \$89,031         479         \$209,68           GRUNDY         1,965         \$1,525,917         0         \$0         0         \$0         8         \$374         28         \$25,21           HARRISON         1,801         \$1,101,665         0         \$0         0         \$0         4         \$473         26         \$20,45           HENRY         4,644         \$2,851,266         1         \$3,555         0         \$0         70         \$18,470   |                |             | - : : : - :   | _          |             |            |            |               |               |             |             |
| FRANKLIN 15,340 \$8,476,141 0 \$0 \$0 1 \$6,231 47 \$24,423 138 \$57,777 GASCONADE 2,378 \$1,625,252 0 \$0 \$0 0 \$0 \$0 31 \$14,205 26 \$21,55 GENTRY 1,130 \$1,286,945 0 \$0 0 \$0 1 \$1477 11 \$3,12 GREENE 47,940 \$30,385,273 57 \$74,592 0 \$0 366 \$89,031 479 \$209,68 GRUNDY 1,965 \$1,525,917 0 \$0 \$0 0 \$0 4 \$374 28 \$25,21 HARRISON 1,801 \$1,101,565 0 \$0 \$0 0 \$0 4 \$473 26 \$22,45 HARRISON 1,801 \$1,101,565 0 \$0 \$0 0 \$0 4 \$473 26 \$22,45 HENRY 4,644 \$2,851,266 1 \$3,555 0 \$0 70 \$18,470 42 \$28,86 HICKORY 1,709 \$881,202 1 \$746 0 \$0 27 \$5,716 14 \$13,33 HOLT 642 \$362,399 0 \$0 0 \$0 0 \$0 77 \$948 5 \$6,355 HOWARD 1,686 \$1,664,641 0 \$0 \$0 0 \$0 77 \$948 5 \$6,355 HOWARD 1,0435 \$5,740,858 0 \$0 \$0 0 \$0 164 \$42,362 190 \$10,14 RON 2,849 \$2,791,054 1 \$1,338 0 \$0 \$0 77 \$25,261 67 \$45,87 JACKSON 133,598 \$87,561,643 183 \$197,251 6 \$6,940 524 \$291,007 1,257 \$456,89 JASPER 24,935 \$13,218,364 0 \$0 \$0 \$0 \$0 \$11 \$37,725 275 \$943,22 JCHNSON 6,251 \$4,465,599 0 \$0 \$0 \$0 \$0 \$11 \$37,30 6 \$3,89 LACLEDE 8,463 \$4,372,879 5 \$14,291 0 \$0 \$0 \$0 \$7 \$93,000 62 \$29,772 \$5,466 \$3,80,400 0 \$0 \$0 \$11 \$3,730 6 \$3,89 LACLEDE 8,464 \$3,760,131 0 \$0 \$0 0 \$0 \$1 1 \$3,730 6 \$3,89 LACLEDE 8,464 \$3,760,131 0 \$0 0 \$0 0 \$0 11 \$3,44,66 18 \$7,60  |                | · · ·       |               |            | ·           |            |            |               | . ,           |             | + -,        |
| GASCONADE         2,378         \$1,625,252         0         \$0         0         \$0         31         \$11,205         26         \$21,55           GENTRY         1,130         \$1,286,945         0         \$0         0         \$0         1         \$147         11         \$3,12           GREENE         47,940         \$30,385,273         57         \$74,592         0         \$0         366         \$89,031         479         \$209,68           GRUNDY         1,965         \$1,525,917         0         \$0         0         \$0         8         \$374         28         \$25,21           HARRISON         1,801         \$1,101,565         0         \$0         0         \$0         4         \$473         26         \$20,45           HENRY         4,644         \$2,851,266         1         \$3,555         0         \$0         70         \$18,470         42         \$28,86           HICKORY         1,709         \$881,202         1         \$746         0         \$0         27         \$5,716         14         \$13,33           HOUT         642         \$362,399         0         \$0         0         \$0         12         \$5,822 <td< td=""><td>_</td><td></td><td></td><td>_</td><td></td><td></td><td></td><td></td><td></td><td></td><td></td></td<>  | _              |             |               | _          |             |            |            |               |               |             |             |
| GENTRY 1,130 \$1,286,945 0 \$0 \$0 0 \$0 1 \$147 11 \$3,12 GREENE 47,940 \$30,385,273 57 \$74,592 0 \$0 366 \$89,031 479 \$209,68 GRUNDY 1,965 \$1,525,917 0 \$0 0 \$0 8 \$374 28 \$25,21 AWRENCE 8,116 \$3,760,131 0 \$0 \$0 \$0 \$0 \$0 \$0 \$0 \$0 \$0 \$0 \$0 \$0 \$  |                | ,           | . , ,         | -          |             | -          |            |               | . ,           |             |             |
| GREENE         47,940         \$30,385,273         57         \$74,592         0         \$0         366         \$89,031         479         \$209,68           GRUNDY         1,965         \$1,525,917         0         \$0         0         \$0         8         \$374         28         \$25,21           HARRISON         1,801         \$1,101,565         0         \$0         0         \$0         4         \$473         26         \$20,45           HENRY         4,644         \$2,851,266         1         \$3,555         0         \$0         70         \$18,470         42         \$28,86           HICKORY         1,709         \$881,202         1         \$746         0         \$0         27         \$5,716         14         \$13,33           HOLT         642         \$362,399         0         \$0         0         \$0         7         \$948         5         \$6,35           HOWARD         1,686         \$1,664,641         0         \$0         0         \$0         12         \$5,822         6         \$1,58           HOWELL         10,435         \$5,740,858         0         \$0         0         \$0         164         \$42,362         190   |                |             |               |            |             |            |            | 31            |               |             |             |
| GRUNDY         1,965         \$1,525,917         0         \$0         0         \$0         8         \$374         28         \$25,21           HARRISON         1,801         \$1,101,565         0         \$0         0         \$0         4         \$473         26         \$20,45           HENRY         4,644         \$2,851,266         1         \$3,555         0         \$0         70         \$18,470         42         \$28,86           HICKORY         1,709         \$881,202         1         \$746         0         \$0         27         \$5,716         14         \$13,33           HOLT         642         \$362,399         0         \$0         0         \$0         7         \$948         5         \$6,35           HOWARD         1,686         \$1,664,641         0         \$0         0         \$0         12         \$5,822         6         \$1,58           HOWELL         10,435         \$5,740,858         0         \$0         0         \$0         164         \$42,362         190         \$100,14           IRON         2,849         \$2,791,054         1         \$1,338         0         \$0         77         \$25,261         67   |                |             |               | _          |             |            |            | 366           | •             |             |             |
| HARRISON 1,801 \$1,101,565 0 \$0 \$0 0 \$0 4 \$473 26 \$20,45   HENRY 4,644 \$2,851,266 1 \$3,555 0 \$0 70 \$18,470 42 \$28,86   HICKORY 1,709 \$881,202 1 \$746 0 \$0 \$0 27 \$5,716 14 \$13,33   HOLT 642 \$362,399 0 \$0 \$0 0 \$0 7 \$948 5 \$6,35   HOWARD 1,686 \$1,664,641 0 \$0 \$0 0 \$0 12 \$5,822 6 \$1,58   HOWELL 10,435 \$5,740,858 0 \$0 0 \$0 164 \$42,362 190 \$100,14   IRON 2,849 \$2,791,054 1 \$1,338 0 \$0 77 \$25,261 67 \$45,87   JACKSON 133,598 \$87,581,643 183 \$197,251 6 \$6,940 524 \$291,007 1,257 \$456,89   JASPER 24,935 \$13,218,364 0 \$0 0 \$0 113 \$40,129 229 \$126,82   JOHNSON 6,251 \$4,465,599 0 \$0 \$0 0 \$0 11 \$6,231 119 \$73,725 275 \$94,32   KNOX 642 \$395,599 0 \$0 \$0 0 \$0 11 \$3,730 6 \$33,89   LACLEDE 8,463 \$4,372,879 5 \$14,291 0 \$0 \$0 76 \$32,377 83 \$62,99   LAFAYETTE 5,464 \$6,211,789 1 \$342 0 \$0 \$0 \$1 \$1 \$4,468 18 \$7,60   LEWIS 1,423 \$814,000 0 \$0 0 \$0 21 \$4,468 18 \$7,60   |                |             |               |            |             |            |            |               | ' '           |             |             |
| HENRY 4,644 \$2,851,266 1 \$3,555 0 \$0 \$0 70 \$18,470 42 \$28,861 HICKORY 1,709 \$881,202 1 \$746 0 \$0 \$0 27 \$5,716 14 \$13,33 HOLT 642 \$362,399 0 \$0 \$0 0 \$0 7 \$948 5 \$6,35 HOWARD 1,686 \$1,664,641 0 \$0 \$0 0 \$0 12 \$5,822 6 \$1,58 HOWARD 1,0435 \$5,740,858 0 \$0 \$0 0 \$0 164 \$42,362 190 \$100,14 HIRON 2,849 \$2,791,054 1 \$1,338 0 \$0 \$0 77 \$25,261 67 \$45,87 JACKSON 133,598 \$87,581,643 183 \$197,251 6 \$6,940 524 \$291,007 1,257 \$456,89 JASPER 24,935 \$13,218,364 0 \$0 \$0 0 \$0 113 \$40,129 229 \$126,82 JEFFERSON 29,714 \$18,038,569 17 \$20,050 1 \$6,231 119 \$73,725 275 \$94,32 JOHNSON 6,251 \$4,465,599 0 \$0 \$0 0 \$0 11 \$3,730 6 \$3,89 LACLEDE 8,463 \$4,372,879 5 \$14,291 0 \$0 \$0 \$0 76 \$32,377 83 \$62,99 LAFAYETTE 5,464 \$6,211,789 1 \$342 0 \$0 \$0 \$0 21 \$4,468 18 \$7,60  |                |             |               |            |             |            |            |               |               |             |             |
| HICKORY 1,709 \$881,202 1 \$746 0 \$0 27 \$5,716 14 \$13,33<br>HOLT 642 \$362,399 0 \$0 \$0 0 \$0 7 \$948 5 \$6,35<br>HOWARD 1,686 \$1,664,641 0 \$0 0 \$0 12 \$5,822 6 \$1,58<br>HOWELL 10,435 \$5,740,858 0 \$0 0 \$0 164 \$42,362 190 \$100,14<br>IRON 2,849 \$2,791,054 1 \$1,338 0 \$0 77 \$25,261 67 \$45,87<br>JACKSON 133,598 \$87,581,643 183 \$197,251 6 \$6,940 524 \$291,007 1,257 \$456,89<br>JASPER 24,935 \$13,218,364 0 \$0 0 \$0 113 \$40,129 229 \$126,82<br>JEFFERSON 29,714 \$18,038,569 17 \$20,050 1 \$6,231 119 \$73,725 275 \$94,32<br>JOHNSON 6,251 \$4,465,599 0 \$0 \$0 0 \$0 11 \$3,730 6 \$3,89<br>LACLEDE 8,463 \$4,372,879 5 \$14,291 0 \$0 \$0 76 \$32,377 83 \$62,99<br>LAFAYETTE 5,464 \$6,211,789 1 \$342 0 \$0 \$0 81 \$26,500 65 \$42,444<br>LEWIS 1,423 \$814,000 0 \$0 0 \$0 21 \$4,468 18 \$7,60  |                |             |               |            |             |            |            |               |               |             |             |
| HOLT 642 \$362,399 0 \$0 \$0 0 \$0 7 \$948 5 \$6,35 HOWARD 1,686 \$1,664,641 0 \$0 \$0 0 \$0 12 \$5,822 6 \$1,58 HOWARD 10,435 \$5,740,858 0 \$0 \$0 0 \$0 164 \$42,362 190 \$100,14 HRON 2,849 \$2,791,054 1 \$1,338 0 \$0 \$0 77 \$25,261 67 \$45,87 HOWELD 133,598 \$87,581,643 183 \$197,251 6 \$6,940 524 \$291,007 1,257 \$456,89 HOWELD 133,598 \$87,581,643 183 \$197,251 6 \$6,940 524 \$291,007 1,257 \$456,89 HOWELD 133,598 \$13,218,364 0 \$0 \$0 \$0 113 \$40,129 229 \$126,82 HOWELD 134 \$18,038,569 17 \$20,050 1 \$6,231 119 \$73,725 275 \$94,32 HOWARD 14,465,599 0 \$0 \$0 \$0 \$0 11 \$3,730 6 \$3,89 HOWARD 14,465,599 10 \$0 \$0 \$0 \$0 \$0 \$0 \$0 \$0 \$0 \$0 \$0 \$0 \$0  |                |             |               | 1          |             |            |            |               |               |             |             |
| HOWARD 1,686 \$1,664,641 0 \$0 0 \$0 12 \$5,822 6 \$1,58<br>HOWELL 10,435 \$5,740,858 0 \$0 0 \$0 164 \$42,362 190 \$100,14<br>IRON 2,849 \$2,791,054 1 \$1,338 0 \$0 77 \$25,261 67 \$45,87<br>JACKSON 133,598 \$87,581,643 183 \$197,251 6 \$6,940 524 \$291,007 1,257 \$456,89<br>JASPER 24,935 \$13,218,364 0 \$0 0 \$0 113 \$40,129 229 \$126,82<br>JEFFERSON 29,714 \$18,038,569 17 \$20,050 1 \$6,231 119 \$73,725 275 \$94,32<br>JOHNSON 6,251 \$4,465,599 0 \$0 0 \$0 36 \$9,998 42 \$18,18<br>KNOX 642 \$395,599 0 \$0 0 \$0 11 \$3,730 6 \$3,89<br>LACLEDE 8,463 \$4,372,879 5 \$14,291 0 \$0 76 \$32,377 83 \$62,99<br>LAFAYETTE 5,464 \$6,211,789 1 \$342 0 \$0 \$0 37 \$9,300 62 \$29,72<br>LAWRENCE 8,116 \$3,760,131 0 \$0 0 \$0 0 \$0 21 \$4,468 18 \$7,60   |                |             |               | 0          |             |            |            |               |               |             |             |
| HOWELL 10,435 \$5,740,858 0 \$0 \$0 0 \$0 164 \$42,362 190 \$100,14   IRON 2,849 \$2,791,054 1 \$1,338 0 \$0 \$0 77 \$25,261 67 \$45,87   JACKSON 133,598 \$87,581,643 183 \$197,251 6 \$6,940 524 \$291,007 1,257 \$456,89   JASPER 24,935 \$13,218,364 0 \$0 \$0 \$0 113 \$40,129 229 \$126,82   JEFFERSON 29,714 \$18,038,569 17 \$20,050 1 \$6,231 119 \$73,725 275 \$94,32   JOHNSON 6,251 \$4,465,599 0 \$0 0 \$0 36 \$9,998 42 \$18,18   KNOX 642 \$395,599 0 \$0 0 \$0 11 \$3,730 6 \$33,89   LACLEDE 8,463 \$4,372,879 5 \$14,291 0 \$0 \$0 76 \$32,377 83 \$62,99   LAFAYETTE 5,464 \$6,211,789 1 \$342 0 \$0 \$0 37 \$9,300 62 \$29,72   LAWRENCE 8,116 \$3,760,131 0 \$0 0 \$0 0 \$0 21 \$4,468 18 \$7,60   |                |             |               |            |             |            |            |               | •             |             |             |
| IRON         2,849         \$2,791,054         1         \$1,338         0         \$0         77         \$25,261         67         \$45,87           JACKSON         133,598         \$87,581,643         183         \$197,251         6         \$6,940         524         \$291,007         1,257         \$456,89           JASPER         24,935         \$13,218,364         0         \$0         0         \$0         113         \$40,129         229         \$126,82           JEFFERSON         29,714         \$18,038,569         17         \$20,050         1         \$6,231         119         \$73,725         275         \$94,32           JOHNSON         6,251         \$4,465,599         0         \$0         0         \$0         36         \$9,998         42         \$18,18           KNOX         642         \$395,599         0         \$0         0         \$0         11         \$3,730         6         \$3,89           LACLEDE         8,463         \$4,372,879         5         \$14,291         0         \$0         76         \$32,377         83         \$62,99           LAFAYETTE         5,464         \$6,211,789         1         \$342         0         \$0  |                |             |               |            |             |            |            |               | . ,           |             |             |
| JACKSON         133,598         \$87,581,643         183         \$197,251         6         \$6,940         524         \$291,007         1,257         \$456,89           JASPER         24,935         \$13,218,364         0         \$0         0         \$0         113         \$40,129         229         \$126,82           JEFFERSON         29,714         \$18,038,569         17         \$20,050         1         \$6,231         119         \$73,725         275         \$94,32           JOHNSON         6,251         \$4,465,599         0         \$0         0         \$0         36         \$9,998         42         \$18,18           KNOX         642         \$395,599         0         \$0         0         \$0         11         \$3,730         6         \$3,89           LACLEDE         8,463         \$4,372,879         5         \$14,291         0         \$0         76         \$32,377         83         \$62,99           LAFAYETTE         5,464         \$6,211,789         1         \$342         0         \$0         37         \$9,300         62         \$29,72           LAWRENCE         8,116         \$3,760,131         0         \$0         0         \$0   |                |             |               | 1          |             |            |            |               |               |             |             |
| JASPER         24,935         \$13,218,364         0         \$0         0         \$0         113         \$40,129         229         \$126,82           JEFFERSON         29,714         \$18,038,569         17         \$20,050         1         \$6,231         119         \$73,725         275         \$94,32           JOHNSON         6,251         \$4,465,599         0         \$0         0         \$0         36         \$9,998         42         \$18,18           KNOX         642         \$395,599         0         \$0         0         \$0         11         \$3,730         6         \$3,89           LACLEDE         8,463         \$4,372,879         5         \$14,291         0         \$0         76         \$32,377         83         \$62,99           LAFAYETTE         5,464         \$6,211,789         1         \$342         0         \$0         37         \$9,300         62         \$29,72           LAWRENCE         8,116         \$3,760,131         0         \$0         0         \$0         81         \$26,500         65         \$42,44           LEWIS         1,423         \$814,000         0         \$0         0         \$0         21         \$  |                |             |               | 193        |             |            |            |               |               |             |             |
| JEFFERSON         29,714         \$18,038,569         17         \$20,050         1         \$6,231         119         \$73,725         275         \$94,32           JOHNSON         6,251         \$4,465,599         0         \$0         0         \$0         36         \$9,998         42         \$18,18           KNOX         642         \$395,599         0         \$0         0         \$0         11         \$3,730         6         \$3,89           LACLEDE         8,463         \$4,372,879         5         \$14,291         0         \$0         76         \$32,377         83         \$62,99           LAFAYETTE         5,464         \$6,211,789         1         \$342         0         \$0         37         \$9,300         62         \$29,72           LAWRENCE         8,116         \$3,760,131         0         \$0         0         \$0         81         \$26,500         65         \$42,44           LEWIS         1,423         \$814,000         0         \$0         0         \$0         21         \$4,468         18         \$7,60  |                |             |               |            |             |            |            |               |               |             |             |
| JOHNSON         6,251         \$4,465,599         0         \$0         0         \$0         36         \$9,998         42         \$18,18           KNOX         642         \$395,599         0         \$0         0         \$0         11         \$3,730         6         \$3,89           LACLEDE         8,463         \$4,372,879         5         \$14,291         0         \$0         76         \$32,377         83         \$62,99           LAFAYETTE         5,464         \$6,211,789         1         \$342         0         \$0         37         \$9,300         62         \$29,72           LAWRENCE         8,116         \$3,760,131         0         \$0         0         \$0         81         \$26,500         65         \$42,44           LEWIS         1,423         \$814,000         0         \$0         0         \$0         21         \$4,468         18         \$7,60   |                | · · ·       |               | _          |             |            |            |               |               |             |             |
| KNOX         642         \$395,599         0         \$0         0         \$0         11         \$3,730         6         \$3,89           LACLEDE         8,463         \$4,372,879         5         \$14,291         0         \$0         76         \$32,377         83         \$62,99           LAFAYETTE         5,464         \$6,211,789         1         \$342         0         \$0         37         \$9,300         62         \$29,72           LAWRENCE         8,116         \$3,760,131         0         \$0         0         \$0         81         \$26,500         65         \$42,44           LEWIS         1,423         \$814,000         0         \$0         0         \$0         21         \$4,468         18         \$7,60   |                |             |               |            | . ,         |            |            |               |               |             |             |
| LACLEDE     8,463     \$4,372,879     5     \$14,291     0     \$0     76     \$32,377     83     \$62,99       LAFAYETTE     5,464     \$6,211,789     1     \$342     0     \$0     37     \$9,300     62     \$29,72       LAWRENCE     8,116     \$3,760,131     0     \$0     0     \$0     81     \$26,500     65     \$42,44       LEWIS     1,423     \$814,000     0     \$0     0     \$0     21     \$4,468     18     \$7,60  |                |             |               | _          |             |            |            |               |               |             |             |
| LAFAYETTE     5,464     \$6,211,789     1     \$342     0     \$0     37     \$9,300     62     \$29,72       LAWRENCE     8,116     \$3,760,131     0     \$0     0     \$0     81     \$26,500     65     \$42,44       LEWIS     1,423     \$814,000     0     \$0     0     \$0     21     \$4,468     18     \$7,60  |                |             |               |            |             |            |            |               |               |             | • ' '       |
| LAWRENCE     8,116     \$3,760,131     0     \$0     0     \$0     81     \$26,500     65     \$42,44       LEWIS     1,423     \$814,000     0     \$0     0     \$0     21     \$4,468     18     \$7,60  |                |             |               |            |             |            |            |               |               |             |             |
| LEWIS 1,423 \$814,000 0 \$0 0 \$0 21 \$4,468 18 \$7,60  |                |             |               |            |             |            |            |               |               |             |             |
|   |                |             |               |            | -           |            |            |               |               |             |             |
| EDNETINE I VIDAVI SATZZIVAL III. SIII. III. KUI — ZII. ZZI — ZZ   | LINCOLN        | 9,069       | \$5,187,925   |            |             |            | \$0<br>\$0 |               |               | 105         |             |

|                      |                 |                            | ADULT DAY  | ADULT DAY        | AIDS       | AIDS       | ACED/DISABLED | AGED/DISABLED        | AMDI II ANCE | AMBULANCE            |
|----------------------|-----------------|----------------------------|------------|------------------|------------|------------|---------------|----------------------|--------------|----------------------|
|                      | TOTAL           | TOTAL                      | HEALTH     | HEALTH           | WAIVER     | WAIVER     | WAIVER        | WAIVER               | SERVICES     | SERVICES             |
|                      | RECIPIENTS      | PAYMENTS                   | RECIPIENTS | PAYMENTS         | RECIPIENTS | PAYMENTS   | RECIPIENTS    | PAYMENTS             | RECIPIENTS   | PAYMENTS             |
| LINN                 | 2,267           | \$1,453,393                | 0          | \$0              | 0          | \$0        | 4             | \$1,312              | 16           | \$13,070             |
| LIVINGSTON           | 2,350           | \$1,729,460                | 13         | \$13,106         | 0          |            | 6             | \$1,877              | 18           | . ,                  |
| MCDONALD             | 5,422           | \$1,826,554                | 0          | \$0              | 0          | \$0        | 33            | \$18,707             | 37           | \$32,373             |
| MACON                | 2,631           | \$1,682,814                | 0          | \$0              | 0          | \$0        | 33            | \$14,301             | 14           | \$17,975             |
| MADISON              | 3,286           | \$3,204,794                | 0          | \$0              | 0          | \$0        | 89            | \$31,489             | 35           | \$13,343             |
| MARIES               | 1,317           | \$892,165                  | 1          | \$89             | 0          | \$0        | 18            | \$7,512              | 24           | \$15,107             |
| MARION               | 6,361           | \$5,351,941                | 1          | \$1,878          | 0          | \$0        | 99            | \$31,836             | 67           | \$24,335             |
| MERCER               | 554             | \$448,328                  | 0          | \$0              | 0          |            | 1             | \$469                | 11           | \$6,009              |
| MILLER               | 5,242           | \$3,031,660                | 0          | \$0              | 0          | \$0        | 56            | \$16,622             | 45           | \$19,607             |
| MISSISSIPPI          | 4,070           | \$2,351,285                | 1          | \$1,081          | 0          |            | 193           | \$84,875             | 51           | \$28,850             |
| MONITEAU             | 2,277           | \$1,270,358                | 0          | \$0              | 0          | \$0        | 17            | \$8,643              | 14           | \$8,710              |
| MONROE               | 1,541           | \$910,384                  | 0          | \$0              | 0          | \$0        | 22            | \$9,032              | 13           | \$6,910              |
| MONTGOMERY<br>MORGAN | 2,308           | \$1,495,366                | 0          | \$0<br>\$0       | 0          | \$0<br>\$0 | 17<br>49      | \$4,067              | 28<br>54     | \$12,930             |
| NEW MADRID           | 4,393<br>5,158  | \$2,552,862<br>\$3,303,913 | 3          | \$2,064          | 0          | \$0        | 193           | \$21,017<br>\$94,625 | 90           | \$43,067<br>\$48,379 |
| NEWTON               | 10,754          | \$5,303,913                | 0          | \$2,004          | 0          |            | 193           | \$14,642             | 99           | \$51,332             |
| NODAWAY              | 2,119           | \$1,341,987                | 0          | \$0              | 0          | \$0        | 7             | \$1,894              | 24           | \$16,741             |
| OREGON               | 3,104           | \$2,123,522                | 0          | \$0              | 0          | \$0        | 79            | \$22.353             | 54           | \$53,589             |
| OSAGE                | 1,276           | \$919.113                  | 2          | \$2,321          | 0          |            |               | \$4,711              | 11           | \$7,335              |
| OZARK                | 2,296           | \$1,162,978                | 0          | \$0              | 0          | \$0        | 24            | \$3,700              | 34           | \$27,329             |
| PEMISCOT             | 6,653           | \$3,991,422                | 0          | \$0              | 0          | \$0        | 322           | \$120,590            | 99           | \$47.438             |
| PERRY                | 2,999           | \$2.389.584                | 0          |                  | 0          | \$0        | 58            | \$25,532             | 32           | \$16,063             |
| PETTIS               | 9,881           | \$6,880,948                | 0          | \$0              | 0          | \$0        | 87            | \$33,039             | 99           | \$32,132             |
| PHELPS               | 8,335           | \$5,568,001                | 1          | \$561            | 0          |            | 86            | \$29,125             | 47           | \$34,298             |
| PIKE                 | 3,238           | \$2,287,801                | 0          | \$0              | 0          | \$0        | 45            | \$20,853             | 13           | \$16,564             |
| PLATTE               | 7,786           | \$4,558,153                | 0          | \$0              | 0          | \$0        | 11            | \$8,111              | 57           | \$29,164             |
| POLK                 | 6,645           | \$5,093,225                | 8          | \$12,851         | 0          | \$0        | 61            | \$13,455             | 34           | \$23,295             |
| PULASKI              | 6,640           | \$3,735,832                | 0          | \$0              | 0          | \$0        | 60            | \$25,838             | 53           | \$38,113             |
| PUTMAN               | 825             | \$442,962                  | 0          | \$0              | 0          | \$0        | 9             | \$2,866              | 5            | \$6,565              |
| RALLS                | 1,342           | \$1,037,438                | 3          | \$5,155          | 0          | \$0        | 19            | \$7,707              | 8            | \$4,577              |
| RANDOLPH             | 5,605           | \$3,960,720                | 0          | \$0              | 0          | \$0        | 88            | \$26,192             | 45           | \$15,443             |
| RAY                  | 3,484           | \$2,359,707                | 0          | \$0              | 0          | \$0        | 24            | \$6,331              | 36           | \$12,457             |
| REYNOLDS             | 1,584           | \$1,261,502                | 0          | \$0              | 0          | \$0        | 67            | \$33,242             | 17           | \$20,894             |
| RIPLEY               | 4,532           | \$3,335,887                | 0          | \$0              | 0          | \$0        | 203           | \$71,842             | 48           | \$24,929             |
| ST. CHARLES          | 28,166          | \$18,869,558               | 14         | \$12,324         | 2          | \$11,859   | 70            | \$56,336             | 184          | \$51,038             |
| ST. CLAIR            | 1,912           | \$1,011,953                | 0          | \$0              | 0          | * -        | 39            | \$7,122              | 17           | \$15,106             |
| ST. FRANCOIS         | 15,194          | \$10,792,930               | 24         | \$24,453         | 0          | \$0        | 231           | \$84,038             | 194          | \$99,050             |
| STE.GENEVIEVE        | 2,810           |                            |            | φο,ο.ο           |            |            |               |                      |              | \$10,276             |
| ST. LOUIS COUNTY     | · ·             | \$91,069,736               |            | \$484,963        | 1          | \$4,885    | 1,094         | \$1,084,384          | 1,412        | \$388,581            |
| SALINE               | 4,543           | \$4,248,089                |            | \$0              |            |            |               | \$13,529             | 46           | \$21,468             |
| SCHUYLER             | 849             | \$372,582                  |            |                  |            |            |               | . ,                  | 1            | \$2,771              |
| SCOTLAND             | 749             | \$416,961                  | 0          |                  |            |            |               | \$2,528              | 4            | \$7,296              |
| SCOTT                | 10,549          | \$6,696,777                | 15         | \$13,193         | 0          | \$0        |               | \$157,135            | 139          | \$65,471             |
| SHANNON              | 2,234           | \$1,025,366                |            | , .              |            | * -        |               | \$7,782              | 29           |                      |
| SHELBY               | 1,170           | \$715,331                  | 0          | * -              |            |            |               | \$6,913              | 10           | \$6,537              |
| STODDARD             | 7,067           | \$4,573,503                |            | \$2,307          | 0          |            |               | \$103,525            | 94           | \$46,878             |
| STONE<br>SULLIVAN    | 4,831<br>1,322  | \$2,217,533<br>\$1,041,146 |            | \$0<br>\$0       |            | \$0        |               | \$10,298<br>\$2,127  | 46<br>9      | . ,                  |
| TANEY                |                 |                            |            |                  |            |            |               | \$31,516             | 102          |                      |
| TEXAS                | 10,828<br>5,248 | \$4,241,212                |            | \$2,130<br>\$128 |            |            |               | \$20,713             | 44           | \$70,427<br>\$46,301 |
| VERNON               | 5,248<br>4,417  | \$2,563,231<br>\$4,405,313 | 3          | \$1,503          | 0          |            |               | \$20,713             | 49           | \$46,301<br>\$41,960 |
| WARREN               | 5,405           | \$2,910,924                |            |                  |            |            |               | \$10,677             |              |                      |
| WASHINGTON           | 6,804           | \$4,327,993                |            | \$856            | 0          |            |               | \$45,316             |              | \$47,241             |
| WAYNE                | 3,583           | \$2,316,050                |            | \$867            | 0          | \$0        |               | \$57,370             |              | \$33,797             |
| WEBSTER              | 6,601           | \$2,652,072                |            |                  | 0          |            |               | \$25,911             | 48           |                      |
| WORTH                | 303             | \$155,429                  |            | \$0              |            |            |               | \$0                  |              | \$2,947              |
| WRIGHT               | 5,249           | \$2,565,617                |            |                  |            |            |               | \$21,554             | 59           |                      |
| ST. LOUIS CITY       | 82,714          | \$58,807,665               |            | \$272,338        |            |            |               | \$968,284            | 1,551        | \$528,397            |
| INVALID COUNTY       | 1,417           | \$1,428,272                |            |                  |            |            | ·             | \$0                  |              |                      |
|                      | 1,717           | ψ1,720,212                 |            | ΨΟ               |            | _ ψ0       | 1             | ΨΟ                   | +0           | ψισ,σσι              |

|                | AUDIOLOGY              | AUDIOLOGY | CASE | CASE     | CLINIC                 | CLINIC            | COMMUNITY             | COMMUNITY           | COMPREHENSIVE           | COMPREHENSIVE         |
|----------------|------------------------|-----------|------|----------|------------------------|-------------------|-----------------------|---------------------|-------------------------|-----------------------|
|                | SERVICES<br>RECIPIENTS | SERVICES  | MGMT | MGMT     | SERVICES<br>RECIPIENTS | SERVICES PAYMENTS | SUPPORT<br>RECIPIENTS | SUPPORT<br>PAYMENTS | DAY REHAB<br>RECIPIENTS | DAY REHAB<br>PAYMENTS |
| STATE TOTAL    | 368                    | \$27,287  | 748  | \$22,795 | 139,393                | \$24,718,489      | 1,871                 | \$3,689,338         | RECIPIENTS 0            | \$0                   |
| ADAIR          | 3                      | \$94      | 0    | \$0      | 927                    | \$199,168         | 10                    | \$16,786            | 0                       | \$0                   |
| ANDREW         | 4                      | \$237     | 2    | \$38     | 380                    | \$66,129          | 6                     |                     | 0                       | \$0                   |
| ATCHISON       | 1                      | \$26      | 0    | \$0      | 149                    | \$15,706          | 0                     | . ,                 | 0                       | \$0                   |
| AUDRAIN        | 2                      | \$17      | 0    | \$0      | 449                    | \$102,465         | 4                     | \$6,033             | 0                       | \$0                   |
| BARRY          | 3                      | \$63      | 28   | \$474    | 1,296                  | \$190,710         | 16                    | \$18,465            | 0                       | \$0                   |
| BARTON         | 1                      | \$22      | 0    | \$0      | 499                    | \$59,196          | 2                     | \$3,974             | 0                       | \$0                   |
| BATES          | 0                      | \$0       | 0    | \$0      | 292                    | \$50,704          | 4                     | \$7,134             | 0                       | \$0                   |
| BENTON         | 1                      | \$17      | 0    |          | 480                    | \$104,340         | 13                    | \$25,003            | 0                       | \$0                   |
| BOLLINGER      | 2                      | \$76      | 1    | \$8      | 675                    | \$85,685          | 8                     |                     | 0                       | \$0                   |
| BOONE          | 4                      | \$88      | 13   | \$105    | 2,360                  | \$827,436         | 59                    | \$96,129            | 0                       | \$0                   |
| BUCHANAN       | 2                      | \$174     | 32   | \$586    | 4,022                  | \$657,131         | 54                    | \$105,592           | 0                       | \$0                   |
| BUTLER         | 13                     | \$285     | 25   | \$402    | 2,754                  | \$357,606         | 29                    | \$36,890            | 0                       | \$0                   |
| CALDWELL       | 0                      | \$0       | 1    | \$30     | 216                    | \$30,493          | 0                     |                     | 0                       | \$0                   |
| CALLAWAY       | 1                      | \$7       | 0    | \$0      | 770                    | \$243,107         | 18                    | \$38,667            | 0                       | \$0                   |
| CAMDEN         | 2                      | \$31      | 0    | \$0      | 713                    | \$143,542         | 14                    | \$25,967            | 0                       | \$0                   |
| CAPE GIRARDEAU | 6                      | \$147     | 31   | \$298    | 2,296                  | \$288,627         | 52                    | \$143,043           | 0                       | \$0                   |
| CARROLL        | 1                      | \$36      | 0    | \$0      | 279                    | \$79,470          | 0                     |                     | 0                       | \$0                   |
| CARTER         | 1                      | \$19      | 4    | \$150    | 323                    | \$62,609          | 4                     | \$7,165             | 0                       | \$0                   |
| CASS           | 1                      | \$10      | 0    | \$0      | 1,087                  | \$166,155         | 11                    | \$38,961            | 0                       | \$0                   |
| CEDAR          | 1                      | \$10      | 0    | \$0      | 349                    | \$56,244          | 0                     | \$0                 | 0                       | \$0                   |
| CHARITON       | 1                      | \$7       | 0    | \$0      | 200                    | \$58.082          | 2                     | \$4,214             | 0                       | \$0                   |
| CHRISTIAN      | 10                     | \$326     | 7    | \$56     | 1,855                  | \$325,322         | 37                    | \$46,245            | 0                       | \$0                   |
| CLARK          | 0                      | \$0       | 0    | \$0      | 213                    | \$29,479          | 2                     | \$2,263             | 0                       | \$0                   |
| CLAY           | 3                      | \$112     | 6    | \$48     | 2,327                  | \$432,736         | 56                    | \$135,277           | 0                       | \$0                   |
| CLINTON        | 1                      | \$88      | 1    | \$8      | 424                    | \$62,508          | 8                     |                     | 0                       | \$0                   |
| COLE           | 1                      | \$10      | 1    | \$8      | 1,265                  | \$333,921         | 18                    | \$33,382            | 0                       | \$0                   |
| COOPER         | 0                      | \$0       | 0    | \$0      | 295                    | \$94,560          | 9                     | \$11,603            | 0                       | \$0                   |
| CRAWFORD       | 19                     | \$240     | 38   | \$1,961  | 1,145                  | \$167,016         | 3                     | \$2,006             | 0                       | \$0                   |
| DADE           | 0                      | \$0       | 0    | \$0      | 282                    | \$37,301          | 1                     | \$619               | 0                       | \$0                   |
| DALLAS         | 3                      | \$17      | 0    | \$0      | 599                    | \$104,351         | 1                     | \$1,630             | 0                       | \$0                   |
| DAVIESS        | 0                      | \$0       | 0    | \$0      | 216                    | \$40,490          | 0                     | \$0                 | 0                       | \$0                   |
| DEKALB         | 1                      | \$36      | 3    | \$98     | 303                    | \$40,614          | 4                     | \$6,806             | 0                       | \$0                   |
| DENT           | 7                      | \$139     | 5    | \$40     | 817                    | \$133,659         | 8                     | \$16,327            | 0                       | \$0                   |
| DOUGLAS        | 3                      | \$40      | 28   | \$820    | 509                    | \$72,085          | 6                     | \$7,485             | 0                       | \$0                   |
| DUNKLIN        | 4                      | \$152     | 15   | \$308    | 2,327                  | \$310,389         | 14                    | \$23,306            | 0                       | \$0                   |
| FRANKLIN       | 1                      | \$10      | 1    | \$8      | 1,578                  | \$275,799         | 43                    | \$51,015            | 0                       | \$0                   |
| GASCONADE      | 0                      | \$0       | 0    | \$0      | 282                    | \$48,876          | 1                     | \$2,639             | 0                       | \$0                   |
| GENTRY         | 0                      | \$0       | 1    | \$30     | 239                    | \$37,816          | 1                     | \$565               | 0                       | \$0                   |
| GREENE         | 45                     | \$1,910   | 19   | \$286    | 9,986                  | \$1,593,461       | 102                   | \$191,086           | 0                       | \$0                   |
| GRUNDY         | 2                      | \$45      | 0    | \$0      | 390                    | \$63,764          | 1                     | \$674               | 0                       | \$0                   |
| HARRISON       | 1                      | \$35      | 0    | \$0      | 474                    | \$48,188          | 5                     | \$4,782             | 0                       | \$0                   |
| HENRY          | 0                      | \$0       | 0    | \$0      | 557                    | \$87,532          | 3                     | \$6,491             | 0                       | \$0                   |
| HICKORY        | 0                      | \$0       | 2    | \$38     | 323                    | \$63,660          | 2                     | \$4,492             | 0                       | \$0                   |
| HOLT           | 0                      | \$0       | 0    | \$0      | 109                    | \$13,117          | 1                     | \$3,190             | 0                       | \$0                   |
| HOWARD         | 0                      | \$0       | 0    | \$0      | 214                    | \$52,130          | 4                     | \$9,219             | 0                       | \$0                   |
| HOWELL         | 16                     | \$555     | 87   | \$2,112  | 2,069                  | \$289,178         | 11                    | \$17,902            | 0                       | \$0                   |
| IRON           | 0                      | \$0       | 2    | \$16     | 689                    | \$105,960         | 1                     | \$576               | 0                       | \$0                   |
| JACKSON        | 16                     | \$997     | 0    | \$0      | 13,016                 | \$3,306,131       | 133                   | \$272,705           | 0                       | \$0                   |
| JASPER         | 15                     | \$13,688  | 19   | \$234    | 5,226                  | \$728,331         | 47                    | \$116,635           | 0                       | \$0                   |
| JEFFERSON      | 7                      | \$655     | 1    | \$152    | 3,345                  | \$518,533         | 56                    | \$155,511           | 0                       | \$0                   |
| JOHNSON        | 0                      | \$0       | 0    | \$0      | 637                    | \$106,577         | 20                    | \$24,691            | 0                       | \$0                   |
| KNOX           | 2                      | \$21      | 0    |          |                        | \$25,159          | 3                     | \$3,644             | 0                       | \$0                   |
| LACLEDE        | 5                      | \$93      | 0    |          | 907                    | \$130,896         | 4                     | \$7,051             | 0                       | \$0                   |
| LAFAYETTE      | 0                      | \$0       | 1    | \$8      | 585                    | \$109,383         | 11                    | \$10,557            | 0                       | \$0                   |
| LAWRENCE       | 6                      | \$1,095   | 12   | \$140    | 1,467                  | \$228,272         | 25                    | \$41,611            | 0                       | \$0                   |
| LEWIS          | 2                      | \$36      | 2    | \$16     | 278                    | \$65,842          | 3                     | \$9,358             | 0                       | \$0                   |
| LINCOLN        | 3                      | \$58      | 0    | \$0      | 1,064                  | \$160,844         | 28                    | \$51,913            | 0                       | \$0                   |

|                  | AUDIOLOGY<br>SERVICES | AUDIOLOGY<br>SERVICES | CASE<br>MGMT | CASE<br>MGMT | CLINIC<br>SERVICES | CLINIC<br>SERVICES | COMMUNITY<br>SUPPORT | SUPPORT   | COMPREHENSIVE<br>DAY REHAB | COMPREHENSIVE<br>DAY REHAB |
|------------------|-----------------------|-----------------------|--------------|--------------|--------------------|--------------------|----------------------|-----------|----------------------------|----------------------------|
|                  | RECIPIENTS            |                       | _            | _            | RECIPIENTS         | PAYMENTS           | RECIPIENTS           | PAYMENTS  | RECIPIENTS                 | PAYMENTS                   |
| LINN             | 0                     | \$0                   | 0            | \$0          | 245                | \$38,580           | 4                    | \$8,220   | 0                          | \$0                        |
| LIVINGSTON       | 0                     | \$0                   | 0            | \$0          | 504                | \$63,964           | 9                    | \$16,282  | 0                          | \$0                        |
| MCDONALD         | 3                     | \$72                  | 46           | \$983        | 826                | \$102,918          | 5                    | \$8,000   | 0                          | \$0                        |
| MACON            | 2                     | \$44                  | 0            | \$0          | 270                | \$59,493           | 4                    | \$2,790   | 0                          | \$0                        |
| MADISON          | 1                     | \$13                  | 0            | \$0          | 500                | \$79,851           | 18                   | \$45,999  | 0                          | \$0                        |
| MARIES           | 1                     | \$19                  | 0            | \$0          | 161                | \$22,795           | 0                    | \$0       | 0                          | \$0                        |
| MARION           | 4                     | \$30                  | 0            | \$0          | 1,067              | \$176,057          | 29                   | \$55,711  | 0                          | \$0                        |
| MERCER           | 0                     | \$0                   | 0            | \$0          | 81                 | \$10,878           | 0                    | \$0       | 0                          | \$0                        |
| MILLER           | 3                     | \$92                  | 0            | \$0          | 645                | \$147,102          | 5                    | \$6,042   | 0                          | \$0                        |
| MISSISSIPPI      | 1                     | \$485                 | 8            | \$272        | 848                | \$99,208           | 15                   | \$28,709  | 0                          | \$0                        |
| MONITEAU         | 1                     | \$10                  | 0            | \$0          | 224                | \$49,762           | 4                    | \$6,355   | 0                          | \$0                        |
| MONROE           | 1                     | \$5                   | 0            | \$0          | 202                | \$31,908           | 5                    | \$27,831  | 0                          | \$0                        |
| MONTGOMERY       | 3                     | \$47                  | 0            | \$0          | 232                | \$36,014           | 5                    | \$8,101   | 0                          | \$0                        |
| MORGAN           | 1                     | \$10                  | 0            | \$0          | 604                | \$111,184          | 4                    | \$3,341   | 0                          | \$0                        |
| NEW MADRID       | 1                     | \$124                 | 5            | \$63         | 994                | \$131,013          | 9                    | \$25,886  | 0                          | \$0                        |
| NEWTON           | 10                    | \$257                 | 2            | \$60         | 1,925              | \$288,346          | 15                   | \$34,240  | 0                          | \$0                        |
| NODAWAY          | 0                     | \$0                   | 0            | \$0          | 373                | \$45,102           | 5                    | \$9,937   | 0                          | \$0                        |
| OREGON           | 4                     | \$50                  | 6            | \$93         | 580                | \$94,108           | 4                    | \$4,683   | 0                          | \$0                        |
| OSAGE            | 1                     | \$239                 | 1            | \$8          | 164                | \$34,003           | 5                    | \$6,472   | 0                          | \$0                        |
| OZARK            | 2                     | \$25                  | 20           | \$746        | 352                | \$65,718           | 0                    | \$0       | 0                          | \$0                        |
| PEMISCOT         | 0                     | \$0                   | 0            | \$0          | 1,117              | \$144,705          | 6                    | \$13,066  | 0                          | \$0                        |
| PERRY            | 0                     | \$0                   | 4            | \$32         | 343                | \$47,892           | 19                   | \$69,868  | 0                          | \$0                        |
| PETTIS           | 1                     | \$33                  | 5            | \$40         | 1,183              | \$177,187          | 19                   | \$36,694  | 0                          | \$0                        |
| PHELPS           | 2                     | \$27                  | 1            | \$30         | 1,067              | \$166,662          | 5                    | \$8,905   | 0                          | \$0                        |
| PIKE             | 0                     | \$0                   | 0            | \$0          | 342                | \$104,777          | 11                   | \$17,671  | 0                          | \$0                        |
| PLATTE           | 2                     | \$231                 | 1            | \$8          | 645                | \$107,535          | 27                   | \$45,673  | 0                          | \$0                        |
| POLK             | 1                     | \$10                  | 0            | \$0          | 671                | \$116,186          | 7                    | \$12,247  | 0                          | \$0                        |
| PULASKI          | 1                     | \$13                  | 0            | \$0          | 586                | \$95,871           | 15                   | \$11,285  | 0                          | \$0                        |
| PUTMAN           | 1                     | \$26                  | 0            | \$0          | 142                | \$15,619           | 6                    | \$20,330  | 0                          | \$0                        |
| RALLS            | 2                     | \$9                   | 0            | \$0          | 216                | \$29,557           | 3                    | \$1,669   | 0                          | \$0                        |
| RANDOLPH         | 1                     | \$5                   | 0            | \$0          | 937                | \$246,797          | 17                   | \$34,860  | 0                          | \$0                        |
| RAY              | 0                     | \$0                   | 0            | \$0          | 360                | \$50,416           | 17                   | \$22,917  | 0                          | \$0                        |
| REYNOLDS         | 1                     | \$20                  | 2            | \$46         | 294                | \$55,328           | 3                    | \$2,202   | 0                          | \$0                        |
| RIPLEY           | 3                     | \$140                 | 20           | \$498        | 923                | \$147,838          | 10                   | \$10,736  | 0                          | \$0                        |
| ST. CHARLES      | 4                     | \$36                  | 2            | \$304        | 2,497              | \$365,654          | 136                  | \$299,194 | 0                          | \$0                        |
| ST. CLAIR        | 0                     | \$0                   | 0            | \$0          | 185                | \$39,009           | 1                    | \$1,884   | 0                          | \$0                        |
| ST. FRANCOIS     | 2                     | \$39                  | 18           | \$144        | 2,477              | \$340,226          | 12                   | \$27,998  | 0                          | \$0                        |
| STE.GENEVIEVE    | 0                     | \$0                   | 0            | \$0          | 315                | \$38,769           | 14                   | \$51,434  | 0                          |                            |
| ST. LOUIS COUNTY | 28                    | \$1,698               | 52           | \$2,743      | 13,446             | \$2,510,329        | 218                  | \$411,809 | 0                          | \$0                        |
| SALINE           | 0                     | \$0                   | 1            | \$8          | 548                | \$98,959           | 12                   | \$30,857  | 0                          | \$0                        |
| SCHUYLER         | 3                     | \$156                 | 0            | \$0          | 138                | \$30,188           | 1                    | \$2,528   | 0                          | \$0                        |
| SCOTLAND         | 0                     | \$0                   | 0            | \$0          | 118                | \$16,939           | 2                    | \$3,196   | 0                          | \$0                        |
| SCOTT            | 1                     | \$10                  | 35           | \$588        | 2,096              | \$269,580          | 24                   | \$47,495  | 0                          | \$0                        |
| SHANNON          | 4                     | \$67                  | 3            | \$68         | 441                | \$77,220           | 1                    | \$1,000   | 0                          | \$0                        |
| SHELBY           | 0                     | \$0                   | 0            | \$0          | 123                | \$26,742           | 2                    | \$1,231   | 0                          | \$0                        |
| STODDARD         | 4                     | \$43                  | 9            | \$95         | 1,340              | \$170,120          | 20                   | \$57,357  | 0                          | \$0                        |
| STONE            | 2                     | \$48                  | 4            | \$32         | 808                | \$114,353          | 1                    | \$521     | 0                          | \$0                        |
| SULLIVAN         | 2                     | \$29                  | 0            | \$0          | 225                | \$53,889           | 2                    | \$5,989   | 0                          | \$0                        |
| TANEY            | 11                    | \$810                 | 6            | \$180        | 1,790              | \$264,303          | 15                   | \$52,285  | 0                          | \$0                        |
| TEXAS            | 3                     | \$41                  | 7            | \$176        | 921                | \$138,289          | 6                    | \$7,470   | 0                          | \$0                        |
| VERNON           | 1                     | \$4                   | 0            | \$0          | 553                | \$68,124           | 6                    | \$7,970   | 0                          | \$0                        |
| WARREN           | 3                     | \$17                  | 0            | \$0          | 545                | \$108,255          | 13                   | \$18,666  | 0                          | \$0                        |
| WASHINGTON       | 0                     | \$0                   | 0            | \$0          | 918                | \$147,137          | 19                   | \$34,379  | 0                          | \$0                        |
| WAYNE            | 2                     | \$169                 | 1            | \$8          | 652                | \$104,765          | 9                    | \$13,333  | 0                          | \$0                        |
| WEBSTER          | 5                     | \$120                 | 3            | \$68         | 1,039              | \$168,180          | 9                    | \$15,529  | 0                          | \$0                        |
| WORTH            | 0                     | \$0                   | 2            | \$38         | 64                 | \$10,404           | 0                    | \$0       | 0                          | \$0                        |
| WRIGHT           | 5                     | \$106                 | 42           | \$1,204      | 867                | \$131,423          | 8                    | \$5,287   | 0                          | \$0                        |
| ST. LOUIS CITY   | 11                    | \$136                 | 53           | \$5,750      | 10,719             | \$2,091,319        | 49                   | \$97,311  | 0                          | \$0                        |
| INVALID COUNTY   | 0                     | \$0                   |              |              |                    | \$51,453           | 3                    |           | 0                          | \$0                        |

|                 |      |                                       | CCTAD            | CCTAD                 | CCTAD           | CCTAD           | DENTAL             | DENTAL                | FCD              | ECD                    |
|-----------------|------|---------------------------------------|------------------|-----------------------|-----------------|-----------------|--------------------|-----------------------|------------------|------------------------|
|                 | CRNA | CRNA                                  | CSTAR<br>PRIVATE | CSTAR<br>PRIVATE      | CSTAR<br>PUBLIC | CSTAR<br>PUBLIC | DENTAL<br>SERVICES | DENTAL<br>SERVICES    | FSD<br>CASE MGMT | FSD<br>CASE MGMT       |
|                 |      | PAYMENTS                              |                  |                       |                 |                 |                    |                       | RECIPIENTS       | PAYMENTS               |
| STATE TOTAL     | 3    | \$303                                 | 3,495            |                       | 0               | \$0             | 11,066             |                       |                  | \$5,603,572            |
| ADAIR           | 0    | \$0                                   | 9                | \$7,607               | 0               | \$0             | 20                 | \$5,049               | 16               | \$66,393               |
| ANDREW          | 0    | \$0                                   | 1                | \$103                 | 0               | \$0             | 12                 | \$1,914               | 0                | \$0                    |
| ATCHISON        | 0    |                                       | 0                | \$0                   | 0               | \$0             | 19                 | \$2,239               | 0                | \$0                    |
| AUDRAIN         | 0    | \$0                                   | 13               | \$3,548               | 0               | \$0             | 10                 | \$1,809               | 0                | \$0                    |
| BARRY           | 0    | \$0                                   | 14               | \$1,960               | 0               | \$0             | 132                | \$25,408              | 3                | \$8,241                |
| BARTON          | 0    | \$0                                   | 10               | \$9,787               | 0               | \$0             | 111                | \$12,353              | 0                | \$0                    |
| BATES           | 0    | \$0                                   | 34               | \$26,025              | 0               | \$0             | 10                 | \$1,777               | 1                | \$6,216                |
| BENTON          | 0    | ·                                     | 25               | \$11,616              | 0               | \$0             | 25                 | \$1,847               | 1                | \$7.349                |
| BOLLINGER       | 0    |                                       | 21               | \$24.583              | 0               | \$0             | 71                 | \$12,910              | 1                | \$1,653                |
| BOONE           | 0    |                                       | 66               | \$27,178              | 0               | \$0             | 20                 | \$4,356               | 81               | \$228,940              |
| BUCHANAN        | 0    | ·                                     | 41               | \$17,254              | 0               | \$0             | 136                | \$33,357              | 0                | \$0                    |
| BUTLER          | 0    | ·                                     | 72               | \$50,652              | 0               | \$0             | 151                | \$18,159              | 0                | \$0                    |
| CALDWELL        | 0    | ·                                     | 1                | \$92                  | 0               | \$0             | 34                 | \$5,084               | 0                | \$0                    |
| CALLAWAY        | 1    | \$180                                 | 17               | \$8,860               | 0               | \$0             | 9                  | \$2,504               | 29               | \$72,785               |
| CAMDEN          | 0    | ·                                     | 20               | \$5.079               | 0               | \$0             | 36                 | \$10,630              | 1                | \$5,757                |
| CAPE GIRARDEAU  | 0    | * -                                   | 43               | \$49,864              | 0               | \$0             | 162                | \$18,687              | 0                | \$0                    |
| CARROLL         | 0    |                                       | 3                | \$843                 | 0               | \$0             | 43                 | \$5,830               | 0                | \$0                    |
| CARTER          | 0    |                                       | 5                | \$2,757               | 0               | \$0             | 25                 | \$3,190               | 0                | \$0                    |
| CASS            | 0    | ·                                     | 45               | \$27,770              | 0               | \$0             | 145                | -\$1,494              | 11               | \$43,721               |
| CEDAR           | 0    | ·                                     | 9                | \$7,421               | 0               | \$0             | 18                 | \$1,312               | 0                | \$0                    |
| CHARITON        | 0    |                                       | 2                | \$324                 | 0               | \$0             | 5                  | \$277                 | 1                | \$14,385               |
| CHRISTIAN       | 0    | ·                                     | 18               | \$31.288              | 0               | \$0             | 579                | \$82.855              | 16               | \$46.751               |
| CLARK           | 2    | ·                                     | 10               | \$31,200              | 0               | \$0             | 12                 | \$1,161               | 10               | \$2,755                |
| CLARK           | 0    | , -                                   | 61               | \$34,306              | 0               | \$0             | 185                | \$4,739               | 9                | \$66,432               |
| CLINTON         | 0    |                                       | 4                | \$1,788               | 0               | \$0             | 92                 | \$10,862              | 1                | \$1,181                |
| COLE            | 0    | -                                     | 46               | \$23,532              | 0               | \$0             | 27                 | \$5,324               | 6                | \$17,279               |
| COOPER          | 0    |                                       | 6                | \$1,513               | 0               | \$0             | 9                  | \$5,324<br>\$910      | _                | \$17,279               |
| CRAWFORD        | 0    |                                       | 37               | \$17,361              | 0               | \$0             | 183                | \$36,199              | 2                | \$2,778                |
| DADE            | 0    | ·                                     | 6                | \$4,884               | 0               | \$0             | 63                 | \$8,733               | 0                | \$2,778                |
| DALLAS          | 0    | ·                                     | 3                | \$1,510               | 0               | \$0             | 49                 | \$10,914              | 1                | \$6,911                |
| DAVIESS         | 0    |                                       | 0                | \$1,510               | 0               | \$0             | 70                 | \$8,930               | 0                | \$0,911                |
| DEKALB          | 0    |                                       | 2                | \$325                 | 0               | \$0             | 42                 | \$4,486               | 1                | \$2,424                |
| DENT            | 0    | ·                                     | 34               | \$20,834              | 0               | \$0             | 136                | \$21,965              | 8                | \$23,196               |
| DOUGLAS         | 0    | ·                                     | 5                | \$5,023               | 0               | \$0             | 53                 | \$11,037              | 0                | \$23,190               |
| DUNKLIN         | 0    |                                       | 48               | \$36,354              | 0               | \$0             | 215                | \$28,191              | 0                | \$0                    |
| FRANKLIN        | 0    | ·                                     | 20               | \$12,538              | 0               | \$0             | 51                 | \$8,908               | 1                | \$1,246                |
| GASCONADE       | 0    |                                       |                  |                       | _               |                 | 8                  | \$1,298               |                  | \$1,853                |
| GENTRY          | 0    | * -                                   | 2                | \$265                 | 0               | * -             | 39                 |                       |                  |                        |
| GREENE          |      |                                       | 118              | \$102,864             | 0               | \$0             | 876                | \$130,043             |                  | \$317,792              |
| GRUNDY          | 0    | ·                                     | 4                | \$102,864             | 0               | \$0<br>\$0      | 53                 | \$130,043             |                  | \$317,792              |
| HARRISON        | 0    |                                       | 0                | \$507                 | 0               | \$0             | 82                 | \$7,946<br>\$11,118   |                  | \$0                    |
| HENRY           | 0    |                                       | 41               | \$0<br>\$41,145       | 0               | \$0<br>\$0      |                    | \$11,118<br>\$1,255   |                  | \$0<br>\$1,384         |
|                 | 0    |                                       |                  |                       | 0               | \$0<br>\$0      | 19                 |                       |                  | \$1,384<br>\$2,673     |
| HICKORY<br>HOLT | 0    | ·                                     | 0                | \$2,288<br>\$0        | 0               | \$0<br>\$0      | 22<br>10           | \$3,428<br>\$2,600    |                  | \$2,673                |
| HOLT            | 0    | ·                                     | 8                | \$5,945               | 0               | \$0<br>\$0      | 10                 | \$2,600               | 0                | \$0<br>\$0             |
| HOWELL          | 0    |                                       | 38               |                       | 0               | \$0<br>\$0      | 100                | \$801                 | 6                | \$57,311               |
| IRON            | 0    | ·                                     |                  | \$53,322<br>\$3,496   | 0               | \$0<br>\$0      |                    | \$21,367<br>\$17,315  |                  |                        |
| JACKSON         |      |                                       | 320              |                       | _               |                 | 105                |                       |                  | \$54,335<br>\$025,554  |
|                 | 0    | , , , , , , , , , , , , , , , , , , , | 320              | \$225,313             | 0               | \$0<br>\$0      | 1,201              | \$54,690<br>\$154,039 |                  | \$935,554<br>\$236,361 |
| JASPER          | 0    | ·                                     | 73               | \$35,383<br>\$110,707 | 0               | \$0<br>\$0      | 1,195              | \$154,938<br>\$15,166 |                  | \$236,261<br>\$54,470  |
| JEFFERSON       | 0    |                                       | 159              | \$110,797<br>\$16,659 | 0               |                 | 109                |                       |                  | \$54,479<br>\$17,262   |
| JOHNSON         | 0    |                                       | 13               |                       | 0               | \$0             |                    | \$1,015-              | 3                | \$17,262               |
| KNOX            | 0    | 7 -                                   | 0                | + ,                   | 0               | \$0             | 6                  |                       |                  | \$2,424                |
| LACLEDE         | 0    | 7 -                                   | 20               | \$7,231               | 0               | \$0             | 16                 | + - /                 |                  | \$3,359                |
| LAVARENCE       | 0    | 7 -                                   | 24               | \$8,176               | 0               | \$0             |                    | \$1,542-              | 0                | \$0                    |
| LAWRENCE        | 0    | * -                                   | 19               | \$6,094               | 0               | \$0             | 312                | \$45,558              |                  | \$39,399               |
| LEWIS           | 0    |                                       | 4                | \$6,077               | 0               | \$0             | 18                 | \$2,908               |                  | \$1,860                |
| LINCOLN         | 0    | \$0                                   | 18               | \$9,125               | 0               | \$0             | 24                 | \$3,195               | 1                | \$2,536                |

| CRMA   CRMA   CRMA   PRIVATE   PRIVATE   PRIVATE   PRIVATE   SERVICES   SERVICES   ASE MONT CASE MONT   CASE MON  |                |      |      | COTAR            | COTAD            | COTAD | COTAR      | DENTAL             | DENTAL             | FOD              | FOR              |
|---|----------------|------|------|------------------|------------------|-------|------------|--------------------|--------------------|------------------|------------------|
| Name  |                | CRNA | CRNA | CSTAR<br>PRIVATE | CSTAR<br>PRIVATE | CSTAR | CSTAR      | DENTAL<br>SERVICES | DENTAL<br>SERVICES | FSD<br>CASE MGMT | FSD<br>CASE MGMT |
| LININGSTON 0 S0 2 S3844 0 S0 20 S1424 0 0 MCODAMALD 0 S0 20 S16274 0 S0 80 98 S18.485 0 0 MCODAMALD 0 S0 S0 S0 S18.584 0 S0 S0 S18.485 0 0 MCODAMALD 0 S0 S0 S0 S18.584 0 S0 S0 S18.585 0 0 MCODAMALD 0 S0 S0 S0 S18.584 0 S0 S0 S1 S18.68 0 S0 S0 S18.585 0 0 MCODAMALD 0 S0 S0 S0 S18.584 0 S0 S0 S0 S18.585 0 S0 S18.585 0 S0 S1   |                | -    | -    |                  |                  |       |            |                    |                    |                  |                  |
| MCDONALD  | LINN           | 0    | \$0  | 1                | \$454            | 0     | \$0        | 8                  | \$540              | 1                | \$6,734          |
| MACON 0 SO 3 3 \$194 0 SO 2 \$187 0 MACON 0 SO 50 50 \$342 866 \$1940 MARIES 0 SO 7 \$52,211 0 SO 11 \$22,26 3 \$19.40 MARIES 0 SO 7 \$52,211 0 SO 11 \$22,26 3 \$19.40 MARIES 0 SO 7 \$52,211 0 SO 11 \$22,26 3 \$19.40 MARIES 0 SO 7 \$52,211 0 SO 11 \$22,275 0 MIGNEGER 0 SO 17 \$15,312 0 SO 14 \$30,087 1 \$22,775 0 MIGLER 0 \$50 17 \$14,332 0 SO 24 \$52,330 1 \$22,475 0 MIGLER 0 \$50 17 \$14,332 0 SO 24 \$52,330 1 \$22,470 1 \$22,475 MIGLER 0 \$50 17 \$14,332 0 SO 24 \$52,330 1 \$22,470 1 \$22,475 MIGLER 0 \$50 17 \$14,332 0 SO 24 \$52,330 1 \$22,470 1 \$22,470 MIGLER 0 \$50 14 \$51,276 0 SO 25 \$22,770 MIGLER 0 \$50 14 \$51,276 0 SO 25 \$22,770 MIGLER 0 \$50 14 \$51,276 0 SO 25 \$32,700 MIGLER 0 \$50 14 \$51,276 0 SO 25 \$32,700 MIGLER 0 \$50 14 \$51,276 0 SO 25 \$32,700 MIGLER 0 \$50 14 \$51,276 0 SO 25 \$32,700 MIGLER 0 \$50 14 \$51,276 0 SO 25 \$32,700 MIGLER 0 \$50 14 \$31,270 0 SO 25 \$32,700 MIGLER 0 \$50 14 \$31,270 0 SO 25 \$32,700 MIGLER 0 \$50 14 \$31,270 0 SO 25 \$32,700 MIGLER 0 \$50 14 \$31,270 0 SO 25 \$32,700 MIGLER 0 \$50 14 \$31,270 0 SO 25 \$32,700 MIGLER 0 \$50 14 \$31,270 0 SO 25 \$31,373 0 SO 14 \$31,270 0 SO 25 \$31,373 0 SO 1476 \$31,270 0 SO 25 \$31,373 0 SO 1476 \$31,270 0 SO 25 \$31,373 0 SO 27 \$31,373 0 SO 27 \$31,370 0  | LIVINGSTON     | 0    | \$0  | 2                | \$384            | 0     | \$0        | 20                 | \$1,842            | 0                | \$0              |
| MADISON 0 SO 9 S5.443 0 SO 10 S94 86 S1940 MARIES 0 SO 7 S9.211 0 SO 11 S2.226 S1 S10.4 MARION 0 SO 50 SO 7 S9.211 0 SO 11 S2.226 S1 S10.4 MARION 0 SO 50 SO 30 S12.378 0 SO 14 S3.087 0 MARICON 1 S2.276 S1 S10.4 MARION 1 S2.276 S1 S1 S10.4 MARION 1 S2.276 S1  | MCDONALD       | 0    | \$0  | 20               | \$12,374         | 0     | \$0        | 99                 | \$18,450           | 0                | \$0              |
| MARIES 0 50 7 38.211 0 50 11 32.226 3 \$10.4  MARION 0 50 30 \$12.378 0 50 50 11 \$3.226 3 \$10.4  MRRCER 0 50 11 \$7.6 0 50 11 \$7.6 0 50 11 \$3.2275 0  MRRCER 0 50 11 \$7.6 0 50 11 \$7.6 0 50 11 \$5.275 0  MRRCER 0 50 11 \$7.5 14.322 0 50 50 12 \$5.235 0  MRSSISSIPI 0 50 50 10 \$11.270 0 50 50 152 \$20.208 1 \$2.4  MSSISSIPI 0 50 4 4 \$9565 0 50 0 30 \$2.522 0  MONITEAU 0 50 50 4 \$9565 0 50 0 30 \$3.522 0  MONITEAU 0 50 50 6 \$31.330 0 50 3 \$8.407 0  MONROGOMEY 0 50 6 \$31.330 0 50 3 \$8.407 0  MEW MADNID 0 50 16 \$11.825 0 50 144 \$16.643 0  NEW MADNID 0 50 6 \$13.473 0 50 144 \$16.244 0  NODAWAY 0 50 9 \$1.700 0 50 60 \$8.166 0  NODAWAY 0 50 9 \$1.700 0 50 60 \$8.166 0  OSAGE 0 50 8 \$2.241 0 50 60 \$8.166 0  OSAGE 0 50 8 \$2.241 0 50 60 \$8.166 0  OSAGE 0 50 8 \$2.241 0 50 60 \$8.1401 0  OSAGE 0 50 8 \$2.241 0 50 60 \$8.1401 0  OSAGE 0 50 8 \$3.4424 0 50 60 \$8.1401 0  SERRY 0 50 8 \$3.4424 0 50 169 \$33.015 1 \$1.301 0  PERRY 0 50 2 \$8.34.424 0 50 169 \$33.015 1 \$1.51.301 0  PERRY 0 50 50 50 \$1.3515 0 50 144 \$1.401 0  OSAGE 0 50 50 \$1.3515 0 50 144 \$1.401 0  OSAGE 0 50 50 \$2.2527 0 50 50 144 \$1.401 0  OSAGE 0 50 50 \$2.2527 0 50 50 144 \$1.401 0  OSAGE 0 50 50 50 50 50 50 50 50 50 50 50 50 5  | MACON          | 0    | \$0  | 3                | \$184            | 0     | \$0        | 2                  | \$187              | 0                | \$0              |
| MARION 0 50 30 \$12,378 0 50 14 \$3,097 0 MRCCER 0 50 11 \$52,275 0 SMILER 0 50 11 \$52,007 MILER 0 50 17 \$14,382 0 50 24 \$52,38 1 \$2.4 MRCNITEAU 0 50 10 \$11,227 0 50 50 24 \$52,38 1 \$2.4 MRCNITEAU 0 50 10 \$11,276 0 \$90 152 \$20,288 1 \$2.4 MRCNITEAU 0 50 4 \$565 0 50 30 32 \$240 0 SMILER 0 \$10,000   | MADISON        | 0    | \$0  | 9                | \$5,443          | 0     | \$0        | 10                 | \$842              | 86               | \$194,078        |
| MERCER 0 50 1 1 576 0 50 11 52.275 0 5   MILLER D 50 17 514.332 0 50 50 14 52.275 0 5   MISSISSIPPI 0 50 50 10 511.276 0 50 152 520.286 1 52.4   MISSISSIPPI 0 50 50 10 511.276 0 50 152 520.286 1 52.4   MISSISSIPPI 0 50 50 10 511.276 0 50 152 520.286 1 52.4   MISSISSIPPI 0 50 50 14 555 0 50 3 52.40 0 50   MONTROE 0 50 2 5916 0 50 3 52.40 0 50   MONTROE 0 50 12 5916 0 50 3 52.40 0 50   MONTROE 0 50 16 51.330 0 50 3 52.40 0 50   MONTROE 0 50 16 51.330 0 50 3 52.40 0 50   MONTROE 0 50 16 51.330 0 50 3 52.40 0 50   MONTROE 0 50 16 51.330 0 50 1 3 54.01 0 50   MONTROE 0 50 16 51.330 0 50 1 3 54.01 0 50   MONTROE 0 50 16 51.330 0 50 1 44 516.244 0 51.8   NEW MADRID 0 50 16 511.825 0 50 144 516.244 0 51.8   NEW MADRID 0 50 16 511.825 0 50 144 516.244 0 51.8   NODAWAY 0 50 9 51.700 0 50 60 59.156 0 50   MONTROE 0 50 1 5 52.000 0 50 60 59.156 0 50   MONTROE 0 50 1 5 52.000 0 50 60 59.156 0 50   MONTROE 0 50 1 5 52.000 0 50 60 59.156 0 50   MONTROE 0 50 1 5 52.000 0 50 60 59.156 0 50   MONTROE 0 50 1 5 52.000 0 50 12 51.1301 0 50   MONTROE 0 50 1 5 52.000 0 50 12 51.1301 0 50   MONTROE 0 50 1 5 52.41 0 50 1 14 55.30   MERCENTOE 0 50 1 28 52.41 0 50 1 10 53.015 1 51.3   MERCENTOE 0 50 1 28 52.44 0 50 1 10 53.015 1 51.3   MERCENTOE 0 50 1 28 52.476 0 50 1 10 515.516 1 1 51.3   MERCENTOE 0 50 1 55 55.515 0 50 1 10 515.516 1 1 51.3   MERCENTOE 0 50 1 55 55.515 0 50 1 10 515.516 1 1 51.3   MERCENTOE 0 50 1 5 58.535 1 0 50 1 10 515.516 1 1 53.3   MERCENTOE 0 50 1 5 58.535 1 0 50 1 10 515.516 1 1 53.3   MERCENTOE 0 50 1 5 58.535 1 0 50 1 10 515.516 1 1 53.3   MERCENTOE 0 50 1 5 58.535 1 0 50 1 10 515.516 1 1 53.3   MERCENTOE 0 50 1 5 58.535 1 0 50 1 10 515.516 1 1 53.3   MERCENTOE 0 50 1 5 58.535 1 0 50 1 10 515.516 1 1 53.3   MERCENTOE 0 50 1 51 58.535 1 0 50 1 10 515.516 1 1 53.3   MERCENTOE 0 50 1 51 58.535 1 0 50 1 10 515.516 1 1 53.3   MERCENTOE 0 50 1 51 58.535 1 0 50 1 10 515.516 1 1 53.3   MERCENTOE 0 50 1 51 58.535 1 0 50 1 10 515.516 1 1 53.3   MERCENTOE 0 50 1 51 58.535 1 0 50 1 10 515.516 1 1 53.3   MERCENTOE 0 50 1   | MARIES         | 0    | \$0  | 7                | \$9,211          | 0     | \$0        | 11                 | \$2,226            | 3                | \$10,413         |
| MILLER 0 0 50 17 \$14.382 0 50 24 \$6.238 1 \$2.4 MINISISSIPPI 0 50 50 152 \$20.208 1 \$2.4 MINISISSIPPI 0 50 50 152 \$12.208 1 \$2.4 MINISISSIPPI 0 50 50 152 \$20.208 1 \$2.4 MINISISSIPPI 0 50 50 152 \$20.208 1 \$2.4 MINISISSIPPI 0 50 50 152 \$20.208 1 \$2.4 MINISISSIPPI 0 50 50 2 \$3.470 0 MINISISSIPPI 0 50 50 2 \$3.521 0 0 MINISISSIPPI 0 50 50 50 50 50 50 50 50 50 50 50 50 5   | MARION         | 0    | \$0  | 30               | \$12,378         | 0     | \$0        | 14                 | \$3,087            | 0                | \$0              |
| MISSISSIPPI 0 S0 10 S11.276 0 S0 12 S20.298 1 S2.4 MISSISSIPPI 0 S0 4 S995 0 S0 3 S240 0 MISSISSIPPI 0 S0 4 S995 0 S0 3 S240 0 MISSISSIPPI 0 S0 50 4 S995 0 S0 3 S240 0 MISSISSIPPI 0 S0 50 4 S995 0 S0 3 S240 0 MISSISSIPPI 0 S0 50 6 S1.330 0 S0 3 S240 0 MISSISSIPPI 0 S0 50 6 S1.330 0 S0 3 S240 0 MISSISSIPPI 0 S0 50 6 S1.330 0 S0 3 S240 0 MISSISSIPPI 0 S0 50 6 S1.330 0 S0 3 S240 0 MISSISSIPPI 0 S0 50 50 MISSISSIPPI 0 S0 MISSISSIPPI 0 S0 50 MISSISSIPPI 0 S0 MISSISSIPPI 0 MISSI  | MERCER         | 0    | \$0  | 1                | \$76             | 0     | \$0        | 11                 | \$2,275            | 0                | \$0              |
| MONITCAU  | MILLER         | 0    | \$0  | 17               | \$14,382         | 0     | \$0        | 24                 | \$6,238            | 1                | \$2,424          |
| MONROE   0   \$0   2   \$916   0   \$0   2   \$321   0  | MISSISSIPPI    | 0    | \$0  | 10               | \$11,276         | 0     | \$0        | 152                | \$20,298           | 1                | \$2,424          |
| MONTGOMERY   0   50   6   51,330   0   50   3   8407   0  | MONITEAU       | 0    | \$0  | 4                | \$956            | 0     | \$0        | 3                  | \$240              | 0                | \$0              |
| MORGAN  |                |      |      |                  | *                | _     |            |                    |                    | _                |                  |
| NEW MADRID    SO   16   |                | 0    |      | 6                | \$1,330          | _     |            |                    |                    | 0                | * -              |
| NEWTON    So  | MORGAN         | 0    |      | 7                | \$3,860          |       |            | 12                 |                    | •                | \$98             |
| NODAWAY   |                |      | · ·  |                  |                  | _     |            |                    | + -,               | _                | \$0              |
| OREGON ORAGE OSAGE OSAGE OSAGE OSAGE OSAGE OSAGE OSAGE OSO SO  |                | 0    |      | 28               |                  | _     |            | 478                | \$61,083           | 4                | \$11,802         |
| OSAGE 0 9 90 8 8 \$2,841 0 \$0 \$0 4 \$1,401 0 \$0 \$2ARK 0 0 \$0 4 \$8,280 0 0 \$0 21 \$3,130 2 \$2.30 \$2ARK 0 0 \$0 4 \$8,280 0 0 \$0 21 \$3,130 2 \$2.33 \$2ARK 0 0 \$0 50 169 \$33,015 1 \$1.30 2 \$2.33 \$2ARK 0 0 \$0 169 \$33,015 1 \$1.30 2 \$2.33 \$2ARK 0 0 \$0 169 \$33,015 1 \$1.30 2 \$2.33 \$2ARK 0 0 \$0 169 \$33,015 1 \$1.30 2 \$2.33 \$2ARK 0 0 \$0 169 \$33,015 1 \$1.30 2 \$2.33 \$2ARK 0 0 \$0 169 \$33,015 1 \$1.30 \$2ARK 0 0 \$0 120 \$3,439 0 \$0 14 \$950 0 \$2ARK 0 \$2.30 \$2ARK 0 0 \$0 120 \$3.34 \$2ARK 0 \$2ARK   |                | _    |      |                  | + ,              |       |            |                    | . ,                | _                | \$0              |
| DZARK   |                | _    |      |                  |                  | _     |            |                    |                    |                  | + , -            |
| PEMISCOT 0 \$0 \$0 28 \$34.424 0 \$0 \$0 168 \$33.015 1 \$1.31.3 PERRY 0 \$0 \$0 20 \$9.439 0 \$0 14 \$950 0 PETTIS 0 \$0 47 \$25.476 0 \$0 \$0 120 \$16.461 15 \$49.0 PHELPS 0 \$0 \$0 47 \$25.476 0 \$0 \$0 101 \$15.516 114 \$337.8 PHELPS 0 \$0 \$0 58 \$33.515 0 \$0 101 \$15.516 114 \$337.8 PHELPS 0 \$0 \$0 11 \$7.497 0 \$0 \$0 17 \$2.343 0 PLATTE 0 \$0 \$0 15 \$6.139 0 \$0 \$0 95 \$-51.299 2 \$21.9 POLK 0 \$0 \$0 \$11 \$57.697 0 \$0 \$0 35 \$2.900 141 \$464.4 POLK 0 \$0 \$0 \$13 \$17.983 0 \$0 \$0 95 \$-51.299 2 \$21.9 POLK 0 \$0 \$0 \$19 \$17.983 0 \$0 \$0 95 \$-52.290 141 \$464.4 PUTMAN 0 \$0 \$0 \$0 \$19 \$17.983 0 \$0 \$0 16 \$17.756 76 \$430.3 PUTMAN 0 \$0 \$0 \$0 \$17 \$15.6144 0 \$0 \$0 \$0 \$338 30 0 RALLS 0 \$0 \$0 \$17 \$15.6144 0 \$0 \$0 \$6 \$4.204 1 \$1.348 RAY 0 \$0 \$0 \$17 \$15.6144 0 \$0 \$0 \$6 \$4.204 1 \$1.348 RAY 0 \$0 \$0 \$17 \$15.6144 0 \$0 \$0 \$6 \$4.204 1 \$1.348 RAY 0 \$0 \$0 \$2 \$17.480 0 \$0 \$0 \$17 \$3.224 42 \$129.5 RIPLEY 0 \$0 \$0 20 \$17.480 0 \$0 \$0 \$4 \$6.426 0  ST. CHARLES 0 \$0 \$0 \$4 \$2.858 0 \$0 \$0 \$8 \$9.610 22 \$83.7 ST. CLAIR 0 \$0 \$0 \$4 \$2.858 0 \$0 \$0 \$8 \$9.610 22 \$83.7 ST. CLAIR 0 \$0 \$0 \$4 \$2.858 0 \$0 \$0 \$8 \$9.610 22 \$83.7 ST. CLAIR 0 \$0 \$0 \$0 \$15 \$7.700 0 \$0 \$0 \$15 \$7.10 \$2 \$83.7 ST. CLAIR 0 \$0 \$0 \$0 \$17 \$1.668 0 \$0 \$0 \$12 \$1.4941 41 \$162.4 STE. GENEWIEV 0 \$0 \$0 \$13 \$5.077 0 \$0 \$0 \$6 \$1.34941 41 \$162.4 STE. GENEWIEV 0 \$0 \$0 \$4 \$11.166 0 \$0 \$0 \$1 \$82 \$0 \$0 ST. CLAIR 0 \$0 \$0 \$4 \$11.166 0 \$0 \$0 \$1 \$83.00 \$0 ST. CLAIR 0 \$0 \$0 \$4 \$11.166 0 \$0 \$0 \$1 \$82 \$0 \$0 ST. LOUIS COUNTY 0 \$0 \$0 \$2 \$2.29.13 0 \$0 \$0 \$18 \$3.725 0 \$0 STANADOLP 0 \$0 \$0 \$13 \$5.077 0 \$0 \$0 \$6 \$13.749 \$2 \$2.55.1 SALINE 0 \$0 \$0 \$0 \$4 \$3.876 0 \$0 \$0 \$0 \$18 \$3.725 0 \$0 STANADOLP 0 \$0 \$0 \$13 \$5.077 0 \$0 \$0 \$6 \$13.749 \$2 \$2.55.1 SALINE 0 \$0 \$0 \$0 \$4 \$3.11.66 0 \$0 \$0 \$10 \$3.750 0 \$0 ST. CLAIR 0 \$0 \$0 \$0 \$4 \$3.11.66 0 \$0 \$0 \$10 \$3.179 \$2 \$2.51.1 SALANDON 0 \$0 \$0 \$4 \$3.11.66 0 \$0 \$0 \$10 \$3.779 \$2.20 \$3.750 \$0 ST. LOUIS COUNTY 0 \$0 \$0 \$3.65.29 \$0 \$0 \$0 \$10 \$3.779 \$0 \$0 \$0 \$10 \$3.779 \$0 \$0 \$0 \$10 \$3.779 \$0 \$0 \$0 \$10 \$3.779 \$0 \$0 \$0 \$10 \$3.779 \$0 \$0 \$0 \$10 \$3.779 \$0 \$0 \$0 \$10 \$3.779 \$0 \$0 \$0 \$10 \$3.779 \$0 \$0 \$0 \$10 \$3.779 \$0 \$0 \$0 \$10 \$3.779 \$0    |                | _    | T -  | 8                |                  | _     |            | ·                  |                    | _                | * -              |
| PERTY 0 \$0 \$0 20 \$9,439 0 \$0 14 \$950 0 \$0 PETTIS 0 \$0 \$0 47 \$25,476 0 \$0 \$0 120 \$16,661 15 \$48,0 PETTIS 0 \$0 \$0 47 \$25,476 0 \$0 \$0 120 \$16,661 15 \$48,0 PIKE 0 \$0 \$0 58 \$35,315 0 \$0 \$0 10 \$15,515 16 114 \$337,8 PIKE 0 \$0 \$0 11 \$7,497 0 \$0 \$0 77 \$2,343 0 \$0 PLATTE 0 \$0 \$0 11 \$7,497 0 \$0 \$0 77 \$2,343 0 \$0 PLATTE 0 \$0 \$0 11 \$7,497 0 \$0 \$0 95 \$-\$1,299 2 \$21,9 POLK 0 \$0 30 \$14,554 0 \$0 \$0 95 \$-\$1,299 2 \$21,9 POLK 0 \$0 \$0 30 \$14,554 0 \$0 \$0 35 \$2,290 141 \$464,4 PULASKI 0 \$0 \$0 19 \$17,983 0 \$0 16 \$1,756 76 \$430,3 PULMAN 0 \$0 \$0 0 \$0 0 \$0 0 \$0 16 \$1,756 76 \$430,3 PULMAN 0 \$0 \$0 0 \$0 0 \$0 0 \$0 0 \$0 22 \$2,060 0 \$0 RALLS 0 \$0 \$0 4 \$2,311 0 \$0 \$0 0 \$393 0 \$0 \$0 \$0 \$22 \$2,060 0 \$0 \$0 \$0 \$0 \$0 \$0 \$0 \$0 \$0 \$0 \$0 \$0  |                |      |      | 4                | \$8,280          | _     |            | 21                 | \$3,130            | 2                | \$2,340          |
| PETITIS 0 S   |                |      | · ·  |                  |                  | _     |            | 169                |                    | '                | \$1,320          |
| PHELPS  0 \$0 \$15 \$35,315 0 \$0 \$0 \$10 \$15,516 114 \$337,8 PIKE  0 \$0 \$11 \$7,497 0 \$0 \$0 7 \$2,343 0 PLATTE  0 \$0 \$0 \$15 \$6,139 0 \$0 \$0 75 \$2,343 0 POLK  0 \$0 \$0 \$15 \$6,139 0 \$0 \$0 \$7 \$2,343 0 POLK  0 \$0 \$0 \$19 \$17,983 0 \$0 \$0 \$35 \$2,900 \$141 \$464,4 PULASKI 0 \$0 \$0 \$19 \$17,983 0 \$0 \$16 \$1,766 76 \$430,3 PUTMAN 0 \$0 \$0 \$0 \$0 \$0 \$0 \$0 \$2 \$2,060 0  RALLS  0 \$0 \$0 \$4 \$2,311 0 \$0 \$0 \$3 \$333 0 \$0  RANDOLPH 0 \$0 \$0 \$17 \$16,144 \$0 \$0 \$0 \$6 \$4204 \$1 \$31,36  RAY 0 \$0 \$0 \$2 \$5,060 0 \$0 \$15 \$712 \$1 \$8,6  REYNOLDS  0 \$0 \$0 \$2 \$7,80 0 \$0 \$15 \$712 \$1 \$8,6  REYNOLDS  0 \$0 \$0 \$2 \$17,480 0 \$0 \$0 \$15 \$712 \$1 \$8,6  REYNOLDS  0 \$0 \$4 \$2,4858 0 \$0 \$0 \$4 \$2,4858  0 \$0 \$0 \$4 \$2,4858 0 \$0 \$0 \$10 \$750 0  ST. CHARLES  0 \$0 \$0 \$4 \$7,69 \$0 \$0 \$10 \$750 0  ST. FRANCOIS  0 \$0 \$0 \$15 \$7,705 0 \$0 \$0 \$12 \$14,941 \$41 \$162,4  STE-GENEVIEVE  0 \$0 \$0 \$15 \$7,705 0 \$0 \$0 \$12 \$14,941 \$41 \$162,4  STE-GENEVIEVE  0 \$0 \$0 \$13 \$5,077 0 \$0 \$0 \$42 \$2,913  SCOTLAND  0 \$0 \$0 \$4 \$11,165 0 \$0 \$0 \$1 \$8,000  SCOTLAND  0 \$0 \$0 \$4 \$11,165 0 \$0 \$0 \$1 \$8,000  SCOTLAND  0 \$0 \$0 \$2 \$2,913 0 \$0 \$0 \$1 \$8,000  SCOTLAND  0 \$0 \$0 \$3 \$3,976 0 \$0 \$0 \$1 \$8,000  STILDUIS ON \$0 \$0 \$3 \$3,976 0 \$0 \$0 \$1 \$3,725 0 \$10  STILDUIN ON \$0 \$0 \$1 \$3,370 0 \$0 \$1 \$1,700 0 \$0 \$1 \$1,700 0 \$0  STILDUIN ON \$0 \$0 \$1,90 \$1,165 0 \$0 \$0 \$1,90 \$1,712 \$2 \$25,100  STONE  0 \$0 \$0 \$0 \$0 \$0 \$0 \$0 \$0 \$0 \$0 \$0 \$0 \$0  |                | _    |      |                  |                  | _     |            |                    |                    |                  | * -              |
| PIKE  |                |      |      |                  |                  | _     |            |                    |                    |                  | \$48,079         |
| PLATTE  |                | -    |      |                  |                  | _     |            | 101                |                    |                  | \$337,834        |
| POLK  O  SO  SO  SO  SO  SO  SO  SO  SO  SO   |                |      |      |                  |                  |       |            | 7                  |                    |                  | \$0              |
| PULASKI 0 SO 19 \$17,983 0 \$0 \$16 \$1,756 76 \$430,3 PUTMAN 0 SO 0 \$0 0 \$0 0 \$0 22 \$2,060 0 RALLS 0 \$0 \$0 4 \$2,311 0 \$0 \$0 3 3 \$393 0 RANDOLPH 0 \$0 \$0 17 \$16,144 0 \$0 \$0 6 \$4,204 1 \$1,33 RAY 0 \$0 \$0 21 \$10,516 0 \$0 15 \$712 1 \$8,6 RAY 0 \$0 \$0 2 \$17,480 0 \$0 \$0 40 \$8,426 0 REYNOLDS 0 \$0 \$0 94 \$24,858 0 \$0 \$0 40 \$8,426 0 ST. CHARLES 0 \$0 \$0 94 \$24,858 0 \$0 \$0 38 \$8,101 22 \$83,7 ST. CLAIR 0 \$0 \$0 \$4 \$769 0 \$0 \$0 \$15 \$750 0 ST. CRANCOIS 0 \$0 \$0 \$15 \$7,705 0 \$0 \$10 \$750 0 ST. CRANCOIS 0 \$0 \$0 \$15 \$7,705 0 \$0 \$15 \$7,705 0 ST. CLOUS COUNTY 0 \$0 \$0 \$36 \$160,286 0 \$0 \$0 42 \$57,490 232 \$800,5 SCOTLAND 0 \$0 \$4 \$11,165 0 \$0 \$0 \$1 \$82 \$20 \$ SCOTTAND 0 \$0 \$4 \$11,165 0 \$0 \$0 \$1 \$82 \$20 \$ SCOTTAND 0 \$0 \$0 \$4 \$3,876 0 \$0 \$0 \$1 \$88,20 \$ SCOTTAND 0 \$0 \$0 \$4 \$3,876 0 \$0 \$0 \$1 \$82 \$20 \$ SCOTTAND 0 \$0 \$0 \$4 \$3,876 0 \$0 \$0 \$1 \$88,20 \$ SCOTTAND 0 \$0 \$0 \$4 \$3,876 0 \$0 \$0 \$1 \$88,20 \$ SCOTTAND 0 \$0 \$0 \$4 \$3,876 0 \$0 \$0 \$1 \$88,20 \$ SCOTTAND 0 \$0 \$0 \$4 \$3,876 0 \$0 \$0 \$1 \$88,20 \$ SCOTTAND 0 \$0 \$0 \$4 \$3,876 0 \$0 \$0 \$1 \$88,20 \$ SCOTTAND 0 \$0 \$0 \$4 \$3,876 0 \$0 \$0 \$1 \$1 \$82 \$0 \$ SCOTTAND 0 \$0 \$0 \$4 \$3,876 0 \$0 \$0 \$1 \$1 \$82 \$0 \$ SCOTTAND 0 \$0 \$0 \$4 \$3,876 0 \$0 \$0 \$1 \$1 \$82 \$0 \$ SCOTTAND 0 \$0 \$0 \$4 \$3,876 0 \$0 \$0 \$1 \$1 \$82 \$0 \$ SCOTTAND 0 \$0 \$0 \$4 \$3,876 0 \$0 \$0 \$1 \$1 \$82 \$0 \$ SCOTTAND 0 \$0 \$0 \$4 \$3,876 0 \$0 \$0 \$1 \$1 \$82 \$0 \$ SCOTTAND 0 \$0 \$0 \$4 \$3,876 0 \$0 \$0 \$1 \$1 \$1,712 2 \$25.1 \$ SHANNON 0 \$0 \$0 \$2 \$2,913 0 \$0 \$0 \$6 \$8,838 0 \$ STODDAD 0 \$0 \$0 \$4 \$3,876 0 \$0 \$0 \$1 \$1 \$1,712 2 \$25.1 \$ STONE 0 \$0 \$0 \$4 \$3,876 0 \$0 \$0 \$1 \$1 \$1,712 2 \$25.1 \$ STONE 0 \$0 \$0 \$4 \$3,876 0 \$0 \$0 \$1 \$1 \$1,712 2 \$25.1 \$ STONE 0 \$0 \$0 \$4 \$3,876 0 \$0 \$0 \$1 \$1 \$1,712 2 \$25.1 \$ STONE 0 \$0 \$0 \$4 \$3,876 0 \$0 \$0 \$1 \$1 \$1,712 2 \$25.1 \$ STONE 0 \$0 \$0 \$1 \$1,712 0 \$0 \$0 \$1 \$1 \$1,712 2 \$25.1 \$ STONE 0 \$0 \$0 \$0 \$0 \$0 \$0 \$0 \$0 \$0 \$0 \$0 \$0 \$   |                | _    |      |                  |                  | _     |            |                    |                    |                  | \$21,984         |
| PUTMAN 0 \$0 \$0 0 \$0 0 \$0 0 \$0 22 \$2,060 0 \$0 8ALLS 0 \$0 \$0 4 \$2,311 0 \$0 \$0 3 \$393 0 \$0 \$0 \$0 \$0 \$0 \$0 \$0 \$0 \$0 \$0 \$0 \$0 \$  | _              |      |      |                  |                  | _     |            |                    | . ,                |                  | \$464,434        |
| RALLS 0 \$0 \$0 4 \$2,311 0 \$0 \$0 3 \$3933 0 \$0 RANDOLPH 0 \$0 \$0 17 \$16,144 0 \$0 \$0 6 \$4,204 1 \$1,3 \$8,6 \$847 0 \$0 \$0 21 \$10,516 0 \$0 15 \$712 1 \$86,6 \$82 0 \$0 \$0 2 \$78 0 \$0 17 \$3,224 42 \$129,5 \$10,516 \$0 \$0 \$0 17 \$3,224 42 \$129,5 \$10,516 \$0 \$0 \$0 17 \$3,224 42 \$129,5 \$10,516 \$0 \$0 \$0 17 \$3,224 42 \$129,5 \$10,516 \$0 \$0 \$0 17 \$3,224 42 \$129,5 \$10,516 \$0 \$0 \$0 17 \$3,224 42 \$129,5 \$10,516 \$0 \$0 \$0 \$0 \$0 \$0 \$0 \$0 \$0 \$0 \$0 \$0 \$0   |                | _    |      | _                |                  | _     |            |                    |                    |                  | \$430,342        |
| RANDOLPH 0 \$0 \$0 17 \$16,144 0 \$0 \$0 6 \$4,204 1 \$13,3 RAY 0 \$0 \$0 21 \$10,516 0 \$0 15 \$712 1 \$8,6 REYNOLDS 0 \$0 2 \$78 0 \$0 \$0 17 \$3,224 42 \$129,5 REYNOLDS 0 \$0 \$0 2 \$78 0 \$0 \$0 17 \$3,224 42 \$129,5 REYNOLDS 0 \$0 \$0 20 \$17,480 0 \$0 40 \$6,426 0 \$0 \$17 \$3,224 42 \$129,5 REYNOLDS 0 \$0 \$0 \$0 40 \$6,426 0 \$0 \$17,480 \$0 \$0 \$0 40 \$6,426 \$0 \$0 \$17,480 \$0 \$0 \$0 40 \$6,426 \$0 \$0 \$17,480 \$0 \$0 \$0 40 \$6,426 \$0 \$0 \$17,480 \$0 \$0 \$0 40 \$6,426 \$0 \$0 \$17,480 \$0 \$0 \$0 \$0 \$0 \$0 \$0 \$0 \$0 \$0 \$10 \$750 \$0 \$17,57 \$1,5 |                |      |      | _                |                  | _     |            |                    |                    |                  |                  |
| RAY 0 \$0 \$0 21 \$10,516 0 \$0 15 \$712 1 \$8.6 REYNOLDS 0 \$0 \$0 2 \$78 0 \$0 \$0 17 \$3,224 42 \$129,5 RIPLEY 0 \$0 \$0 20 \$17,480 0 \$0 \$0 40 \$6,426 0 \$0 \$0 \$17 \$4,480 \$0 \$0 \$0 40 \$6,426 \$0 \$0 \$17 \$1,480 \$0 \$0 \$0 \$0 \$0 \$0 \$0 \$0 \$0 \$0 \$0 \$0 \$0   |                |      |      | -                |                  | _     |            |                    |                    | 0                | * -              |
| REYNOLDS 0 \$0 2 \$778 0 \$0 17 \$3,224 42 \$129,5 RIPLEY 0 \$0 \$0 20 \$17,480 0 \$0 \$0 40 \$6,426 0 ST. CHARLES 0 \$0 \$0 94 \$24,858 0 \$0 38 \$8,101 22 \$83,7 ST. CLAIR 0 \$0 \$0 4 \$769 0 \$0 10 \$750 0 ST. FRANCOIS 0 \$0 90 \$51,568 0 \$0 10 \$750 0 ST. FRANCOIS 0 \$0 90 \$51,568 0 \$0 125 \$14,941 41 \$162,4 STE.GENEVIEVE 0 \$0 15 \$7,705 0 \$0 3 \$389 0 ST. LOUIS COUNTY 0 \$0 366 \$160,286 0 \$0 432 \$57,490 232 \$800,5 SALINE 0 \$0 \$0 13 \$5,077 0 \$0 66 \$-\$134 558 \$161,5 SCHUYLER 0 \$0 \$0 13 \$5,077 0 \$0 66 \$-\$134 558 \$161,5 SCHUYLER 0 \$0 \$0 4 \$11,165 0 \$0 1 \$82 0 SCOTLAND 0 \$0 4 \$11,165 0 \$0 1 \$82 0 SCOTLAND 0 \$0 \$0 \$36,249 0 \$0 199 \$10,712 2 \$25,1 SHANNON 0 \$0 \$0 \$35,3876 0 \$0 \$0 \$5 \$705 0 STELBY 0 \$0 \$0 \$35 \$19,701 0 \$0 \$6 \$8,38 0 SHELBY 0 \$0 \$0 \$35 \$19,701 0 \$0 \$0 \$13 \$3,725 0 TANEY 0 \$0 \$0 \$4 \$33,262 0 \$0 \$0 \$13 \$3,725 0 TANEY 0 \$0 \$0 \$4 \$55,071 0 \$0 \$0 \$5 \$51,24 27 \$161,1 WARREN 0 \$0 \$0 \$4 \$53,492 0 \$0 \$0 \$14 \$3,725 0 TANEY 0 \$0 \$6 \$23,262 0 \$0 \$0 \$14 \$3,725 0 TANEY 0 \$0 \$6 \$23,262 0 \$0 \$0 \$14 \$3,725 0 TANEY 0 \$0 \$0 \$4 \$55,071 0 \$0 \$0 \$5 \$51,24 27 \$161,1 WARREN 0 \$0 \$0 \$4 \$55,071 0 \$0 \$0 \$5 \$51,24 27 \$161,1 WARREN 0 \$0 \$0 \$1 \$3,492 0 \$0 \$0 \$15 \$10,213 5 \$14,801 WASHINGTON 0 \$0 \$19 \$4,523 0 \$0 \$0 \$7 \$7,986 0 WAYNE 0 \$0 \$11 \$7,181 0 \$0 \$16,602 0 ST. LOUIS CITY 0 \$0 \$42,288 0 \$0 \$0 \$16,602 0 ST. LOUIS CITY 0 \$0 \$0 \$482 \$22,8781 0 \$0 \$0 \$70 \$36,714 10 \$28,20   |                | _    |      |                  |                  | _     |            |                    |                    | 1                | \$1,351          |
| RIPLEY 0 \$0 \$0 20 \$17,480 0 \$0 40 \$6,426 0 \$17,480 \$17,480 \$17,480 \$17,480 \$18,426 \$18,426 \$19,430 \$19  |                | _    |      |                  |                  | _     |            |                    |                    | '                | \$8,632          |
| ST. CHARLES         0         \$0         94         \$24,858         0         \$0         38         \$8,101         22         \$83,7           ST. CLAIR         0         \$0         4         \$769         0         \$0         10         \$750         0           ST. FRANCOIS         0         \$0         90         \$51,568         0         \$0         125         \$14,941         41         \$162,4           STE. GENEVIEVE         0         \$0         15         \$7,705         0         \$0         3         \$389         0           ST. LOUIS COUNTY         0         \$0         356         \$160,286         0         \$0         432         \$57,490         232         \$800,5           SALINE         0         \$0         13         \$5,077         0         \$0         66         -\$134         58         \$161,5           SCHUYLER         0         \$0         0         \$0         \$0         \$0         \$0         \$0         \$1         \$82         0           SCOTTAND         0         \$0         \$1,1165         \$0         \$0         \$1         \$82         0         \$0         \$1         \$82         0   |                | _    |      |                  |                  | _     |            |                    | ¥ = 1== ·          |                  |                  |
| ST. CLAIR         0         \$0         4         \$769         0         \$0         10         \$750         0           ST. FRANCOIS         0         \$0         90         \$51,568         0         \$0         125         \$14,941         41         \$162,4           STE.GENEVIEVE         0         \$0         15         \$7,705         0         \$0         3         \$389         0           ST. LOUIS COUNTY         0         \$0         356         \$160,286         0         \$0         432         \$57,490         232         \$800,5           SALINE         0         \$0         13         \$5,077         0         \$0         66         -\$134         58         \$161,5           SCHUYLER         0         \$0         0         \$0         0         \$0         1         \$82         0           SCOTLAND         0         \$0         4         \$11,165         0         \$0         1         \$82         0           SCOTT         0         \$0         50         \$36,249         0         \$0         109         \$10,712         2         \$25,1           SHANNON         0         \$0         \$0 <t< td=""><td> == .</td><td>_</td><td></td><td></td><td>, ,</td><td>_</td><td></td><td></td><td></td><td>_</td><td>\$0</td></t<>   | == .           | _    |      |                  | , ,              | _     |            |                    |                    | _                | \$0              |
| ST. FRANCOIS         0         \$0         90         \$51,568         0         \$0         125         \$14,941         41         \$162,4           STE. GENEVIEVE         0         \$0         15         \$7,705         0         \$0         3         \$389         0           ST. LOUIS COUNTY         0         \$0         356         \$160,286         0         \$0         432         \$57,490         232         \$800,5           SALINE         0         \$0         13         \$5,077         0         \$0         66         -\$134         58         \$161,5           SCHUYLER         0         \$0         0         \$0         0         \$0         0         \$0         1         \$6,9           SCOTLAND         0         \$0         4         \$11,165         0         \$0         1         \$82         0           SCOTT         0         \$0         50         \$36,249         0         \$0         109         \$10,712         2         \$25,1           SHANNON         0         \$0         2         \$2,913         0         \$0         36         \$6,838         0           SHELBY         0         \$0   |                | _    |      |                  |                  |       |            |                    | +-, -              |                  |                  |
| STE.GENEVIEVE         0         \$0         15         \$7,705         0         \$0         3         \$389         0           ST. LOUIS COUNTY         0         \$0         356         \$160,286         0         \$0         432         \$57,490         232         \$800,5           SALINE         0         \$0         13         \$5,077         0         \$0         66         -\$134         58         \$161,5           SCHUYLER         0         \$0         0         \$0         0         \$0         0         \$0         1         \$6,9           SCOTLAND         0         \$0         4         \$11,165         0         \$0         1         \$82         0           SCOTT         0         \$0         50         \$36,249         0         \$0         109         \$10,712         2         \$25,1           SHANNON         0         \$0         50         \$36,249         0         \$0         109         \$10,712         2         \$25,1           SHANNON         0         \$0         \$0         \$0         \$0         \$0         \$0         \$0         \$6,638         0           SHELBY         0         \$0 <td></td> <td>_</td> <td></td> <td>·</td> <td></td> <td>_</td> <td></td> <td></td> <td></td> <td></td> <td>\$0</td>  |                | _    |      | ·                |                  | _     |            |                    |                    |                  | \$0              |
| ST. LOUIS COUNTY         0         \$0         356         \$160,286         0         \$0         432         \$57,490         232         \$800,5           SALINE         0         \$0         13         \$5,077         0         \$0         66         -\$134         58         \$161,5           SCHUYLER         0         \$0         0         \$0         0         \$0         0         \$0         1         \$6,9           SCOTLAND         0         \$0         4         \$11,165         0         \$0         1         \$82         0           SCOTT         0         \$0         50         \$36,249         0         \$0         109         \$10,712         2         \$25,1           SHANNON         0         \$0         2         \$2,913         0         \$0         36         \$6,838         0           SHELBY         0         \$0         4         \$3,876         0         \$0         5         \$705         0           STODDARD         0         \$0         35         \$19,701         0         \$0         106         \$10,149         2         \$13,3           STONE         0         \$0         \$0   |                |      |      |                  | + - ,            | _     |            |                    | . ,                |                  |                  |
| SALINE         0         \$0         13         \$5,077         0         \$0         66         -\$134         58         \$161,5           SCHUYLER         0         \$0         0         \$0         0         \$0         0         \$0         1         \$6,9           SCOTLAND         0         \$0         4         \$11,165         0         \$0         1         \$82         0           SCOTLAND         0         \$0         4         \$11,165         0         \$0         1         \$82         0           SCOTLAND         0         \$0         50         \$36,249         0         \$0         109         \$10,712         2         \$25,1           SHANNON         0         \$0         2         \$2,913         0         \$0         36         \$6,838         0           SHELBY         0         \$0         4         \$3,876         0         \$0         5         \$705         0           STODDARD         0         \$0         35         \$19,701         0         \$0         136         \$18,763         13         \$27,0           SULLIVAN         0         \$0         \$0         \$0         \$0   |                | U    |      |                  |                  | _     |            | ŭ                  |                    |                  |                  |
| SCHUYLER         0         \$0         0         \$0         0         \$0         1         \$6,9           SCOTLAND         0         \$0         4         \$11,165         0         \$0         1         \$82         0           SCOTT         0         \$0         50         \$36,249         0         \$0         \$109         \$10,712         2         \$25,1           SHANNON         0         \$0         2         \$2,913         0         \$0         36         \$6,838         0           SHELBY         0         \$0         4         \$3,876         0         \$0         5         \$705         0           STODDARD         0         \$0         35         \$19,701         0         \$0         106         \$10,149         2         \$13,3           STONE         0         \$0         7         \$4,278         0         \$0         136         \$18,763         13         \$27,0           SULIVAN         0         \$0         0         \$0         \$0         14         \$17,959         6         \$27,4           TEXAS         0         \$0         34         \$15,430         0         \$0         142 </td <td></td> <td>_</td> <td>· ·</td> <td></td> <td></td> <td>_</td> <td></td> <td></td> <td></td> <td></td> <td></td>  |                | _    | · ·  |                  |                  | _     |            |                    |                    |                  |                  |
| SCOTLAND         0         \$0         4         \$11,165         0         \$0         1         \$82         0           SCOTT         0         \$0         50         \$36,249         0         \$0         109         \$10,712         2         \$25,1           SHANNON         0         \$0         2         \$2,913         0         \$0         36         \$6,838         0           SHELBY         0         \$0         4         \$3,876         0         \$0         5         \$705         0           STODDARD         0         \$0         35         \$19,701         0         \$0         106         \$10,149         2         \$13,3           STONE         0         \$0         7         \$4,278         0         \$0         136         \$18,763         13         \$27,0           SULIVAN         0         \$0         0         \$0         \$0         18         \$3,725         0           TANEY         0         \$0         26         \$23,262         0         \$0         104         \$17,959         6         \$27,4           TEXAS         0         \$0         34         \$15,430         0   |                |      |      |                  |                  |       |            |                    |                    |                  |                  |
| SCOTT         0         \$0         \$0         \$0         \$0         \$10,712         \$2         \$25,1           SHANNON         0         \$0         2         \$2,913         0         \$0         36         \$6,838         0           SHELBY         0         \$0         4         \$3,876         0         \$0         5         \$705         0           STODDARD         0         \$0         35         \$19,701         0         \$0         106         \$10,149         2         \$13,3           STONE         0         \$0         7         \$4,278         0         \$0         136         \$18,763         13         \$27,0           SULLIVAN         0         \$0         0         \$0         0         \$0         18         \$3,725         0           TANEY         0         \$0         26         \$23,262         0         \$0         104         \$17,959         6         \$27,4           TEXAS         0         \$0         34         \$15,430         0         \$0         142         \$22,582         4         \$16,4           VERNON         0         \$0         48         \$55,071         0  |                |      |      | -                | * -              |       |            | 1                  | ·                  |                  |                  |
| SHANNON         0         \$0         2         \$2,913         0         \$0         36         \$6,838         0           SHELBY         0         \$0         4         \$3,876         0         \$0         5         \$705         0           STODDARD         0         \$0         35         \$19,701         0         \$0         106         \$10,149         2         \$13,3           STONE         0         \$0         7         \$4,278         0         \$0         136         \$18,763         13         \$27,0           SULLIVAN         0         \$0         0         \$0         136         \$18,763         13         \$27,0           SULLIVAN         0         \$0         \$0         \$0         18         \$3,725         0           TANEY         0         \$0         26         \$23,262         0         \$0         104         \$17,959         6         \$27,4           TEXAS         0         \$0         34         \$15,430         0         \$0         142         \$22,582         4         \$16,4           VERNON         0         \$0         48         \$55,071         0         \$0         52   |                |      |      |                  |                  |       |            | 100                |                    | _                |                  |
| SHELBY         0         \$0         4         \$3,876         0         \$0         5         \$705         0           STODDARD         0         \$0         35         \$19,701         0         \$0         106         \$10,149         2         \$13,3           STONE         0         \$0         7         \$4,278         0         \$0         136         \$18,763         13         \$27,0           SULLIVAN         0         \$0         0         \$0         0         \$0         136         \$18,763         13         \$27,0           TEXAS         0         \$0         0         \$0         0         \$0         148         \$3,725         0           TEXAS         0         \$0         26         \$23,262         0         \$0         104         \$17,959         6         \$27,4           TEXAS         0         \$0         34         \$15,430         0         \$0         142         \$22,582         4         \$16,4           VERNON         0         \$0         48         \$55,071         0         \$0         5         \$5,124         27         \$161,1           WASHINGTON         0         \$0   |                | _    |      |                  |                  | _     |            |                    |                    |                  |                  |
| STODDARD         0         \$0         35         \$19,701         0         \$0         106         \$10,149         2         \$13,3           STONE         0         \$0         7         \$4,278         0         \$0         136         \$18,763         13         \$27,0           SULLIVAN         0         \$0         0         \$0         18         \$3,725         0           TANEY         0         \$0         26         \$23,262         0         \$0         104         \$17,959         6         \$27,4           TEXAS         0         \$0         34         \$15,430         0         \$0         142         \$22,582         4         \$16,4           VERNON         0         \$0         48         \$55,071         0         \$0         52         \$5,124         27         \$161,1           WARREN         0         \$0         12         \$3,492         0         \$0         5         \$519         1         \$1,6           WASHINGTON         0         \$0         52         \$22,865         0         \$0         27         \$7,986         0           WAYNE         0         \$0         11         \$7,181<  |                |      |      |                  |                  | _     |            |                    |                    |                  |                  |
| STONE         0         \$0         7         \$4,278         0         \$0         136         \$18,763         13         \$27,0           SULLIVAN         0         \$0         0         \$0         0         \$0         18         \$3,725         0           TANEY         0         \$0         26         \$23,262         0         \$0         104         \$17,959         6         \$27,4           TEXAS         0         \$0         34         \$15,430         0         \$0         142         \$22,582         4         \$16,4           VERNON         0         \$0         48         \$55,071         0         \$0         52         \$5,124         27         \$161,1           WARREN         0         \$0         12         \$3,492         0         \$0         5         \$519         1         \$1,6           WASHINGTON         0         \$0         52         \$22,865         0         \$0         27         \$7,986         0           WAYNE         0         \$0         19         \$4,523         0         \$0         37         \$4,691         2         \$6,2           WEBSTER         0         \$0   |                | _    |      |                  |                  | _     |            |                    |                    |                  |                  |
| SULLIVAN         0         \$0         0         \$0         0         \$0         18         \$3,725         0           TANEY         0         \$0         26         \$23,262         0         \$0         104         \$17,959         6         \$27,4           TEXAS         0         \$0         34         \$15,430         0         \$0         142         \$22,582         4         \$16,4           VERNON         0         \$0         48         \$55,071         0         \$0         52         \$5,124         27         \$161,1           WARREN         0         \$0         12         \$3,492         0         \$0         5         \$519         1         \$1,6           WASHINGTON         0         \$0         52         \$22,865         0         \$0         27         \$7,986         0           WAYNE         0         \$0         19         \$4,523         0         \$0         37         \$4,691         2         \$6,2           WEBSTER         0         \$0         11         \$7,181         0         \$0         115         \$18,213         5         \$14,8           WORTH         0         \$0   |                |      |      |                  |                  |       |            |                    |                    |                  |                  |
| TANEY         0         \$0         26         \$23,262         0         \$0         104         \$17,959         6         \$27,4           TEXAS         0         \$0         34         \$15,430         0         \$0         142         \$22,582         4         \$16,4           VERNON         0         \$0         48         \$55,071         0         \$0         52         \$5,124         27         \$161,1           WARREN         0         \$0         12         \$3,492         0         \$0         5         \$519         1         \$1,6           WASHINGTON         0         \$0         52         \$22,865         0         \$0         27         \$7,986         0           WAYNE         0         \$0         19         \$4,523         0         \$0         37         \$4,691         2         \$6,2           WEBSTER         0         \$0         11         \$7,181         0         \$0         115         \$18,213         5         \$14,8           WORTH         0         \$0         3         \$2,312         0         \$0         9         \$407         0           ST. LOUIS CITY         0         \$0 <td></td> <td></td> <td></td> <td></td> <td>. ,</td> <td></td> <td></td> <td></td> <td></td> <td></td> <td></td>   |                |      |      |                  | . ,              |       |            |                    |                    |                  |                  |
| TEXAS         0         \$0         34         \$15,430         0         \$0         142         \$22,582         4         \$16,4           VERNON         0         \$0         48         \$55,071         0         \$0         52         \$5,124         27         \$161,1           WARREN         0         \$0         12         \$3,492         0         \$0         5         \$519         1         \$1,6           WASHINGTON         0         \$0         52         \$22,865         0         \$0         27         \$7,986         0           WAYNE         0         \$0         19         \$4,523         0         \$0         37         \$4,691         2         \$6,2           WEBSTER         0         \$0         11         \$7,181         0         \$0         115         \$18,213         5         \$14,8           WORTH         0         \$0         3         \$2,312         0         \$0         9         \$407         0           WRIGHT         0         \$0         482         \$228,781         0         \$0         370         \$38,714         10         \$28,2   |                |      |      | -                | * -              |       |            | _                  |                    |                  | * -              |
| VERNON         0         \$0         48         \$55,071         0         \$0         52         \$5,124         27         \$161,1           WARREN         0         \$0         12         \$3,492         0         \$0         5         \$519         1         \$1,6           WASHINGTON         0         \$0         52         \$22,865         0         \$0         27         \$7,986         0           WAYNE         0         \$0         19         \$4,523         0         \$0         37         \$4,691         2         \$6,2           WEBSTER         0         \$0         11         \$7,181         0         \$0         115         \$18,213         5         \$14,8           WORTH         0         \$0         3         \$2,312         0         \$0         9         \$407         0           WRIGHT         0         \$0         482         \$228,781         0         \$0         370         \$38,714         10         \$28,2   |                | _    |      |                  |                  |       |            |                    |                    |                  |                  |
| WARREN         0         \$0         12         \$3,492         0         \$0         5         \$519         1         \$1,6           WASHINGTON         0         \$0         52         \$22,865         0         \$0         27         \$7,986         0           WAYNE         0         \$0         19         \$4,523         0         \$0         37         \$4,691         2         \$6,2           WEBSTER         0         \$0         11         \$7,181         0         \$0         115         \$18,213         5         \$14,8           WORTH         0         \$0         3         \$2,312         0         \$0         9         \$407         0           WRIGHT         0         \$0         12         \$9,887         0         \$0         60         \$16,602         0           ST. LOUIS CITY         0         \$0         482         \$228,781         0         \$0         370         \$38,714         10         \$28,2  |                | _    |      |                  |                  | _     |            |                    |                    |                  | ¥ ,              |
| WASHINGTON         0         \$0         52         \$22,865         0         \$0         27         \$7,986         0           WAYNE         0         \$0         19         \$4,523         0         \$0         37         \$4,691         2         \$6,2           WEBSTER         0         \$0         11         \$7,181         0         \$0         115         \$18,213         5         \$14,8           WORTH         0         \$0         3         \$2,312         0         \$0         9         \$407         0           WRIGHT         0         \$0         12         \$9,887         0         \$0         60         \$16,602         0           ST. LOUIS CITY         0         \$0         482         \$228,781         0         \$0         370         \$38,714         10         \$28,2  |                | _    |      |                  |                  | _     |            |                    |                    |                  | \$1,658          |
| WAYNE         0         \$0         19         \$4,523         0         \$0         37         \$4,691         2         \$6,2           WEBSTER         0         \$0         11         \$7,181         0         \$0         115         \$18,213         5         \$14,8           WORTH         0         \$0         3         \$2,312         0         \$0         9         \$407         0           WRIGHT         0         \$0         12         \$9,887         0         \$0         60         \$16,602         0           ST. LOUIS CITY         0         \$0         482         \$228,781         0         \$0         370         \$38,714         10         \$28,2  |                |      |      |                  |                  |       |            |                    |                    |                  |                  |
| WEBSTER         0         \$0         11         \$7,181         0         \$0         115         \$18,213         5         \$14,8           WORTH         0         \$0         3         \$2,312         0         \$0         9         \$407         0           WRIGHT         0         \$0         12         \$9,887         0         \$0         60         \$16,602         0           ST. LOUIS CITY         0         \$0         482         \$228,781         0         \$0         370         \$38,714         10         \$28,2  |                |      |      |                  |                  |       |            |                    |                    |                  | \$6,265          |
| WORTH         0         \$0         3         \$2,312         0         \$0         9         \$407         0           WRIGHT         0         \$0         12         \$9,887         0         \$0         60         \$16,602         0           ST. LOUIS CITY         0         \$0         482         \$228,781         0         \$0         370         \$38,714         10         \$28,2   |                |      |      |                  |                  |       |            |                    |                    |                  |                  |
| WRIGHT         0         \$0         12         \$9,887         0         \$0         60         \$16,602         0           ST. LOUIS CITY         0         \$0         482         \$228,781         0         \$0         370         \$38,714         10         \$28,2   |                |      |      |                  |                  | _     |            |                    |                    |                  |                  |
| ST. LOUIS CITY 0 \$0 482 \$228,781 0 \$0 370 \$38,714 10 \$28,2   |                |      |      |                  |                  |       |            |                    |                    |                  |                  |
|   |                | _    |      |                  |                  | _     |            |                    | -                  |                  |                  |
| HNVALID COUNTY I OI \$0I 14I \$5 433I OI \$0I 12I \$1 587I 1I \$10 5  | INVALID COUNTY | 0    |      | 14               | \$5,433          | 0     | \$0<br>\$0 | 12                 | \$1,587            | 10               | \$10,599         |

|                     | DISEASE MONT | DISEASE MGMT  | DME        | DME                  | EDODT CEDV | EPSDT SERV       | EDODE DEE  | EPSDT REF.             | EPSDT      | EPSDT      |
|---------------------|--------------|---------------|------------|----------------------|------------|------------------|------------|------------------------|------------|------------|
|                     | TRAINING     | TRAINING      | SERVICES   | SERVICES             | SCREENINGS |                  | _          | SERVICES               | TCM        | TCM        |
|                     | RECIPIENTS   | PAYMENTS      | RECIPIENTS | PAYMENTS             | RECIPIENTS | PAYMENTS         | RECIPIENTS | PAYMENTS               | RECIPIENTS | PAYMENTS   |
| STATE TOTAL         | 34           | \$914         | 27,739     | \$5,146,352          | 8,461      | \$765,098        | 48,901     | \$12,711,026           | 999        | \$110,000  |
| ADAIR               | 0            | \$0           | 228        | \$93,302             | 122        | \$18,200         | 596        | \$113,172              | 0          | \$0        |
| ANDREW              | 0            | \$0           | 68         | \$9,819              | 76         | \$5,055          | 253        | \$23,964               | 0          | \$0        |
| ATCHISON            | 0            | \$0           | 34         | \$4,143              | 17         | \$1,337          | 45         | \$3,475                | 0          | \$0        |
| AUDRAIN             | 0            | \$0           | 167        | \$32,914             | 8          | \$896            | 90         | \$58,999               | 1          | \$110      |
| BARRY               | 0            | \$0           | 224        | \$32,590             | 104        | \$11,462         | 631        | \$107,798              |            | \$0        |
| BARTON              | 0            | \$0           | 70         | \$10,116             | 50         | \$5,138          | 301        | \$49,887               | 2          | \$220      |
| BATES               | 0            | \$0           | 97         | \$9,763              | 0          | \$0              | 31         | \$18,118               |            | \$0        |
| BENTON              | 0            | \$0           | 171        | \$27,308             | 3          | \$379            | 46         | \$28,063               | 5          | \$550      |
| BOLLINGER           | 0            | \$0           | 143        | \$18,399             | 6          | \$489            | 326        | \$60,419               | 0          | \$0        |
| BOONE               | 0            | \$0           | 489        | \$103,244            | 38         | \$4,176          | 489        | \$323,117              | 10         | \$1,100    |
| BUCHANAN            | 0            | \$0           | 607        | \$111,955            | 755        | \$48,903         | 2,688      | \$356,761              | 5          | \$550      |
| BUTLER              | 0            | \$0           | 586        | \$66,009             | 13         | \$1,038          | 1,275      | \$275,271              | 0          | \$0        |
| CALDWELL            | 0            | \$0           | 45         | \$10,068             | 56         | \$5,775          | 165        | \$36,548               |            | \$110      |
| CALLAWAY            | 0            |               | 179        | \$32,380             | 8          | \$1,107          | 142        | \$43,017               | 0          | \$0        |
| CAMDEN              | 0            | \$0           | 195        | \$30,699             | 22         | \$2,516          | 130        | \$79,979               |            | \$0        |
| CAPE GIRARDEAU      | 4            | \$137         | 462        | \$81,388             | 59         | \$4,013          | 1,254      | \$224,765              |            | \$0        |
| CARROLL             | 0            | \$0           | 40         | \$9,914              | 23         | \$1,822          | 100        | \$29,283               |            | \$0        |
| CARTER              | 0            | \$0           | 113        | \$9,229              | 4          | \$478            | 211        | \$30,429               |            | \$0        |
| CASS                | 0            | \$0           | 245        | \$36,216             | 23         | \$2,203          | 236        | \$130,526              |            | \$5,500    |
| CEDAR               | 0            | \$0           | 113        | \$13,414             | 0          | \$0              | 35         | \$8,344                | 0          | \$0        |
| CHARITON            | 0            | \$0           | 45         | \$3,644              | 0          | \$0              | 26         | \$5,922                | 0          | \$0        |
| CHRISTIAN           | 1            | \$20          | 258        | \$59,198             | 537        | \$35,600         | 1,948      | \$417,998              |            | \$0        |
| CLARK               | 0            | \$0           | 42         | \$5,585              | 10         | \$611            | 192        | \$25,193               |            | \$0        |
| CLAY                | 0            | \$0           | 415        | \$85,124             | 43         | \$3,680          | 442        | \$297,036              |            | \$7,810    |
| CLINTON             | 2            | \$70          | 68         | \$15,478             | 76         | \$5,366          | 339        | \$81,293               |            | \$220      |
| COLE                | 0            | \$0           | 252        | \$66,090             | 18         | \$1,582          | 243        | \$141,370              |            | \$0        |
| COOPER              | 1            | \$17          | 73         | \$6,560              | 3          | \$344            | 36         | \$47,590               |            | \$0        |
| CRAWFORD            | 0            | \$0           | 217        | \$33,699             | 80         | \$8,604          | 453        | \$70,000               |            | \$0        |
| DALLAG              | 1            | \$13          | 51         | \$18,817             | 36         | \$2,920          | 217        | \$36,872               | 0          | \$0        |
| DALLAS              | 0            | <b>,</b> -    | 148        | \$18,498             | 43         | \$3,286          | 343        | \$59,062               |            | \$0        |
| DAVIESS             | 0            | \$0           | 38         | \$5,862              | 38         | \$3,044          | 193        | \$23,394               | 0          | \$0        |
| DEKALB              | 0            | \$0           | 58         | \$22,208             | 59         | \$3,702          | 200        | \$31,128               |            | \$220      |
| DENT                | 0            | \$0           | 204        | \$56,194             | 3          | \$228            | 312        | \$44,022               | 0          | \$0        |
| DOUGLAS             | 0            | \$0           | 147        | \$25,520             | 41         | \$2,880          | 391        | \$41,204               | 0          | \$0<br>\$0 |
| DUNKLIN<br>FRANKLIN | <u> </u>     | \$0<br>\$244  | 591        | \$72,653<br>\$74.109 | 7          | \$702<br>\$1.751 | 1,098      | \$152,177<br>\$140,424 |            | \$0        |
| GASCONADE           | 3            | \$211<br>\$95 | 332<br>82  | \$74,109             | 19<br>2    | + , -            | 183<br>37  | \$140,134<br>\$29,174  |            | \$0        |
| GENTRY              | 0            | \$95          |            | \$7,758              |            |                  |            | \$29,174               |            | \$0        |
| GREENE              | 1            | \$20          | 1,389      | \$291,018            |            | \$135,810        |            | \$1,258,976            |            |            |
| GRUNDY              | 0            | \$20          |            | \$7,017              |            | \$4,425          | 229        | \$26,505               |            | \$330      |
| HARRISON            | 0            |               |            | \$14,110             |            |                  |            | \$20,303               |            | \$0        |
| HENRY               | 3            |               | 148        | \$14,110             |            | -                | 62         | \$15,062               |            | \$110      |
| HICKORY             | 0            | \$0           |            | \$13,970             |            |                  | 182        | \$25.292               |            | \$330      |
| HOLT                | 0            |               |            | \$2,904              |            | \$1,451          | 83         | \$7,609                |            | \$0        |
| HOWARD              | 0            | \$0           |            | \$4,166              |            | \$294            | 33         | \$7,009                |            | \$110      |
| HOWELL              | 0            | \$0           |            | \$77,759             |            | \$13,777         | 1,063      | \$195,453              |            | \$0        |
| IRON                | 0            | ·             |            | \$16,127             |            | \$3,343          | 241        | \$48,534               |            | \$0        |
| JACKSON             | 1            | \$17          | 2,196      | \$538,168            |            | \$23,752         | 2,359      | \$1,123,273            |            | \$83,820   |
| JASPER              | 0            | \$0           | ,          | \$120,984            |            | \$101,237        | 3,155      | \$451,435              |            | \$330      |
| JEFFERSON           | 0            |               |            | \$122,031            | 35         |                  |            | \$200,301              |            | \$220      |
| JOHNSON             | 0            | \$0           |            | \$33,337             | 10         |                  | 89         | \$53,163               |            |            |
| KNOX                | 0            |               |            | \$4,984              |            | \$3,473          |            | \$10,588               |            | \$1,700    |
| LACLEDE             | 0            |               |            | \$38,863             | 2          | \$157            | 118        | \$112,431              |            | \$0        |
| LAFAYETTE           | 0            | \$0           |            | \$29,931             | 8          |                  |            | \$41,385               |            | \$770      |
| LAWRENCE            | 0            | \$0           |            | \$55,428             | 255        | \$21,234         | 1,108      | \$223,468              |            | \$0        |
| LEWIS               | 0            |               |            | \$6,200              |            |                  | 1,100      | \$15,705               |            |            |
| LINCOLN             | 0            |               |            | \$36,339             |            | -                |            | \$72,504               |            |            |
| LINCOLIN            | U            | \$0           | 225        | φ30,339              | 8          | φ/08             | 101        | φ1∠,504                | ı U        | ΦC         |

|                  | DISEASE MGMT | DISEASE MGMT    | DME      | DME               | EPSDT SERV               | EPSDT SERV        | EPSDT REF.       | EPSDT REF.           | EPSDT           | EPSDT           |
|------------------|--------------|-----------------|----------|-------------------|--------------------------|-------------------|------------------|----------------------|-----------------|-----------------|
|                  | TRAINING     | TRAINING        | SERVICES | SERVICES PAYMENTS | SCREENINGS<br>RECIPIENTS |                   |                  | SERVICES             | TCM             | TCM<br>PAYMENTS |
| LINN             | RECIPIENTS 0 | PAYMENTS<br>\$0 | 55       |                   | 3                        | PAYMENTS<br>\$382 | RECIPIENTS<br>37 | PAYMENTS<br>\$17,668 | RECIPIENTS<br>0 | \$0             |
| LIVINGSTON       | 0            | \$0             | 84       |                   | 51                       | \$6,616           | 199              | \$25,460             | 0               | \$0             |
| MCDONALD         | 0            | \$0             | 120      | + - ,             | 156                      | \$22,951          | 613              | \$76,957             | 0               |                 |
| MACON            | 0            | \$0             | 96       | + -,              | 4                        | \$507             | 51               | \$26,775             | 0               | \$0             |
| MADISON          | 0            | \$0             | 149      | , , -             | 4                        | \$563             | 143              | \$59,769             | _               |                 |
| MARIES           | 0            | \$0             | 54       | + -,              | 0                        | \$0               | 13               | \$32,420             | 0               |                 |
| MARION           | 0            | \$0             | 297      | \$40,985          | 0                        | \$0               | 129              | \$81,608             | 0               |                 |
| MERCER           | 0            | \$0             | 13       |                   | 2                        | \$262             | 41               | \$11,267             | 0               |                 |
| MILLER           | 0            | \$0             | 160      |                   | 8                        | \$768             | 73               | \$25,190             | _               |                 |
| MISSISSIPPI      | 1            | \$20            | 225      |                   | 3                        | \$219             | 281              | \$50,332             | 0               |                 |
| MONITEAU         | 0            | \$0             | _        | , , , ,           | 9                        | \$896             | 47               | \$8,914              | 1               | \$110           |
| MONROE           | 0            | \$0             | 57       |                   | 1                        | \$62              | 22               | \$20,135             | 0               |                 |
| MONTGOMERY       | 0            | \$0             | 66       | * / -             | 0                        | \$0               | 43               | \$5,356              | 0               |                 |
| MORGAN           | 0            | \$0             | 182      | \$16,033          | 6                        | \$634             | 69               | \$34,654             | 0               |                 |
| NEW MADRID       | 0            | \$0             | 287      | \$61,127          | 37                       | \$2,277           | 573              | \$97,887             | 0               | \$0             |
| NEWTON           | 1            | \$35            | 301      | \$70,463          | 467                      | \$56,449          | 1,509            | \$221,616            | 0               | \$0             |
| NODAWAY          | 0            | \$0             | 76       |                   | 45                       | \$5,474           | 146              | \$30,341             | 0               |                 |
| OREGON           | 0            | \$0             | 163      | + -,-             | 39                       | \$5,486           | 320              | \$42,215             | 0               |                 |
| OSAGE            | 0            | \$0             | 38       |                   | 2                        | \$124             | 23               | \$18,062             | 0               |                 |
| OZARK            | 0            | \$0             | 79       | \$24,573          | 47                       | \$4,279           | 229              | \$51,167             | 0               |                 |
| PEMISCOT         | 0            | \$0             | 293      | \$36,152          | 8                        | \$553             | 471              | \$85,500             | 0               | \$0             |
| PERRY            | 0            | \$0             | 77       | \$18,092          | 0                        | \$0               | 47               | \$21,628             | 0               | \$0             |
| PETTIS           | 1            | \$20            | 260      | \$57,559          | 23                       | \$2,176           | 140              | \$40,285             | 12              | \$1,320         |
| PHELPS           | 0            | \$0             | 286      | \$52,747          | 0                        | \$0               | 270              | \$109,476            | 2               | \$220           |
| PIKE             | 0            | \$0             | 142      | \$17,266          | 2                        | \$337             | 50               | \$36,009             | 0               | \$0             |
| PLATTE           | 0            | \$0             | 89       | \$9,631           | 14                       | \$1,032           | 136              | \$116,052            | 17              | \$1,870         |
| POLK             | 3            | \$37            | 234      | \$50,756          | 9                        | \$720             | 260              | \$89,925             | 4               | \$440           |
| PULASKI          | 0            | \$0             | 157      | \$32,158          | 6                        | \$587             | 181              | \$99,331             | 0               | \$0             |
| PUTMAN           | 0            | \$0             | 48       | \$13,112          | 7                        | \$859             | 83               | \$8,757              | 0               | \$0             |
| RALLS            | 0            | \$0             | 42       | \$5,593           | 0                        | \$0               | 30               | \$8,485              | 0               | \$0             |
| RANDOLPH         | 0            | \$0             | 282      | \$37,088          | 5                        | \$1,000           | 147              | \$45,581             | 0               | \$0             |
| RAY              | 1            | \$5             | 88       | \$11,256          | 3                        | \$245             | 37               | \$26,957             | 2               | \$220           |
| REYNOLDS         | 0            | \$0             | 101      | \$22,105          | 22                       | \$2,135           | 204              | \$72,144             | 0               | \$0             |
| RIPLEY           | 0            | \$0             | 280      | \$43,341          | 0                        | \$0               | 428              | \$81,618             | 0               | \$0             |
| ST. CHARLES      | 0            | \$0             | 382      | \$88,353          | 40                       | \$4,040           | 495              | \$519,308            | 0               | \$0             |
| ST. CLAIR        | 0            | \$0             | 66       | \$14,339          | 1                        | \$39              | 24               | \$3,536              | 0               | \$0             |
| ST. FRANCOIS     | 0            | \$0             | 619      | \$79,461          | 6                        | \$481             | 186              | \$86,751             | 1               | \$110           |
| STE.GENEVIEVE    | 0            | \$0             | 57       | \$12,398          | 4                        | \$494             | 41               | \$18,156             | 0               | \$0             |
| ST. LOUIS COUNTY | 0            | \$0             | 2,211    | \$424,955         | 174                      | \$15,385          | 1,618            | \$1,251,629          | 4               | \$440           |
| SALINE           | 0            | \$0             | 161      | \$34,326          | 9                        | \$867             | 90               | \$32,584             | 8               | \$880           |
| SCHUYLER         | 0            | \$0             | 30       | \$7,762           | 13                       | \$2,003           | 85               | \$9,361              | 0               | \$0             |
| SCOTLAND         | 0            | \$0             | 29       | \$32,618          | 2                        | \$186             | 84               | \$15,367             | 0               | \$0             |
| SCOTT            | 1            | \$39            | 484      | \$46,238          | 25                       | \$1,925           | 1,105            | \$170,308            | 0               | \$0             |
| SHANNON          | 0            | \$0             | 114      | \$38,484          | 17                       | \$2,010           | 178              | \$29,922             | 0               | \$0             |
| SHELBY           | 0            | \$0             | 50       | \$4,193           | 1                        | \$429             | 24               | \$4,427              | 0               | \$0             |
| STODDARD         | 3            | \$59            | 347      | \$63,954          | 9                        | \$433             | 653              | \$103,673            | 0               | \$0             |
| STONE            | 0            | \$0             | 162      | \$31,504          | 149                      | \$16,072          | 449              | \$92,501             | 0               | \$0             |
| SULLIVAN         | 0            | \$0             | 56       | \$7,895           | 24                       | \$3,348           | 117              | \$13,122             | 0               | \$0             |
| TANEY            | 0            | \$0             | 319      | \$65,916          | 341                      | \$43,762          | 1,011            | \$143,226            | 0               | \$0             |
| TEXAS            | 0            | \$0             | 227      | \$37,683          | 65                       | \$9,119           | 424              | \$69,807             | 0               | \$0             |
| VERNON           | 0            | \$0             | 161      | \$18,579          | 4                        | \$553             | 101              | \$29,092             | 2               | \$220           |
| WARREN           | 0            | \$0             |          | \$22,197          | 1                        | \$121             | 66               | \$49,885             | 0               | \$0             |
| WASHINGTON       | 1            | \$10            | 269      | \$42,608          | 2                        | \$183             | 80               | \$22,465             | 0               | \$0             |
| WAYNE            | 0            | \$0             | 216      | \$33,849          | 5                        | \$439             | 243              | \$56,027             | 0               |                 |
| WEBSTER          | 0            | \$0             |          | \$45,094          | 202                      | \$14,272          | 976              | \$141,374            | 0               |                 |
| WORTH            | 0            | \$0             | 13       | \$1,262           | 7                        | \$921             | 14               | \$806                | 0               |                 |
| WRIGHT           | 0            | \$0             |          | \$35,629          | 56                       | \$5,404           | 457              | \$91,764             | 0               |                 |
| ST. LOUIS CITY   | 0            | \$0             |          | \$337,676         | 103                      | \$11,998          | 791              | \$395,257            | 0               |                 |
| INVALID COUNTY   | 0            |                 |          |                   |                          | \$555             | 86               |                      |                 |                 |

|                  | FAMILY     | FAMILY               | FED QUAL    | FED QUAL              | HOME       | HOME               |            |                       |            |             |
|------------------|------------|----------------------|-------------|-----------------------|------------|--------------------|------------|-----------------------|------------|-------------|
|                  | PLANNING   | PLANNING             |             | HEALTH CLINIC         |            | HEALTH             | HOSPICE    | HOSPICE               | ICF/MR     | ICF/MR      |
|                  | RECIPIENTS | PAYMENTS             | RECIPIENTS  | PAYMENTS              | RECIPIENTS | PAYMENTS           | RECIPIENTS | PAYMENTS              | RECIPIENTS |             |
| STATE TOTAL      | 18,651     | \$1,823,004          | 26,041      | \$7,924,774           | 741        | \$381,559          | 3,272      | \$7,834,063           | 334        | \$6,768,713 |
| ADAIR            | 92         | \$14,293             | 376         | \$112,528             | 4          | \$1,247            | 5          | \$11,304              | 0          | \$0         |
| ANDREW           | 53         | \$7,208              | 141         | \$30,326              | 4          | \$1,003            | 17         | \$22,590              | 0          | \$0         |
| ATCHISON         | 18         | \$1,030              | 29          | \$10,326              | 0          | \$0                | 0          | \$0                   | 0          | \$0         |
| AUDRAIN          | 93         | \$6,906              | 183         | \$95,582              | 2          | \$1,053            | 15         | \$50,866              | 0          | \$0         |
| BARRY            | 128        | \$27,891             | 275         | \$91,605              | 1          | \$321              | 33         | \$74,457              | 0          | \$0         |
| BARTON           | 52         | \$2,584              | 55          | \$13,516              | 0          | \$0                | 7          | \$21,616              | 0          | \$0         |
| BATES            | 58         | \$2,541              | 60          | \$21,768              | 0          | \$0                | 11         | \$15,210              | 0          |             |
| BENTON           | 71         | \$10,140             | 64          | \$14,497              | 1          | \$473              | 16         | \$39,579              | 0          | \$0         |
| BOLLINGER        | 62         | \$6,276              | 271         | \$80,207              | 1          | \$2,748            | 5          | \$7,565               | 0          | \$0         |
| BOONE            | 394        | \$33,932             | 436         | \$106,049             | 7          | \$2,704            | 51         | \$108,251             | 0          | \$0         |
| BUCHANAN         | 351        | \$58,487             | 1,283       | \$259,490             | 48         | \$20,588           | 92         | \$238,708             | 0          | \$0         |
| BUTLER           | 277        | \$36,312             | 330         | \$119,853             | 11         | \$4,512            | 25         | \$42,680              | 28         | \$390,619   |
| CALDWELL         | 33         | \$3,202              | 140         | \$50,870              | 0          | \$0                | 10         | \$15,917              | 0          | \$0         |
| CALLAWAY         | 151        | \$14,309             | 87          | \$42,738              | 1          | \$341              | 15         | \$30,424              | 0          | \$0         |
| CAMDEN           | 114        | \$6,319              | 92          | \$22,373              | 3          | \$4,011            | 16         | \$29,291              | 0          | \$0         |
| CAPE GIRARDEAU   | 292        | \$22,736             | 515         | \$191,765             | 2          | \$1,103            | 50         | \$147,059             | 0          | \$0         |
| CARROLL          | 27         | \$3,082              | 37          | \$16,184              | 2          | \$1,054            | 16         | \$32,649              | 0          | \$0         |
| CARTER           | 43         | \$3,945              | 115         | \$43,008              | 3          | \$2,976            | 1          | \$275                 | 0          |             |
| CASS             | 305        | \$19,429             | 135         | \$32,829              | 6          | \$2,576            | 77         | \$184,247             | 0          | \$0         |
| CEDAR            | 61         | \$3,125              | 65          | \$11,185              | 3          | \$633              | 10         | \$1,317               | 0          | \$0         |
| CHARITON         | 39         | \$2,228              | 27          | \$9,587               | 1          | \$697              | 2          | \$7,278               | 0          | \$0         |
| CHRISTIAN        | 247        | \$35,992             | 286         | \$95,685              | 9          | \$4,423            | 28         | \$99,104              | 0          | \$0         |
| CLARK            | 28         | \$2,901              | 50          | \$16,281              | 3          | \$5,216            | 0          | \$0                   |            |             |
| CLAY             | 399        | \$28,249             | 235         | \$49,099              | 17         | \$9,466            | 84         | \$184,675             | 0          | \$0         |
| CLINTON          | 56         | \$2,565              | 60          | \$11,470              | 0          | \$0                | 16         | \$30,990              | 0          | \$0         |
| COLE             | 167        | \$12,732             | 191         | \$87,183              | 5          | \$1,748            | 28         | \$38,802              | 0          | \$0         |
| COOPER           | 64         | \$3,573              | 28          | \$11,124              | 0          | \$0                | 9          | \$21,580              | 0          | \$0         |
| CRAWFORD         | 121        | \$13,994             | 34          | \$9,239               | 4          | \$1,954            | 10         | \$54,434              | 0          | \$0         |
| DADE             | 34         | \$3,104              | 28          | \$15,138              | 1          | \$159              | 6          | \$6,324               | 0          |             |
| DALLAS           | 69         | \$5,721              | 106         | \$39,222              | 1          | \$312              | 15         | \$27,824              | 0          | \$0         |
| DAVIESS          | 35         | \$1,382              | 50          | \$14,339              | 0          | \$0                | 8          | \$15,457              | 0          | \$0         |
| DEKALB           | 32         | \$3,521              | 57          | \$12,799              | 1          | \$386              | 11         | \$28,204              | 0          | \$0         |
| DENT             | 89         | \$5,156              | 19          | \$6,340               | 5          | \$2,783            | 3          | \$7,148               |            | \$0         |
| DOUGLAS          | 79         | \$5,709              | 322         | \$87,075              | 1          | \$1,338            | 15         | \$26,111              | 0          | ,           |
| DUNKLIN          | 216        | \$54,693             | 333         | \$109,572             | 22         | \$10,650           | 32         | \$81,533              | 0          |             |
| FRANKLIN         | 338        | \$20,525             | 139         | \$33,047              | 14         | \$5,088            | 57         | \$118,747             | 0          | \$0         |
| GASCONADE        | 46         | \$2,771              | •           | \$7,767               |            | \$1,172            |            |                       |            | Ψ'          |
| GENTRY           | 26         | \$1,059              | 32          | \$5,175               |            | \$79               |            | \$7,159               |            |             |
| GREENE<br>GRUNDY | 963<br>37  | \$148,143<br>\$4,933 | 2,622<br>43 | \$791,715<br>\$11,047 |            | \$18,625<br>\$159  |            | \$536,130<br>\$26,146 |            |             |
| HARRISON         | 37         |                      | 17          | \$11,047<br>\$3,627   | 1          | \$159<br>\$397     | 8          |                       |            |             |
| HENRY            | 105        | \$2,062<br>\$6,906   | 116         | \$3,627<br>\$28,167   | 4          | \$397<br>\$2,735   | 25         | \$16,439<br>\$36,245  |            | \$(         |
| HICKORY          | 45         | \$9,767              | 131         | \$28,167              |            | \$2,735<br>\$4,143 |            | \$36,245<br>\$18,412  |            |             |
| HOLT             | 10         | \$4,889              | 46          | \$32,026<br>\$14,354  |            | \$664              | 0          | \$10,412              |            |             |
| HOWARD           | 36         | \$2,415              | 9           | \$2,976               |            | \$004              |            | \$13,503              |            |             |
| HOWELL           | 252        | \$15,001             | 452         | \$108,638             |            | \$1,481            | 15         | \$43,201              | 0          |             |
| IRON             | 58         | \$5,903              | 115         | \$44,274              |            | \$792              | 9          | \$40,782              |            |             |
| JACKSON          | 1,919      | \$208,534            | 3,093       | \$1,214,451           | 63         | \$38,153           | 375        | \$841,270             |            |             |
| JASPER           | 488        | \$46,960             | 689         | \$1,214,431           |            | \$2,730            | 51         | \$107,576             |            |             |
| JEFFERSON        | 605        | \$39,698             | 354         | \$118,285             |            | \$11,444           | 104        | \$219,416             |            |             |
| JOHNSON          | 137        | \$9,527              | 30          | \$5,877               | 1          | \$234              | 23         | \$55,503              |            |             |
| KNOX             | 17         | \$2,677              | 73          | \$22,392              | 0          | \$0                |            | \$0                   |            |             |
| LACLEDE          | 152        | \$9,687              | 128         | \$34,706              |            | \$1,805            | 29         | \$89,593              |            | \$0         |
| LAFAYETTE        | 93         | \$7,693              | 74          | \$11,590              |            | \$738              |            | \$93,406              |            |             |
| LAWRENCE         | 171        | \$29,481             | 115         | \$34,967              | 8          | \$4,745            |            | \$48,555              |            |             |
| LEWIS            | 37         | \$2,978              | 54          | \$14,250              |            | \$975              |            | \$555                 |            |             |
| · · · · •        | 176        | \$11,089             | 137         | \$32,703              |            | \$4,138            |            | \$62,771              |            | \$0         |

| PLANNING   PLANNING   PLANNING   PROPERTY   PAYMENTS   |                | EANULY             | EARAH V            | EED OUAL | EED OUAL | HOME           | ПОМЕ           |         |                  |        |            |
|---|----------------|--------------------|--------------------|----------|----------|----------------|----------------|---------|------------------|--------|------------|
| NEMBER   N  |                | FAMILY<br>PLANNING | FAMILY<br>PLANNING | FED QUAL | FED QUAL | HOME<br>HEALTH | HOME<br>HEALTH | HOSPICE | HOSPICE          | ICF/MR | ICE/MR     |
| LININGSTON   59   \$4,244   126   \$24,719   0   \$5   50   9   \$11,702   0   \$   \$  |                | _                  | _                  |          |          |                |                |         |                  |        |            |
| MCDONALD 91 \$7,205 243 \$861,38 4 \$5,797 7 \$14,169 0 \$  MACON 55 \$3,060 44 \$51,340 1 \$8020 1 \$844,265 0 \$  MADISON 52 \$3,080 42 \$18,730 2 \$14,61 21 \$802,065 0 \$  MADISON 52 \$3,380 42 \$18,730 2 \$14,61 21 \$802,065 0 \$  MADISON 132 \$57,77 91 \$33,741 1 \$10 \$62,065 0 \$  MARIES 31 \$1,728 1 \$87,77 91 \$33,741 1 \$10 9 25 \$55,504 0 \$  MARIER 96 \$59,840 27 \$12,282 3 \$18,717 20 \$85,504 0 \$  MILLER 96 \$59,840 27 \$12,282 3 \$18,717 20 \$85,504 0 \$  MILLER 98 \$59,840 27 \$12,282 3 \$18,717 20 \$85,504 0 \$  MILLER 98 \$59,840 27 \$12,282 3 \$18,717 20 \$85,504 0 \$  MILLER 98 \$59,840 27 \$12,282 3 \$18,717 20 \$85,504 0 \$  MILLER 98 \$59,840 27 \$12,282 3 \$18,717 20 \$85,504 0 \$  MILLER 98 \$59,840 27 \$12,282 3 \$18,717 20 \$85,504 0 \$  MILLER 98 \$59,840 27 \$12,282 3 \$18,717 20 \$85,504 0 \$  MILLER 98 \$59,840 27 \$12,282 3 \$18,717 20 \$85,504 0 \$  MONITOL 142 \$57,770 19 \$10,465 0 \$  MONITOL 25 \$2,282 2 \$10,465 0 \$  MONITOL 25 \$2,282 2 \$10,465 0 \$  MONITOL 27 \$12,824 2 \$  MONITOL 27 \$12,824 2 \$  MONITOL 27 \$12,824 2 \$  MONITOL 27 \$13,747 2 \$  MONITOL 28 \$2,287 3 \$  MONITOL 28 \$2,287 3 \$  MONITOL 28 \$2,280 1 \$  MONITOL 28 \$2,2  | LINN           | 42                 | \$2,619            | 38       | \$15,940 | 1              | \$312          | 3       | \$6,524          | 0      | \$0        |
| MACON 56 \$3,080 44 \$1,340 1 \$822 14 \$4,26 0 \$ \$ \$ \$ \$ \$ \$ \$ \$ \$ \$ \$ \$ \$ \$ \$ \$ \$   | LIVINGSTON     | 59                 | \$4,284            | 126      | \$24,719 | 0              | \$0            | 9       | \$18,702         | 0      | \$0        |
| MADISON   | MCDONALD       | 91                 | \$7,205            | 243      | \$66,138 | 4              | \$5,797        | 7       | \$14,159         | 0      | \$0        |
| MARIES 31 \$1,722 10 \$3,628 2 \$547 3 \$9,102 0 \$  MERCER 14 \$1,195 8 \$5,379 91 \$33,741 1 \$109 25 \$55,504 0 \$  MERCER 14 \$1,195 8 \$5,266 0 \$5,060 0 \$5 \$0 2 \$56,504 0 \$  MERCER 14 \$1,195 8 \$5,266 0 \$5,060 0 \$5 \$0 2 \$56,504 0 \$  MERCER 96 \$5,940 27 \$12,282 3 \$1,677 12 3 \$63,912 0 \$  MISSISSIPPI 88 \$5,766 69 \$27,110 2 \$1,668 8 \$12,166 0 \$  MISSISSIPPI 88 \$5,766 69 \$27,110 2 \$1,668 8 \$12,166 0 \$  MISSISSIPPI 88 \$5,766 69 \$27,110 2 \$1,668 8 \$12,166 0 \$  MISSISSIPPI 88 \$5,766 69 \$27,110 2 \$1,668 8 \$12,166 0 \$  MISSISSIPPI 88 \$5,766 69 \$27,110 2 \$1,668 8 \$12,166 0 \$  MISSISSIPPI 88 \$5,766 69 \$27,110 2 \$1,668 8 \$12,166 0 \$  MISSISSIPPI 88 \$5,766 69 \$27,110 2 \$1,668 8 \$12,166 0 \$  MISSISSIPPI 88 \$5,766 69 \$27,110 2 \$1,668 8 \$1,668 8 \$12,166 0 \$  MISSISSIPPI 88 \$5,766 69 \$27,110 2 \$1,668 8 \$1,668 8 \$12,166 0 \$  MISSISSIPPI 88 \$5,766 69 \$27,110 2 \$1,668 8 \$1,668 8 \$12,166 0 \$  MONTGOMERY 46 \$2,527 38 \$1,364 0 \$  MONTGOMERY 46 \$2,527 38 \$1,500 0 \$  MORGANA 70 \$5,200 67 \$17,347 2 \$1,000 1 \$  MORGANA 70 \$5,200 67 \$17,072 7 \$3,469 10 \$3,761 0 \$  NEWYTONI 189 \$26,647 234 \$500,214 3 \$1,786 59 \$12,749 0 \$  NEWYTONI 189 \$26,647 234 \$500,214 3 \$1,786 59 \$12,749 0 \$  NEWYTONI 189 \$26,647 234 \$500,214 3 \$1,786 59 \$12,749 0 \$  NEEVON 98 \$13,076 120 \$42,983 1 \$9001 15 \$40,675 0 \$  NEEVON 98 \$13,076 120 \$42,983 1 \$9001 15 \$40,675 0 \$  NEEVON 98 \$13,076 120 \$42,983 1 \$9001 15 \$40,675 0 \$  NEEVON 198 \$1,970 114 \$50,223 2 \$886 11 \$1,860 0 \$  NEEVON 98 \$13,076 120 \$42,983 1 \$9001 15 \$40,675 0 \$  NEEVON 198 \$1,970 114 \$50,223 2 \$886 11 \$1,860 0 \$  NEEVON 198 \$1,970 114 \$1,970 114 \$1,970 2 \$  NEEVON 198 \$1,970 114 \$1,970 114 \$1,970 2 \$  NEEVON 198 \$1,970 114 \$1,970 114 \$1,970 2 \$  NEEVON 198 \$1,970 114 \$1,970 114 \$1,970 2 \$  NEEVON 198 \$1,970 1   | MACON          | 54                 | \$3,060            | 44       | \$11,340 | 1              | \$623          | 14      | \$44,261         | 0      | \$0        |
| MARICON 132 \$8,737 91 \$33,741 1 \$100 25 \$55,504 0 \$ \$ \$ \$ \$ \$ \$ \$ \$ \$ \$ \$ \$ \$ \$ \$ \$ \$   | MADISON        | 52                 | \$3,389            | 42       | \$18,730 | 2              | \$1,451        | 21      | \$62,058         | 0      | \$0        |
| MERCER 14 \$1,195 B \$2,868 O \$ \$0 Z \$641 O \$ \$ MESSISPP 88 \$5,940 C 27 \$1,282 \$3 \$1,675 C 3 \$83,912 O \$ \$ MISSISSIPP 88 \$5,766 G 9 \$27,110 Z \$1,668 B \$12,165 O \$ \$ MISSISSIPP 88 \$5,766 G 9 \$27,110 Z \$1,668 B \$12,165 O \$ \$ MISSISSIPP 88 \$5,766 G 9 \$27,110 Z \$1,668 B \$12,165 O \$ \$ MISSISSIPP 88 \$5,766 G 9 \$27,110 Z \$1,668 B \$12,165 O \$ \$ MISSISSIPP 88 \$5,766 G 9 \$27,110 Z \$1,668 B \$12,165 O \$ \$ MISSISSIPP 88 \$5,766 G 9 \$27,110 Z \$1,668 B \$1,668 B \$12,165 O \$ \$ MISSISSIPP 88 \$5,766 G 9 \$27,110 Z \$1,668 B \$1,668 B \$1,246 D \$2,667 Z \$1,668 B \$  | MARIES         | 31                 | \$1,723            | 10       | \$3,628  | 2              | \$547          | 3       | \$9,192          | 0      | \$0        |
| MILLER 96 S.S.940 27 \$12,282 3 \$1,671 22 \$3,83,912 0 S.S. MILLER 96 S.S.780 27 \$12,282 3 \$1,671 22 \$3,688 B \$12,165 0 S.S. MILLER 95 S.S.780 6 60 S.Z.110 2 \$1,688 B \$12,165 0 S.S. MONITEAU 42 ST.770 19 \$13,480 2 \$1,513 16 \$33,770 0 S.S. MONITEAU 42 ST.770 19 \$13,480 2 \$1,513 16 \$33,770 0 S.S. MONITEAU 42 ST.770 19 \$13,480 0 \$0 10 \$32,226 2 S.S. MONITEAU 42 \$1,770 0 S.S. MONITEAU 46 \$2,577 38 \$10,485 0 \$0 10 \$10 \$33,770 0 S.S. MONITEAU 46 \$2,577 38 \$15,302 2 \$546 2 \$6 \$32,594 0 S.S. MONITEAU 47 \$1,520 1   | MARION         | 132                | \$8,737            | 91       | \$33,741 | 1              | \$109          | 25      | \$55,904         | 0      | \$0        |
| MISSISSIPPI 88 S.5.786 60 \$22.110 2 \$1.608 8 \$12.165 0 \$ \$ \$ \$ \$ \$ \$ \$ \$ \$ \$ \$ \$ \$ \$ \$ \$ \$   | MERCER         | 14                 | \$1,195            | 8        | \$2,869  | 0              | \$0            | 2       | \$641            | 0      | \$0        |
| MONTEAU 42 \$7,770 19 \$13,480 2 \$1,513 16 \$33,770 0 \$ \$ MONTEOMORNEC 30 \$2,228 2e \$10,485 0 \$0 10 \$8,462 0 \$ \$ MONTGOMERY 46 \$2,527 38 \$15,302 2 \$56.6 2e \$32,554 0 \$ \$ MONTGOMERY 76 \$2,527 38 \$15,302 2 \$56.6 2e \$32,554 0 \$ \$ MONTGOMERY 77 \$52,501 67 \$12,000 \$70,972 7 \$3,469 10 \$52,510 0 \$ \$ NEW MADRID 155 \$11,826 209 \$70,972 7 \$3,469 10 \$52,510 0 \$ \$ NEW MADRID 155 \$11,826 209 \$70,972 7 \$3,469 10 \$52,510 0 \$ \$ NEW MADRID 155 \$11,826 209 \$70,972 7 \$3,469 10 \$52,510 0 \$ \$ NEW MADRID 155 \$11,826 209 \$70,972 7 \$3,469 10 \$ \$37,612 0 \$ \$ NEW MADRID 155 \$11,826 209 \$70,972 7 \$3,469 10 \$ \$ \$20,760 0 \$ \$ NODAWAY 51 \$40,47 57 \$15,586 0 \$ 50 7 7 \$20,760 0 \$ \$ NODAWAY 51 \$40,47 57 \$15,586 0 \$ 50 7 7 \$20,760 0 \$ \$ NODAWAY 51 \$40,47 57 \$15,586 0 \$ 50 7 7 \$20,760 0 \$ \$ NODAWAY 51 \$40,47 57 \$15,586 0 \$ 50 7 7 \$20,760 0 \$ \$ NODAWAY 51 \$40,47 57 \$15,586 0 \$ 50 7 7 \$20,760 0 \$ \$ NODAWAY 51 \$40,47 57 \$15,586 0 \$ 50 7 7 \$20,760 0 \$ \$ NODAWAY 51 \$40,47 11 \$30,220 2 2 \$88,60 11 \$31,430 0 \$ \$ NODAWAY 51 \$40,47 11 \$30,220 2 2 \$88,60 11 \$31,430 0 \$ \$ NODAWAY 51 \$40,47 11 \$30,200 2 2 \$88,60 11 \$31,430 0 \$ \$ NODAWAY 51 \$40,47 11 \$30,400 0 \$ \$ NODAWAY 51 \$40,47 11 \$40,400 0 \$ \$ NODAWAY 51 \$40,400 0 \$ \$ NODAWAY 51 \$40,400 0 \$ \$ NODAWAY 51 \$40,400 0 \$ \$   | MILLER         | 96                 | \$5,940            | 27       | \$12,282 | 3              | \$1,671        | 23      | \$63,912         | 0      | \$0        |
| MONROCE 30 S 2.228  | MISSISSIPPI    | 88                 | \$5,786            | 69       | \$27,110 | 2              | \$1,668        | 8       | \$12,165         | 0      | \$0        |
| MONTGOMERY 46 \$2.527 39 \$1.50.02 2 \$446 26 \$32.594 0 \$ \$ \$ \$ \$ \$ \$ \$ \$ \$ \$ \$ \$ \$ \$ \$ \$ \$  | MONITEAU       | 42                 | \$7,770            | 19       | \$13,480 | 2              | \$1,513        | 16      | \$33,770         | 0      | \$0        |
| MORGAAN 70 \$5.201 67 \$17.347 2 \$1.204 12 \$26.102 0 \$  NORGAAN 70 \$5.201 67 \$17.347 2 \$1.204 12 \$26.102 0 \$  NEWTON 183 \$26.647 234 \$69.214 3 \$1.785 59 \$127.499 0 \$  NEWTON 183 \$26.647 234 \$69.214 3 \$1.785 59 \$127.499 0 \$  SORGON 96 \$13.678 120 \$4.247 3 \$16.566 0 \$0 \$0 7 \$28.756 0 \$  SORGON 96 \$13.678 120 \$4.247 0 \$51.566 0 \$  SORGON 96 \$13.678 120 \$4.247 0 \$52.867 1 \$  SOSAGE 14 \$609 15 \$4.407 0 \$0 \$0 \$5.23.675 0 \$  SOSAGE 14 \$609 15 \$4.407 0 \$0 \$0 \$5.23.675 0 \$  SOSAGE 14 \$609 17 \$4.407 0 \$0 \$0 \$5.23.675 0 \$  SOSAGE 14 \$609 17 \$14 \$30.223 2 \$566 11 \$51.438 0 \$  SEPRINGOT 121 \$24.474 167 \$60.262 16 \$6.905 3 \$8.349 0 \$  SEPRINGOT 121 \$24.474 167 \$60.262 16 \$6.905 3 \$8.349 0 \$  SEPRINGOT 121 \$24.474 160 \$27.826 1 \$22.83 \$8.77.902 0 \$  SEPRINGOT 17 \$11.124 46 \$31.806 6 \$3.906 2 \$  SEPRING 177 \$11.124 46 \$31.806 6 \$3.906 2 \$  SEPRING 177 \$11.124 46 \$31.806 6 \$3.906 2 \$  SEPRING 177 \$11.124 46 \$31.806 6 \$3.906 2 \$  SEPRING 177 \$11.124 46 \$31.806 6 \$3.906 2 \$  SEPRING 177 \$11.124 46 \$31.806 6 \$3.906 2 \$  SEPRING 179 \$5.111 \$  SEPRING 179 \$  SEPRING 179 \$5.111 \$  SEPRING 179   | MONROE         | 30                 | \$2,228            | 26       |          | 0              | \$0            | 10      | \$8,452          | 0      | \$0        |
| NEW MADRID  155  \$11,826  209  \$70,972  7  \$3,469  10  \$37,612  0  \$  \$57,612  0  \$57,0000  \$50,00000  \$50,0000  \$50,0000  \$50,0000  \$50,0000  \$50,0000  \$50,0000  \$50,00000  \$50,00000  \$50,00000  \$50,00000  \$50,00000  \$50,00000  \$50,00000  \$50,000000  \$50,000000  \$50,0000000  \$50,00000000  \$50,0000000000  | MONTGOMERY     |                    | \$2,527            |          | \$15,302 | 2              | \$546          | 26      | \$32,594         | 0      | \$0        |
| NEWTON 183 S26,647 234 S69,214 3 51,785 59 S127,499 0 \$ SPEGON 946 S13,678 120 \$42,983 1 \$901 15 \$49,678 0 \$ SPEGON 946 S13,678 120 \$42,983 1 \$901 15 \$49,678 0 \$ SPEGON 946 S13,678 120 \$42,983 1 \$901 15 \$49,678 0 \$ SPEGON 946 S13,678 120 \$42,983 1 \$901 15 \$49,678 0 \$ SPEGON 946 S13,678 120 \$44,070 0 \$0 5 5 \$28,256 0 \$ SPEGON 946 S13,678 120 \$44,070 0 \$0 5 5 \$22,675 0 \$ SPEGON 946 S179 1114 \$30,223 2 \$856 11 \$51,438 0 \$ SPEMISCOT 121 \$24,474 167 \$69,262 16 \$6,906 3 \$8,499 0 \$ SPEMISCOT 121 \$24,474 167 \$69,262 16 \$6,906 3 \$8,499 0 \$ SPERRY 63 \$4,812 42 \$10,655 0 \$0 \$0 21 \$66,676 0 \$ SPERRY 63 \$4,812 42 \$10,655 0 \$ SPERRY 177 \$11,724 84 \$31,808 8 \$3,964 22 \$43,344 0 \$ SPERRY 177 \$11,724 84 \$31,808 8 \$3,964 22 \$43,344 0 \$ SPERR 170 \$51,111 50 \$19,783 0 \$ SPER 171 \$11,80 \$6,929 52 \$9,773 3 \$1,536 22 \$55,888 0 \$ SPEL 171 \$11,80 \$6,929 52 \$9,773 3 \$1,536 22 \$55,888 0 \$ SPEL 171 \$11,80 \$6,929 52 \$9,773 3 \$1,536 22 \$55,888 0 \$ SPEL 171 \$11,80 \$6,929 52 \$9,773 3 \$1,536 22 \$55,888 0 \$ SPEL 171 \$1,93,934 \$ SPEL 171 \$1,94 \$4,94 \$1,94 \$   | MORGAN         | 70                 | \$5,201            | 67       | \$17,347 | 2              | \$1,204        | 12      | \$26,102         | 0      | \$0        |
| NODAWAY 5-1 \$4.047 57 \$16.586 0 \$0 7 \$28.766 0 \$ \$ PACOP \$ P  | NEW MADRID     | 155                | \$11,826           | 209      | \$70,972 | 7              | \$3,469        | 10      | \$37,612         | 0      | \$0        |
| DREGOON 98 \$13,876 120 \$42,983 1 \$901 15 \$49,676 0 \$  DSAGE 14 \$500 15 \$4,407 0 \$0 \$5 \$23,875 0 \$  DZARK 47 \$4,197 114 \$30,23 2 \$856 11 \$51,438 0 \$  SPEMISCOT 121 \$24,474 167 \$69,262 16 \$6,906 3 \$8,349 0 \$  SPERRY 63 \$4,812 42 \$10,656 0 \$0 \$2 21 \$86,876 0 \$  SPERRY 63 \$4,812 42 \$10,656 0 \$0 \$2 21 \$86,876 0 \$  SPETTIS 175 \$11,210 160 \$27,826 1 \$323 38 \$77,902 0 \$  SPETTIS 177 \$11,724 84 \$31,808 8 \$33,944 22 \$43,444 0 \$  SPICE 70 \$5,111 50 \$19,783 0 \$0 16 \$17,688 0 \$  SPICE 70 \$5,111 50 \$19,783 0 \$0 16 \$17,688 0 \$  SPICE 70 \$5,111 50 \$19,783 0 \$0 16 \$17,688 0 \$  SPICE 70 \$5,111 50 \$19,783 0 \$0 16 \$17,688 0 \$  SPICE 70 \$5,349 80 \$22,155 5 \$2,401 21 \$45,296 0 \$  SPICE 80,394 80 \$22,155 5 \$2,401 21 \$45,296 0 \$  SPILLASKI 112 \$80,331 91 \$22,816 5 \$1,881 19 \$47,761 0 \$  SPILLASKI 112 \$80,331 91 \$22,816 5 \$1,881 19 \$47,761 0 \$  SPILLASKI 112 \$80,331 91 \$22,816 5 \$1,881 19 \$47,761 0 \$  SPILLASKI 112 \$80,331 91 \$22,816 5 \$1,881 19 \$47,761 0 \$  SPILLASKI 31 \$1,683 20 \$8,961 1 \$318 3 \$8,907 0 \$  SPILLASKI 31 \$31,683 20 \$8,961 1 \$318 3 \$8,907 0 \$  SPILLASKI 31 \$31,683 20 \$8,961 1 \$318 3 \$8,907 0 \$  SPILLASKI 36 \$34,449 109 \$32,513 2 \$1,328 2 \$1,147 0 \$  SERVNOLDH 36 \$34,489 109 \$32,513 2 \$1,328 2 \$8,686 0 \$  SET CHARLES 518 \$34,576 376 \$96,996 13 \$5,726 75 \$141,556 5 \$1,147 0 \$  SET CHARLES 518 \$34,576 376 \$96,996 13 \$5,726 75 \$141,1565 5 \$1,121,33 \$  SET CLAIR 48 \$2,273 55 \$14,032 1 \$8,033 88 \$12,277 1 \$7,121,33 \$  SET CLAIR 48 \$2,273 55 \$14,039 1 \$3,448 1 \$1,66 18 \$29,000 0 \$  SET CHARLES 30 \$3,449 12 \$1,448 35,449 1 \$1,56 1 \$1,50 1 \$1  | NEWTON         | 183                | \$26,647           | 234      | \$69,214 | 3              | \$1,785        | 59      | \$127,499        | 0      | \$0        |
| DSAGE   14   \$609   15   \$4,407   0   \$0   \$   \$23,675   0   \$   \$   DSAGE   47   \$4,197   114   \$30,23   2   \$856   11   \$51,438   0   \$   PEMISCOT   121   \$24,474   167   \$69,262   16   \$6,905   3   \$8,349   0   \$   \$   DFERRY   63   \$4,812   42   \$10,665   0   \$0   21   \$66,676   0   \$   DFETRY   63   \$4,812   42   \$10,665   0   \$0   21   \$66,676   0   \$   DFETRS   176   \$511,210   160   \$27,866   1   \$323   \$77,902   0   \$   DFETRS   177   \$11,724   84   \$31,808   8   \$3,904   22   \$43,344   0   \$   DFETRS   77   \$11,724   84   \$31,808   8   \$3,904   22   \$43,344   0   \$   DFETRS   77   \$11,724   84   \$31,808   8   \$3,904   22   \$43,344   0   \$   DFETRS   77   \$11,724   84   \$31,808   8   \$3,904   22   \$43,344   0   \$   DFETRS   77   \$11,724   84   \$31,808   8   \$3,904   22   \$43,344   0   \$   DFETRS   77   \$11,724   84   \$31,808   8   \$3,904   22   \$43,344   0   \$   DFETRS   77   \$11,724   84   \$31,808   8   \$3,904   22   \$43,344   0   \$   DFETRS   78   \$44,344   0   \$   DFETRS   78   \$44,444   \$   DFETRS   78   \$44,4   | NODAWAY        | 51                 | \$4,047            | 57       | \$16,586 | 0              | \$0            | 7       | \$28,756         | 0      | \$0        |
| DZARK 47 S4,197 114 \$30,223 2 \$866 11 \$51,438 0 \$\$ PERRY 63 \$4,474 167 \$89,262 16 \$6,905 3 \$8,349 0 \$\$ PERRY 63 \$4,812 42 \$10,665 0 \$0 \$0 21 \$66,676 0 \$\$ PERTIS 176 \$11,270 160 \$27,826 11 \$323 38 \$77,902 0 \$\$ PERTIS 177 \$11,724 84 \$31,808 8 \$3,904 22 \$43,344 0 \$\$ PIRE 70 \$5,111 50 \$19,783 0 \$0 16 \$17,668 0 \$\$ PLATTE 118 \$6,909 52 \$9,773 3 \$1,556 22 \$56,888 0 \$\$ PLATTE 118 \$6,909 52 \$9,773 3 \$1,556 22 \$56,888 0 \$\$ PLATTE 118 \$8,031 91 \$23,816 5 \$1,881 19 \$47,761 0 \$\$ PULASKI 112 \$8,031 91 \$23,816 5 \$1,881 19 \$47,761 0 \$\$ RALLS 31 \$1,603 20 \$8,901 1 \$330 3 \$9,807 0 \$\$ RALLS 31 \$1,603 20 \$8,901 1 \$338 3 \$9,807 0 \$\$ RALLS 31 \$1,603 20 \$8,901 1 \$338 3 \$9,807 0 \$\$ RAY 61 \$2,628 18 \$4,796 3 \$3,887 30 \$962,205 0 \$\$ REYNOLDS 36 \$3,348 109 \$32,513 2 \$1,147 0 \$\$ REYNOLDS 36 \$34,409 121 \$42,788 6 \$3,308 2 \$\$ ST. CHARLES 518 \$34,576 376 \$96,990 11 \$566 7 \$2,0170 0 \$\$ ST. CHARLES 518 \$34,576 376 \$96,990 11 \$566 7 \$2,0170 0 \$\$ ST. CHARLES 518 \$34,576 376 \$96,990 11 \$566 7 \$2,0170 0 \$\$ ST. CHARLES 518 \$34,576 376 \$96,990 11 \$566 7 \$2,0170 0 \$\$ ST. CHARLES 518 \$34,576 376 \$96,990 11 \$566 7 \$2,0170 0 \$\$ ST. CHARLES 518 \$34,576 376 \$96,990 11 \$566 7 \$20,170 0 \$\$ ST. CHARLES 518 \$34,576 376 \$96,990 11 \$566 7 \$20,170 0 \$\$ ST. CHARLES 518 \$34,576 376 \$96,990 11 \$566 7 \$20,170 0 \$\$ ST. CHARLES 518 \$34,576 376 \$96,990 11 \$560 12 \$96,930 10 \$\$ ST. CHARLES 518 \$34,576 376 \$96,990 11 \$560 12 \$96,930 10 \$\$ ST. CHARLES 518 \$34,576 376 \$96,990 11 \$560 12 \$96,930 10 \$\$ ST. CHARLES 518 \$34,576 376 \$96,990 11 \$560 12 \$96,900 0 \$\$ ST. CHARLES 518 \$34,576 376 \$96,990 11 \$560 11 \$96,900 11 \$76 \$96,900 0 \$\$ ST. CHARLES 518 \$34,576 376 \$96,990 11 \$560 11 \$96,900 0 \$\$ ST. CHARLES 518 \$34,576 376 \$96,990 11 \$560 11 \$96,900 0 \$\$ ST. CHARLES 518 \$34,576 376 \$96,990 11 \$560 11 \$96,900 0 \$\$ ST. CHARLES 518 \$34,576 376 \$96,990 11 \$570 0 \$\$ ST. CHARLES 518 \$34,576 370 \$96,990 11 \$570 0 \$\$ ST. CHARLES 518 \$34,576 376 \$96,990 11 \$560 11 \$96,900 0 \$\$ ST. CHARLES 518 \$34,576 370 390 596,900 11 \$570 0 \$\$ ST. CHARLES 518 \$34,576 370 390 596,900 11 \$570 0 \$\$ ST.   | OREGON         | 98                 | \$13,678           | 120      | \$42,983 | 1              | \$901          | 15      | \$49,678         | 0      | \$0        |
| PEMISCOT 121 \$24.474 167 \$69.262 16 \$6.005 3 \$8.349 0 \$ \$PETRYY 63 \$4.812 42 \$10.655 0 \$0 \$0 21 \$66.876 0 \$.\$ \$PETRIS 175 \$11.210 160 \$27.826 1 \$32.3 38 \$77.602 0 \$.\$ \$PETRIS 175 \$11.210 160 \$27.826 1 \$32.3 38 \$77.602 0 \$.\$ \$PETRIS 177 \$11.724 84 \$31.605 0 \$0 \$0 16 \$17.606 0 \$.\$ \$7.826 1 \$3.323 38 \$77.602 0 \$.\$ \$PETRIS 177 \$11.724 84 \$31.808 8 \$3.964 22 \$43.344 0 \$.\$ \$PHELPS 177 \$51.1724 84 \$31.808 8 \$3.964 22 \$43.344 0 \$.\$ \$PHELPS 177 \$11.724 84 \$31.808 8 \$3.964 22 \$43.344 0 \$.\$ \$PETRIS 18 \$6.029 5 \$2 \$9.773 3 \$15.36 22 \$56.888 0 \$.\$ \$POLK 95 \$8.394 80 \$22.155 5 \$2.401 21 \$45.296 0 \$.\$ \$POLK 95 \$8.394 80 \$22.155 5 \$2.401 21 \$45.296 0 \$.\$ \$PULASKI 112 \$80.031 91 \$23.816 5 \$1.881 19 \$47.761 0 \$.\$ \$A7.814 0 \$.\$ \$PULASKI 112 \$80.031 91 \$23.816 5 \$1.881 19 \$47.761 0 \$.\$ \$A7.814 0 | OSAGE          |                    | \$609              |          |          | _              |                | _       |                  | _      | \$0        |
| PERRY 63 \$4.812 42 \$10.655 0 \$0 21 \$66.876 0 \$\$ PPETTS 175 \$11,210 160 \$27.826 1 \$323 38 \$77.902 0 \$\$ PPHELPS 177 \$11,724 84 \$31.808 8 \$3,964 22 \$43.344 0 \$\$ PPHELPS 177 \$11,724 84 \$31.808 8 \$3,964 22 \$43.344 0 \$\$ PPHELPS 70 \$5,111 50 \$19.783 0 \$0 50 16 \$17.668 0 \$\$ PPLATTE 1118 \$6,929 52 \$9.773 3 \$1,536 22 \$55.888 0 \$\$ PPULATE 1118 \$6,929 52 \$9.773 3 \$1,536 22 \$55.888 0 \$\$ PPULASKI 1112 \$6,031 91 \$23.816 5 \$18.401 19 \$47.761 0 \$\$ PPULASKI 1112 \$6,031 91 \$23.816 5 \$18.81 19 \$47.761 0 \$\$ PPULMAN 22 \$8.364 49 \$10,235 1 \$156 0 \$0 \$0 0 \$\$ PUTMAN 22 \$8.364 49 \$10,235 1 \$156 0 \$0 \$0 0 \$\$ PUTMAN 22 \$8.364 49 \$10,235 1 \$156 0 \$0 \$0 0 \$\$ PUTMAN 22 \$8.364 49 \$10,235 1 \$156 0 \$0 \$0 0 \$\$ PUTMAN 22 \$8.364 49 \$10,235 1 \$318 3 \$9,607 0 \$\$ RALLS 31 \$1,663 20 \$8,961 1 \$338 3 \$9,607 0 \$\$ RANDOLPH 92 \$10,146 46 \$12,609 1 \$393 31 \$41,047 0 \$\$ RAY 61 \$2,628 18 \$4.796 3 \$8,367 30 \$62,205 0 \$\$ REYNOLDS 36 \$3,448 109 \$32,513 2 \$13,22 \$1,122 \$1,147 0 \$\$ REYNOLDS 36 \$3.483 109 \$32,513 2 \$13,22 \$2 \$1,147 0 \$\$ ST. CHARLES 518 \$34,576 376 \$95,996 13 \$57,26 75 \$141,556 51 \$1,113,33 ST. FRANCOIS 309 \$15,731 153 \$42,762 23 \$9,533 66 \$162,894 0 \$\$ ST. CHARLES 40 \$18,4724 1,489 \$374,180 96 \$41,869 479 \$1,217,716 175 \$3,402,575 ST. GLARR 48 \$2,273 55 \$14,032 1 \$556 7 \$20,170 0 \$\$ ST. GENEVIEVE 75 \$4,478 1,489 \$374,180 96 \$41,869 479 \$1,217,716 175 \$3,402,575 SCHUYLER 30 \$2,324 71 \$19,309 1 \$78 0 \$0 \$0 \$0 \$\$ SCHUYLER 30 \$2,324 71 \$19,309 1 \$78 0 \$0 \$0 \$0 \$\$ SCOTLAND 15 \$1,177 47 \$10,325 0 \$0 \$0 \$2 \$6,633 0 \$0 \$2,205 0 \$\$ SCOTLAND 15 \$1,177 47 \$10,325 0 \$0 \$0 \$2 \$6,633 0 \$0 \$2,205 0 \$\$ STODDARD 163 \$31,164 350 \$12,460 11 \$2,233 29 \$78,537 0 \$\$ STODDARD 163 \$31,164 350 \$12,460 11 \$2,233 29 \$78,537 0 \$\$ STODDARD 163 \$31,164 350 \$12,460 11 \$2,233 29 \$78,537 0 \$\$ STODDARD 163 \$31,164 350 \$12,460 11 \$2,233 29 \$78,537 0 \$\$ STODDARD 163 \$31,164 350 \$12,460 11 \$2,233 29 \$78,537 0 \$\$ STODDARD 163 \$31,164 350 \$12,460 11 \$2,233 29 \$78,637 0 \$\$ STODDARD 163 \$31,164 350 \$12,460 11 \$2,233 29 \$78,637 0 \$\$ STODDARD 163 \$31,164 350 \$31,460 11 \$2,233 29 \$78,637 0 \$  | OZARK          | 47                 | \$4,197            | 114      | \$30,223 | 2              | \$856          | 11      | \$51,438         | 0      | \$0        |
| PETTIS 175 \$11,210 160 \$27,826 1 \$322 38 \$77,902 0 \$ \$ PHELPS 177 \$11,724 84 \$31,808 8 \$3,964 22 \$43,344 0 \$ \$ PHELPS 177 \$11,724 84 \$31,808 8 \$3,964 22 \$43,344 0 \$ \$ \$ PHELPS 177 \$51,1724 84 \$31,808 8 \$3,964 22 \$43,344 0 \$ \$ \$ PHELPS 178 \$6,929 52 \$9,773 3 \$1,536 22 \$55,888 0 \$ \$ \$ POLK 95 \$3,934 88 \$22,155 5 \$2,401 21 \$45,296 0 \$ \$ \$ PULASKI 112 \$8,031 91 \$23,816 5 \$1,881 19 \$47,761 0 \$ \$ \$ \$ \$ \$ \$ \$ \$ \$ \$ \$ \$ \$ \$ \$ \$ \$   | PEMISCOT       | 121                | \$24,474           | 167      | \$69,262 | 16             | \$6,905        | 3       | \$8,349          | 0      | \$0        |
| PHELPS 177 \$11.724 84 \$31.808 8 \$3,964 22 \$43.344 0 \$5 PIKE 70 \$5.111 50 \$19.783 0 \$0 \$0 16 \$17.668 0 \$0 \$5 PIKTE 70 \$5.111 50 \$19.783 0 \$0 \$1.6 \$17.668 0 \$0 \$5 PIKTE 118 \$6.929 52 \$9.773 0 \$1.536 22 \$55.888 0 \$5 PIKTE 118 \$6.929 52 \$9.773 0 \$1.536 22 \$55.888 0 \$5 PIKTE 118 \$6.929 52 \$9.773 0 \$1.536 22 \$55.888 0 \$5 PIKTE 118 \$6.929 52 \$9.773 0 \$1.536 22 \$55.888 0 \$5 PIKTE 112 \$9.031 91 \$23.816 5 \$1.881 19 \$47.761 0 \$5 PIKTE 112 \$9.031 91 \$23.816 5 \$1.881 19 \$47.761 0 \$5 PIKTE 112 \$9.031 91 \$23.816 5 \$1.881 19 \$47.761 0 \$5 PIKTE 113 \$1.683 20 \$8.961 1 \$1.556 0 \$0 \$0 \$0 \$5 PIKTE 113 \$1.683 20 \$8.961 1 \$1.556 0 \$0 \$0 \$0 \$5 PIKTE 113 \$1.683 20 \$8.961 1 \$1.556 0 \$0 \$0 \$0 \$5 PIKTE 113 \$1.683 20 \$8.961 1 \$1.558 0 \$50.70 \$5 PIKTE 113 \$1.683 20 \$8.961 1 \$1.558 0 \$50.70 \$5 PIKTE 113 \$1.683 20 \$8.961 1 \$1.558 0 \$50.70 \$5 PIKTE 113 \$1.683 20 \$8.961 1 \$1.558 0 \$50.70 \$5 PIKTE 113 \$1.683 20 \$8.961 1 \$1.558 0 \$50.70 \$5 PIKTE 113 \$1.683 20 \$8.961 1 \$1.558 0 \$50.70 \$5 PIKTE 113 \$1.683 20 \$8.961 1 \$1.558 0 \$50.70 \$5 PIKTE 113 \$1.683 1 \$1.68  | PERRY          | 63                 | \$4,812            | 42       | \$10,655 | 0              | \$0            | 21      | \$66,876         | 0      | \$0        |
| PIREE 70 \$5.111 50 \$19,783 0 \$0 \$16 \$17,688 0 \$\$ POLATTE 118 \$6,929 52 \$9,773 3 \$1,535 22 \$55,888 0 \$\$ POLK 98 \$8,394 80 \$22,155 5 \$2,401 21 \$45,296 0 \$\$ POLK 98 \$8,394 80 \$22,155 5 \$2,401 21 \$45,296 0 \$\$ PULASKI 112 \$8,031 91 \$23,816 5 \$1,881 19 \$47,761 0 \$\$ PULASKI 112 \$8,031 91 \$23,816 5 \$1,881 19 \$47,761 0 \$\$ PULTMAN 22 \$8,364 49 \$10,235 1 \$156 0 \$0 \$0 0 \$\$ RALLS 31 \$1,683 20 \$8,961 1 \$318 3 \$8,807 0 \$\$ RALLS 31 \$1,683 20 \$8,961 1 \$318 3 \$8,807 0 \$\$ RANDOLPH 92 \$10,145 46 \$12,809 1 \$393 13 \$41,047 0 \$\$ RANDOLPH 92 \$10,145 46 \$12,809 1 \$393 13 \$41,047 0 \$\$ REYNOLDS 36 \$3,448 109 \$32,513 2 \$1,328 2 \$1,147 0 \$\$ REYNOLDS 36 \$3,448 109 \$32,513 2 \$1,328 2 \$1,147 0 \$\$ REYNOLDS 36 \$3,448 109 \$32,513 2 \$1,328 2 \$1,147 0 \$\$ ST. CHARLES 518 \$34,576 376 \$96,996 13 \$5,726 5 \$14,1556 51 \$1,12,33 ST. CHARLES 518 \$34,576 376 \$96,996 13 \$5,726 75 \$141,556 51 \$1,12,33 ST. CHARLES 518, \$34,576 376 \$96,996 13 \$5,726 75 \$141,556 51 \$1,121,33 ST. CHARLES 518, \$34,576 376 \$96,996 13 \$5,726 75 \$141,556 51 \$1,121,33 ST. CHARLES 518, \$34,576 376 \$99,996 13 \$78 5 \$13,232 0 \$\$ ST. ECHOVIEVE 75 \$4,878 17 \$6,999 1 \$78 5 \$13,232 0 \$\$ ST. CHARLES 518, \$34,576 376 \$99,996 1 \$78 5 \$13,232 0 \$\$ ST. CHARLES 518, \$34,576 376 \$99,996 1 \$78 5 \$13,232 0 \$\$ ST. CHARLES 518, \$34,576 376 \$99,996 1 \$78 5 \$13,232 0 \$\$ ST. CHARLES 518, \$34,576 376 \$99,996 1 \$78 5 \$13,232 0 \$\$ ST. CHARLES 518, \$34,576 376 \$99,996 1 \$78 5 \$13,232 0 \$\$ ST. CHARLES 518, \$34,576 376 \$99,996 1 \$78 5 \$13,232 0 \$\$ ST. CHARLES 518, \$34,576 376 \$99,996 1 \$78 5 \$13,232 0 \$\$ ST. CHARLES 518, \$34,576 376 \$99,996 1 \$78 5 \$13,232 0 \$\$ ST. CHARLES 518, \$34,576 376 \$99,996 1 \$78 5 \$1,217,716 175 \$3,402,57 ST. CHARLES 518, \$34,576 376 \$99,996 1 \$78 5 \$1,217,716 175 \$3,402,57 ST. CHARLES 518, \$34,576 376 \$99,996 1 \$78 5 \$1,217,716 175 \$3,402,57 ST. LOUIS COUNTY 2 2,087 \$1,522 14 \$2,486 0 \$5,099 0 \$\$ ST. LOUIS COUNTY 2 2 \$1,522 14 \$2,486 0 \$5,099 0 \$\$ ST. LOUIS ST. LOUIS 31,486 0 \$3,100 14 \$26,366 0 \$\$ ST. LOUIS ST. LOUIS 114 \$1,500 9 \$1,500 9 \$1,500 9 \$1,500 9 \$1,500 9 \$1,500 9 \$1,500 9   | PETTIS         | 175                | \$11,210           | 160      | \$27,826 | 1              | \$323          | 38      | \$77,902         | 0      | \$0        |
| PLATTE 118 \$6,929 52 \$9,773 3 \$1,536 22 \$55,888 0 \$\$ POLK 95 \$8,394 60 \$22,155 6 \$2,401 21 \$45,296 0 \$\$ PULASKI 1112 \$8,031 91 \$23,3816 5 \$1,881 19 \$47,761 0 \$\$ PULTMAN 22 \$8,334 49 \$10,235 1 \$166 0 \$0 \$0 0 \$\$ PUTMAN 22 \$8,364 49 \$10,235 1 \$166 0 \$0 \$0 0 \$\$ RANDOLPH 92 \$10,145 46 \$12,809 1 \$333 13 \$41,047 0 \$\$ RANDOLPH 92 \$10,145 46 \$12,809 1 \$333 13 \$41,047 0 \$\$ RAY 61 \$2,628 18 \$4,796 3 \$3,867 30 \$62,205 0 \$\$ RAY 61 \$2,628 18 \$4,796 3 \$3,867 30 \$62,205 0 \$\$ REYNOLDS 36 \$34,48 109 \$32,513 2 \$1,328 2 \$1,147 0 \$\$ RIPLEY 105 \$14,089 121 \$42,788 6 \$33,082 2 \$6,668 0 \$\$ ST. CHARLES 518 \$34,576 376 \$55,996 13 \$5,726 75 \$141,556 51 \$1,121,33 ST. CHARLES 518 \$34,576 376 \$55,996 13 \$5,726 75 \$141,556 51 \$1,121,33 ST. FRANCOIS 309 \$15,731 153 \$42,762 23 \$9,533 86 \$162,894 0 \$\$ ST. CHARLES 75 \$4,878 17 \$6,999 1 \$76 \$5 \$13,232 0 \$\$ ST. CHARLES 75 \$4,878 17 \$6,999 1 \$76 \$5 \$13,232 0 \$\$ ST. CHARLES 75 \$4,878 17 \$6,999 1 \$77 \$6 \$\$ ST. CHARLES 75 \$4,878 17 \$6,999 1 \$78 \$6 \$13,232 0 \$\$ ST. CHARLES 75 \$4,878 17 \$6,999 1 \$78 \$6 \$13,232 0 \$\$ ST. CHARLES 75 \$4,878 17 \$6,999 1 \$78 \$6 \$13,232 0 \$\$ ST. CHARLES 75 \$4,878 17 \$6,999 1 \$78 \$6 \$1,217,716 175 \$3,402,57 SALINE 73 \$5,441 56 \$13,448 1 \$166 18 \$29,008 0 \$\$ ST. CHARLES 30 \$2,324 71 \$19,339 1 \$78 0 \$0 \$0 0 \$\$ SCOTIAND 15 \$1,177 47 \$10,325 0 \$50 2 \$6,632 0 \$\$ SCOTIAND 15 \$1,177 47 \$10,325 0 \$50 2 \$6,632 0 \$\$ SCOTIAND 16 \$51,574 189 \$374,160 \$90 \$74,160 175 \$34,445 0 \$\$ SECOTIAND 16 \$51,574 189 \$32,207 592 \$14,622 77 \$5,618 51 \$10,328 0 \$\$ STEIDDARD 183 \$31,164 350 \$120,450 11 \$52,33 29 \$78,537 0 \$\$ STEIDDARD 183 \$31,164 350 \$120,450 11 \$52,34 29 \$78,537 0 \$\$ STEIDDARD 189 \$2,2907 592 \$194,622 77 \$5,618 51 \$103,283 0 \$\$ STEIDDARD 189 \$2,707 592 \$194,622 77 \$5,618 51 \$103,283 0 \$\$ STEIDDARD 189 \$2,707 592 \$194,622 77 \$5,618 51 \$103,283 0 \$\$ STEIDDARD 189 \$2,707 592 \$194,622 77 \$5,618 51 \$103,283 0 \$\$ STEIDDARD 189 \$2,707 592 \$194,622 77 \$5,618 51 \$103,283 0 \$\$ STEIDDARD 189 \$2,707 592 \$194,622 77 \$5,618 51 \$103,283 0 \$\$ STEIDARD 199 \$17,151 141 \$390,039 4 \$3,100 14 \$26,366 0 \$\$ STE  | PHELPS         |                    | \$11,724           |          | \$31,808 |                | . ,            |         | \$43,344         | _      | \$0        |
| POLICK 95 \$8.394 80 \$22,155 5 \$2,401 21 \$45,266 0 \$\$ PULLASKI 112 \$8.031 91 \$23,816 5 \$1,881 19 \$47,761 0 \$\$ PULLASKI 112 \$8.031 91 \$23,816 5 \$1,881 19 \$47,761 0 \$\$ PULMANN 22 \$8,364 49 \$10,235 1 \$156 0 \$\$0 0 \$\$0 0 \$\$ RALLS 31 \$1,683 20 \$8,961 1 \$318 3 \$9,807 0 \$\$ RALLS 31 \$1,683 20 \$8,961 1 \$318 3 \$9,807 0 \$\$ RALLS 31 \$1,683 20 \$8,961 1 \$338 3 \$9,807 0 \$\$ RALLS 31 \$1,683 20 \$8,961 1 \$338 3 \$9,807 0 \$\$ RALLS 31 \$1,683 20 \$8,961 1 \$338 3 \$9,807 0 \$\$ RALLS 31 \$1,683 20 \$8,961 1 \$338 3 \$9,807 0 \$\$ RALLS 31 \$1,683 20 \$8,961 1 \$338 3 \$9,807 0 \$\$ RALLS 31 \$41,047 0 \$\$ RAY 61 \$2,628 18 \$4,796 3 \$3,667 30 \$62,205 0 \$\$ REYNOLDS 36 \$3,448 109 \$32,513 2 \$1,328 2 \$1,147 0 \$\$ REYNOLDS 36 \$34,448 109 \$32,513 2 \$1,328 2 \$1,147 0 \$\$ REYNOLDS 36 \$34,476 376 \$85,996 13 \$5,726 75 \$141,556 51 \$1,121,33 \$\$ ST. CHARLES 518 \$34,576 376 \$85,996 13 \$5,726 75 \$141,556 51 \$1,121,33 \$\$ ST. CLAIR 48 \$2,273 55 \$140,02 1 \$556 7 \$20,170 0 \$\$ ST. FRANCOIS 309 \$15,731 153 \$42,762 23 \$9,533 86 \$162,894 0 \$\$ ST. FRANCOIS 309 \$15,731 153 \$42,762 23 \$9,533 86 \$162,894 0 \$\$ ST. LOUIS COUNTY 2,087 \$164,724 1,489 \$374,180 96 \$41,869 479 \$1,217,716 175 \$3,402,57 \$\$ SCHUYLER 30 \$2,324 71 \$19,389 1 \$156 18 \$29,008 0 \$\$ SCHUYLER 30 \$5,441 56 \$13,448 1 \$156 18 \$29,008 0 \$\$ SCOTLAND 15 \$1,177 47 \$10,325 0 \$0 \$0 \$2 \$6,832 0 \$\$ SCOTLAND 15 \$1,177 47 \$10,325 0 \$0 \$0 \$2 \$6,832 0 \$\$ SHELBY 20 \$1,522 14 \$2,688 0 \$0 \$0 \$4 \$9,669 5 24 \$374,345 \$\$ SHANNON 62 \$55,855 90 \$22,532 3 \$1,644 0 \$0 \$0 \$0 \$\$ STODDARD 183 \$31,164 350 \$150,450 11 \$5,233 29 \$78,537 0 \$\$ STONE 104 \$15,844 128 \$41,820 4 \$1,066 17 \$43,445 0 \$\$ STONE 104 \$15,844 128 \$41,820 4 \$1,066 17 \$43,445 0 \$\$ STONE 104 \$15,844 128 \$41,820 4 \$1,066 17 \$43,445 0 \$\$ STONE 104 \$15,844 128 \$41,820 4 \$1,066 17 \$43,445 0 \$\$ STONE 104 \$15,844 128 \$41,820 4 \$1,066 17 \$43,445 0 \$\$ STONE 104 \$15,844 128 \$41,820 4 \$1,066 17 \$43,445 0 \$\$ STONE 104 \$15,844 128 \$41,820 4 \$1,066 17 \$43,445 0 \$\$ STONE 104 \$15,844 128 \$41,820 4 \$1,066 17 \$43,445 0 \$\$ STONE 104 \$15,844 128 \$41,820 4 \$1,066 17 \$43,445 0 \$\$\$ STONE 104 \$15,844 128  | PIKE           | 70                 | \$5,111            |          | \$19,783 |                | \$0            | 16      |                  | 0      | \$0        |
| PULASKI 112 \$8.031 91 \$23,816 5 \$1.881 19 \$47,761 0 \$ PUTMAN 22 \$8,364 49 \$10,235 1 \$1566 0 \$0 0 \$  \$0 0 \$  \$RANLS 31 \$1,683 20 \$8,961 1 \$316 3 \$9,807 0 \$  \$RANDOLPH 92 \$10,145 46 \$12,809 1 \$339 13 \$41,047 0 \$  \$RANY 61 \$2,628 18 \$4,796 3 \$3,867 30 \$62,205 0 \$  \$RAYY 61 \$2,628 18 \$4,796 3 \$3,867 30 \$62,205 0 \$  \$REYNOLDS 36 \$3,448 109 \$32,513 2 \$1,328 2 \$1,147 0 \$  \$RIPLEY 105 \$14,089 121 \$42,788 6 \$3,082 2 \$6,668 0 \$  \$\$T. CHARLES 518 \$34,576 376 \$95,996 13 \$5,726 75 \$141,556 51 \$1,121,33 \$  \$\$T. CLAIR 48 \$2,273 55 \$14,032 1 \$556 7 \$2,0170 0 \$  \$\$T. CLAIR 48 \$2,273 55 \$14,032 1 \$556 7 \$2,0170 0 \$  \$\$T. CHARLES 518 \$34,576 376 \$95,996 13 \$6,726 75 \$141,556 51 \$1,121,33 \$  \$\$TE. GENEVINCE 75 \$4,878 17 \$6,999 1 \$78 5 \$13,223 0 \$  \$\$TE. LOUIS COUNTY \$2,087 \$164,724 1,499 \$374,180 96 \$41,869 479 \$1,217,716 175 \$3,402,57 \$  \$\$SCHUYLER 30 \$2,324 71 \$19,399 1 \$78 0 \$0 \$0 \$  \$\$COUNTY \$20,073 449 \$155,099 7 \$4,031 24 \$80,605 24 \$374,34 \$  \$\$SHOUNDER 30 \$2,324 71 \$19,399 1 \$78 0 \$0 \$0 \$  \$\$COUNTY \$27 \$29,073 449 \$155,099 7 \$4,031 24 \$80,605 24 \$374,34 \$  \$\$SHOUNDER 183 \$31,164 350 \$120,450 11 \$5,233 29 \$78,537 0 \$  \$\$TODDARD 183 \$31,164 350 \$120,450 11 \$5,233 29 \$78,537 0 \$  \$\$TODDARD 183 \$31,164 350 \$120,450 11 \$5,233 29 \$78,537 0 \$  \$\$TODDARD 183 \$31,164 350 \$120,450 11 \$5,233 29 \$78,537 0 \$  \$\$TONE 104 \$15,844 128 \$41,820 4 \$1,066 17 \$43,445 0 \$  \$\$TONE 104 \$15,844 128 \$41,820 4 \$1,066 17 \$43,445 0 \$  \$\$TONE 104 \$15,844 128 \$41,820 4 \$1,066 17 \$43,445 0 \$  \$\$TONE 104 \$15,844 128 \$41,820 4 \$1,066 17 \$43,445 0 \$  \$\$TONE 104 \$15,844 128 \$41,820 4 \$1,066 17 \$43,445 0 \$  \$\$TONE 104 \$15,844 128 \$41,820 4 \$1,066 17 \$43,445 0 \$  \$\$TONE 104 \$15,844 128 \$41,820 4 \$1,066 17 \$43,445 0 \$  \$\$TONE 104 \$15,844 128 \$41,820 4 \$1,066 17 \$43,445 0 \$  \$\$TONE 104 \$15,844 128 \$41,820 4 \$1,066 17 \$43,445 0 \$  \$\$TONE 104 \$15,844 128 \$41,820 4 \$1,066 17 \$43,445 0 \$  \$\$TONE 104 \$15,844 128 \$41,820 4 \$1,066 17 \$43,445 0 \$  \$\$TONE 109 \$17,151 141 \$39,039 4 \$3,100 14 \$26,366 0 \$  \$\$\$TONE 109 \$17,151 141 \$39,039 4 \$3,100 14 \$26,366 0 \$  \$\$\$TONE 109  | PLATTE         |                    |                    |          |          |                |                |         |                  | _      | \$0        |
| PUTMAN  |                |                    | \$8,394            |          | \$22,155 |                | \$2,401        |         | \$45,296         | _      | \$0        |
| RALLS 31 \$1,683 20 \$8,961 1 \$318 3 \$9,807 0 \$\$ RANDOLPH 92 \$10,145 46 \$12,809 1 \$393 13 \$41,047 0 \$\$ RAY 61 \$2,628 18 \$4,796 3 \$393 13 \$41,047 0 \$\$ REYNOLDS 36 \$3,448 109 \$32,513 2 \$1,328 2 \$1,147 0 \$\$ REYNOLDS 36 \$3,448 109 \$32,513 2 \$1,328 2 \$1,147 0 \$\$ REYNOLDS 36 \$3,448 109 \$32,513 2 \$1,328 2 \$1,147 0 \$\$ REYNOLDS 516,099 121 \$42,788 6 \$3,082 2 \$6,668 0 \$\$ ST. CHARLES 518 \$34,576 376 \$95,996 13 \$55,726 75 \$141,556 51 \$1,121,33 ST. CHARLES 518 \$34,576 376 \$95,996 13 \$55,726 75 \$144,556 51 \$1,121,33 ST. CLAIR 48 \$2,273 55 \$14,032 1 \$556 7 \$20,170 0 \$\$ ST. FRANCOIS 309 \$15,731 153 \$42,762 23 \$9,533 66 \$162,894 0 \$\$ ST. EGRNEVIEVE 75 \$4,878 17 \$6,999 1 \$788 5 \$12,322 0 \$\$ ST. LOUIS COUNTY 2,087 \$164,724 1,489 \$374,180 96 \$41,869 479 \$1,217,716 175 \$3,402,57 SALINE 73 \$5,441 56 \$13,448 1 \$156 18 \$29,008 0 \$\$ SCOTUAND 15 \$1,177 47 \$10,325 0 \$0 \$0 2 \$6,832 0 \$\$ SCOTUAND 15 \$1,177 47 \$10,325 0 \$0 \$0 2 \$6,832 0 \$\$ SCOTIAND 15 \$1,177 47 \$10,325 0 \$0 \$0 2 \$6,832 0 \$\$ SCOTI 272 \$29,073 449 \$155,099 7 \$4,031 24 \$80,605 24 \$374,34 SHANNON 62 \$5,855 90 \$22,532 3 \$1,644 0 \$0 \$0 0 \$\$ STODDARD 183 \$31,164 330 \$120,450 11 \$5,233 29 \$78,537 0 \$\$ STONE 104 \$15,844 128 \$41,820 4 \$1,066 17 \$43,445 0 \$\$ SULIUVAN 31 \$2,734 105 \$29,271 1 \$234 3 \$5,792 0 \$\$ SULIUVAN 31 \$2,734 105 \$29,271 1 \$3234 2 \$5,666 0 \$\$ WARREN 98 \$4,918 127 \$2,8964 4 \$1,343 12 \$2,2309 0 \$\$ WARREN 98 \$4,918 127 \$2,8964 4 \$1,343 12 \$2,2309 0 \$\$ WARREN 98 \$4,918 127 \$2,8964 4 \$1,343 12 \$2,2309 0 \$\$ WASHINGTON 149 \$6,563 121 \$29,575 12 \$5,943 25 \$66,723 0 \$\$ WASHINGTON 149 \$6,563 121 \$29,575 12 \$5,943 25 \$65,723 0 \$\$ WASHINGTON 149 \$6,563 121 \$39,000 4 \$5,000 11 \$5,000 11 \$49,553 0 \$\$ WASHINGTON 149 \$6,563 121 \$29,775 12 \$29,975 12 \$5,943 25 \$65,723 0 \$\$ WASHINGTON 149 \$6,563 121 \$29,775 11 \$364 0 \$\$ WASHINGTON 149 \$6,563 121 \$29,775 11 \$364 0 \$\$ WASHINGTON 149 \$6,563 121 \$29,775 12 \$5,943 25 \$65,723 0 \$\$ WASHINGTON 149 \$6,563 121 \$29,775 11 \$364 0 \$\$ WASHINGTON 149 \$6,563 121 \$29,775 12 \$3,940 0 \$\$  WASHINGTON 149 \$6,563 121 \$39,900 4 \$3,300 14 \$5,000 13 \$50,000 14  |                |                    |                    |          |          | 5              |                |         |                  | _      | \$0        |
| RANDOLPH 92 \$10,145 46 \$12,809 1 \$393 13 \$41,047 0 \$\$ RAY 61 \$2,628 18 \$4,796 3 \$3,867 30 \$62,205 0 \$\$ REYNOLDS 36 \$3,448 109 \$32,513 2 \$1,328 2 \$1,147 0 \$\$ RIPLEY 105 \$14,089 121 \$42,788 6 \$3,082 2 \$6,668 0 \$\$ ST. CHARLES 518 \$34,576 376 \$95,996 13 \$5,726 75 \$141,556 51 \$1,121,33 ST. CLAIR 48 \$2,273 55 \$14,032 1 \$556 7 \$5,141,70 0 \$\$ ST. CLAIR 48 \$2,273 55 \$14,032 1 \$556 7 \$5,141,556 51 \$1,121,33 ST. CLAIR 48 \$2,273 55 \$14,032 1 \$556 7 \$5,141,556 51 \$1,121,33 ST. CLAIR 48 \$2,273 55 \$14,032 1 \$556 7 \$5,141,556 51 \$1,121,33 ST. CLAIR 48 \$2,273 55 \$14,032 1 \$556 7 \$5,141,556 51 \$1,121,33 ST. CLOUIS COUNTY 2,087 \$164,724 1,489 \$374,180 96 \$44,869 479 \$1,217,716 175 \$3,402,75 ST. LOUIS COUNTY 2,087 \$164,724 1,489 \$374,180 96 \$44,869 479 \$1,217,716 175 \$3,402,75 SCHUYLER 30 \$2,324 71 \$19,389 1 \$78 0 \$0 \$0 \$0 \$\$ SCOTLAND 15 \$1,177 47 \$10,325 0 \$0 \$0 2 \$6,832 0 \$\$ SCOTT 272 \$29,073 449 \$155,099 7 \$4,031 24 \$80,605 24 \$374,345 SHANNON 62 \$5,855 90 \$22,552 3 \$1,644 0 \$0 \$0 \$0 \$\$ STETODARD 183 \$31,164 350 \$120,450 11 \$5,233 29 \$78,537 0 \$\$ STONE 104 \$15,844 128 \$41,820 4 \$1,066 17 \$43,445 0 \$\$ SULLIVAN 31 \$2,734 105 \$29,271 1 \$234 3 \$-\$792 0 \$\$ STEVAN 98 \$4,98 127 \$28,907 592 \$194,622 7 \$5,618 51 \$103,283 0 \$\$ SULLIVAN 31 \$2,734 105 \$29,271 1 \$234 3 \$-\$792 0 \$\$ STEVAN 98 \$4,98 127 \$28,964 4 \$1,066 17 \$43,445 0 \$\$ SULLIVAN 149 \$6,593 121 \$29,675 12 \$3,643 12 \$22,309 0 \$\$ SULLIVAN 149 \$6,563 121 \$29,675 12 \$3,640 17 \$49,553 0 \$\$ SWASHINGTON 149 \$6,563 121 \$29,575 12 \$5,643 25 \$65,723 0 \$\$ WASHINGTON 149 \$6,583 121 \$29,575 12 \$5,643 25 \$65,723 0 \$\$ WASHINGTON 149 \$6,583 121 \$29,975 12 \$3,640 17 \$49,553 0 \$\$ WASHINGTON 149 \$6,583 121 \$29,975 12 \$3,640 17 \$49,553 0 \$\$ WASHINGTON 149 \$6,583 121 \$29,975 12 \$3,640 0 \$\$ WASHINGTON 149 \$6,583 121 \$29,975 12 \$3,640 0 \$\$ WASHINGTON 149 \$6,583 121 \$29,975 12 \$3,640 0 \$\$ WASHINGTON 149 \$6,583 121 \$29,975 12 \$3,640 0 \$\$ WASHINGTON 149 \$6,583 121 \$29,975 12 \$3,640 0 \$\$ WASHINGTON 149 \$6,583 121 \$29,975 51 12 \$3,640 0 \$\$ WASHINGTON 149 \$6,583 121 \$29,975 51 12 \$3,640 0 \$\$ WASHINGTON 149  | PUTMAN         |                    |                    |          |          | · ·            |                |         |                  |        | \$0        |
| RAY 61 \$2,628 18 \$4,796 3 \$3,867 30 \$62,205 0 \$ \$ REYNOLDS 36 \$3,448 109 \$32,513 2 \$1,328 2 \$1,147 0 \$ \$ REYNOLDS 36 \$3,448 109 \$32,513 2 \$1,328 2 \$1,147 0 \$ \$ \$ REYNOLDS \$14,089 121 \$42,788 6 \$3,082 2 \$6,668 0 \$ \$ \$ \$ ST. CHARLES 518 \$34,576 376 \$995,996 13 \$5,726 75 \$141,556 51 \$1,121,33 \$ \$ \$ \$ \$ \$ \$ \$ \$ \$ \$ \$ \$ \$ \$ \$ \$ \$  |                |                    |                    |          |          | ·              |                |         |                  | _      | \$0        |
| REYNOLDS 36 \$3,448 109 \$32,513 2 \$1,328 2 \$1,147 0 \$ \$ RIPLEY 105 \$14,089 121 \$42,788 6 \$3.082 2 \$6,668 0 \$ \$ \$ \$ \$ \$ \$ \$ \$ \$ \$ \$ \$ \$ \$ \$ \$ \$   |                |                    |                    |          | . ,      |                | ·              |         |                  | _      | \$0        |
| RIPLEY 105 \$14,089 121 \$42,788 6 \$3,082 2 \$6,668 0 \$\$ ST. CHARLES 518 \$34,576 376 \$95,996 13 \$5,726 75 \$141,556 51 \$1,121,33 ST. CLAIR 48 \$2,273 55 \$14,032 1 \$556 7 \$20,170 0 \$\$ ST. CLAIR 48 \$2,273 55 \$14,032 1 \$556 7 \$20,170 0 \$\$ ST. CLAIR 57,31 153 \$42,762 23 \$9,533 86 \$162,894 0 \$\$ ST. GRIP 75 \$4,878 17 \$6,999 1 \$78 5 \$13,232 0 \$\$ ST. GRIP 75 \$4,878 17 \$6,999 1 \$78 5 \$13,232 0 \$\$ ST. GRIP 77 \$6,474 1,489 \$374,180 96 \$41,869 479 \$1,217,716 175 \$3,402,57 \$\$ ST. LOUIS COUNTY 2,087 \$164,724 1,489 \$374,180 96 \$41,869 479 \$1,217,716 175 \$3,402,57 \$\$ SCHUYLER 30 \$2,324 71 \$19,389 1 \$78 0 \$0 0 \$\$ SCOTLAND 15 \$1,177 47 \$10,325 0 \$0 \$0 2 \$6,832 0 \$\$ SCOTLAND 15 \$1,177 47 \$10,325 0 \$0 \$0 2 \$6,832 0 \$\$ SCOTLAND 15 \$1,177 47 \$10,325 0 \$0 \$0 2 \$6,832 0 \$\$ SCOTLAND 62 \$5,855 90 \$22,532 3 \$1,644 0 \$0 \$0 0 \$\$ SHELBY 20 \$1,522 14 \$2,468 0 \$0 \$0 4 \$9,699 0 \$\$ STODDARD 183 \$31,164 350 \$120,450 11 \$5,233 29 \$78,537 0 \$\$ STONE 104 \$15,844 128 \$41,820 4 \$1,066 17 \$43,445 0 \$\$ STONE 104 \$15,844 128 \$41,820 4 \$1,066 17 \$43,445 0 \$\$ STONE 104 \$15,844 128 \$41,820 4 \$1,066 17 \$43,445 0 \$\$ STONE 104 \$15,844 128 \$41,820 4 \$1,066 17 \$43,445 0 \$\$ STONE 104 \$15,844 128 \$41,820 4 \$1,066 17 \$43,445 0 \$\$ STONE 104 \$15,844 128 \$41,820 4 \$1,066 17 \$43,445 0 \$\$ STONE 104 \$15,844 128 \$41,820 4 \$1,066 17 \$43,445 0 \$\$ STONE 104 \$15,844 128 \$41,820 4 \$1,066 17 \$43,445 0 \$\$ STONE 104 \$15,844 128 \$41,820 4 \$1,066 17 \$43,445 0 \$\$ STONE 104 \$15,844 128 \$41,820 4 \$1,066 17 \$43,445 0 \$\$ STONE 104 \$15,844 128 \$41,820 4 \$1,066 17 \$43,445 0 \$\$ STONE 104 \$15,844 128 \$41,820 4 \$1,066 17 \$43,445 0 \$\$ STONE 104 \$15,844 128 \$41,820 4 \$1,066 17 \$43,445 0 \$\$ STONE 104 \$15,844 128 \$41,820 4 \$1,066 17 \$43,445 0 \$\$ STONE 104 \$15,844 128 \$41,820 4 \$1,066 17 \$43,445 0 \$\$ STONE 104 \$15,844 128 \$41,820 4 \$1,066 17 \$43,445 0 \$\$ STONE 104 \$15,844 128 \$41,820 4 \$1,066 17 \$43,445 0 \$\$ STONE 104 \$15,844 128 \$41,820 4 \$1,066 17 \$43,445 0 \$\$ STONE 104 \$15,844 128 \$41,820 4 \$1,066 17 \$43,445 0 \$\$ STONE 104 \$41,440 17 \$49,553 0 \$\$ STONE 104 \$41,440 17 \$49,553 0 \$\$ STONE 104 \$41,440  |                |                    |                    |          |          |                |                |         |                  | -      | \$0        |
| ST. CHARLES 518 \$34,576 376 \$95,996 13 \$5,726 75 \$141,556 51 \$1,121,33 \$T. CLAIR 48 \$2,273 55 \$14,032 1 \$556 7 \$20,170 0 \$\$ ST. FRANCOIS 309 \$15,731 153 \$42,762 23 \$9,533 86 \$162,894 0 \$\$ STE. GENEVIEVE 75 \$4,878 17 \$6,999 1 \$78 5 \$13,232 0 \$\$ ST. LOUIS COUNTY 2,087 \$164,724 1,489 \$374,180 96 \$41,869 479 \$1,217,716 175 \$3,402,57 \$\$ SALINE 73 \$5,441 56 \$13,448 1 \$156 18 \$29,008 0 \$\$ SCHUYLER 30 \$2,324 71 \$19,389 1 \$78 0 \$0 0 \$\$ SCOTLAND 15 \$1,177 47 \$10,325 0 \$0 \$0 2 \$6,832 0 \$\$ SCOTLAND 15 \$1,177 47 \$10,325 0 \$0 \$0 2 \$6,832 0 \$\$ SCOTLAND 62 \$5,855 90 \$22,532 3 \$1,644 0 \$0 \$0 0 \$\$ STODDARD 183 \$31,164 350 \$120,450 11 \$5,233 29 \$78,537 0 \$\$ STONE 104 \$15,844 128 \$41,820 4 \$1,066 17 \$43,445 0 \$\$ STONE 104 \$15,844 128 \$41,820 4 \$1,066 17 \$43,445 0 \$\$ SULLIVAN 31 \$2,734 105 \$29,271 1 \$234 3 \$792 0 \$\$ SULLIVAN 31 \$2,734 105 \$29,271 1 \$234 3 \$792 0 \$\$ SULLIVAN 31 \$2,734 105 \$29,271 1 \$234 3 \$792 0 \$\$ SULLIVAN 34 \$22,907 592 \$194,622 7 \$5,618 51 \$103,283 0 \$\$ SUERNON 86 \$5,049 29 \$7,100 0 \$0 \$0 \$2,230 19 \$\$ SUERNON 86 \$5,049 29 \$7,100 0 \$0 \$0 \$2,230 0 \$\$ WARREN 98 \$4,918 127 \$28,964 4 \$1,340 17 \$49,553 0 \$\$ WASHINGTON 149 \$6,583 121 \$29,975 12 \$5,343 25 \$65,723 0 \$\$ WASHINGTON 149 \$6,583 121 \$29,975 12 \$5,343 25 \$65,723 0 \$\$ WESTER 128 \$18,792 470 \$124,884 3 \$1,440 17 \$49,553 0 \$\$ WESTER 128 \$18,792 470 \$124,884 3 \$1,440 17 \$49,553 0 \$\$ WESTER 128 \$18,792 470 \$124,884 3 \$1,440 17 \$49,553 0 \$\$ WESTER 128 \$18,792 470 \$124,884 3 \$1,440 17 \$49,553 0 \$\$ WESTER 129 \$71,151 146 \$67,382 2 \$627 0 \$0 \$0 \$\$ WESTER 129 \$71,094 306 \$99,500 4 \$3,326 25 \$52,408 0 \$\$ WESTER 140,000 \$100 \$100 \$100 \$100 \$100 \$100 \$100   |                |                    |                    |          |          |                |                |         | ¥ ·, · · ·       |        | \$0        |
| ST. CLAIR   |                |                    |                    |          | . ,      |                |                |         |                  |        | \$0        |
| ST. FRANCOIS  309 \$15,731 153 \$42,762 23 \$9,533 86 \$162,894 0 \$\$ STE.GENEVIEVE 75 \$4,878 17 \$6,999 1 \$78 5 \$13,232 0 \$\$ STE.GOUNTY 2,087 \$164,724 1,489 \$374,180 96 \$41,869 479 \$1,217,716 175 \$3,402,57 \$\$ SALINE 73 \$5,441 56 \$13,448 1 \$1566 18 \$29,008 0 \$\$ SCHUYLER 30 \$2,324 71 \$19,389 1 \$78 0 \$0 0 \$\$ SCHUYLER 30 \$2,324 71 \$19,389 1 \$78 0 \$0 0 \$\$ SCOTLAND 15 \$1,177 47 \$10,325 0 \$0 \$0 2 \$6,832 0 \$\$ SCOTLAND 15 \$1,177 47 \$10,325 0 \$0 \$0 2 \$6,832 0 \$\$ SCOTT 272 \$29,073 449 \$155,099 7 \$4,031 24 \$80,605 24 \$374,34 \$\$ SHANNON 62 \$5,855 90 \$22,532 3 \$1,644 0 \$0 \$0 0 \$\$ SHANNON 62 \$5,855 90 \$22,532 3 \$1,644 0 \$0 \$0 0 \$\$ STODDARD 183 \$31,164 350 \$120,450 11 \$5,233 29 \$78,537 0 \$\$ STONE 104 \$15,844 128 \$41,820 4 \$1,066 17 \$43,445 0 \$\$ STONE 104 \$15,844 128 \$41,820 4 \$1,066 17 \$43,445 0 \$\$ STONE 104 \$15,844 128 \$41,820 4 \$1,066 17 \$43,445 0 \$\$ STONE 109 \$17,151 141 \$39,039 4 \$3,100 14 \$26,366 0 \$\$ STEXAS 129 \$17,151 141 \$39,039 4 \$3,100 14 \$26,366 0 \$\$ STEXAS 129 \$17,151 141 \$39,039 4 \$3,100 14 \$26,366 0 \$\$ STEXAS 129 \$17,151 141 \$39,039 4 \$3,100 14 \$26,366 0 \$\$ STONE 198 \$22,907 592 \$194,622 7 \$5,618 51 \$103,283 0 \$\$ STEXAS 129 \$17,151 141 \$39,039 4 \$3,100 14 \$26,366 0 \$\$ STEXAS 129 \$17,151 141 \$39,039 4 \$3,100 14 \$26,366 0 \$\$ STEXAS 129 \$17,151 141 \$39,039 4 \$3,100 14 \$26,366 0 \$\$ STEXAS 129 \$17,151 141 \$39,039 4 \$3,100 14 \$26,366 0 \$\$ STEXAS 129 \$17,151 141 \$39,039 4 \$3,100 14 \$26,366 0 \$\$ STEXAS 129 \$17,151 141 \$39,039 4 \$3,100 14 \$26,366 0 \$\$ STEXAS 129 \$17,151 141 \$39,039 4 \$3,100 14 \$26,366 0 \$\$ STEXAS 129 \$17,151 141 \$39,039 4 \$3,100 14 \$26,366 0 \$\$ STEXAS 129 \$17,151 141 \$39,039 4 \$3,100 14 \$26,366 0 \$\$ STEXAS 129 \$17,151 141 \$39,039 4 \$3,100 14 \$26,366 0 \$\$ STEXAS 129 \$17,151 141 \$39,039 4 \$3,100 14 \$26,366 0 \$\$ STEXAS 129 \$17,151 141 \$39,039 4 \$3,100 14 \$26,366 0 \$\$ STEXAS 129 \$17,151 141 \$39,039 4 \$3,100 14 \$26,366 0 \$\$ STEXAS 129 \$17,151 141 \$39,039 4 \$3,100 14 \$36,563 0 \$\$ STONE 149 \$6,563 121 \$29,575 12 \$5,343 25 \$65,723 0 \$\$ STONE 149 \$6,563 121 \$29,575 12 \$5,343 25 \$65,723 0 \$\$ STONE 149 \$6,563 121 \$29,575  |                |                    |                    |          | . ,      |                |                |         |                  |        |            |
| STE.GENEVIEVE 75 \$4,878 17 \$6,999 1 \$78 5 \$13,232 0 \$\$ ST.LOUIS COUNTY 2,087 \$164,724 1,489 \$374,180 96 \$41,869 479 \$1,217,716 175 \$3,402,57 \$ SALINE 73 \$5,441 56 \$13,448 1 \$156 18 \$29,008 0 \$\$ SCHUYLER 30 \$2,324 71 \$19,389 1 \$78 0 \$0 0 0 \$\$ SCOTLAND 15 \$1,177 47 \$19,355 0 \$0 2 \$6,832 0 \$\$ SCOTL ND 15 \$1,177 47 \$19,355 0 \$0 2 \$6,832 0 \$\$ SCOTT 272 \$29,073 449 \$155,099 7 \$4,031 24 \$80,605 24 \$374,345 \$\$ SHANNON 62 \$5,855 90 \$22,532 3 \$1,644 0 \$0 \$0 0 \$\$ SHELBY 20 \$1,522 14 \$2,468 0 \$0 \$0 4 \$9,699 0 \$\$ STODDARD 183 \$31,164 350 \$120,450 1 \$\$ STODDARD 104 \$15,844 128 \$41,820 4 \$1,066 17 \$43,445 0 \$\$ SULLIVAN 31 \$2,734 105 \$29,271 1 \$234 3 \$5792 0 \$\$ SULLIVAN 31 \$2,734 105 \$29,271 1 \$234 3 \$5792 0 \$\$ SULLIVAN 31 \$2,734 105 \$29,271 1 \$234 3 \$5792 0 \$\$ STEXAS 129 \$17,151 141 \$39,039 4 \$3,100 14 \$26,366 0 \$\$ SVERNON 86 \$5,049 29 \$7,100 0 \$0 \$0 \$12 \$30,119 0 \$\$ WARREN 98 \$4,918 127 \$28,964 4 \$1,343 12 \$22,309 0 \$\$ WASHINGTON 149 \$6,583 121 \$29,575 12 \$5,543 25 \$65,723 0 \$\$ WASHINGTON 149 \$6,583 121 \$29,575 12 \$5,543 25 \$65,723 0 \$\$ WASHINGTON 149 \$6,583 121 \$29,575 12 \$5,543 25 \$65,723 0 \$\$ WASHINGTON 149 \$6,583 121 \$29,575 12 \$5,543 25 \$65,723 0 \$\$ WASHINGTON 149 \$6,583 121 \$29,575 12 \$5,543 25 \$65,723 0 \$\$ WASHINGTON 149 \$6,583 121 \$29,575 12 \$5,543 25 \$65,723 0 \$\$ WASHINGTON 149 \$6,583 121 \$29,575 12 \$5,543 25 \$65,723 0 \$\$ WASHINGTON 149 \$6,583 121 \$29,575 12 \$5,543 25 \$65,723 0 \$\$ WASHINGTON 149 \$6,583 121 \$29,575 12 \$5,543 25 \$65,723 0 \$\$ WASHINGTON 149 \$6,583 121 \$29,575 12 \$5,543 25 \$65,723 0 \$\$ WASHINGTON 149 \$6,583 121 \$29,575 12 \$5,543 25 \$65,723 0 \$\$ WASHINGTON 149 \$6,583 121 \$29,575 12 \$5,543 25 \$65,723 0 \$\$ WASHINGTON 149 \$6,583 121 \$29,575 12 \$5,543 25 \$65,723 0 \$\$ WASHINGTON 149 \$6,580 121 \$29,575 12 \$5,543 25 \$65,723 0 \$\$ WASHINGTON 149 \$6,580 121 \$29,575 12 \$5,543 25 \$65,723 0 \$\$ WASHINGTON 149 \$6,580 121 \$29,575 12 \$5,543 25 \$65,723 0 \$\$ WASHINGTON 149 \$6,580 121 \$20,04 306 \$99,500 4 \$3,326 25 \$32,408 0 \$\$ ST.LOUIS CITY 1,022 \$97,067 2,972 \$817,650 89 \$53,981 113 \$380,439 3 \$59,100 \$\$   |                |                    |                    |          | . ,      | ·              |                |         |                  | _      | \$0        |
| ST. LOUIS COUNTY 2,087 \$164,724 1,489 \$374,180 96 \$41,869 479 \$1,217,716 175 \$3,402,57 \$ALINE 73 \$5,441 56 \$13,448 1 \$156 18 \$29,008 0 \$\$ SCHUYLER 30 \$2,324 71 \$19,389 1 \$78 0 \$0 0 \$\$ SCOTLAND 15 \$1,177 47 \$10,325 0 \$0 \$0 2 \$6,832 0 \$\$ SCOTT 272 \$29,073 449 \$155,099 7 \$4,031 24 \$80,605 24 \$374,34 \$\$ SHANNON 62 \$5,855 90 \$22,532 3 \$1,644 0 \$0 \$0 0 \$\$ STODDARD 183 \$31,164 350 \$120,450 11 \$5,233 29 \$78,537 0 \$\$ STONE 104 \$15,844 128 \$41,820 4 \$1,066 17 \$43,445 0 \$\$ SULLIVAN 31 \$2,734 105 \$29,271 1 \$234 3 \$792 0 \$\$ SULLIVAN 31 \$27,34 105 \$29,271 1 \$234 3 \$792 0 \$\$ STEXAS 129 \$17,151 141 \$39,039 4 \$3,100 14 \$26,366 0 \$\$ VERNON 86 \$5,049 29 \$7,100 0 \$0 \$12 \$30,119 0 \$\$ WARREN 98 \$4,918 127 \$28,964 4 \$1,343 12 \$22,309 0 \$\$ WARREN 98 \$4,918 127 \$28,964 4 \$1,343 12 \$22,309 0 \$\$ WASHINGTON 149 \$6,583 121 \$29,575 12 \$5,343 25 \$65,723 0 \$\$ WASHINGTON 149 \$6,583 121 \$29,575 12 \$5,343 25 \$65,723 0 \$\$ WASHINGTON 149 \$6,583 121 \$29,575 12 \$5,343 25 \$65,723 0 \$\$ WASHINGTON 149 \$6,583 121 \$29,575 12 \$5,343 25 \$65,723 0 \$\$ WASHINGTON 149 \$6,583 121 \$29,575 12 \$5,343 25 \$65,723 0 \$\$ WASHINGTON 149 \$6,583 121 \$29,575 12 \$5,343 25 \$65,723 0 \$\$ WASHINGTON 149 \$6,583 121 \$29,575 12 \$5,343 25 \$65,723 0 \$\$ WASHINGTON 149 \$6,583 121 \$29,575 12 \$5,343 25 \$65,723 0 \$\$ WASHINGTON 149 \$6,583 121 \$29,575 12 \$5,343 25 \$65,723 0 \$\$ WASHINGTON 149 \$6,583 121 \$29,575 12 \$5,343 25 \$65,723 0 \$\$ WASHINGTON 149 \$6,583 121 \$29,575 12 \$5,343 25 \$65,723 0 \$\$ WASHINGTON 149 \$6,583 121 \$29,575 12 \$5,343 25 \$65,723 0 \$\$ WASHINGTON 149 \$6,583 121 \$29,575 12 \$5,343 25 \$65,723 0 \$\$ WASHINGTON 149 \$6,583 121 \$29,575 12 \$5,343 25 \$65,723 0 \$\$ WASHINGTON 149 \$6,583 121 \$29,575 12 \$5,343 25 \$65,723 0 \$\$ WASHINGTON 149 \$6,583 121 \$29,575 12 \$5,343 25 \$65,723 0 \$\$ WASHINGTON 149 \$6,583 121 \$29,575 12 \$5,343 25 \$65,723 0 \$\$ WASHINGTON 149 \$6,583 121 \$29,575 12 \$5,343 25 \$65,723 0 \$\$ WASHINGTON 149 \$6,583 121 \$29,575 12 \$5,343 25 \$65,723 0 \$\$ WASHINGTON 149 \$6,583 121 \$29,575 12 \$5,343 25 \$65,723 0 \$\$ WASHINGTON 149 \$6,583 121 \$29,575 12 \$5,343 25 \$65,723 0 \$\$ WASHIN  |                |                    | ' '                |          |          |                |                |         |                  | _      |            |
| SALINE 73 \$5,441 56 \$13,448 1 \$156 18 \$29,008 0 \$ \$ \$ \$ \$ \$ \$ \$ \$ \$ \$ \$ \$ \$ \$ \$ \$  |                |                    |                    |          |          |                |                | Ŭ       |                  |        |            |
| SCHUYLER 30 \$2,324 71 \$19,389 1 \$78 0 \$0 0 \$ \$ \$ \$ \$ \$ \$ \$ \$ \$ \$ \$ \$ \$ \$ \$  |                |                    |                    |          |          |                |                |         |                  |        |            |
| SCOTLAND         15         \$1,177         47         \$10,325         0         \$0         2         \$6,832         0         \$           SCOTT         272         \$29,073         449         \$155,099         7         \$4,031         24         \$80,605         24         \$374,34           SHANNON         62         \$5,855         90         \$22,532         3         \$1,644         0         \$0         0         \$           SHELBY         20         \$1,522         14         \$2,468         0         \$0         4         \$9,699         0         \$           STODARD         183         \$31,164         350         \$120,450         11         \$5,233         29         \$78,537         0         \$           STONE         104         \$15,844         128         \$41,820         4         \$1,066         17         \$43,445         0         \$           SULLIVAN         31         \$2,734         105         \$29,271         1         \$234         3         \$792         0         \$           TANEY         189         \$22,907         592         \$194,622         7         \$5,618         51         \$103,283         0   |                |                    |                    |          |          |                |                |         |                  |        | \$0        |
| SCOTT 272 \$29,073 449 \$155,099 7 \$4,031 24 \$80,605 24 \$374,34 \$140,000 62 \$5,855 90 \$22,532 3 \$1,644 0 \$0 \$0 0 \$0 \$0 \$14,345 \$14,040 \$15,044 \$1,045 \$14,045 \$1   |                |                    |                    |          | . ,      |                |                |         |                  |        |            |
| SHANNON         62         \$5,855         90         \$22,532         3         \$1,644         0         \$0         0         \$           SHELBY         20         \$1,522         14         \$2,468         0         \$0         4         \$9,699         0         \$           STODDARD         183         \$31,164         350         \$120,450         11         \$5,233         29         \$78,537         0         \$           STONE         104         \$15,844         128         \$41,820         4         \$1,066         17         \$43,445         0         \$           SULLIVAN         31         \$2,734         105         \$29,271         1         \$234         3         -\$792         0         \$           TANEY         189         \$22,907         592         \$194,622         7         \$5,618         51         \$103,283         0         \$           TEXAS         129         \$17,151         141         \$39,039         4         \$3,100         14         \$26,366         0         \$           VERNON         86         \$5,049         29         \$7,100         0         \$0         12         \$30,119         0         \$   |                |                    |                    |          |          |                |                |         |                  | _      |            |
| SHELBY         20         \$1,522         14         \$2,468         0         \$0         4         \$9,699         0         \$           STODDARD         183         \$31,164         350         \$120,450         11         \$5,233         29         \$78,537         0         \$           STONE         104         \$15,844         128         \$41,820         4         \$1,066         17         \$43,445         0         \$           SULLIVAN         31         \$2,734         105         \$29,271         1         \$234         3         -\$792         0         \$           TANEY         189         \$22,907         592         \$194,622         7         \$5,618         51         \$103,283         0         \$           TEXAS         129         \$17,151         141         \$39,039         4         \$3,100         14         \$26,366         0         \$           VERNON         86         \$5,049         29         \$7,100         0         \$0         12         \$30,119         0         \$           WARREN         98         \$4,918         127         \$28,964         4         \$1,343         12         \$22,309         0  |                |                    |                    |          |          |                |                |         |                  |        |            |
| STODDARD         183         \$31,164         350         \$120,450         11         \$5,233         29         \$78,537         0         \$           STONE         104         \$15,844         128         \$41,820         4         \$1,066         17         \$43,445         0         \$           SULLIVAN         31         \$2,734         105         \$29,271         1         \$234         3         -\$792         0         \$           TANEY         189         \$22,907         592         \$194,622         7         \$5,618         51         \$103,283         0         \$           TEXAS         129         \$17,151         141         \$39,039         4         \$3,100         14         \$26,366         0         \$           VERNON         86         \$5,049         29         \$7,100         0         \$0         12         \$30,119         0         \$           WARREN         98         \$4,918         127         \$28,964         4         \$1,343         12         \$22,309         0         \$           WASHINGTON         149         \$6,583         121         \$29,575         12         \$5,343         25         \$65,723  |                |                    |                    |          |          |                |                |         |                  |        |            |
| STONE         104         \$15,844         128         \$41,820         4         \$1,066         17         \$43,445         0         \$ SULLIVAN         31         \$2,734         105         \$29,271         1         \$234         3         -\$792         0         \$ TANEY         189         \$22,907         592         \$194,622         7         \$5,618         51         \$103,283         0         \$ TEXAS         129         \$17,151         141         \$39,039         4         \$3,100         14         \$26,366         0         \$ TEXAS           VERNON         86         \$5,049         29         \$7,100         0         \$0         12         \$30,119         0         \$ ST.           WARREN         98         \$4,918         127         \$28,964         4         \$1,343         12         \$22,309         0         \$ ST.           WASHINGTON         149         \$6,583         121         \$29,575         12         \$5,343         25         \$65,723         0         \$ ST.           WAYNE         93         \$13,270         146         \$67,382         2         \$627         0         \$0         0         \$ ST.           WORTH         5         \$  |                |                    |                    |          |          |                | ·              |         |                  | _      |            |
| SULLIVAN         31         \$2,734         105         \$29,271         1         \$234         3         -\$792         0         \$           TANEY         189         \$22,907         592         \$194,622         7         \$5,618         51         \$103,283         0         \$           TEXAS         129         \$17,151         141         \$39,039         4         \$3,100         14         \$26,366         0         \$           VERNON         86         \$5,049         29         \$7,100         0         \$0         12         \$30,119         0         \$           WARREN         98         \$4,918         127         \$28,964         4         \$1,343         12         \$22,309         0         \$           WASHINGTON         149         \$6,583         121         \$29,575         12         \$5,343         25         \$65,723         0         \$           WAYNE         93         \$13,270         146         \$67,382         2         \$627         0         \$0         0         \$           WEBSTER         128         \$18,792         470         \$124,884         3         \$1,440         17         \$49,553         0   |                |                    |                    |          |          |                |                |         |                  |        | \$0        |
| TANEY 189 \$22,907 592 \$194,622 7 \$5,618 51 \$103,283 0 \$ TEXAS 129 \$17,151 141 \$39,039 4 \$3,100 14 \$26,366 0 \$ VERNON 86 \$5,049 29 \$7,100 0 \$0 12 \$30,119 0 \$ WARREN 98 \$4,918 127 \$28,964 4 \$1,343 12 \$22,309 0 \$ WASHINGTON 149 \$6,583 121 \$29,575 12 \$5,343 25 \$65,723 0 \$ WAYNE 93 \$13,270 146 \$67,382 2 \$627 0 \$0 0 \$ WEBSTER 128 \$18,792 470 \$124,884 3 \$1,440 17 \$49,553 0 \$ WORTH 5 \$297 1 \$364 0 \$0 \$0 1 \$8,522 0 \$ WRIGHT 93 \$12,094 306 \$99,500 4 \$3,326 25 \$32,408 0 \$ ST. LOUIS CITY 1,022 \$97,067 2,972 \$817,650 89 \$53,981 113 \$380,439 3 \$59,10   |                |                    |                    |          |          |                |                |         |                  |        |            |
| TEXAS 129 \$17,151 141 \$39,039 4 \$3,100 14 \$26,366 0 \$ VERNON 86 \$5,049 29 \$7,100 0 \$0 12 \$30,119 0 \$ WARREN 98 \$4,918 127 \$28,964 4 \$1,343 12 \$22,309 0 \$ WASHINGTON 149 \$6,583 121 \$29,575 12 \$5,343 25 \$65,723 0 \$ WAYNE 93 \$13,270 146 \$67,382 2 \$627 0 \$0 \$0 0 \$ WEBSTER 128 \$18,792 470 \$124,884 3 \$1,440 17 \$49,553 0 \$ WORTH 5 \$297 1 \$364 0 \$0 1 \$8,522 0 \$ WRIGHT 93 \$12,094 306 \$99,500 4 \$3,326 25 \$32,408 0 \$ ST. LOUIS CITY 1,022 \$97,067 2,972 \$817,650 89 \$53,981 113 \$380,439 3 \$59,10  |                |                    |                    |          |          | · ·            |                |         |                  | _      |            |
| VERNON         86         \$5,049         29         \$7,100         0         \$0         12         \$30,119         0         \$           WARREN         98         \$4,918         127         \$28,964         4         \$1,343         12         \$22,309         0         \$           WASHINGTON         149         \$6,583         121         \$29,575         12         \$5,343         25         \$65,723         0         \$           WAYNE         93         \$13,270         146         \$67,382         2         \$627         0         \$0         0         \$           WEBSTER         128         \$18,792         470         \$124,884         3         \$1,440         17         \$49,553         0         \$           WORTH         5         \$297         1         \$364         0         \$0         1         \$8,522         0         \$           WRIGHT         93         \$12,094         306         \$99,500         4         \$3,326         25         \$32,408         0         \$           ST. LOUIS CITY         1,022         \$97,067         2,972         \$817,650         89         \$53,981         113         \$380,439         3   |                |                    |                    |          |          |                |                |         |                  |        |            |
| WARREN         98         \$4,918         127         \$28,964         4         \$1,343         12         \$22,309         0         \$           WASHINGTON         149         \$6,583         121         \$29,575         12         \$5,343         25         \$65,723         0         \$           WAYNE         93         \$13,270         146         \$67,382         2         \$627         0         \$0         0         \$           WEBSTER         128         \$18,792         470         \$124,884         3         \$1,440         17         \$49,553         0         \$           WORTH         5         \$297         1         \$364         0         \$0         1         \$8,522         0         \$           WRIGHT         93         \$12,094         306         \$99,500         4         \$3,326         25         \$32,408         0         \$           ST. LOUIS CITY         1,022         \$97,067         2,972         \$817,650         89         \$53,981         113         \$380,439         3         \$59,10   |                |                    |                    |          |          |                |                |         |                  | _      | \$0<br>\$0 |
| WASHINGTON         149         \$6,583         121         \$29,575         12         \$5,343         25         \$65,723         0         \$           WAYNE         93         \$13,270         146         \$67,382         2         \$627         0         \$0         0         \$           WEBSTER         128         \$18,792         470         \$124,884         3         \$1,440         17         \$49,553         0         \$           WORTH         5         \$297         1         \$364         0         \$0         1         \$8,522         0         \$           WRIGHT         93         \$12,094         306         \$99,500         4         \$3,326         25         \$32,408         0         \$           ST. LOUIS CITY         1,022         \$97,067         2,972         \$817,650         89         \$53,981         113         \$380,439         3         \$59,10   |                |                    |                    |          |          | _              |                |         |                  |        | \$0<br>\$0 |
| WAYNE         93         \$13,270         146         \$67,382         2         \$627         0         \$0         0         \$           WEBSTER         128         \$18,792         470         \$124,884         3         \$1,440         17         \$49,553         0         \$           WORTH         5         \$297         1         \$364         0         \$0         1         \$8,522         0         \$           WRIGHT         93         \$12,094         306         \$99,500         4         \$3,326         25         \$32,408         0         \$           ST. LOUIS CITY         1,022         \$97,067         2,972         \$817,650         89         \$53,981         113         \$380,439         3         \$59,10   |                |                    |                    |          |          |                |                |         |                  |        | \$0        |
| WEBSTER         128         \$18,792         470         \$124,884         3         \$1,440         17         \$49,553         0         \$           WORTH         5         \$297         1         \$364         0         \$0         1         \$8,522         0         \$           WRIGHT         93         \$12,094         306         \$99,500         4         \$3,326         25         \$32,408         0         \$           ST. LOUIS CITY         1,022         \$97,067         2,972         \$817,650         89         \$53,981         113         \$380,439         3         \$59,10   |                |                    |                    |          |          |                |                |         |                  |        | \$0        |
| WORTH         5         \$297         1         \$364         0         \$0         1         \$8,522         0         \$           WRIGHT         93         \$12,094         306         \$99,500         4         \$3,326         25         \$32,408         0         \$           ST. LOUIS CITY         1,022         \$97,067         2,972         \$817,650         89         \$53,981         113         \$380,439         3         \$59,10   |                |                    |                    |          |          |                |                |         |                  |        | \$0        |
| WRIGHT         93         \$12,094         306         \$99,500         4         \$3,326         25         \$32,408         0         \$           ST. LOUIS CITY         1,022         \$97,067         2,972         \$817,650         89         \$53,981         113         \$380,439         3         \$59,10  |                |                    |                    |          |          |                |                |         |                  | _      | \$0        |
| ST. LOUIS CITY 1,022 \$97,067 2,972 \$817,650 89 \$53,981 113 \$380,439 3 \$59,10   |                |                    |                    |          |          |                |                |         |                  | -      | \$0        |
|   |                |                    |                    |          | . ,      |                |                |         |                  |        |            |
|   | INVALID COUNTY | 61                 | \$5,891            | 59       | \$20,854 |                | \$1,200        | 0       | \$300,439<br>\$0 |        | \$59,109   |

|                         | INDEPENDENT | INDEPENDENT<br>LIVING WAIVER | INPATIENT<br>HOSPITAL | INPATIENT<br>HOSPITAL | LAB & X-RAY<br>SERVICES | LAB & X-RAY<br>SERVICES | MANAGED<br>CARE | MANAGED<br>CARE  | MENTAL<br>HOSPITAL | MENTAL<br>HOSPITAL |
|-------------------------|-------------|------------------------------|-----------------------|-----------------------|-------------------------|-------------------------|-----------------|------------------|--------------------|--------------------|
|                         | RECIPIENTS  | PAYMENTS                     | RECIPIENTS            | PAYMENTS              | RECIPIENTS              |                         | RECIPIENTS      | -                | RECIPIENTS         |                    |
| STATE TOTAL             | 135         | \$127,092                    | 7,886                 | \$46,877,283          | 32,067                  | \$2,814,834             |                 | \$112,564,697    | 0                  |                    |
| ADAIR                   | 0           | \$0                          | 38                    | \$180,825             | 369                     | \$23,989                | 30              | \$6,499          | 0                  | -                  |
| ANDREW                  | 0           | \$0                          | 28                    | \$207,778             | 74                      | \$6,820                 | 4               | \$1,947          | 0                  | -                  |
| ATCHISON                | 0           | -                            | 12                    | \$30,585              | 15                      | \$819                   | 1               | \$145            | 0                  |                    |
| AUDRAIN                 | 0           | \$0                          | 13                    | \$94,477              | 125                     | \$6,255                 | 3,374           | \$739,197        | 0                  |                    |
| BARRY                   | 0           | \$0                          | 73                    | \$421,548             | 297                     | \$17,776                | 9               | \$1,426          | 0                  |                    |
| BARTON                  | 0           | \$0                          | 26                    | \$125,988             | 86                      | \$9,692                 | 16              | \$3,800          | 0                  |                    |
| BATES                   | 0           | \$0                          | 22                    | \$76,416              | 61                      | \$12,023                | 2,097           | \$466,236        | 0                  |                    |
| BENTON                  | 0           | ·                            | 20                    | \$218,703             | 128                     | \$5,936                 | 2,504           | \$531,032        | 0                  |                    |
| BOLLINGER               | 0           | \$0                          | 31                    | \$182,891             | 243                     | \$20,846                | 16              | \$3,572          | 0                  |                    |
| BOONE                   | 4           | \$6,553                      | 118                   | \$844,872             | 347                     | \$24,060                | 16,332          | \$3,471,498      | 0                  |                    |
| BUCHANAN                | 3           | \$2,096                      | 276                   | \$1,539,142           | 625                     | \$48,796                | 62              | \$11,538         | 0                  |                    |
| BUTLER                  | 0           | \$0                          | 142                   | \$709,290             | 1,597                   | \$112,660               | 23              | \$3,716          | _                  |                    |
| CALDWELL                | 1           | \$1,402                      | 21                    | \$54,747              | 31                      | \$1,702                 | 14              | \$2,785          | 0                  |                    |
| CALLAWAY                | 0           |                              | 38                    | \$396,302             | 183                     | \$12,134                | 5,222           | \$1,110,087      | 0                  |                    |
| CAMDEN                  | 0           | \$0                          | 35                    | \$241,373             | 140                     | \$9,738                 | 5,423           | \$1,133,946      | 0                  |                    |
| CAMIDEN  CAPE GIRARDEAU | 0           | \$2,337                      | 160                   | \$706.808             | 837                     | \$67,403                | 39              |                  | 0                  |                    |
| CAPE GIRARDEAU  CARROLL | 0           |                              |                       | +,                    |                         |                         |                 | \$6,974<br>\$207 | 0                  |                    |
| CARROLL                 | 0           | \$0<br>\$0                   | 18                    | \$195,962<br>\$51,634 | 40<br>183               | \$3,356<br>\$12,044     | 10              | \$307<br>\$75    | 0                  | 7.5                |
| •                       |             |                              | 14                    | \$51,624              |                         |                         | _               |                  |                    |                    |
| CASS                    | 5           | \$3,980                      | 68                    | \$338,540             | 260                     | \$18,376                | 10,684          | \$2,451,040      |                    |                    |
| CEDAR                   | 0           | \$0                          | 10                    | \$55,453              | 66                      | \$4,922                 | 2,247           | \$517,158        | 0                  |                    |
| CHARITON                | 0           | \$0                          | 7                     | \$47,847              | 71                      | \$4,450                 | 868             | \$183,689        | 0                  | +-                 |
| CHRISTIAN               | 0           | \$0                          | 114                   | \$528,268             | 451                     | \$39,981                | 25              | \$4,188          | 0                  |                    |
| CLARK                   | 0           | \$0                          | 13                    | \$46,488              | 24                      | \$1,848                 | 12              | \$2,601          | 0                  | 7.0                |
| CLAY                    | 2           | \$1,174                      | 141                   | \$1,098,374           | 293                     | \$22,090                | 20,799          | \$4,832,181      | 0                  | **                 |
| CLINTON                 | 0           | * -                          | 43                    | \$120,685             | 72                      | \$5,168                 | 26              | \$5,011          | 0                  |                    |
| COLE                    | 0           | \$0                          | 50                    | \$357,793             | 336                     | \$20,830                | 8,394           | \$1,787,460      | 0                  | 7.                 |
| COOPER                  | 1           | \$1,021                      | 16                    | \$132,832             | 54                      | \$2,255                 | 2,049           | \$424,239        | 0                  | 7.0                |
| CRAWFORD                | 2           | \$1,438                      | 56                    | \$367,998             | 203                     | \$15,994                | 32              | \$6,077          | 0                  | · -                |
| DADE                    | 0           | \$0                          | 13                    | \$49,056              | 50                      | \$4,461                 | 17              | \$3,292          | 0                  | +-                 |
| DALLAS                  | 0           | * -                          | 37                    | \$212,569             | 101                     | \$9,825                 | 14              | \$2,365          | 0                  | **                 |
| DAVIESS                 | 0           | \$0                          | 21                    | \$179,813             | 23                      | \$1,122                 | 5               | \$1,272          | 0                  | + -                |
| DEKALB                  | 0           | \$0                          | 24                    | \$69,376              | 34                      | \$2,553                 | 2               | \$398            | 0                  | 7.                 |
| DENT                    | 1           | \$83                         | 36                    | \$250,679             | 81                      | \$8,246                 | 9               | \$3,305          | 0                  | 7.                 |
| DOUGLAS                 | 1           | \$578                        | 29                    | \$123,383             | 165                     | \$12,455                | 3               | \$412            | 0                  | 7.                 |
| DUNKLIN                 | 2           | \$1,227                      | 138                   | \$590,513             | 1,258                   | \$107,428               | 11              | \$4,300          | 0                  | <b>+</b> -         |
| FRANKLIN                | 2           | \$679                        | 88                    | \$681,893             | 429                     | \$33,273                | 11,938          | \$2,454,050      | -                  | · -                |
| GASCONADE               | 0           | \$0                          | 11                    | \$71,547              | 69                      | \$4,839                 | 1,722           | \$352,514        | 0                  | \$0                |
| GENTRY                  | 0           | \$0                          | 13                    | \$29,941              | 11                      | \$562                   | 2               | \$133            | 0                  | \$0                |
| GREENE                  | 4           | \$2,234                      | 734                   | \$3,232,192           | 2,281                   | \$255,302               | 141             | \$23,450         | 0                  |                    |
| GRUNDY                  | 0           | \$0                          | 22                    | \$229,433             | 38                      | \$5,322                 | 9               | \$3,759          | 0                  | \$0                |
| HARRISON                | 0           | \$0                          | 29                    | \$118,136             | 18                      | \$1,131                 | 7               | \$1,083          | 0                  |                    |
| HENRY                   | 0           | \$0                          | 27                    | \$95,722              | 91                      | \$7,306                 | 3,213           | \$728,051        | 0                  | \$0                |
| HICKORY                 | 0           | \$0                          | 16                    | \$34,111              | 90                      | \$5,089                 | 6               | \$1,443          | 0                  | \$0                |
| HOLT                    | 0           | \$0                          | 4                     | \$13,486              | 22                      | \$1,333                 | 0               | \$0              | 0                  | \$0                |
| HOWARD                  | 0           | \$0                          | 6                     | \$12,503              | 29                      | \$2,696                 | 1,197           | \$247,047        | 0                  | \$0                |
| HOWELL                  | 1           | \$181                        | 107                   | \$357,761             | 436                     | \$40,286                | 17              | \$3,049          | 0                  |                    |
| IRON                    | 1           | \$290                        | 48                    | \$343,476             | 257                     | \$24,273                | 64              | \$11,463         | 0                  |                    |
| JACKSON                 | 24          | \$29,681                     | 852                   | \$6,182,948           | 1,913                   | \$181,514               | 104,751         | \$24,168,176     |                    |                    |
| JASPER                  | 0           | \$0                          | 324                   | \$1,393,720           | 705                     | \$74,524                | 31              | \$6,478          |                    |                    |
| JEFFERSON               | 1           | \$32                         | 154                   | \$1,147,714           | 815                     | \$71,097                | 22,991          | \$4,735,291      |                    |                    |
| JOHNSON                 | 1           | \$4,654                      | 30                    | \$334,485             | 108                     | \$9,111                 | 4,912           | \$1,115,887      | 0                  |                    |
| KNOX                    | 0           | \$0                          | 11                    | \$41,489              | 55                      | \$2,861                 | 2               | \$494            |                    |                    |
| LACLEDE                 | 1           | \$726                        | 41                    | \$264,404             | 149                     | \$12,905                |                 | \$1,362,645      |                    |                    |
| LAFAYETTE               | 0           | \$0                          | 38                    | \$340,476             | 125                     | \$8,464                 | 4,042           | \$932,611        | 0                  |                    |
| LAWRENCE                | 0           |                              | 93                    | \$457,344             | 317                     | \$37,657                | 18              | \$3,782          | 0                  |                    |
| LEWIS                   | 0           |                              | 14                    | \$69,878              | 64                      | \$37,657                | 10              | \$3,762          | 0                  |                    |
| LL VV IO                | U           | φО                           | 14                    | φυઝ,078               | 04                      | φ3,474                  | 10              | φ1,022           | U                  | \$0<br>\$0         |

|                  | INDEPENDENT              | INDEPENDENT     | INPATIENT    | INPATIENT         | LAB & X-RAY   | LAB & X-RAY         | MANAGED             | MANAGED      | MENTAL   | MENTAL            |
|------------------|--------------------------|-----------------|--------------|-------------------|---------------|---------------------|---------------------|--------------|----------|-------------------|
|                  | LIVING WAIVER RECIPIENTS | LIVING WAIVER   | HOSPITAL     | HOSPITAL PAYMENTS | SERVICES      | SERVICES            | CARE                | CARE         | HOSPITAL | HOSPITAL PAYMENTS |
| LINN             | RECIPIENTS 0             | PAYMENTS<br>\$0 | RECIPIENTS 8 | \$31,954          | RECIPIENTS 73 | PAYMENTS<br>\$2,237 | RECIPIENTS<br>1,579 | \$330,959    | -        | _                 |
| LIVINGSTON       | 0                        | \$0             | 32           | \$134,411         | 28            | \$2,237             | ,                   | \$4,099      |          |                   |
| MCDONALD         | 0                        |                 |              | \$181,225         | 162           | \$15,928            |                     | \$0          |          |                   |
| MACON            | 0                        |                 | 11           | \$46,171          | 71            | \$3,705             |                     | \$399,983    |          |                   |
| MADISON          | 0                        | \$0             | 19           | \$140,574         | 169           | \$10,308            |                     | \$427,689    |          |                   |
| MARIES           | 0                        |                 | 6            | \$29,895          | 38            | \$2,237             | 928                 | \$201,172    | <u> </u> |                   |
| MARION           | 0                        | \$0             | 36           | \$208,784         | 129           | \$8,727             | 4,288               | \$912,504    | <u> </u> |                   |
| MERCER           | 0                        | \$0             | 5            | \$166,501         | 8             | \$522               | 4,200               | \$954        | <u> </u> |                   |
| MILLER           | 1                        | \$3,798         | 17           | \$100,651         | 148           | \$14,710            |                     | \$837.429    |          |                   |
| MISSISSIPPI      | 0                        |                 | 32           | \$107,395         | 204           | \$18,993            | 3,070               | \$313        | -        |                   |
| MONITEAU         | 0                        |                 | 14           | \$77,509          | 38            | \$3,560             | _                   | \$353,663    |          |                   |
| MONROE           | 0                        |                 | 4            | \$9,975           | 28            | \$890               |                     | \$240,558    |          |                   |
| MONTGOMERY       | 1                        | \$18            | 11           | \$44,893          | 63            | \$3,257             | 1,601               | \$337,108    | <u> </u> |                   |
| MORGAN           | 0                        | · ·             |              | \$84,077          | 142           | \$8,309             | ,                   | \$654,891    | 0        |                   |
| NEW MADRID       | 0                        |                 |              | \$215,656         | 313           | \$23,716            | ,                   | \$2,440      | <u> </u> |                   |
| NEWTON           | 0                        | \$0             | 96           | \$448,475         | 283           | \$21,191            | 19                  | \$4,566      |          |                   |
| NODAWAY          | 0                        |                 | 26           | \$87,808          | 30            | \$2,167             | 4                   | \$657        | 0        |                   |
| OREGON           | 2                        | \$794           | 34           | \$141,457         | 116           | \$10,640            |                     | \$305        |          |                   |
| OSAGE            | 0                        | •               | 11           | \$155,953         | 37            | \$3,305             |                     | \$195,019    |          |                   |
| OZARK            | 0                        |                 | 15           | \$96,130          | 101           | \$7,752             |                     | \$188        |          | -                 |
| PEMISCOT         | 0                        |                 | 75           | \$287,409         | 427           | \$52.994            | 8                   | \$2,128      |          |                   |
| PERRY            | 1                        | \$567           | 10           | \$160,156         | 56            | \$6,453             |                     | \$443.163    |          |                   |
| PETTIS           | 2                        |                 | 43           | \$239,829         | 360           | \$15,884            | 7,465               | \$1,561,355  |          |                   |
| PHELPS           | 0                        | \$0             | 36           | \$213,359         | 127           | \$14,866            | ,                   | \$1,260,592  |          |                   |
| PIKE             | 0                        |                 | 14           | \$58,188          | 40            | \$3,607             | 2,348               | \$492,065    | <u> </u> |                   |
| PLATTE           | 0                        |                 |              | \$154,263         | 104           | \$12,285            |                     | \$1,504,371  | 0        |                   |
| POLK             | 0                        | \$0             | 30           | \$184,366         | 145           | \$9,921             | 4,883               | \$1,081,751  | 0        | -                 |
| PULASKI          | 0                        | \$0             | 25           | \$149,605         | 82            | \$7,926             | 5,127               | \$1,092,576  |          | -                 |
| PUTMAN           | 1                        | \$903           | 2            | \$9,939           | 28            | \$1,861             | 5                   | \$426        | <u> </u> |                   |
| RALLS            | 0                        | \$0             | 3            | \$69,869          | 22            | \$995               | 930                 | \$184,960    | <u> </u> |                   |
| RANDOLPH         | 1                        | \$1,171         | 27           | \$214,168         | 283           | \$13,598            |                     | \$815,561    | 0        |                   |
| RAY              | 0                        |                 | 9            | \$60,691          | 51            | \$5,108             |                     | \$606,056    | 0        |                   |
| REYNOLDS         | 0                        | \$0             | 13           | \$103,566         | 131           | \$8,483             | 4                   | \$843        | 0        |                   |
| RIPLEY           | 0                        | \$0             | 51           | \$540,357         | 548           | \$41,133            |                     | \$1,126      |          | -                 |
| ST. CHARLES      | 14                       | \$10,456        | 133          | \$920,987         | 503           | \$43,316            | 22,296              | \$4,605,053  | 0        |                   |
| ST. CLAIR        | 0                        | \$0             | 5            | \$24,014          | 33            | \$2,074             | 1,339               | \$299,970    |          |                   |
| ST. FRANCOIS     | 3                        | \$1,639         | 91           | \$704,884         | 577           | \$67,055            | 10,328              | \$2,058,560  | 0        |                   |
| STE.GENEVIEVE    | 1                        | \$194           | 11           | \$59,322          | 50            | \$6,766             | 2,108               | \$417,664    | . 0      | \$0               |
| ST. LOUIS COUNTY | 23                       |                 |              | \$5,089,563       |               | \$266,578           |                     | \$20,535,957 |          |                   |
| SALINE           | 0                        | \$0             | 24           | \$91,293          | 152           | \$7,697             | 3,288               | \$691,944    | . 0      | \$0               |
| SCHUYLER         | 0                        | \$0             | 6            | \$26,351          | 31            | \$1,034             | 1                   | \$0          | 0        | \$0               |
| SCOTLAND         | 0                        | \$0             | 5            | \$41,384          | 15            | \$753               | 38                  | \$5,381      | 0        | \$0               |
| SCOTT            | 2                        | \$1,950         | 109          | \$468,249         | 677           | \$63,853            | 9                   | \$1,683      | 0        | \$0               |
| SHANNON          | 0                        | \$0             | 15           | \$51,345          | 90            | \$7,015             | 2                   | -\$17        | 0        | \$0               |
| SHELBY           | 0                        | \$0             | 4            | \$22,057          | 16            | \$1,296             | 884                 | \$186,420    | 0        |                   |
| STODDARD         | 2                        | \$1,476         | 61           | \$345,320         | 737           | \$53,143            | 2                   | \$16         | 0        | \$0               |
| STONE            | 0                        | \$0             | 62           | \$246,732         | 149           | \$15,228            | 7                   | \$1,708      | 0        | + -               |
| SULLIVAN         | 0                        | \$0             | 8            | \$35,726          | 100           | \$4,226             | 9                   | \$1,721      | 0        | \$0               |
| TANEY            | 0                        | \$0             | 121          | \$325,240         | 347           | \$39,261            | 19                  | \$4,402      | 0        | \$0               |
| TEXAS            | 1                        | \$495           | 64           | \$302,755         | 146           | \$13,773            | 6                   | \$1,158      | 0        | \$0               |
| VERNON           | 0                        | \$0             | 31           | \$191,745         | 111           | \$7,058             | 3,114               | \$730,310    | 0        | * -               |
| WARREN           | 0                        | \$0             | 32           | \$135,415         | 108           | \$7,990             | 4,245               | \$859,748    | 0        | +-                |
| WASHINGTON       | 5                        | \$3,979         | 42           | \$257,413         | 273           | \$38,646            | 4,633               | \$951,931    | 0        |                   |
| WAYNE            | 0                        | \$0             | 36           | \$153,400         | 396           | \$31,286            | 12                  | \$3,483      | 0        |                   |
| WEBSTER          | 0                        | \$0             | 74           | \$232,956         | 267           | \$25,464            | 19                  | \$4,543      | 0        |                   |
| WORTH            | 0                        | \$0             | 7            | \$15,623          | 3             | \$348               | 3                   | \$448        | 0        | + -               |
| WRIGHT           | 0                        | \$0             | 49           | \$233,722         | 227           | \$21,798            | 6                   | \$523        | 0        |                   |
| ST. LOUIS CITY   | 12                       | \$11,387        | 677          | \$5,236,166       | 2,169         | \$239,975           | 57,394              | \$11,902,437 | 0        |                   |
| INVALID COUNTY   | 1                        | \$204           | 23           | \$96,946          | 90            | \$7,095             | 197                 | \$28,100     | 0        | \$0               |

|                | MENTAL HOSPITAL | MENTAL HOSPITAL | MR/DD      | MR/DD        | NON-EMERG. | NON-EMERG.  | NON-PART.  | NON-PART. |
|----------------|-----------------|-----------------|------------|--------------|------------|-------------|------------|-----------|
|                | TCM             | TCM             | WAIVER     | WAIVER       | TRANSPORT. | TRANSPORT.  | PROVIDERS  | PROVIDERS |
|                | RECIPIENTS      | PAYMENTS        | RECIPIENTS | PAYMENTS     | RECIPIENTS | PAYMENTS    | RECIPIENTS | PAYMENTS  |
| STATE TOTAL    | 15,655          | \$5,904,626     | 9,883      | \$60,334,125 | 955,122    | \$3,280,977 | 47         | \$1,517   |
| ADAIR          | 231             | \$74,632        | 119        | \$744,054    | 4,036      | \$19,109    | 0          | \$0       |
| ANDREW         | 29              | \$8,830         | 7          | \$11,839     | 1,809      | \$7,418     | 0          | \$0       |
| ATCHISON       | 11              | \$3,845         | 7          | \$47,748     | 706        | \$3,700     | 0          | \$0       |
| AUDRAIN        | 134             | \$100,478       | 59         | \$164,135    | 4,211      | \$15,889    | 0          | \$0       |
| BARRY          | 85              | \$30,974        | 42         | \$162,243    | 7,261      | \$29,264    | 0          | \$0       |
| BARTON         | 25              | \$7,914         | 11         | \$45,826     | 2,443      | \$10,372    | 0          | \$0       |
| BATES          | 34              | \$11,002        | 23         | \$178,490    | 2,663      | \$11,608    | 1          | \$5       |
| BENTON         | 60              | \$17,764        | 25         | \$163,540    | 3,438      | \$16,307    | 0          | \$0       |
| BOLLINGER      | 2               | \$112           | 13         | \$29,275     | 2,809      | \$14,719    | 0          | \$0       |
| BOONE          | 881             | \$236,002       | 475        | \$3,637,315  | 19,320     | \$65,318    | 2          | \$11      |
| BUCHANAN       | 300             | \$82,849        | 222        | \$1,603,549  | 17,114     | \$72,433    | 0          | \$0       |
| BUTLER         | 11              | \$3,396         | 105        | \$681,324    | 11,827     | \$60,998    | 3          | \$196     |
| CALDWELL       | 16              | \$4,432         | 3          | \$17,425     | 1,357      | \$4,912     | 1          | \$5       |
| CALLAWAY       | 124             | \$57,447        | 86         | \$530,059    | 6,270      | \$22,215    | 0          | \$0       |
| CAMDEN         | 240             | \$76,977        | 105        | \$319,502    | 6,414      | \$20,523    | 0          | \$0       |
| CAPE GIRARDEAU | 295             | \$73,621        | 145        | \$807,823    | 11,412     | \$49,124    | 1          | \$10      |
| CARROLL        | 3               | \$406           | 17         | \$89,229     | 1,349      | \$6,704     | 0          | \$0       |
| CARTER         | 0               | \$0             | 7          | \$28,266     | 1,674      | \$8,987     | 0          | \$0       |
| CASS           | 162             | \$50,134        | 106        | \$526,686    | 12,161     | \$23,166    | 0          | \$0       |
| CEDAR          | 51              | \$13,297        | 38         | \$167,041    | 2,913      | \$12,637    | 0          | \$0       |
| CHARITON       | 30              | \$11,249        | 16         | \$25,406     | 1,158      | \$5,729     | 0          | \$0       |
| CHRISTIAN      | 241             | \$82,429        | 62         | \$186,124    | 11,470     | \$36,908    | 0          | \$0       |
| CLARK          | 18              | \$4,916         | 2          | \$5,984      | 1,159      | \$4,314     | 0          | \$0       |
| CLAY           | 635             | \$244,553       | 377        | \$2,083,737  | 23,565     | \$44,700    | 0          | \$0       |
| CLINTON        | 64              | \$17,850        | 34         | \$160,592    | 2,493      | \$9,190     | 0          | \$0       |
| COLE           | 191             | \$70,960        | 88         | \$313,771    | 9,950      | \$32,282    | 0          | \$0       |
| COOPER         | 133             | \$64,990        | 88         | \$559,652    | 2,563      | \$10,464    | 0          | \$0       |
| CRAWFORD       | 46              | \$11,117        | 2          | \$19,655     | 5,425      | \$24,978    | 0          | \$0       |
| DADE           | 17              | \$3,815         | 4          | \$7,314      | 1,410      | \$5,781     | 0          | \$0       |
| DALLAS         | 28              | \$4,958         | 13         | \$51,203     | 3,297      | \$16,719    | 0          | \$0       |
| DAVIESS        | 6               | \$2,013         | 2          | \$10,226     | 1,442      | \$4,890     | 0          | \$0       |
| DEKALB         | 34              | \$8,951         | 20         | \$68,077     | 1,318      | \$6,850     | 0          | \$0       |
| DENT           | 7               | \$2,203         | 47         | \$272,963    | 3,594      | \$18,658    | 0          | \$0       |
| DOUGLAS        | 6               | \$1,174         | 16         | \$130,360    | 3,045      | \$13,773    | 0          | \$0       |
| DUNKLIN        | 3               | \$1,011         | 39         | \$153,829    | 10,893     | \$56,783    | 0          | \$0       |
| FRANKLIN       | 339             | \$143,476       | 154        | \$566,800    | ,          | \$35,974    | 1          | \$75      |
| GASCONADE      | 40              | \$8,036         | 18         | \$37,653     | 2,175      | \$9,010     | 0          | \$0       |
| GENTRY         | 107             | \$30,352        | 94         | \$632,918    | 1,055      | \$5,110     | 0          | \$0       |
| GREENE         | 1,208           | \$494,200       | 658        | \$4,667,286  |            | \$196,243   |            | \$54      |
| GRUNDY         | 42              | \$8,718         | 10         | \$53,774     | 1,874      | \$10,021    | 0          | \$0       |
| HARRISON       | 50              | \$12,761        | 38         | \$185,951    | 1,696      | \$7,479     |            | \$0       |
| HENRY          | 31              | \$10,967        | 27         | \$119,179    |            | \$19,916    |            | \$0       |
| HICKORY        | 19              | \$6,234         | 10         | \$46,443     | 1,632      | \$8,248     | 0          | \$0       |
| HOLT           | 1               | \$242           | 1          | \$4,354      | 614        | \$2,731     | 0          | \$0       |
| HOWARD         | 109             | \$56,617        | 93         | \$729,323    |            | \$6,695     |            | \$0       |
| HOWELL         | 206             | \$76,920        |            | \$632,003    |            | \$49,275    | 0          | \$0       |
| IRON           | 35              | \$10,765        |            | \$100,190    | 2,740      | \$17,001    | 0          | \$0       |
| JACKSON        | 1,771           | \$855,960       |            | \$6,580,900  |            | \$256,804   | 3          | \$33      |
| JASPER         | 559             | \$236,382       | 278        | \$1,440,779  |            | \$91,425    |            | \$71      |
| JEFFERSON      | 487             | \$171,262       | 300        | \$1,551,410  |            | \$69,909    |            | \$164     |
| JOHNSON        | 141             | \$49,032        | 94         | \$626,425    |            | \$11,996    |            | \$0       |
| KNOX           | 18              | \$5,962         | 7          | \$8,818      |            | \$3,229     |            | \$0       |
| LACLEDE        | 67              | \$20,597        | 34         | \$160,861    | 7,774      | \$29,208    |            | \$0       |
| LAFAYETTE      | 183             | \$44,289        |            | \$1,165,661  | 5,019      | \$12,946    |            | \$0       |
| LAWRENCE       | 116             | \$35,555        | 31         | \$91,887     | 7,780      | \$28,659    | 0          | \$0       |
| LEWIS          | 24              | \$7,396         | 8          | \$8,912      | 1,358      | \$6,444     | 0          | \$0       |
| LINCOLN        | 186             | \$77,748        | 99         | \$506,474    | 8,370      | \$29,078    | 0          | \$0       |

|                    | MENTAL HOSPITAL<br>TCM | MENTAL HOSPITAL<br>TCM | MR/DD<br>WAIVER | MR/DD<br>WAIVER         | NON-EMERG.<br>TRANSPORT.              | NON-EMERG.<br>TRANSPORT. | NON-PART.<br>PROVIDERS | NON-PART.<br>PROVIDERS |
|--------------------|------------------------|------------------------|-----------------|-------------------------|---------------------------------------|--------------------------|------------------------|------------------------|
|                    | RECIPIENTS             | PAYMENTS               | RECIPIENTS      |                         | RECIPIENTS                            | PAYMENTS                 | RECIPIENTS             | PAYMENTS               |
| LINN               | 43                     | \$6,998                | 9               | \$10,652                | 2,100                                 | \$9,256                  | 0                      | \$0                    |
| LIVINGSTON         | 75                     | \$15,258               | 22              | \$93,119                | 2,224                                 | \$12,519                 | 0                      | \$0                    |
| MCDONALD           | 38                     | \$18,688               | 21              | \$76,398                | 5,245                                 | \$17,036                 | 0                      | \$0                    |
| MACON              | 71                     | \$23,630               | 33              | \$94,141                | 2,357                                 | \$10,398                 | 0                      | \$0                    |
| MADISON            | 88                     | \$29,604               | 41              | \$266,918               | 3,050                                 | \$15,502                 | 0                      | \$0                    |
| MARIES             | 11                     | \$4,035                | 2               | \$404                   | 1,217                                 | \$5,426                  | 0                      | \$0                    |
| MARION             | 186                    | \$75,159               | 116             | \$586,684               | 5,834                                 | \$28,587                 | 0                      | \$0                    |
| MERCER             | 9                      | \$1,469                | 1               | \$1,213                 | 530                                   | \$2,665                  | 1                      | \$28                   |
| MILLER             | 101                    | \$33,497               | 31              | \$52,185                |                                       | \$18,632                 | 0                      | \$0                    |
| MISSISSIPPI        | 54                     | \$12,765               | 12              | \$65,916                | 3,896                                 | \$20,866                 | 0                      | \$0                    |
| MONITEAU           | 33                     | \$14,386               | 17              | \$64,660                | 2,062                                 | \$6,509                  | 0                      | \$0                    |
| MONROE             | 43                     | \$19,054               | 19              | \$54,198                | 1,375                                 | \$5,472                  | 0                      | \$0                    |
| MONTGOMERY         | 28                     | \$8,628                | 22              | \$69,925                | 2,084                                 | \$9,149                  | 0                      | \$0                    |
| MORGAN             | 90                     | \$31,493               | 44              | \$230,156               |                                       | \$17,792                 | 0                      | \$0                    |
| NEW MADRID         | 58                     | \$14,132               | 6               | \$26,319                | ,                                     | \$26,019                 | 0                      | \$0                    |
| NEWTON             | 151                    | \$54,206               | 58              | \$287,331               | 10,320                                | \$38,864                 | 2                      | \$82                   |
| NODAWAY            | 62                     | \$18,490               | 42              | \$247,967               | 1,966                                 | \$9,640                  | 0                      | \$0                    |
| OREGON             | 18                     | \$7,069                | 56              | \$556,318               | ,                                     | \$15,596                 | 0                      | \$0                    |
| OSAGE              | 40                     | \$13,496               | 8               | \$5,894                 | 1,164                                 | \$4,967                  | 0                      | \$0                    |
| OZARK              | 17                     | \$6,466                | 5               | \$3,751                 | 2,214                                 | \$9,884                  | 0                      | \$0                    |
| PEMISCOT           | 35                     | \$9,513                | 2               | \$3,196                 | 6,463                                 | \$33.225                 | 0                      | \$0                    |
| PERRY              | 102                    | \$35,017               | 54              | \$391,660               | · · · · · · · · · · · · · · · · · · · | \$11,040                 | 0                      | \$0                    |
| PETTIS             | 209                    | \$60,947               | 126             | \$799,524               | 9,114                                 | \$32,543                 | 1                      | \$14                   |
| PHELPS             | 294                    | \$208,341              | 172             | \$643,510               | · · · · · · · · · · · · · · · · · · · | \$30,787                 | 0                      | \$0                    |
| PIKE               | 120                    | \$41,904               | 76              | \$445,651               | 2,967                                 | \$11,853                 | 0                      | \$0                    |
| PLATTE             | 247                    | \$211,290              | 119             | \$518,701               | 7,065                                 | \$12,296                 | 0                      | \$0                    |
| POLK               | 162                    | \$53,101               | 88              | \$680,853               | 6,132                                 | \$24,647                 | 0                      | \$0                    |
| PULASKI            | 91                     | \$25,928               | 18              | \$70,752                | 6,142                                 | \$24,047                 | 0                      | \$0                    |
| PUTMAN             | 14                     | \$3,231                | 0               | \$70,732                | · · · · · · · · · · · · · · · · · · · | \$3,691                  | 0                      | \$0                    |
| RALLS              | 35                     | \$14,161               | 27              | \$133,964               | 1,214                                 | \$5,379                  | 0                      | \$0                    |
| RANDOLPH           | 156                    | \$58,501               | 62              | \$158,305               | 5,090                                 | \$22,663                 | 0                      | \$0                    |
| RAY                | 37                     | \$9,789                | 52              | \$360,721               | 3,203                                 | \$7,587                  | 0                      | \$0                    |
|                    | 37                     |                        | 8               |                         |                                       | \$8,525                  | 0                      | \$0<br>\$0             |
| REYNOLDS<br>RIPLEY | 1                      | \$9<br>\$433           | 17              | \$35,939                | 1,526                                 |                          | 0                      | \$0<br>\$0             |
| ST. CHARLES        | 712                    | \$295,920              | 586             | \$98,098<br>\$3,967,562 | 4,312<br>25,756                       | \$23,491<br>\$60,248     | 0                      | \$0<br>\$0             |
| ST. CLAIR          | 7 7                    | \$1,521                | 1               |                         | 1,776                                 | \$8,307                  | 0                      | \$0                    |
| ST. FRANCOIS       | 158                    | \$1,521<br>\$47.527    | ·               | \$479                   | · · · · · · · · · · · · · · · · · · · |                          | 0                      | \$0<br>\$0             |
| STE.GENEVIEVE      | 67                     | \$47,527<br>\$12,442   | 83<br>36        | \$276,911               | 14,121<br>2,602                       | \$66,628<br>\$9,498      | _                      | \$0<br>\$0             |
|                    |                        |                        |                 | \$163,575               |                                       |                          |                        |                        |
| ST. LOUIS COUNTY   | 100                    | \$43,938               |                 | \$7,722,048             |                                       | \$319,527                | 5                      | \$272                  |
| SALINE             | 218                    |                        |                 | \$1,569,604             | 4,188                                 | \$16,864                 | 1                      | \$28                   |
| SCHUYLER           | 26                     |                        |                 | \$10,417                |                                       | \$3,358                  |                        | \$0                    |
| SCOTLAND           | 14                     | . ,                    | 2               | \$1,059                 |                                       | \$2,413                  |                        | \$7                    |
| SCOTT              | 154                    | \$46,636               |                 | \$780,111               | 10,128                                | \$49,240                 |                        | \$0                    |
| SHANNON            | 14                     | \$5,259                | 6               | \$49,838                |                                       | \$11,307                 | 0                      | \$0                    |
| SHELBY             | 42                     | \$9,547                | 10              | \$7,736                 |                                       | \$3,838                  |                        | \$0                    |
| STODDARD           | 147                    | \$36,357               | 100             | \$528,734               | 6,673                                 | \$35,453                 |                        | \$0                    |
| STONE              | 25                     | \$4,501                | 8               | \$16,500                |                                       | \$18,469                 |                        | \$0                    |
| SULLIVAN           | 26                     |                        |                 | \$19,958                |                                       | \$6,245                  |                        | \$0                    |
| TANEY              | 120                    | \$39,925               |                 | \$186,298               |                                       | \$37,552                 | 0                      | \$0                    |
| TEXAS              | 81                     | \$21,581               | 33              | \$177,363               |                                       | \$23,272                 | 0                      | \$0                    |
| VERNON             | 136                    | \$46,554               |                 | \$1,324,802             | 4,050                                 | \$18,232                 | 3                      | \$16                   |
| WARREN             | 134                    | \$43,062               | 94              | \$598,182               |                                       | \$14,784                 |                        | \$0                    |
| WASHINGTON         | 97                     | \$18,374               |                 | \$150,408               |                                       | \$30,370                 |                        | \$0                    |
| WAYNE              | 34                     | \$10,679               |                 | \$86,341                | 3,402                                 | \$19,680                 |                        | \$0                    |
| WEBSTER            | 106                    | \$33,789               | 26              | \$76,637                | 6,330                                 | \$22,985                 |                        | \$0                    |
| WORTH              | 2                      | \$959                  |                 | \$262                   | 279                                   | \$1,304                  | 0                      | \$0                    |
| WRIGHT             | 27                     | \$5,191                | 19              | \$96,668                | 5,020                                 | \$23,074                 | 0                      | \$0                    |
| ST. LOUIS CITY     | 517                    |                        |                 | \$719,146               |                                       | \$269,709                |                        | \$444                  |
| INVALID COUNTY     | 79                     | \$41,610               | 88              | \$746,202               | 893                                   | \$561                    | 0                      | \$0                    |

|                | NUIDOE                | NURSE        | NUDCINC             | NUIDOINO            | ODTOMETRIC | ODTOMETRIC             | OLITDATICNIT                          | OUTDATIENT   | DEDCONAL   | DEDCOMAL         |
|----------------|-----------------------|--------------|---------------------|---------------------|------------|------------------------|---------------------------------------|--------------|------------|------------------|
|                | NURSE<br>PRACTITIONER | PRACTITIONER | NURSING<br>FACILITY | NURSING<br>FACILITY | SERVICES   | OPTOMETRIC<br>SERVICES | HOSPITAL                              | HOSPITAL     | CARE       | PERSONAL<br>CARE |
|                | RECIPIENTS            | PAYMENTS     | RECIPIENTS          | PAYMENTS            | RECIPIENTS | PAYMENTS               | RECIPIENTS                            | PAYMENTS     | RECIPIENTS | -                |
| STATE TOTAL    | 166                   | \$7,261      | 24,693              | \$97,679,754        | 11,378     | \$712,162              | 108,212                               | \$53,029,161 | 51,477     | \$57,525,378     |
| ADAIR          | 0                     | -\$130       | 91                  | \$327,688           | 110        | \$7,328                | 612                                   | \$438,509    | 163        | \$107,467        |
| ANDREW         | 0                     | \$0          | 86                  | \$338,982           | 49         | \$3,291                | 358                                   | \$142,492    | 58         | \$52,848         |
| ATCHISON       | 0                     | \$0          | 45                  | \$157,853           | 7          | \$471                  | 107                                   | \$64,730     | 45         | \$27,420         |
| AUDRAIN        | 0                     | \$0          | 78                  | \$309,778           | 41         | \$2,286                | 507                                   | \$192,750    | 145        | \$91,117         |
| BARRY          | 0                     | \$0          | 128                 | \$497,743           | 158        | \$10,134               | 1,080                                 | \$593,961    | 237        | \$211,503        |
| BARTON         | 0                     | \$0          | 81                  | \$370,674           | 55         | \$2,875                | 440                                   | \$202,715    | 91         | \$73,331         |
| BATES          | 0                     | \$0          | 102                 | \$387,160           | 43         | \$2,933                | 349                                   | \$153,947    | 121        | \$94,759         |
| BENTON         | 0                     | \$0          | 112                 | \$474,905           | 41         | \$2,026                | 484                                   | \$196,602    | 243        | \$238,449        |
| BOLLINGER      | 5                     | \$285        | 63                  | \$210,156           | 70         | \$3,986                | 360                                   | \$242,913    | 228        | \$209,671        |
| BOONE          | 0                     | \$0          | 286                 | \$1,121,546         | 119        | \$7,035                | 2,193                                 | \$967,991    | 474        | \$417,558        |
| BUCHANAN       | 0                     | \$0          | 337                 | \$1,198,569         | 304        | \$22,817               | 3,812                                 | \$1,845,785  | 673        | \$611,316        |
| BUTLER         | 9                     | \$297        | 267                 | \$1,010,306         | 320        | \$21,406               | 1,683                                 | \$1,159,216  | 1,021      | \$945,762        |
| CALDWELL       | 0                     | \$0          | 37                  | \$134,780           | 29         | \$1,647                | 254                                   | \$122,337    | 40         | \$27,604         |
| CALLAWAY       | 0                     | \$0          | 121                 | \$455,717           | 59         | \$3,132                | 799                                   | \$282,835    | 160        | \$84,875         |
| CAMDEN         | 0                     | \$0          | 102                 | \$396,439           | 32         | \$2,000                | 565                                   | \$229,404    | 139        | \$84,307         |
| CAPE GIRARDEAU | 0                     | \$0          | 334                 | \$1,584,897         | 203        | \$10,841               | 1,553                                 | \$660,700    | 707        | \$590,183        |
| CARROLL        | 0                     | \$0          | 42                  | \$150,308           | 35         | \$2,111                | 280                                   | \$77,726     | 53         | \$46,058         |
| CARTER         | 0                     | \$0          | 15                  | \$51,646            | 37         | \$2,693                | 234                                   | \$161,267    | 251        | \$237,115        |
| CASS           | 0                     | \$0          | 421                 | \$1,598,340         | 43         | \$2,164                | 846                                   | \$719,540    | 280        | \$292,316        |
| CEDAR          | 0                     | \$0          | 84                  | \$286,316           | 34         | \$1,652                | 367                                   | \$186,527    | 177        | \$125,580        |
| CHARITON       | 0                     | \$0          | 128                 | \$481,758           | 22         | \$1,015                | 121                                   | \$80,259     | 59         | \$49,908         |
| CHRISTIAN      | 0                     | \$0          | 125                 | \$495,007           | 337        | \$24,039               | 1,449                                 | \$743,719    | 363        | \$272,593        |
| CLARK          | 0                     | \$0          | 25                  | \$184,595           | 46         | \$3,321                | 146                                   | \$64,763     | 42         | \$18,595         |
| CLAY           | 0                     | \$0          | 404                 | \$1,535,254         | 145        | \$6,511                | 1,909                                 | \$939,716    | 579        | \$630,076        |
| CLINTON        | 0                     | \$0          | 116                 | \$499,460           | 31         | \$2,128                | 513                                   | \$264,687    | 68         | \$65,533         |
| COLE           | 0                     | \$0          | 237                 | \$982,116           | 56         | \$3,371                | 914                                   | \$395,667    | 259        | \$179,911        |
| COOPER         | 0                     | \$0          | 110                 | \$408,323           | 33         | \$2,297                | 312                                   | \$35,290     | 55         | \$47,134         |
| CRAWFORD       | 0                     | \$0          | 130                 | \$555,256           | 164        | \$9,922                | 880                                   | \$523,930    | 357        | \$295,261        |
| DADE           | 0                     | \$0          | 37                  | \$311,035           | 50         | \$3,111                | 177                                   | \$59,988     | 40         | \$25,934         |
| DALLAS         | 0                     |              | 107                 | \$419,469           | 98         | \$6,752                | 522                                   | \$220,522    | 155        | \$129,465        |
| DAVIESS        | 0                     | \$0          | 18                  | \$59,620            | 37         | \$2,355                | 268                                   | \$118,385    | 21         | \$13,348         |
| DEKALB         | 0                     | * -          | 74                  | \$262,443           | 29         | \$1,865                | 360                                   | \$124,919    | 86         | \$57,013         |
| DENT           | 0                     | + -          | 89                  | \$317,400           | 51         | \$3,115                | 635                                   | \$313,030    | 344        | \$374,886        |
| DOUGLAS        | 0                     |              | 44                  | \$158,423           | 82         | \$5,941                | 339                                   | \$186,674    | 118        | \$87,049         |
| DUNKLIN        | 3                     | ·            | 310                 | \$1,274,838         | 385        | \$23,301               | 1,796                                 | \$1,024,145  | 1,338      | \$1,415,323      |
| FRANKLIN       | 6                     |              | 346                 | \$1,261,228         | 85         | \$4,357                | 1,236                                 | \$616,567    | 425        | \$349,877        |
| GASCONADE      | 0                     | φυ           |                     |                     |            | \$635                  | 228                                   |              |            | \$77,796         |
| GENTRY         | 0                     | T -          |                     | \$221,444           | 13         | \$893                  | 251                                   | \$161,294    |            | \$15,580         |
| GREENE         | 0                     |              |                     | \$4,302,274         | 804        | \$53,433               | ·                                     | \$3,555,944  |            | \$1,200,385      |
| GRUNDY         | 0                     |              |                     | \$463,988           | 63         | \$3,365                |                                       | \$219,025    |            | \$64,773         |
| HARRISON       | 0                     | ·            |                     | \$209,629           | 34         | \$2,284                | 407                                   | \$182,370    |            | \$35,827         |
| HENRY          | 0                     | ·            |                     | \$388,599           | 27         | \$1,655                |                                       | \$249,875    |            | \$217,637        |
| HICKORY        | 0                     |              |                     | \$168,973           | 35         | \$1,856                |                                       | \$84,987     | 75         | \$60,337         |
| HOLT           | 0                     |              |                     | \$112,259           | 14         | \$1,123                |                                       | \$81,649     |            | \$28,926         |
| HOWARD         | 1                     | \$14         | 57                  | \$204,982           | 13         | \$658                  |                                       | \$86,191     | 66         | \$40,066         |
| HOWELL         | 2                     |              | 319                 | \$1,292,059         |            | \$16,801               | 1,733                                 | \$563,891    | 520        | \$375,109        |
| IRON           | 0                     | ·            |                     | \$626,403           | 56         | \$4,066                |                                       | \$261,232    | 341        | \$366,681        |
| JACKSON        | 1                     | \$12         | 2,716               | \$11,063,790        | 447        | \$27,781               | 11,884                                | \$8,145,717  | 5,196      | \$6,981,479      |
| JASPER         | 1                     | \$6          | 319                 | \$1,163,152         | 421        | \$30,309               |                                       | \$2,346,170  |            | \$683,482        |
| JEFFERSON      | 25                    |              | 876                 | \$3,247,727         | 173        | \$9,998                |                                       | \$788,817    | 989        | \$914,145        |
| JOHNSON        | 0                     | ·            |                     | \$615,336           | 31         | \$2,139                |                                       | \$246,297    | 170        | \$175,308        |
| KNOX           | 0                     | ·            |                     | \$35,625            | 23         | \$1,623                |                                       | \$62,955     |            | \$32,949         |
| LACLEDE        | 0                     | ·            |                     | \$515,483           | 75         | \$4,509                |                                       | \$276,634    | 288        | \$183,920        |
| LAMPENCE       | 0                     |              |                     | \$729,834           | 34         | \$2,026                |                                       |              | 165        | \$181,659        |
| LAWRENCE       | 0                     | ·            |                     | \$491,176           | 236        | \$16,110               | · · · · · · · · · · · · · · · · · · · | \$620,973    |            | \$208,488        |
| LEWIS          | 0                     |              |                     | \$319,831           | 35         | \$2,290                |                                       | \$54,339     |            | \$16,051         |
| LINCOLN        | 8                     | \$394        | 203                 | \$722,224           | 83         | \$3,778                | 818                                   | \$284,495    | 323        | \$248,520        |

|                  | NURSE      | NURSE        | NURSING    | NURSING                | OPTOMETRIC | OPTOMETRIC         | OUTPATIENT | OUTPATIENT  | PERSONAL   | PERSONAL              |
|------------------|------------|--------------|------------|------------------------|------------|--------------------|------------|-------------|------------|-----------------------|
|                  |            | PRACTITIONER |            | FACILITY               | SERVICES   | SERVICES           | HOSPITAL   | HOSPITAL    | CARE       | CARE                  |
|                  | RECIPIENTS | PAYMENTS     | RECIPIENTS | PAYMENTS               | RECIPIENTS | PAYMENTS           | RECIPIENTS | PAYMENTS    | RECIPIENTS | PAYMENTS              |
| LINN             | 1          | \$17         | 112        | \$511,286              | 36         | \$1,878            | 272        | \$98,270    | 73         | \$55,409              |
| LIVINGSTON       | 0          | · ·          | 127        | \$562,401              | 67         | \$3,410            | 539        | \$288,202   | 109        | \$65,802              |
| MCDONALD         | 0          | \$0          | 61         | \$230,009              | 90         | \$6,389            | 694        | \$338,927   | 152        | \$131,185             |
| MACON            | 6          | \$311        | 103        | \$435,168              | 20         | \$1,305            | 241        | \$112,777   | 93         | \$65,694              |
| MADISON          | 0          | \$0          | 149        | \$724,665              | 33         | \$2,270            | 373        | \$152,507   | 299        | \$256,959             |
| MARIES           | 0          | \$0          | 59         | \$213,699              | 18         | \$482              | 131        | \$66,210    | 48         | \$40,759              |
| MARION           | 0          | \$0          | 356        | \$1,439,935            | 105        | \$4,674            | 470        | \$223,304   | 334        | \$184,717             |
| MERCER           | 0          | \$0          | 27         | \$100,458              | 15         | \$1,016            | 99         | \$57,849    | 22         | \$12,088              |
| MILLER           | 0          | \$0          | 178        | \$689,757              | 30         | \$2,256            | 450        | \$169,826   | 134        | \$74,088              |
| MISSISSIPPI      | 1          | \$44         | 99         | \$344,854              | 91         | \$6,200            | 587        | \$239,632   | 511        | \$524,973             |
| MONITEAU         | 0          | \$0          | 76         | \$286,572              | 11         | \$661              | 174        | \$50,546    | 49         | \$27,732              |
| MONROE           | 1          | \$17         | 38         | \$134,221              | 20         | \$1,124            | 117        | \$43,181    | 79         | \$40,800              |
| MONTGOMERY       | 0          | \$0          | 147        | \$533,328              | 15         | \$917              | 216        | \$94,283    | 43         | \$38,612              |
| MORGAN           | 0          | \$0          | 117        | \$439,918              | 56         | \$3,527            | 424        | \$153,866   | 148        | \$82,056              |
| NEW MADRID       | 7          | \$448        | 172        | \$547,845              | 145        | \$8,921            | 736        | \$400,971   | 616        | \$626,819             |
| NEWTON           | 0          | \$0          | 269        | \$1,008,724            | 184        | \$13,693           | 1,648      | \$854,202   | 314        | \$259,564             |
| NODAWAY          | 0          | \$0          | 89         | \$309,879              | 41         | \$3,473            | 372        | \$224,359   | 60         | \$41,390              |
| OREGON           | 1          | \$7          | 56         | \$193,681              | 72         | \$5,143            | 522        | \$184,410   | 215        | \$178,982             |
| OSAGE            | 0          |              | 56         | \$217,691              | 11         | \$692              | 111        | \$54,237    | 43         | \$23,723              |
| OZARK            | 0          | \$0          | 91         | \$344,699              | 62         | \$3,737            | 265        | \$82,927    | 77         | \$62,068              |
| PEMISCOT         | 5          | \$213        | 97         | \$392,237              | 229        | \$16,579           | 916        | \$480,828   | 952        | \$1,049,884           |
| PERRY            | 0          | \$0          | 102        | \$392,889              | 23         | \$1,113            | 281        | \$133,265   | 144        | \$126,838             |
| PETTIS           | 0          | \$0          | 354        | \$1,484,949            | 64         | \$3,416            | 844        | \$389,081   | 407        | \$425,310             |
| PHELPS           | 0          | \$0          | 171        | \$678,085              | 90         | \$3,546            | 776        | \$347,314   | 339        | \$262,863             |
| PIKE             | 0          |              | 84         | \$319,184              | 43         | \$2,557            | 346        | \$151,106   | 131        | \$86,496              |
| PLATTE           | 0          | \$0          | 162        | \$657,730              | 38         | \$1,822            | 536        | \$282,038   | 156        | \$146,245             |
| POLK             | 0          |              | 222        | \$819,210              | 73         | \$3,634            | 713        | \$186,259   | 257        | \$151,965             |
| PULASKI          | 0          |              | 127        | \$457,539              | 64         | \$4,073            | 435        | \$179,791   | 172        | \$137,566             |
| PUTMAN           | 0          | ·            | 31         | \$113,111              | 13         | \$846              | 135        | \$73,609    | 45         | \$30,426              |
| RALLS            | 0          |              | 54         | \$236,840              | 13         | \$523              | 80         | \$37,376    | 53         | \$33,975              |
| RANDOLPH         | 3          |              | 231        | \$948,426              | 43         | \$2,648            | 670        | \$358,794   | 286        | \$196,252             |
| RAY              | 0          |              | 123        | \$472,184              | 21         | \$1,060            | 325        | \$200,454   | 97         | \$91,371              |
| REYNOLDS         | 0          |              | 27         | \$83,304               | 35         | \$2,146            | 199        | \$127,395   | 232        | \$252,255             |
| RIPLEY           | 0          |              | 44         | \$177,873              | 100        | \$7,711            | 787        | \$502,576   | 617        | \$590,554             |
| ST. CHARLES      | 12         | \$591        | 582        | \$2,195,494            | 116        | \$5,994            | 1,845      | \$620,799   | 521        | \$533,656             |
| ST. CLAIR        | 0          |              | 31         | \$95,504               | 8          | \$584              | 234        | \$107,095   | 114        | \$87,826              |
| ST. FRANCOIS     | 2          | \$155        | 421        | \$1,607,390            | 152        | \$7,942            | 1,309      | \$864,162   | 1,215      | \$994,545             |
| STE.GENEVIEVE    | 6          |              | 63         | \$231,945              |            |                    | · ·        |             |            |                       |
| ST. LOUIS COUNTY | 34         | \$1,218      | 4,041      | \$16,273,252           | 645        | \$33,848           |            | \$3,169,816 |            |                       |
| SALINE           | 0          | . ,          |            | \$472,332              | 38         | \$1,630            |            |             |            | \$159,211             |
| SCHUYLER         | 0          |              |            | \$78,042               | 22         | \$1,785            |            |             | 30         | \$18,483              |
| SCOTLAND         | 0          |              | 24         | \$91,424               | 30         | \$2,097            | 117        | \$52,200    | 22         | \$13,205              |
| SCOTT            | 0          |              | 225        | \$803,024              | 254        | \$17,569           | 1,594      | \$687,516   | 928        | \$843,194             |
| SHANNON          | 0          |              |            | \$130,034              | 59         | \$4,805            | •          | \$166,931   | 161        | \$130,951             |
| SHELBY           | 1          |              | 45         | \$180,271              | 13         | \$893              |            |             |            |                       |
| STODDARD         | 3          |              | 170        | \$586,521              | 188        | \$13,168           |            | \$450,790   |            | \$561,569             |
| STONE            | 0          |              |            | \$475,553              | 104        | \$6,614            |            | \$283,582   | 136        | \$103,899             |
| SULLIVAN         | 1          | \$0<br>\$7   | 96         | \$403,885              | 28         | \$1,903            |            | \$140,729   |            | \$45,484              |
| TANEY            | 0          |              | 165        | \$636,710              |            | \$16,429           |            | \$622,444   |            | \$206,192             |
| TEXAS            | 0          |              |            | \$438,817              | 96         | \$6,381            | 727        | \$272,842   | 254        | \$200,192             |
| VERNON           | 0          | · ·          |            | \$495,195              |            | \$2,290            |            |             |            | \$214,090             |
| WARREN           | 0          |              | 63         | \$226,149              |            | \$2,290<br>\$1,067 | 430        | \$221,692   |            | \$209,330<br>\$80,426 |
| WASHINGTON       | 1          | \$0<br>\$36  | 94         | \$226,149              | 81         | \$1,067            |            | \$145,076   | 626        | \$60,426<br>\$668,132 |
| WAYNE            | 0          |              |            |                        |            |                    |            | \$356,426   |            |                       |
|                  |            |              |            | \$191,827<br>\$297,077 | 120        | \$5,941<br>\$9,024 | 484        |             | 476        |                       |
| WEBSTER          | 0          |              |            | \$387,977              | 139        | \$8,024            | 757        | \$297,057   | 201        | \$187,782             |
| WORTH            | 0          | ·            |            | \$40,130               |            | \$448              |            |             | 5          |                       |
| WRIGHT           | 0          | * -          |            | \$429,412              | 129        | \$9,680            |            | \$263,515   |            | \$189,352             |
| ST. LOUIS CITY   | 20         |              | 1,545      | \$6,706,671            | 554        | \$29,083           |            | \$3,021,362 | -          | \$12,873,869          |
| INVALID COUNTY   | 0          | \$0          | 1          | \$4,634                | 18         | \$1,330            | 273        | \$162,787   | 5          | \$10,765              |

|                  | PHARMACY      | PHARMACY              | PHYSICALLY DISABLED | PHYSICALLY DISABLED | PHYSICIAN  | PHYSICIAN      | PODIATRY   | PODIATRY          |
|------------------|---------------|-----------------------|---------------------|---------------------|------------|----------------|------------|-------------------|
|                  | SERVICES      | SERVICES              | WAIVER              | WAIVER              | SERVICES   | SERVICES       | SERVICES   | SERVICES          |
|                  | RECIPIENTS    | PAYMENTS              | RECIPIENTS          | PAYMENTS            | RECIPIENTS | PAYMENTS       | RECIPIENTS | PAYMENTS          |
| STATE TOTAL      | 262,179       | \$95,613,462          | 146                 | \$1,545,932         | 6,876      | \$610,412      | 6,693      | \$257,908         |
| ADAIR            | 1,316         | \$509,903             | 0                   | \$0                 | 61         | \$5,225        | 44         | \$1,065           |
| ANDREW           | 536           | \$191,767             | 0                   | \$0                 | 12         | \$619          | 30         | \$1,651           |
| ATCHISON         | 182           | \$54,479              | 0                   | \$0                 | 1          | \$375          | 20         | \$267             |
| AUDRAIN          | 1,365         | \$691,379             | 1                   | \$588               | 79         | \$3,448        | 14         | \$1,363           |
| BARRY            | 1,830         | \$655,755             | 1                   | \$17,176            | 42         | \$3,570        | 34         | \$1,277           |
| BARTON           | 674           | \$254,580             | 0                   | * -                 | 14         | \$1,685        | 11         | \$753             |
| BATES            | 843           | \$813,683             | 1                   | \$15,890            | 5          | \$188          | 22         | \$363             |
| BENTON           | 1,012         | \$392,603             | 1                   | \$5,659             | 33         | \$1,570        | 8          | \$563             |
| BOLLINGER        | 951           | \$314,383             | 0                   | \$0                 | 23         | \$2,093        | 19         | \$696             |
| BOONE            | 5,322         | \$1,736,605           | 6                   | \$66,568            | 51         | \$2,874        | 78         | \$8,794           |
| BUCHANAN         | 5,095         | \$1,975,598           | 4                   | \$25,742            | 198        | \$17,475       | 166        | \$5,510           |
| BUTLER           | 4,113         | \$1,420,173           | 0                   | * -                 | 158        | \$10,819       | 251        | \$12,931          |
| CALDWELL         | 257           | \$68,367              | 0                   | \$0                 | 8          | \$1,024        | 8          | \$366             |
| CALLAWAY         | 1,876         | \$854,605             | 2                   | \$15,896            | 12         | \$645          | 49         | \$2,041           |
| CAMDEN           | 1,717         | \$834,714             | 1                   | \$5,745             | 25         | \$2,400        | 43         | \$2,290           |
| CAPE GIRARDEAU   | 3,096         | \$979,641             | 1                   | \$15,631            | 138        | \$8,402        | 83         | \$2,436           |
| CARROLL          | 401           | \$180,888             | 0                   | \$0                 | 8          | \$904          | 10         | \$816             |
| CARTER           | 548           | \$216,353             | 0                   | *-                  | 25         | \$1,333        | 39         | \$1,922           |
| CASS             | 3,295         | \$1,229,265           | 2                   | \$19,717            | 45         | \$2,949        | 28         | \$791             |
| CEDAR            | 937           | \$305,984             | 0                   | \$0                 | 1          | \$552          | 9          | \$594             |
| CHARITON         | 376           | \$155,126             | 0                   | \$0                 | 7          | \$372          | 2          | \$16              |
| CHRISTIAN        | 3,017         | \$1,298,773           | 2                   | \$17,390            | 69         | \$15,173       | 42         | \$2,202           |
| CLARK            | 340           | \$103,475             | 0                   | +-                  | 1          | \$60           | 3          | \$48              |
| CLAY             | 5,790         | \$1,865,211           | 5                   | \$22,121            | 78         | \$13,472       | 48         | \$1,052           |
| CLINTON          | 673           | \$179,829             | 0                   | \$0                 | 37         | \$4,165        | 26         | \$1,291           |
| COLE             | 2,923         | \$1,015,947           | 1                   | \$6,162             | 18         | \$2,050        | 51         | \$2,091           |
| COOPER           | 671           | \$234,137             | 0                   | \$0                 | 11         | -\$133         | 22         | \$287             |
| CRAWFORD         | 1,777         | \$635,657             | 1                   | \$6,046             | 65         | \$4,268        | 52         | \$1,824           |
| DADE             | 403           | \$155,537             | 1                   | \$22,576            | 11         | \$2,011        | 14         | \$212             |
| DALLAS           | 1,041         | \$431,680             | 1                   | \$12,901            | 11         | \$4,256        | 7          | \$377             |
| DAVIESS          | 377           | \$112,313             | 0                   | \$0                 | 14         | \$728          | 9          | \$368             |
| DEKALB           | 357           | \$147,247             | 0                   | \$0                 | 14         | \$2,280        | 16         | \$325             |
| DENT             | 1,228         | \$385,013             | 1                   | \$11,123            | 63         | \$2,719        | 61         | \$2,442           |
| DOUGLAS          | 864           | \$260,346             | 0                   | · ·                 | 24         | \$3,784        | 10         | \$331             |
| DUNKLIN          | 3,860         | \$1,414,281           | 0                   | · ·                 | 188        | \$10,198       | 88         | \$3,324           |
| FRANKLIN         | 3,997         | \$1,368,635           | 2                   | \$36,093            | 56<br>5    | \$3,679        | 68         | \$2,340           |
| GASCONADE        | 625           | \$204,936<br>\$85,003 | 0                   | \$0<br>\$0          | 5<br>11    | \$257<br>\$539 |            | \$664<br>\$79     |
| GENTRY<br>GREENE | 374           | \$5,117,358           | 7                   | \$70,637            | 325        | \$48,562       | 270        |                   |
| GRUNDY           | 12,917<br>594 | \$232,452             | 0                   |                     | 18         | \$1,435        |            | \$15,762<br>\$871 |
| HARRISON         | 545           | \$155,841             | 0                   | \$0                 | 16         | \$2,454        | 3          | \$222             |
| HENRY            | 1,310         | \$448,895             | 2                   | \$14,415            | 26         | \$2,454        |            | \$222<br>\$469    |
| HICKORY          | 475           | \$210,769             | 1                   | \$10,659            | 7          | \$1,169        | 2          | \$58              |
| HOLT             | 174           | \$48,624              | 0                   | \$10,039            | 5          | \$1,007        | 3          | \$309             |
| HOWARD           | 468           | \$135,309             | 0                   |                     | 5          | \$157          |            | \$497             |
| HOWELL           | 2,785         | \$926,240             | 1                   | \$72,088            | 103        | \$10,165       |            | \$2,072           |
| IRON             | 1,045         | \$489,985             | 0                   | \$0                 | 28         | \$1,963        | 27         | \$2,722           |
| JACKSON          | 28,163        | \$10,214,812          | 17                  | \$156,493           | 775        | \$50,773       | 538        | \$23,049          |
| JASPER           | 6,375         | \$2,467,368           | 0                   | \$130,493           | 331        | \$35,455       |            | \$4,927           |
| JEFFERSON        | 7,999         | \$2,893,436           | 5                   | \$71,756            | 130        | \$14,009       |            | \$8,608           |
| JOHNSON          | 1,664         | \$719,397             | 1                   | \$18,157            | 130        | \$1,664        | 30         | \$438             |
| KNOX             | 229           | \$90,185              | 0                   |                     | 8          | \$1,004        | 5          | \$436<br>\$148    |
| LACLEDE          | 2,279         | \$704,928             | 0                   | \$0                 | 14         | \$1,340        |            | \$1,369           |
| LAFAYETTE        | 1,570         | \$527,840             | 1                   | \$10,877            | 24         | \$1,244        | 8          | \$804             |
| LAWRENCE         | 2,213         | \$716,976             | 1                   | \$6,087             | 51         | \$7,252        | 39         | \$1,824           |
| LEWIS            | 402           | \$109,896             | 0                   | \$0,007             | 3          | \$306          |            | \$683             |
| LINCOLN          | 2,377         | \$853,406             | 4                   | \$38,979            | 49         | \$4,046        |            |                   |
| L.: 100L11       | 2,311         | ψυυυ,400              | 4                   | ψ50,979             | 49         | ψ4,040         | 90         | ψ1,334            |

|                  | PHARMACY   | PHARMACY     | PHYSICALLY DISABLED | PHYSICALLY DISABLED | PHYSICIAN  | PHYSICIAN | PODIATRY   | PODIATRY |
|------------------|------------|--------------|---------------------|---------------------|------------|-----------|------------|----------|
|                  | SERVICES   | SERVICES     | WAIVER              | WAIVER              | SERVICES   | SERVICES  | SERVICES   | SERVICES |
|                  | RECIPIENTS | PAYMENTS     | RECIPIENTS          | PAYMENTS            | RECIPIENTS | PAYMENTS  | RECIPIENTS | PAYMENTS |
| LINN             | 588        | \$209,876    | 0                   | ¥ -                 | 29         | \$838     |            | \$548    |
| LIVINGSTON       | 665        | \$242,060    | 0                   | ¥ -                 | 37         | \$1,764   | 10         | + ,      |
| MCDONALD         | 1,153      | \$276,823    | 1                   | \$7,197             | 23         | \$5,844   | 30         | \$825    |
| MACON            | 734        | \$231,369    | 0                   | ¥ -                 | 27         | \$844     |            | \$249    |
| MADISON          | 1,189      | \$431,198    | 2                   | \$14,550            | 12         | \$470     |            | , ,      |
| MARIES           | 371        | \$185,726    | 0                   | ¥ -                 | 6          | \$983     | 10         |          |
| MARION           | 1,944      | \$744,851    | 1                   | \$6,105             | 5          | \$622     | 93         | + ,      |
| MERCER           | 156        | \$50,456     | 0                   | ¥ -                 | 3          | \$211     | 2          | ·        |
| MILLER           | 1,354      | \$572,798    | 0                   | T -                 | 23         | \$1,015   | _          | \$1,638  |
| MISSISSIPPI      | 1,338      | \$415,548    | 0                   | T -                 | 16         | \$1,060   |            | + ,      |
| MONITEAU         | 535        | \$212,915    | 0                   | ¥ -                 | 8          | \$694     |            | \$353    |
| MONROE           | 434        | \$197,119    | 1                   | \$8,332             | 10         | \$1,067   | 17         | \$398    |
| MONTGOMERY       | 636        | \$184,172    | 0                   | ¥ -                 | 12         | \$366     |            | •        |
| MORGAN           | 1,188      | \$474,469    | 1                   | \$5,289             | 11         | \$685     |            | \$1,258  |
| NEW MADRID       | 1,677      | \$594,124    | 2                   | . ,                 | 21         | \$3,079   |            | + , -    |
| NEWTON           | 2,712      | \$861,872    | 2                   | ' '                 | 86         | \$6,338   |            | \$2,671  |
| NODAWAY          | 539        | \$140,581    | 0                   | *-                  | 14         | \$949     |            | \$745    |
| OREGON           | 942        | \$311,503    | 0                   | T -                 | 25         | \$3,888   | 16         |          |
| OSAGE            | 360        | \$107,639    | 0                   | T -                 | 3          | \$200     | 14         | \$450    |
| OZARK            | 534        | \$218,769    | 0                   | ¥ -                 | 25         | \$2,946   |            | \$558    |
| PEMISCOT         | 2,188      | \$693,912    | 0                   | ¥ -                 | 175        | \$17,013  |            | \$598    |
| PERRY            | 886        | \$261,284    | 1                   | + ,                 | 2          | \$42      | 28         | ·        |
| PETTIS           | 2,485      | \$1,132,625  | 3                   | \$13,059            | 79         | \$5,382   | 31         | \$1,686  |
| PHELPS           | 2,561      | \$762,407    | 1                   | \$25,973            | 84         | \$6,108   | 163        | \$9,603  |
| PIKE             | 842        | \$304,875    | 1                   | \$12,608            | 10         | \$805     | 12         | \$357    |
| PLATTE           | 1,631      | \$529,872    | 1                   | \$5,346             | 39         | \$5,389   |            | , ,      |
| POLK             | 1,891      | \$851,305    | 1                   | \$6,594             | 10         | \$1,270   |            |          |
| PULASKI          | 1,632      | \$530,125    | 1                   | \$4,837             | 22         | \$1,472   | 28         | \$1,192  |
| PUTMAN           | 224        | \$96,459     | 0                   | * -                 | 4          | \$282     | 2          | \$212    |
| RALLS            | 380        | \$175,171    | 0                   | * -                 | 5          | \$412     | 15         |          |
| RANDOLPH         | 1,600      | \$571,848    | 0                   | \$0                 | 98         | \$4,811   | 35         | \$2,031  |
| RAY              | 949        | \$269,820    | 1                   | \$11,827            | 9          | \$591     | 28         | \$382    |
| REYNOLDS         | 557        | \$191,731    | 0                   | T -                 | 37         | \$2,331   | 30         | \$1,113  |
| RIPLEY           | 1,716      | \$603,704    | 0                   | \$0                 | 59         | \$2,425   | 80         | \$3,546  |
| ST. CHARLES      | 6,999      | \$2,437,639  | 10                  | \$81,297            | 196        | \$9,921   | 173        | \$4,693  |
| ST. CLAIR        | 552        | \$188,821    | 0                   | ¥ -                 | 1          | \$4       | 2          | \$37     |
| ST. FRANCOIS     | 4,852      | \$1,964,816  | 0                   | \$0                 | 48         | \$9,268   | 115        | \$4,799  |
| STE.GENEVIEVE    | 807        | \$371,672    |                     |                     | 5          |           |            |          |
| ST. LOUIS COUNTY | 29,459     | \$10,250,026 |                     |                     | 723        | \$52,487  | 1,133      |          |
| SALINE           | 1,429      | \$436,358    | 0                   | · ·                 | 14         | \$1,536   | 33         |          |
| SCHUYLER         | 223        | \$62,273     |                     | · ·                 | 11         | \$621     | 1          | \$8      |
| SCOTLAND         | 211        | \$65,803     | 0                   | ·                   | 3          | \$247     | 0          |          |
| SCOTT            | 3,237      | \$1,031,737  | 3                   |                     | 49         | \$3,752   |            |          |
| SHANNON          | 646        | \$194,202    | 0                   | · ·                 | 15         | \$1,389   |            | ·        |
| SHELBY           | 329        | \$114,375    | 1                   | \$19,835            | 4          | \$85      |            | \$146    |
| STODDARD         | 2,443      | \$767,441    | 0                   | * -                 | 54         | \$4,986   |            | \$4,772  |
| STONE            | 1,143      | \$428,345    |                     |                     | 32         | \$8,917   | 31         | \$1,265  |
| SULLIVAN         | 384        | \$187,544    | 0                   | · ·                 | 14         | \$2,385   | 4          | \$147    |
| TANEY            | 2,391      | \$782,049    |                     |                     | 57         | \$7,596   |            |          |
| TEXAS            | 1,481      | \$483,938    |                     | ·                   | 68         | \$5,893   |            | . ,      |
| VERNON           | 1,217      | \$429,909    | 1                   | \$13,460            | 30         | \$2,670   |            | . ,      |
| WARREN           | 1,377      | \$452,014    | 2                   |                     | 19         | \$1,556   |            | \$802    |
| WASHINGTON       | 2,177      | \$871,790    |                     | · ·                 | 19         | \$1,961   | 27         | \$930    |
| WAYNE            | 1,207      | \$390,877    | 1                   | \$20,852            | 43         | \$3,172   |            |          |
| WEBSTER          | 1,656      | \$540,035    | 1                   | + /                 | 70         | \$7,579   |            | • '      |
| WORTH            | 88         | \$25,722     | 0                   | \$0                 | 3          | \$105     |            | \$5      |
| WRIGHT           | 1,402      | \$627,059    |                     | ·                   | 25         | \$3,083   |            | \$726    |
| ST. LOUIS CITY   | 19,846     | \$7,951,728  |                     | \$9,978             | 783        | \$75,403  |            |          |
| INVALID COUNTY   | 389        | \$120,697    | 0                   | \$0                 | 2          | \$131     | 4          | \$410    |

| PART  |                | DDIVATE HOME | DDIVATE HOME | PSYCH CARE | PSYCH CARE | DOVOU DELIAD | DOVOU DELIAD | DOVOH DEHAD | DOVOU DELIAD |
|--|----------------|--------------|--------------|------------|------------|--------------|--------------|-------------|--------------|
| STATE TOTAL  |                |              |              |            |            |              |              |             |              |
| ADAIR  O SO O SO O SO O SO SO SO SO SO SO SO SO  |                |              |              |            |            |              |              |             |              |
| ANDREW  O SO O SO O SO 177 \$4,611 O SO ALDRAIN  ALDRAIN  O SO O SO D SO 177 \$4,611 O SO ALDRAIN  O SO O SO D SO 120 \$180,073 O SO ALDRAIN  O SO O SO D SO D 120 \$180,073 O SO SO BARTON  O SO O SO D SO D 120 \$170,141 O SO SO D SO D SO D SO D SO D SO D SO  | STATE TOTAL    | 79           | \$531,747    | 27         | \$362,919  | 24,329       | \$20,074,652 | 0           | \$0          |
| ATCHISON 0 \$0 0 \$0 17 \$4,411 0 \$30 ALDSAIN 0 \$0 0 \$0 0 \$0 173 \$4,611 0 \$30 BARRY 0 \$0 \$0 0 \$0 123 \$898,073 0 \$30 BARRY 0 \$0 \$0 0 \$0 126 \$70,144 0 \$30 BARRY 0 \$0 \$0 0 \$0 126 \$70,244 0 \$30 BARTON 0 \$0 \$0 0 \$0 120 \$72,227 0 \$30 BATES 0 \$0 \$0 0 \$0 1167 \$50,232 \$32,823 0 \$30 BATES 0 \$0 \$0 0 \$0 1167 \$50,232 \$37 0 \$30 BOLLINGER 0 \$0 \$0 0 \$0 1177 \$22,2397 0 \$30 BOLLINGER 0 \$0 \$0 0 \$0 177 \$22,2397 0 \$30 BOLLINGER 0 \$0 0 \$0 0 \$0 177 \$22,2397 0 \$30 BUCHANAN 0 \$0 \$0 0 \$0 177 \$22,2397 0 \$30 BUCHANAN 0 \$0 0 \$0 0 \$0 177 \$22,2397 0 \$30 BUCHANAN 0 \$0 0 \$0 0 \$0 177 \$22,2397 0 \$30 BUCHANAN 0 \$0 0 \$0 0 \$0 177 \$22,2397 0 \$30 BUCHANAN 0 \$0 0 \$0 0 \$0 177 \$22,2397 0 \$30 BUCHANAN 0 \$0 0 \$0 0 \$0 177 \$22,2397 0 \$30 BUCHANAN 0 \$0 0 \$0 0 \$0 177 \$22,2397 0 \$30 BUCHANAN 0 \$0 0 \$0 0 \$0 177 \$22,2397 0 \$30 BUCHANAN 0 \$0 0 \$0 0 \$0 177 \$22,2397 0 \$30 BUCHANAN 0 \$0 0 \$0 0 \$0 177 \$22,2397 0 \$30 BUCHANAN 0 \$0 0 \$0 0 \$0 177 \$31,600 0 \$30 BUCHANAN 0 \$0 0 \$0 0 \$0 177 \$31,600 0 \$30 CALDWELL 0 \$0 0 0 \$0 0 \$0 177 \$31,600 0 \$30 CALLAWAY 0 0 \$0 0 \$0 0 \$0 21 \$31,600 0 \$30 CALLAWAY 0 0 \$0 0 \$0 0 \$0 21 \$31,600 0 \$30 CARPEGRADEAU 0 \$0 0 1 \$10,946 489 \$750,300 0 \$30 CARPEGRADEAU 0 \$0 0 0 \$0 0 \$30 38 \$25,767 0 \$30 CARROLL 0 0 \$0 0 \$0 0 \$30 38 \$25,767 0 \$30 CASS 0 0 \$0 0 \$30 38 \$22,400 0 \$30 CEDAR 0 \$0 0 \$0 0 \$30 38 \$22,400 0 \$30 CEDAR 0 \$0 0 \$0 0 \$30 38 \$32,400 0 \$30 CEDAR 0 \$0 0 \$0 0 \$30 38 \$32,400 0 \$30 CEDAR 0 \$0 0 \$0 0 \$0 119 \$222,234 0 \$30 CHARSTOAL 0 \$0 0 \$0 0 \$0 19 \$32,400 0 \$30 CEDAR 0 \$0 0 \$0 0 \$0 19 \$32,400 0 \$30 CEDAR 0 \$0 0 \$0 0 \$0 19 \$32,400 0 \$30 CEDAR 0 \$0 0 \$0 0 \$0 19 \$32,400 0 \$30 CEDAR 0 \$0 0 \$0 0 \$0 19 \$32,400 0 \$30 CEDAR 0 \$0 0 \$0 0 \$30 \$33 \$32,400 0 \$30 CEDAR 0 \$0 0 \$0 0 \$0 19 \$32,400 0 \$30 CEDAR 0 \$0 0 \$0 0 \$0 19 \$32,400 0 \$30 CEDAR 0 \$0 0 \$0 0 \$0 19 \$32,400 0 \$30 CEDAR 0 \$0 0 \$0 0 \$0 19 \$32,400 0 \$30 CEDAR 0 \$0 0 \$0 0 \$0 19 \$32,400 0 \$30 CEDAR 0 \$0 0 \$0 0 \$0 19 \$33,400 0 \$30 CEDAR 0 \$0 0 \$0 0 \$0 19 \$33,400 0 \$30 CEDAR 0 \$0 0 \$0 0 \$0 0 \$30 \$33 \$32,400 0 \$30 CEDAR 0 \$0 0 \$0 0 \$0 0 \$30 \$33 \$32,400 0 \$30 CEDAR 0 \$0 0 \$0 0 \$0 0 \$30 \$33 \$32,400 0  | ADAIR          | 0            | \$0          | 0          | \$0        | 184          | \$104,231    | 0           | \$0          |
| AUDRAIN 0 S0 0 50 213 \$180,073 0 0 50 213 \$180,073 0 0 50 6ARTON 0 \$0 0 50 0 50 126 \$70,144 0 0 50 6ARTON 0 \$0 0 50 0 50 126 \$70,144 0 0 50 6ARTON 0 \$0 0 50 0 50 126 \$70,144 0 0 50 6ARTON 0 \$0 0 50 0 50 126 \$70,144 0 0 50 6ARTON 0 \$0 0 50 0 50 140 8 \$70,272 0 0 50 50 6ARTON 0 0 \$0 0 50 0 50 140 8 \$70,272 0 0 50 50 6ARTON 0 0 50 0 50 0 50 157 \$50,592 0 0 50 50 6ARTON 0 0 50 0 50 0 50 157 \$50,592 0 0 50 50 6ARTON 0 0 50 0 50 0 50 0 50 6ARTON 0 0 50 0 50 6ARTON 0 0 50 0 50 0 50 0 50 6ARTON 0 0 50 0 50 6A   | ANDREW         | 0            | \$0          | 0          | \$0        | 36           | \$8,867      | 0           | \$0          |
| BARRY 0 0 S0 0 50 126 \$70,144 0 0 \$30 BARTON 0 0 S0 0 50 23 \$32,823 0 6 \$30 BATES 0 S0 0 \$50 100 \$72,227 0 0 \$30 BATES 0 0 \$50 0 \$50 100 \$72,227 0 0 \$30 BOLLINGER 0 0 \$50 0 \$50 1177 \$222,327 0 0 \$30 BOLLINGER 0 0 \$50 0 \$50 1177 \$222,327 0 0 \$30 BOLLINGER 0 0 \$50 0 0 \$50 1177 \$222,327 0 0 \$30 BOLLINGER 0 0 \$50 0 0 \$50 1772 \$223,327 0 0 \$30 BOLLINGER 0 0 \$50 0 0 \$50 1772 \$223,327 0 0 \$30 BUCHANAN 0 0 \$50 0 0 \$50 1762 \$253,527 0 0 \$30 BUCHANAN 0 0 \$50 0 0 \$50 1762 \$253,527 0 0 \$30 BUCHANAN 0 0 \$50 0 0 \$50 1762 \$253,527 0 0 \$30 BUCHANAN 0 0 \$50 0 0 \$50 1762 \$253,534 0 0 \$30 BUCHANAN 0 0 \$50 0 0 \$50 1762 \$253,534 0 0 \$30 BUCHANAN 0 0 \$50 0 0 \$50 1762 \$253,534 0 0 \$30 BUCHANAN 0 0 \$50 0 0 \$50 1762 \$253,534 0 0 \$30 BUCHANAN 0 0 \$50 0 0 \$50 1762 \$253,534 0 0 \$30 BUCHANAN 0 0 \$50 0 0 \$50 130 131 \$513,600 0 0 \$30 GALDAWAY 0 0 \$50 0 0 \$50 130 131 \$513,600 0 0 \$30 GALDAWAY 0 0 \$50 0 0 \$50 120 1 \$515,444 0 0 \$30 GALDAWAY 0 0 \$50 0 0 \$50 201 \$315,600 0 0 \$30 GALDAWAY 0 0 \$50 0 0 \$50 201 \$315,600 0 0 \$30 GALDAWAY 0 0 \$50 0 0 \$50 201 \$315,600 0 0 \$30 GALDAWAY 0 0 \$50 0 0 \$50 0 \$30 330 \$227,600 0 \$30 GALDAWAY 0 0 \$50 0 0 \$50 3 33 \$227,600 0 350 GALDAWAY 0 0 \$50 0 0 \$50 133 \$322,200 0 0 \$30 GALDAWAY 0 0 \$50 0 0 \$50 133 \$322,200 0 0 \$30 GALDAWAY 0 0 \$50 0 0 \$50 133 \$322,200 0 \$30 GALDAWAY 0 0 \$50 0 0 \$50 133 \$322,200 0 \$30 GALDAWAY 0 0 \$50 0 0 \$50 133 \$312,000 0 \$30 GALDAWAY 0 0 \$50 0 0 \$50 133 \$312,000 0 \$30 GALDAWAY 0 0 \$50 0 0 \$50 133 \$312,000 0 \$30 GALDAWAY 0 0 \$50 0 0 \$50 133 \$312,000 0 \$30 GALDAWAY 0 0 \$50 0 0 \$50 133 \$312,000 0 \$30 GALDAWAY 0 0 \$50 0 0 \$50 133 \$312,000 0 \$30 GALDAWAY 0 0 \$50 0 0 \$50 133 \$312,000 0 \$30 GALDAWAY 0 0 \$50 0 0 \$50 133 \$312,000 0 \$30 GALDAWAY 0 0 \$50 0 0 \$50 133 \$312,000 0 \$30 GALDAWAY 0 0 \$50 0 0 \$50 133 \$312,000 0 \$30 GALDAWAY 0 0 \$50 0 0 \$50 133 \$312,000 0 \$30 GALDAWAY 0 0 \$50 0 0 \$50 133 \$312,000 0 \$30 GALDAWAY 0 0 \$50 0 0 \$50 133 \$312,000 0 \$30 GALDAWAY 0 0 \$50 0 0 \$50 133 \$312,000 0 \$30 GALDAWAY 0 0 \$50 0 0 \$50 133 \$312,000 0 \$30 GALDAWAY 0 0 \$50 0 0 \$50 133 \$312,000 0 0 \$30 GALDAWAY 0 0 \$   | ATCHISON       | 0            | \$0          | 0          | \$0        | 17           | \$4,611      | 0           | \$0          |
| BARTON  0  | AUDRAIN        | 0            | \$0          | 0          | \$0        | 213          | \$189,073    | 0           | \$0          |
| BATES 0 0 50 0 50 108 578,227 0 55 55 55 55 55 55 55 55 50 108 5776 57 589,339 0 580 BENTON 0 0 50 0 50 157 589,339 0 580 BENTON 0 0 50 0 50 171 589,339 0 580 BENTON 0 0 50 0 50 171 589,339 0 580 BENTON 0 0 50 0 50 171 589,339 0 0 580 BENTON 0 0 50 0 50 171 589,339 0 0 580 BENTON 0 0 50 0 50 171 589,339 0 0 580 BENTON 0 0 50 0 50 171 589,349 0 0 580 BENTON 0 0 50 0 50 360 371 589,341 0 0 580 BENTON 0 0 50 0 50 371 581,341 0 0 580 ALLAWAY 0 0 50 0 0 50 0 31 581,341 0 0 580 ALLAWAY 0 0 50 0 0 50 0 214 581,341 0 0 580 ALLAWAY 0 0 50 0 0 50 0 214 581,341 0 0 580 ALLAWAY 0 0 50 0 1 580 214 581,341 0 0 580 ALLAWAY 0 0 50 0 1 580 214 581,341 0 0 580 ALLAWAY 0 0 50 0 1 580 214 581,341 0 0 580 ALLAWAY 0 0 50 0 1 580 381 582,577 0 0 580 ALLAWAY 0 0 50 0 1 580 381 582,577 0 0 580 ALLAWAY 0 0 50 0 0 50 381 582,577 0 0 580 ALLAWAY 0 0 50 0 0 50 381 582,577 0 0 580 ALLAWAY 0 0 50 0 0 50 381 582,677 0 0 580 ALLAWAY 0 0 50 0 0 50 381 582,677 0 0 580 ALLAWAY 0 0 50 0 0 50 381 582,677 0 0 580 ALLAWAY 0 0 50 0 0 50 381 582,677 0 0 580 ALLAWAY 0 0 50 0 0 50 381 582,677 0 0 580 ALLAWAY 0 0 50 0 0 50 381 582,677 0 0 580 ALLAWAY 0 0 50 0 0 50 381 582,677 0 0 580 ALLAWAY 0 0 50 0 0 50 381 582,677 0 0 580 ALLAWAY 0 0 580 0 0 580 381 582,677 0 0 580 ALLAWAY 0 0 580 0 0 580 381 582,677 0 0 580 ALLAWAY 0 0 580 0 0 580 381 582,677 0 0 580 ALLAWAY 0 0 580 0 0 580 381 582,677 0 0 580 ALLAWAY 0 0 580 0 0 580 445 5889,502 0 0 580 ALLAWAY 0 0 580 0 0 580 445 5889,502 0 0 580 ALLAWAY 0 0 580 0 0 580 445 5889,502 0 0 580 ALLAWAY 0 0 580 0 0 580 445 5889,502 0 0 580 ALLAWAY 0 0 580 0 0 580 445 5889,502 0 0 580 ALLAWAY 0 0 580 0 0 580 445 5889,502 0 0 580 ALLAWAY 0 0 580 0 0 580 445 5889,502 0 0 580 ALLAWAY 0 0 580 0 0 580 445 5889,502 0 0 580 ALLAWAY 0 0 580 0 0 580 445 5889,502 0 0 580 ALLAWAY 0 0 580 0 0 580 445 5889,502 0 0 580 ALLAWAY 0 0 580 0 0 580 445 5889,502 0 0 580 ALLAWAY 0 0 580 0 0 580 445 5889,502 0 0 580 ALLAWAY 0 0 580 0 0 580 445 5889,502 0 0 580 ALLAWAY 0 0 580 0 0 580 580 580,502 0 0 580 ALLAWAY 0 0 580 0 0 580 580 580,502 0 0 5   | BARRY          | 0            | \$0          | 0          | \$0        | 126          | \$70,144     | 0           | \$0          |
| BENTON  BOLLINGER  DO SO O SO 171 S223.937 O SSO BOLLINGER  DO SO O SO 171 S223.937 O SSO BOLLINGER  DO SO O SO 171 S223.937 O SSO BOLLINGER  DO SO O SO SO 831 \$883,281 O SSO BOLLINGER  DO SO O SO 30 AS 31 \$833,281 O SSO BOLLINGER  DO SO O SO 30 AS 328,321 O SSO BOLLINGER  DO SO O SO 30 AS 328,321 O SSO BOLLINGER  DO SO O SO 31 ST3,500 O SSO CALLAWAY  DO SO O SO 214 \$183,143 O SSO CAMDEN  DO SO O SO 214 \$183,143 O SSO CAMDEN  DO SO O SO 214 \$183,143 O SSO CAMDEN  DO SO O SO 201 \$186,444 O SSO CAMDEN  DO SO O SSO 30 SSO CAPEGINARDEAU  DO SO O SSO 30 SSO CAPEGINARDEAU  DO SO O SSO 38 S25,757 O SSO CARTER  DO SO O SSO 38 S25,757 O SSO CASS  DO SO O SSO 38 S25,757 O SSO CASS  DO SO O SSO 39 S224,039 O SSO CASS  DO SSO O SSO 39 S224,039 O SSO CHARITON  DO SSO O SSO 39 SSO CHARITON  DO SSO O SSO 39 SSO CHARITON  DO SSO O SSO 39 SSO CASS  DO SSO O SSO 39 SSO CASS  DO SSO O SSO 39 SSO CHARITON  DO SSO O SSO 39 SSO CHARITON  DO SSO O SSO 39 SSO CASS  DO SSO O SSO SSO CASS CASS  DO SSO O SSO SSO CASS CASS  DO SSO O SSO SSO CASS CASS CASS CASS CASS CASS CASS C  | BARTON         | 0            | \$0          | 0          | \$0        | 23           | \$23,823     | 0           | \$0          |
| BOLINGER 0   | BATES          | 0            | \$0          | 0          | \$0        | 108          | \$78,227     | 0           | \$0          |
| BOONE   0   S0   0   S0   B31   S832,291   0   S5   S0   762   \$250,942   0   S5   S0   762   \$250,942   0   S5   S0   S0   S0   S0   S0   S0  | BENTON         | 0            | \$0          | 0          | \$0        | 157          | \$69,939     | 0           | \$0          |
| BOONE   0   S0   0   S0   B31   S832,291   0   S5   S0   762   \$250,942   0   S5   S0   762   \$250,942   0   S5   S0   S0   S0   S0   S0   S0  | BOLLINGER      | 0            | \$0          | 0          | \$0        | 171          | \$223,937    | 0           | \$0          |
| BUTLER 0 50 50 0 \$0 304 \$286,314 0 0 \$5 CALDWELL 0 0 50 0 \$0 \$0 \$0 31 \$136,00 0 \$5 CALDWAY 0 0 \$0 0 \$0 0 \$0 214 \$153,143 0 \$5 CALDWAY 0 0 \$0 0 \$0 0 \$0 214 \$153,143 0 \$5 CALDWAY 0 0 \$0 0 \$0 0 \$0 214 \$153,143 0 \$5 CALDWAY 0 0 \$0 0 \$0 0 \$0 214 \$153,143 0 \$5 CALDWAY 0 0 \$0 0 \$0 0 \$0 214 \$153,143 0 \$5 CALDWAY 0 0 \$0 0 \$0 0 \$0 214 \$152,044 0 \$5 CALDWAY 0 0 \$0 0 \$0 0 \$0 69 \$344,391 0 \$5 CALDWAY 0 0 \$0 0 \$0 69 \$344,391 0 \$5 CALDWAY 0 0 \$0 0 \$0 69 \$344,391 0 \$5 CALDWAY 0 0 \$0 0 \$0 38 \$25,767 0 \$5 CALDWAY 0 0 \$0 0 \$0 339 \$224,036 0 \$5 CALDWAY 0 0 \$0 0 \$0 339 \$224,036 0 \$5 CALDWAY 0 0 \$0 0 \$0 339 \$224,036 0 \$5 CALDWAY 0 0 \$0 0 \$0 339 \$224,036 0 \$5 CALDWAY 0 0 \$0 0 \$0 39 \$15,014 0 \$5 CALDWAY 0 0 \$0 0 \$0 \$0 39 \$15,014 0 \$5 CALDWAY 0 0 \$0 0 \$0 0 \$0 39 \$15,014 0 \$5 CALDWAY 0 0 \$0 0 \$0 0 \$0 39 \$15,014 0 \$5 CALDWAY 0 0 \$0 0 \$0 0 \$0 45 \$226,005 0 \$5 CALDWAY 0 0 \$0 0 \$0 0 \$0 45 \$226,005 0 \$5 CALDWAY 0 0 \$0 0 \$0 0 \$0 45 \$226,005 0 \$5 CALDWAY 0 0 \$0 0 \$0 0 \$0 45 \$226,005 0 \$5 CALDWAY 0 0 \$0 0 \$0 0 \$0 45 \$226,005 0 \$5 CALDWAY 0 0 \$0 0 \$0 0 \$0 45 \$256,005 0 \$5 CALDWAY 0 0 \$0 0 \$0 0 \$0 45 \$256,005 0 \$5 CALDWAY 0 0 \$0 0 \$0 0 \$0 45 \$256,005 0 \$5 CALDWAY 0 0 \$0 0 \$0 0 \$0 45 \$256,005 0 \$5 CALDWAY 0 0 \$0 0 \$0 0 \$0 45 \$256,005 0 \$5 CALDWAY 0 0 \$0 0 \$0 0 \$0 45 \$256,005 0 \$5 CALDWAY 0 0 \$0 0 \$0 0 \$0 45 \$256,005 0 \$5 CALDWAY 0 0 \$0 0 \$0 0 \$0 45 \$256,005 0 \$5 CALDWAY 0 0 \$0 0 \$0 0 \$0 45 \$256,005 0 \$5 CALDWAY 0 0 \$0 0 \$0 0 \$0 5 CALDWAY 0 0 \$0 0 0 \$0 0 \$0 5 CALDWAY 0 0 \$0 0 0 \$0 0 \$0 5 CALD   | BOONE          | 0            | \$0          | 0          | \$0        | 831          | \$683,281    | 0           | \$0          |
| CALDWELL 0   50   0   50   31   \$13,600   0   \$50   CALLAWAY   0   50   0   \$50   241   \$153,133   0   \$50   CAMDEN   0   \$50   0   \$50   221   \$126,444   0   \$50   CAMPERN   0   \$50   0   \$50   221   \$126,444   0   \$50   CAMPERN   0   \$50   0   \$50   221   \$126,444   0   \$50   CAMPERN   0   \$50   0   \$50   69   \$44,391   0   \$50   CARFOLL   0   \$50   0   \$50   69   \$44,391   0   \$50   CARROLL   0   \$50   0   \$50   69   \$44,391   0   \$50   CARTER   0   \$50   0   \$50   339   \$252,636   0   \$50   CARTER   0   \$50   0   \$50   339   \$252,636   0   \$50   CARTER   0   \$50   0   \$50   339   \$252,636   0   \$50   CEDAR   0   \$50   0   \$50   339   \$150,141   0   \$50   CHARITON   0   \$50   0   \$50   339   \$150,141   0   \$50   CHARITON   0   \$50   0   \$50   339   \$150,141   0   \$50   CHARITON   0   \$50   0   \$50   138   \$120,468   0   \$50   CLARK   0   \$50   0   \$50   445   \$828,085   0   \$50   \$50   CLARK   0   \$50   0   \$50   445   \$828,085   0   \$50   CLARK   0   \$50   0   \$50   445   \$828,085   0   \$50   CLARK   0   \$50   0   \$50   455   \$839,502   0   \$50   CLARK   0   \$50   0   \$50   455   \$839,502   0   \$50   CLARK   0   \$50   0   \$50   455   \$839,502   0   \$50   CLARK   0   \$50   0   \$50   455   \$839,502   0   \$50   CLARK   0   \$50   0   \$50   455   \$833,700   0   \$50   CLARK   0   \$50   0   \$50   455   \$833,700   0   \$50   CLARK   0   \$50   0   \$50   455   \$833,700   0   \$50   CLARK   0   \$50   0   \$50   455   \$833,700   0   \$50   CLARK   0   \$50   0   \$5  | BUCHANAN       | 0            | \$0          | 0          | \$0        | 762          | \$250,942    | 0           | \$0          |
| CALLAWAY O S0 O S0 O S10 S1244 S153,143 O S0 CAMEEN O S0 O S0 O S0 O S0 S10 S126,444 O S0 S0 CAPE GIRARDEAU O S0 O S0 O S0 O S0 O S0   | BUTLER         | 0            | \$0          | 0          | \$0        | 364          | \$268,314    | 0           | \$0          |
| CALLAWAY O S0 O S0 O S10 S1244 S153,143 O S0 CAMEEN O S0 O S0 O S0 O S0 S10 S126,444 O S0 S0 CAPE GIRARDEAU O S0 O S0 O S0 O S0 O S0   | CALDWELL       | 0            | \$0          | 0          | \$0        | 31           | \$13,600     | 0           | \$0          |
| CAMDEN  O \$0   | CALLAWAY       | 0            | \$0          | 0          | \$0        | 214          | \$153,143    | 0           | \$0          |
| CAPE GIRARDEAU  O \$0 1 \$10,946 485 \$750,366 0 \$50 CARROLL  O \$0 0 \$0 0 \$0 69 \$44,391 0 \$50 CASS  O \$0 0 \$0 0 \$0 338 \$52,767 0 \$50 CASS  O \$0 0 \$0 0 \$0 338 \$52,767 0 \$50 CASS  O \$0 0 \$0 0 \$0 339 \$522,4036 0 \$50 CASS  O \$0 0 \$0 0 \$0 339 \$522,4036 0 \$50 CASS  O \$0 0 \$0 0 \$0 339 \$522,4036 0 \$50 CHARITON  O \$0 0 \$0 0 \$0 339 \$18,014 0 \$50 CHARITON  O \$0 0 \$0 0 \$0 339 \$18,014 0 \$50 CHARITON  O \$0 0 \$0 0 \$0 339 \$18,014 0 \$50 CLAY  O \$0 0 \$0 0 \$0 339 \$18,014 0 \$50 CLARK  O \$0 0 \$0 0 \$0 138 \$120,468 0 \$50 CLARK  O \$0 0 \$0 0 \$0 138 \$120,468 0 \$50 CLAY  O \$0 0 \$0 0 \$0 445 \$28,085 0 \$50 CLAY  O \$0 0 \$0 0 \$0 445 \$28,085 0 \$50 CLAY  O \$0 0 \$0 0 \$0 455 \$33,730 0 \$50 CLAY  O \$0 0 \$0 0 \$0 465 \$533,730 0 \$50 COLE  O \$0 0 \$0 0 \$0 465 \$533,730 0 \$50 CARWFORD  O \$0 0 \$0 0 \$0 66 \$537,076 0 \$50 CARWFORD  O \$0 0 \$0 0 \$0 236 \$189,725 0 \$50 CARLAS  O \$0 0 \$0 0 \$0 236 \$189,725 0 \$50 CARLAS  O \$0 0 \$0 0 \$0 10 \$50 CARWFORD  O \$0 0 \$0 0 \$0 0 \$50 CARWFORD  O \$0 0 \$0 0 \$0 0 \$50 CARWFORD  O \$0 0 \$0 0 \$0 0 \$50 CARWFORD  O \$0 0 \$0 0 \$0 0 \$50 CARWFORD  O \$0 0 \$0 0 \$0 0 \$50 CARWFORD  O \$0 0 \$0 0 \$0 0 \$0 0 \$50 CARWFORD  O \$0 0 \$0 0 \$0 0 \$0 0 \$50 CARWFORD  O \$0 0 \$0 0 \$0 0 \$0 0 \$50 CARWFORD  O \$0 0 0 \$0 0 \$0 0 \$0 0 \$50 CARWFORD  O \$0 0 0 \$0 0 \$0 0 \$0 0 \$50 CARWFORD  O \$0 0 0 \$0 0 \$0 0 \$0 0 \$50 CARWFORD  O \$0 0 0 0 0 0 0 0 0 0 0 0 0 0 0 0 0 0 0   | CAMDEN         | 0            |              | 0          | \$0        | 201          | \$126,444    | 0           | \$0          |
| CARROLL 0 SO 0 \$0 69 \$44.391 0 \$50 CARTER 0 \$0 \$0 0 \$0 38 \$25,767 0 \$0 CARTER 0 \$0 \$0 0 \$0 38 \$25,767 0 \$0 CARS 0 \$0 \$0 \$0 38 \$25,767 0 \$0 SEDAR 0 \$0 \$0 0 \$0 119 \$222,824 0 \$0 CEDAR 0 \$0 \$0 0 \$0 119 \$222,824 0 \$0 CEDAR 0 \$0 \$0 0 \$0 119 \$222,824 0 \$0 CEDAR 0 \$0 \$0 0 \$0 119 \$222,824 0 \$0 CEDAR 0 \$0 \$0 0 \$0 119 \$222,824 0 \$0 CEDAR 0 \$0 \$0 0 \$0 119 \$222,824 0 \$0 CHARITION 0 \$0 \$0 0 \$0 188 \$120,488 0 \$0 CHARITION 0 \$0 \$0 0 \$0 148 \$120,488 0 \$0 CHARITION 0 \$0 0 \$0 0 \$0 148 \$120,488 0 \$0 CLAY 0 0 \$0 0 \$0 45 \$28,085 0 \$0 CLAY 0 0 \$0 0 \$0 45 \$28,085 0 \$0 CLAY 0 0 \$0 0 \$0 \$0 45 \$28,085 0 \$0 CLAY 0 0 \$0 0 \$0 \$0 45 \$28,085 0 \$0 CLAY 0 0 \$0 0 \$0 \$0 52 \$13,409 0 \$0 COLE 0 0 \$0 0 \$0 \$0 52 \$13,409 0 \$0 COLE 0 0 \$0 0 \$0 \$0 66 \$37,076 0 \$0 COOPER 0 \$0 \$0 0 \$0 \$0 66 \$37,076 0 \$0 COOPER 0 \$0 \$0 0 \$0 \$0 66 \$37,076 0 \$0 COOPER 0 \$0 \$0 0 \$0 \$0 66 \$37,076 0 \$0 COOPER 0 \$0 \$0 0 \$0 \$0 66 \$37,076 0 \$0 COOPER 0 \$0 \$0 0 \$0 \$0 66 \$37,076 0 \$0 COOPER 0 \$0 \$0 0 \$0 \$0 \$0 \$0 COOPER 0 \$0 \$0 0 \$0 \$0 \$0 \$0 COOPER 0 \$0 \$0 0 \$0 \$0 \$0 \$0 COOPER 0 \$0 \$0 0 \$0 \$0 \$0 \$0 COOPER 0 \$0 \$0 0 \$0 \$0 \$0 \$0 COOPER 0 \$0 \$0 \$0 \$0 \$0 \$0 \$0 COOPER 0 \$0 \$0 \$0 \$0 \$0 \$0 \$0 COOPER 0 \$0 \$0 \$0 \$0 \$0 \$0 \$0 COOPER 0 \$0 \$0 \$0 \$0 \$0 \$0 \$0 \$0 COOPER 0 \$0 \$0 \$0 \$0 \$0 \$0 \$0 \$0 COOPER 0 \$0 \$0 \$0 \$0 \$0 \$0 \$0 \$0 COOPER 0 \$0 \$0 \$0 \$0 \$0 \$0 \$0 \$0 \$0 COOPER 0 \$0 \$0 \$0 \$0 \$0 \$0 \$0 \$0 \$0 COOPER 0 \$0 \$0 \$0 \$0 \$0 \$0 \$0 \$0 \$0 COOPER 0 \$0 \$0 \$0 \$0 \$0 \$0 \$0 \$0 \$0 COOPER 0 \$0 \$0 \$0 \$0 \$0 \$0 \$0 \$0 \$0 \$0 COOPER 0 \$0 \$0 \$0 \$0 \$0 \$0 \$0 \$0 \$0 \$0 COOPER 0 \$0 \$0 \$0 \$0 \$0 \$0 \$0 \$0 \$0 \$0 \$0 COOPER 0 \$0 \$0 \$0 \$0 \$0 \$0 \$0 \$0 \$0 \$0 \$0 COOPER 0 \$0 \$0 \$0 \$0 \$0 \$0 \$0 \$0 \$0 \$0 \$0 \$0 COOPER 0 \$0 \$0 \$0 \$0 \$0 \$0 \$0 \$0 \$0 \$0 \$0 \$0 COOPER 0 \$0 \$0 \$0 \$0 \$0 \$0 \$0 \$0 \$0 \$0 \$0 COOPER 0 \$0 \$0 \$0 \$0 \$0 \$0 \$0 \$0 \$0 \$0 \$0 COOPER 0 \$0 \$0 \$0 \$0 \$0 \$0 \$0 \$0 \$0 \$0 \$0 \$0 COOPER 0 \$0 \$0 \$0 \$0 \$0 \$0 \$0 \$0 \$0 \$0 \$0 CO | CAPE GIRARDEAU | 0            | \$0          | 1          | \$10,946   | 485          | \$750,366    | 0           | \$0          |
| CARTER  O  SO  O  SO  O  SO  SO  SO  SO  SO  | CARROLL        | 0            |              | 0          | \$0        | 69           | \$44,391     | 0           | \$0          |
| CASS   | CARTER         | 0            | \$0          | 0          |            | 38           | \$25,767     | 0           | \$0          |
| CEDAR  O \$0 0 90 119 \$222,824 0 \$50 CHARITON  O \$0 0 \$0 0 \$0 39 \$18,014 0 \$50 CHARITON  O \$0 0 \$0 0 \$0 39 \$18,014 0 \$50 CLARK  O \$0 0 \$0 0 \$0 45 \$28,085 0 \$50 CLARK  O \$0 0 \$0 0 \$0 45 \$28,085 0 \$50 CLINTON  O \$0 0 \$0 0 \$0 45 \$28,085 0 \$50 CLINTON  O \$0 0 \$0 0 \$0 465 \$33,399,502 0 \$50 CLINTON  O \$0 0 \$0 0 \$0 465 \$533,730 0 \$50 CLINTON  O \$0 0 \$0 0 \$0 465 \$533,730 0 \$50 CLINTON  O \$0 0 \$0 0 \$0 465 \$533,730 0 \$50 CODER  O \$0 0 \$0 0 \$0 465 \$533,730 0 \$50 CRAWFORD  O \$0 0 \$0 0 \$0 465 \$533,730 0 \$50 CRAWFORD  O \$0 0 \$0 0 \$0 465 \$533,730 0 \$50 CRAWFORD  O \$0 0 \$0 0 \$0 66 \$533,730 0 \$50 CRAWFORD  O \$0 0 \$0 0 \$0 10 \$84,29 0 \$50 DALLAS  O \$0 0 \$0 0 \$0 10 \$84,29 0 \$50 DALLAS  O \$0 0 \$0 0 \$0 10 \$84,29 0 \$50 DALLAS  O \$0 0 \$0 0 \$0 56 \$53,639 0 \$50 DAVIESS  O \$0 0 \$0 0 \$0 36 \$14,983 0 \$50 DEKALB  B \$40,824 0 \$0 38 \$15,928 0 \$50 DEKALB  B \$40,824 0 \$0 38 \$15,928 0 \$50 DENT  O \$0 0 \$0 119 \$72,047 0 \$50 DOUGLAS  O \$0 0 \$0 119 \$72,047 0 \$50 DOUGLAS  O \$0 0 \$0 14 \$57,779 0 \$50 DOUGLAS  O \$0 0 \$0 14 \$57,779 0 \$50 DOUGLAS  O \$0 0 \$0 56 \$81,735 0 \$50 DOUGLAS  O \$0 0 \$0 50 \$12 \$28,284 0 \$50 SASCONADE  O \$0 0 \$0 \$65 \$33,4983 0 \$50 SASCONADE  O \$0 0 \$0 \$65 \$31,735 0 \$50 SASCONADE  O \$0 0 \$0 \$65 \$31,735 0 \$50 SASCONADE  O \$0 0 \$0 \$65 \$31,735 0 \$50 SASCONADE  O \$0 0 \$0 \$12 \$28,284 0 \$50 SASCONADE  O \$0 0 \$0 \$12 \$28,284 0 \$50 SASCONADE  O \$0 0 \$0 \$12 \$28,284 0 \$50 SASCONADE  O \$0 0 \$0 \$12 \$28,284 0 \$50 SASCONADE  O \$0 0 \$0 \$1,705 \$1,705,284 0 \$50 SASCONADE  O \$0 0 \$0 \$1,705 \$1,705,284 0 \$50 SASCONADE  O \$0 0 \$0 \$0 \$1,705 \$1,705,284 0 \$50 SASCONADE  O \$0 0 \$0 \$0 \$1,705 \$1,705,794 0 \$50 SASCONADE  O \$0 0 \$0 \$0 \$1,705 \$1,705,794 0 \$50 SASCONADE  O \$0 0 \$0 \$0 \$1,705 \$1,705,794 0 \$50 SASCONADE  O \$0 0 \$0 \$0 \$1,705 \$1,705,794 0 \$50 SASCONADE  O \$0 0 \$0 \$0 \$1,705 \$1,705,794 0 \$50 SASCONADE  O \$0 0 \$0 \$0 \$1,705 \$1,705,794 0 \$50 SASCONADE  O \$0 0 \$0 \$1,705 \$1,705,794 0 \$50 SASCONADE  O \$0 0 \$0 \$0 \$1,705 \$1,705,794 0 \$50 SASCONADE  O \$0 0 \$0 \$1,705 \$1,705,794 0 \$50 SASCONADE  O \$0 0 \$0 \$1,705 \$1,705,794 0 \$50 SASCONADE  O \$0 0 \$0 \$1,705 \$1,705,794   | CASS           | 0            | \$0          | 0          | \$0        | 339          | \$224,036    | 0           | \$0          |
| CHARTON  O \$0 0 \$0 0 \$0 39 \$16,014 0 0 \$0 CHRISTIAN  O \$0 0 0 \$0 138 \$12,0468 0 0 \$0 CLAY  O \$0 0 \$0 0 \$0 45 \$28,085 0 \$0 CLAY  O \$0 0 \$0 0 \$0 452 \$339,502 0 0 \$0 CLAY  O \$0 0 \$0 0 \$0 452 \$339,502 0 0 \$0 CLAY  COLE  O \$0 0 \$0 0 \$0 452 \$339,502 0 0 \$0 CLAY  O \$0 0 \$0 0 \$0 452 \$339,502 0 0 \$0 CLAY  COLE  O \$0 0 \$0 0 \$0 465 \$533,730 0 \$0 COLE  O \$0 0 \$0 0 \$0 465 \$533,730 0 \$0 COOPER  O \$0 0 \$0 0 \$0 466 \$533,706 0 0 \$0 COOPER  O \$0 0 \$0 0 \$0 66 \$37,076 0 0 \$0 COOPER  O \$0 0 \$0 0 \$0 10 \$8,429 0 0 \$0 DALLAS  O \$0 0 \$0 0 \$0 10 \$8,429 0 0 \$0 DALLAS  O \$0 0 \$0 0 \$0 56 \$53,639 0 0 \$0 DALLAS  O \$0 0 \$0 0 \$0 56 \$53,639 0 0 \$0 DEVALB  B \$40,824 0 \$0 \$0 38 \$15,928 0 0 \$0 DEVALB  DENT  O \$0 0 \$0 0 \$0 119 \$72,047 0 \$0 DUNKLIN  O \$0 0 \$0 0 \$0 14 \$7,779 0 \$0 DUNKLIN  O \$0 0 \$0 0 \$0 264 \$233,398 0 \$0 DUNKLIN  O \$0 0 \$0 0 \$0 50 \$6 \$61,735 0 \$0 DUNKLIN  O \$0 0 \$0 0 \$0 \$6 \$61,735 0 \$0 DUNKLIN  O \$0 0 \$0 0 \$0 \$6 \$61,735 0 \$0 DUNKLIN  O \$0 0 \$0 0 \$0 \$12 \$24,849 0 \$0 DUNKLIN  O \$0 0 \$0 0 \$0 \$12 \$24,849 0 \$0 DUNKLIN  O \$0 0 \$0 0 \$0 \$12 \$28,849 0 \$0 GREENE  O \$0 0 \$0 0 \$0 \$12 \$28,849 0 \$0 GREENE  O \$0 0 \$0 0 \$0 \$12 \$28,849 0 \$0 GREENE  O \$0 0 \$0 0 \$0 \$12 \$28,849 0 \$0 GREENE  O \$0 0 \$0 0 \$0 \$12 \$28,849 0 \$0 GREENE  O \$0 0 \$0 0 \$0 \$12 \$28,849 0 \$0 GREENE  O \$0 0 \$0 0 \$0 \$12 \$28,849 0 \$0 GREENE  O \$0 0 \$0 0 \$0 \$12 \$28,849 0 \$0 GREENE  O \$0 0 \$0 0 \$0 \$12 \$28,849 0 \$0 GREENE  O \$0 0 \$0 0 \$0 \$12 \$28,849 0 \$0 GREENE  O \$0 0 \$0 0 \$0 \$12 \$28,849 0 \$0 GREENE  O \$0 0 \$0 0 \$0 \$12 \$28,849 0 \$0 GREENE  O \$0 0 \$0 0 \$0 \$12 \$28,849 0 \$0 GREENE  O \$0 0 \$0 \$0 \$12 \$28,849 0 \$0 GREENE  O \$0 0 \$0 \$0 \$12 \$28,849 0 \$0 GREENE  O \$0 0 \$0 \$0 \$12 \$28,849 0 \$0 GREENE  O \$0 0 \$0 \$0 \$12 \$28,849 0 \$0 GREENE  O \$0 0 \$0 \$0 \$12 \$28,849 0 \$0 GREENE  O \$0 0 \$0 \$0 \$12 \$28,849 0 \$0 GREENE  O \$0 0 \$0 \$0 \$12 \$28,849 0 \$0 GREENE  O \$0 0 \$0 \$0 \$12 \$28,849 0 \$0 GREENE  O \$0 0 \$0 \$0 \$12 \$28,849 0 \$0 GREENE  O \$0 0 \$0 \$0 \$12 \$28,849 0 \$0 GREENE  O \$0 0 \$0 \$0 \$12 \$28,849 0 \$0 GREENE  O \$0 0 \$0 \$0 \$12 \$28,849 0 \$0 GREENE  O \$0 0 \$0 \$0 \$14 \$28,849 \$0 GREENE  O \$0 0 \$0 \$0 \$14 \$0 \$14 \$14  | CEDAR          | 0            |              | 0          | \$0        | 119          |              | 0           | \$0          |
| CHRISTIAN  O \$0 0 50 138 \$120.468 0 \$0  CLARK  O \$0 0 50 0 50 455 \$28.055 0 \$50  CLINTON  O \$0 0 50 455 \$389.502 0 \$50  CLINTON  O \$0 0 50 455 \$389.502 0 \$50  CLINTON  O \$0 0 50 455 \$389.502 0 \$50  CLINTON  O \$0 0 50 465 \$533.730 0 \$50  COLE 0 0 \$0 0 50 66 \$537.706 0 \$50  CRAWFORD  O \$0 0 50 66 \$337.706 0 \$50  CRAWFORD  O \$0 0 50 66 \$337.706 0 \$50  CRAWFORD  O \$0 0 50 66 \$337.076 0 \$50  CRAWFORD  O \$0 0 50 66 \$337.076 0 \$50  DADLE  O \$0 0 50 50 56 \$53.639 0 \$50  DALLAS  O \$0 0 50 56 \$53.639 0 \$50  DALLAS  O \$0 0 50 56 \$53.639 0 \$50  DALLAS  O \$0 0 50 36 \$14.983 0 \$50  DAVIESS  O \$0 0 50 36 \$14.983 0 \$50  DEKALB  8 \$40.824 0 \$50 38 \$14.983 0 \$50  DEKALB  8 \$40.824 0 \$50 319 \$77.797 0 \$50  DOUGLAS  O \$0 0 50 119 \$77.047 0 \$50  DOUGLAS  O \$0 0 50 14 \$77.779 0 \$50  DOUGLAS  O \$0 0 50 56 \$63.33,396 0 \$50  CRAWFORD  O \$0 0 50 14 \$77.779 0 \$50  DOUGLAS  O \$0 0 50 56 \$63.33,396 0 \$50  CRAWFORD  O \$0 0 50 124 \$233.398 0 \$50  CRAWFORD  O \$0 0 50 124 \$77.79 0 \$50  DOUGLAS  O \$0 0 50 56 \$61,735 \$00  GRENTRY  O \$0 0 50 15 \$28.449 0 \$50  GRENTRY  O \$0 0 50 12 \$28.449 0 \$50  GRENTRY  O \$0 0 50 12 \$28.449 0 \$50  GRUNDY  O \$0 0 50 12 \$28.449 0 \$50  GRUNDY  O \$0 0 50 12 \$28.449 0 \$50  GRUNDY  O \$0 0 50 12 \$28.449 0 \$50  HICKORY  O \$0 0 50 14 \$50.554 0 \$50  HICKORY  O \$0 0 50 14 \$50.554 0 \$50  HICKORY  O \$0 0 50 14 \$50.554 0 \$50  HICKORY  O \$0 0 50 14 \$50.554 0 \$50  HICKORY  O \$0 0 50 175 \$10.07,94 0 \$50  HICKORY  O \$0 0 50 175 \$10.07,94 0 \$50  JASPER  O \$0 0 50 175 \$10.07,94 0 \$50  JASPER  O \$0 0 50 175 \$10.07,94 0 \$50  JASPER  O \$0 0 50 175 \$10.07,94 0 \$50  JASPER  O \$0 0 50 175 \$10.07,94 0 \$50  JASPER  O \$0 0 50 180 \$249,345 0 0 \$50  JASPER  O \$0 0 50 180 \$249,345 0 0 \$50  JASPER  O \$0 0 50 180 \$249,345 0 0 \$50  JASPER  O \$0 0 50 180 \$110.776 0 0 \$50  JASPER  O \$0 0 50 180 \$110.776 0 0 \$50  JASPER  O \$0 0 50 180 \$110.776 0 0 \$50  JASPER  O \$0 0 50 180 \$110.776 0 0 \$50  JASPER  O \$0 0 50 180 \$110.776 0 0 \$50  JASPER  O \$0 0 50 180 \$110.776 0 0 \$50  JASPER  O \$0 0 50 180 \$110.776 0 0 \$50  JASPER  O \$0 0 50 180 \$110.776 0 0 \$50  | CHARITON       | 0            |              | 0          |            | 39           | \$18,014     | 0           | \$0          |
| CLARK  O SO O SO O SO O SO SO SO SO SO SO CLAY  O SO O SO O SO SO SO SO SO SO SO SO SO S   | CHRISTIAN      | 0            |              | 0          |            | 138          | \$120,468    | 0           | \$0          |
| CLAY   | CLARK          | 0            | \$0          | 0          | \$0        | 45           | \$28,085     | 0           | \$0          |
| CLINTON 0 \$0 \$0 0 \$0 50 52 \$13,409 0 \$0 \$0 \$0 \$0 \$0 \$0 \$0 \$0 \$0 \$0 \$0 \$0 \$  | CLAY           | 0            |              | 0          | \$0        | 452          | \$389,502    | 0           |              |
| COLE 0 \$0 \$0 0 \$0 465 \$533,730 0 \$0 COOPER 0 \$0 \$0 0 \$0 0 66 \$37,076 0 \$0 COOPER 0 \$0 \$0 0 \$0 0 50 66 \$37,076 0 \$0 DADE 0 \$0 0 \$0 0 \$0 0 \$0 10 \$8,429 0 \$0 DALLAS 0 \$0 \$0 0 \$0 50 56 \$53,639 0 \$0 DALLAS 0 \$0 \$0 0 \$0 50 56 \$53,639 0 \$0 DALLAS 0 \$0 \$0 0 \$0 50 56 \$53,639 0 \$0 DENT 0 \$0 0 \$0 0 \$0 119 \$72,047 0 \$0 DENT 0 \$0 0 \$0 0 \$0 119 \$77,779 0 \$0 DENT 0 \$0 0 \$0 0 \$0 119 \$77,779 0 \$0 DUISLIN 0 \$0 0 \$0 0 \$0 119 \$77,779 0 \$0 DUISLIN 0 \$0 0 \$0 0 \$0 119 \$77,779 0 \$0 DUISLIN 0 \$0 0 \$0 0 \$0 119 \$77,779 0 \$0 DUISLIN 0 \$0 0 \$0 0 \$0 119 \$77,779 0 \$0 DUISLIN 0 \$0 0 \$0 0 \$0 119 \$77,779 0 \$0 DUISLIN 0 \$0 0 \$0 0 \$0 119 \$77,779 0 \$0 DUISLIN 0 \$0 0 \$0 0 \$0 119 \$77,779 0 \$0 DUISLIN 0 \$0 0 \$0 0 \$0 50 \$19 \$77,779 0 \$0 DUISLIN 0 \$0 0 \$0 0 \$0 \$0 \$0 \$14 \$7,779 0 \$0 DUISLIN 0 \$0 0 \$0 0 \$0 \$0 \$0 \$14 \$7,779 0 \$0 DUISLIN 0 \$0 0 \$0 0 \$0 \$0 \$0 \$0 \$0 DENT 0 \$0 0 \$0 0 \$0 \$0 \$0 \$0 DUISLIN 0 \$0 0 \$0 0 \$0 \$0 \$0 \$0 DUISLIN 0 \$0 0 \$0 0 \$0 \$0 \$0 \$0 DUISLIN 0 \$0 0 \$0 0 \$0 \$0 \$0 \$0 DUISLIN 0 \$0 0 \$0 0 \$0 \$0 \$0 \$0 DUISLIN 0 \$0 0 \$0 0 \$0 \$0 \$0 DENT 0 \$0 0 \$0 0 \$0 \$0 \$0 DENT 0 \$0 0 \$0 0 \$0 \$0 \$0 DENT 0 \$0 0 \$0 0 \$0 \$0 DENT 0 \$0 0 \$0 \$0 \$0 DUISLIN 0 \$0 0 \$0 \$0 \$0 DENT 0 \$0 0 \$0 \$0 DENT 0 \$0 0 \$0 \$0 DENT 0 \$0 0 \$0 \$0 \$0 DENT 0 \$0 0 \$0 \$0 DENT 0 \$0 0 \$0 \$0 \$0 DENT 0 \$0 0 \$0 \$0 \$0 DENT 0 \$0 0 \$0 \$0 DENT 0 \$0 0 \$0 \$0 DENT 0 \$0 0 \$0 \$0 DENT 0 \$0 0 \$0 \$0 \$0 DENT 0 \$0 0 \$0 \$0 DENT 0 \$0 0  | CLINTON        | 0            |              | 0          |            | 52           |              | 0           |              |
| COOPER         0         \$0         \$0         \$0         \$66         \$37,076         \$0         \$0           CRAWFORD         0         \$0         0         \$0         236         \$169,725         0         \$0           DADE         0         \$0         0         \$0         10         \$84,429         0         \$0           DALIAS         0         \$0         0         \$0         56         \$53,639         0         \$0           DAVIESS         0         \$0         0         \$0         36         \$14,983         0         \$0           DEKALB         8         \$40,824         0         \$0         38         \$15,928         0         \$0           DENT         0         \$0         0         \$0         119         \$72,047         0         \$0           DENT         0         \$0         0         \$0         119         \$72,047         0         \$0           DENT         0         \$0         \$0         \$0         119         \$72,047         0         \$0           DUNKLIN         0         \$0         \$0         \$0         \$17,079         0         \$0   | COLE           | 0            |              | 0          |            |              |              | 0           |              |
| CRAWFORD         0         \$0         \$0         \$0         \$10         \$84,29         \$0         \$0           DADE         0         \$0         0         \$0         10         \$84,29         0         \$0           DALLAS         0         \$0         0         \$0         56         \$53,639         0         \$0           DAVIESS         0         \$0         0         \$0         36         \$14,983         0         \$0           DENT         0         \$0         0         \$0         119         \$72,047         0         \$0           DOUGLAS         0         \$0         0         \$0         14         \$7,779         0         \$0           DUNKLIN         0         \$0         0         \$0         264         \$233,398         0         \$0           FRANKLIN         0         \$0         0         \$0         53         \$37,454         0         \$0           GASCONADE         0         \$0         \$0         \$0         \$0         \$0         \$0         \$0           GREENE         0         \$0         0         \$0         \$0         \$0         \$0         \$0  | COOPER         | 0            |              | 0          |            | 66           | . ,          | 0           | \$0          |
| DADE         0         \$0         0         \$0         10         \$8,429         0         \$0           DALLAS         0         \$0         0         \$0         56         \$53,639         0         \$0           DAVIESS         0         \$0         0         \$0         36         \$14,983         0         \$0           DENT         0         \$0         0         \$0         119         \$72,047         0         \$0           DOUGLAS         0         \$0         0         \$0         119         \$72,047         0         \$0           DOUGKLIN         0         \$0         0         \$0         14         \$7,779         0         \$0           DOUGLAS         0         \$0         0         \$0         144         \$77,779         0         \$0           DOUGLAS         0         \$0         0         \$0         264         \$233,398         0         \$0           DOUGLAS         0         \$0         \$0         \$0         \$0         \$0         \$0         \$0           GASCONADE         0         \$0         \$0         \$0         \$5         \$61,735         \$0         \$0 </td <td>CRAWFORD</td> <td>0</td> <td></td> <td>0</td> <td></td> <td>236</td> <td></td> <td>0</td> <td>\$0</td>  | CRAWFORD       | 0            |              | 0          |            | 236          |              | 0           | \$0          |
| DALLAS         0         \$0         \$0         \$0         \$6         \$53,639         0         \$0           DAVIESS         0         \$0         0         \$0         36         \$14,983         0         \$0           DEKALB         8         \$40,824         0         \$0         38         \$15,928         0         \$0           DENT         0         \$0         0         \$0         119         \$72,047         0         \$0           DOUGLAS         0         \$0         0         \$0         14         \$7,779         0         \$0           DUNKLIN         0         \$0         0         \$0         264         \$233,398         0         \$0           FRANKLIN         0         \$0         0         \$0         53         \$37,454         0         \$0           GASCONADE         0         \$0         0         \$0         55         \$61,735         0         \$0           GENTRY         0         \$0         0         \$0         122         \$2,849         0         \$0           GREENE         0         \$0         0         \$0         1,209         \$1,052,584         0  | DADE           | 0            | \$0          | 0          |            | 10           | \$8,429      | 0           | \$0          |
| DAVIESS         0         \$0         0         \$0         36         \$14,983         0         \$0           DEKALB         8         \$40,824         0         \$0         38         \$15,928         0         \$0           DENT         0         \$0         0         \$0         119         \$72,047         0         \$0           DOUGLAS         0         \$0         0         \$0         14         \$7,779         0         \$0           DUNKLIN         0         \$0         0         \$0         264         \$233,398         0         \$0           FRANKLIN         0         \$0         0         \$0         53         \$37,454         0         \$0           GASCONADE         0         \$0         0         \$0         55         \$61,735         0         \$0           GENTRY         0         \$0         0         \$0         12         \$2,849         0         \$0           GREENE         0         \$0         0         \$0         1,209         \$1,052,584         0         \$0           GRUNDY         0         \$0         0         \$0         78         \$30,055         0  | DALLAS         | 0            | \$0          | 0          | \$0        | 56           | \$53,639     | 0           | \$0          |
| DEKALB         8         \$40,824         0         \$0         38         \$15,928         0         \$0           DENT         0         \$0         0         \$0         119         \$72,047         0         \$0           DOUGLAS         0         \$0         0         \$0         14         \$7,779         0         \$0           DUNKLIN         0         \$0         0         \$0         264         \$233,398         0         \$0           FRANKLIN         0         \$0         0         \$0         53         \$37,454         0         \$0           GASCONADE         0         \$0         0         \$0         65         \$61,735         0         \$0           GENTRY         0         \$0         0         \$0         \$12         \$2,849         0         \$0           GREENE         0         \$0         0         \$0         \$1,052,564         0         \$0           GRUNDY         0         \$0         0         \$0         \$1,052,564         0         \$0           GRUNDY         0         \$0         0         \$0         \$2,052,564         0         \$0           HARRISON <td>DAVIESS</td> <td>0</td> <td>\$0</td> <td>0</td> <td>\$0</td> <td>36</td> <td>\$14,983</td> <td>0</td> <td>\$0</td>   | DAVIESS        | 0            | \$0          | 0          | \$0        | 36           | \$14,983     | 0           | \$0          |
| DENT   | DEKALB         | 8            | \$40,824     | 0          | \$0        | 38           | \$15,928     | 0           | \$0          |
| DOUGLAS         0         \$0         \$0         \$0         \$14         \$7,779         0         \$0           DUNKLIN         0         \$0         0         \$0         264         \$233,398         0         \$0           GRANCININ         0         \$0         0         \$0         53         \$37,454         0         \$0           GASCONADE         0         \$0         0         \$0         65         \$61,735         0         \$0           GENTRY         0         \$0         0         \$0         12         \$2,849         0         \$0           GREENE         0         \$0         0         \$0         1,209         \$1,052,584         0         \$0           GRUNDY         0         \$0         0         \$0         78         \$30,055         0         \$0           GRUNDY         0         \$0         0         \$0         78         \$30,055         0         \$0           GRUNDY         0         \$0         0         \$0         78         \$30,055         0         \$0           HARRISON         0         \$0         \$0         296         \$204,299         0         \$0  | DENT           | 0            | \$0          | 0          | \$0        | 119          | \$72,047     | 0           | \$0          |
| DUNKLIN         0         \$0         0         \$0         264         \$233,398         0         \$0           FRANKLIN         0         \$0         0         \$0         53         \$37,454         0         \$0           GASCONADE         0         \$0         0         \$0         65         \$61,735         0         \$0           GENTRY         0         \$0         0         \$0         12         \$2,849         0         \$0           GREENE         0         \$0         0         \$0         1,209         \$1,052,584         0         \$0           GRUNDY         0         \$0         0         \$0         76         \$30,055         0         \$0           GRUNDY         0         \$0         0         \$0         76         \$30,055         0         \$0           HARRISON         0         \$0         \$0         \$0         \$20         \$24,299         0         \$0           HEIKY         0         \$0         \$0         \$0         \$296         \$204,299         0         \$0           HOUT         0         \$0         0         \$0         \$0         \$18         \$5,627   | DOUGLAS        | 0            | \$0          | 0          | \$0        | 14           | \$7,779      | 0           | \$0          |
| FRANKLIN         0         \$0         0         \$0         53         \$37,454         0         \$0           GASCONADE         0         \$0         0         \$0         65         \$61,735         0         \$0           GENTRY         0         \$0         0         \$0         12         \$2,849         0         \$0           GREENE         0         \$0         0         \$0         1,209         \$1,052,584         0         \$0           GRUNDY         0         \$0         0         \$0         78         \$33,0555         0         \$0           HARRISON         0         \$0         0         \$0         32         \$15,784         0         \$0           HENRY         0         \$0         0         \$0         296         \$204,299         0         \$0           HICKORY         0         \$0         0         \$0         20         \$16,085         0         \$0           HOWARD         0         \$0         0         \$0         18         \$5,627         0         \$0           HOWELL         0         \$0         0         \$0         171         \$54,638         0         <   | DUNKLIN        | 0            |              | 0          |            | 264          | \$233,398    | 0           | \$0          |
| GASCONADE         0         \$0         0         \$0         65         \$61,735         0         \$0           GENTRY         0         \$0         0         \$0         12         \$2,849         0         \$0           GREENE         0         \$0         0         \$0         1,209         \$1,052,584         0         \$0           GRUNDY         0         \$0         0         \$0         78         \$30,055         0         \$0           HARRISON         0         \$0         0         \$0         32         \$15,784         0         \$0           HENRY         0         \$0         0         \$0         296         \$204,299         0         \$0           HICKORY         0         \$0         0         \$0         20         \$16,085         0         \$0           HOUT         0         \$0         0         \$0         18         \$5,627         0         \$0           HOWARD         0         \$0         0         \$0         54         \$32,267         0         \$0           HOWELL         0         \$0         0         \$0         71         \$54,638         0         \$0<  | FRANKLIN       | 0            | \$0          | 0          | \$0        | 53           | \$37,454     | 0           | \$0          |
| GENTRY         0         \$0         0         \$0         12         \$2,849         0         \$0           GREENE         0         \$0         0         \$0         1,209         \$1,052,584         0         \$0           GRUNDY         0         \$0         0         \$0         78         \$30,055         0         \$0           HARRISON         0         \$0         0         \$0         32         \$15,784         0         \$0           HENRY         0         \$0         0         \$0         296         \$204,299         0         \$0           HICKORY         0         \$0         0         \$0         296         \$204,299         0         \$0           HOLT         0         \$0         0         \$0         20         \$16,085         0         \$0           HOWARD         0         \$0         0         \$0         18         \$5,627         0         \$0           HOWELL         0         \$0         0         \$0         54         \$32,267         0         \$0           HOWELL         0         \$0         \$0         \$0         71         \$54,638         0         \$0<   | GASCONADE      | 0            | \$0          | 0          | \$0        | 65           | \$61,735     | 0           | \$0          |
| GREENE         0         \$0         0         \$0         1,209         \$1,052,584         0         \$0           GRUNDY         0         \$0         0         \$0         78         \$30,055         0         \$0           HARRISON         0         \$0         0         \$0         32         \$15,784         0         \$0           HENRY         0         \$0         0         \$0         296         \$204,299         0         \$0           HICKORY         0         \$0         0         \$0         296         \$204,299         0         \$0           HOLT         0         \$0         0         \$0         20         \$16,085         0         \$0           HOWARD         0         \$0         0         \$0         54         \$32,267         0         \$0         \$0           HOWELL         0         \$0         0         \$0         175         \$100,794         0         \$0         \$0           IRON         0         \$0         0         \$0         71         \$54,638         0         \$0         \$0           JACKSON         0         \$0         0         \$0         71 <td>GENTRY</td> <td>0</td> <td>\$0</td> <td>0</td> <td>\$0</td> <td>12</td> <td></td> <td></td> <td>\$0</td>   | GENTRY         | 0            | \$0          | 0          | \$0        | 12           |              |             | \$0          |
| HARRISON         0         \$0 <t< td=""><td>GREENE</td><td>0</td><td>\$0</td><td>0</td><td>\$0</td><td>1,209</td><td>\$1,052,584</td><td>0</td><td>\$0</td></t<>  | GREENE         | 0            | \$0          | 0          | \$0        | 1,209        | \$1,052,584  | 0           | \$0          |
| HARRISON         0         \$0 <t< td=""><td>GRUNDY</td><td>0</td><td>\$0</td><td>0</td><td>\$0</td><td>78</td><td>\$30,055</td><td>0</td><td>\$0</td></t<>  | GRUNDY         | 0            | \$0          | 0          | \$0        | 78           | \$30,055     | 0           | \$0          |
| HENRY         0         \$0         0         \$0         296         \$204,299         0         \$0           HICKORY         0         \$0         0         \$0         20         \$16,085         0         \$0           HOLT         0         \$0         0         \$0         18         \$5,627         0         \$0           HOWARD         0         \$0         0         \$0         54         \$32,267         0         \$0           HOWELL         0         \$0         0         \$0         175         \$100,794         0         \$0           IRON         0         \$0         0         \$0         71         \$54,638         0         \$0           JACKSON         0         \$0         0         \$0         71         \$54,638         0         \$0           JACKSON         0         \$0         0         \$0         2,493         \$2,643,945         0         \$0           JASPER         0         \$0         0         \$0         619         \$674,005         0         \$0           JEFFERSON         8         \$42,209         6         \$53,553         488         \$395,756         0  | HARRISON       | 0            | \$0          | 0          | \$0        | 32           | \$15,784     | 0           | \$0          |
| HICKORY         0         \$0         0         \$0         20         \$16,085         0         \$0           HOLT         0         \$0         0         \$0         18         \$5,627         0         \$0           HOWARD         0         \$0         0         \$0         54         \$32,267         0         \$0           HOWELL         0         \$0         0         \$0         175         \$100,794         0         \$0           IRON         0         \$0         0         \$0         71         \$54,638         0         \$0           JACKSON         0         \$0         \$0         71         \$54,638         0         \$0           JASPER         0         \$0         \$0         \$0         \$2,493         \$2,643,945         0         \$0           JASPER         0         \$0         \$0         \$0         619         \$674,005         0         \$0           JEFFERSON         8         \$42,209         6         \$53,553         488         \$395,756         0         \$0           JOHNSON         0         \$0         \$0         246         \$162,907         0         \$0   | HENRY          | 0            |              | 0          |            | 296          |              | 0           | \$0          |
| HOLT         0         \$0         0         \$0         18         \$5,627         0         \$0           HOWARD         0         \$0         0         \$0         54         \$32,267         0         \$0           HOWELL         0         \$0         0         \$0         175         \$100,794         0         \$0           IRON         0         \$0         0         \$0         71         \$54,638         0         \$0           JACKSON         0         \$0         0         \$0         2,493         \$2,643,945         0         \$0           JASPER         0         \$0         0         \$0         619         \$674,005         0         \$0           JEFFERSON         8         \$42,209         6         \$53,553         488         \$395,756         0         \$0           JOHNSON         0         \$0         \$0         246         \$162,907         0         \$0           KNOX         0         \$0         \$0         \$0         \$0         \$0         \$0           LACLEDE         0         \$0         \$0         \$0         \$0         \$0         \$0           LAWRENCE  | HICKORY        | 0            | \$0          | 0          | \$0        | 20           | \$16,085     | 0           | \$0          |
| HOWARD         0         \$0         \$0         \$4         \$32,267         0         \$0           HOWELL         0         \$0         0         \$0         175         \$100,794         0         \$0           IRON         0         \$0         0         \$0         71         \$54,638         0         \$0           JACKSON         0         \$0         \$0         2,493         \$2,643,945         0         \$0           JASPER         0         \$0         \$0         \$0         619         \$674,005         0         \$0           JEFFERSON         8         \$42,209         6         \$53,553         488         \$395,756         0         \$0           JOHNSON         0         \$0         \$0         246         \$162,907         0         \$0           KNOX         0         \$0         \$0         20         \$7,896         0         \$0           LACLEDE         0         \$0         \$0         346         \$249,338         0         \$0           LAWRENCE         0         \$0         \$0         \$0         \$182         \$112,380         0         \$0           LEWIS         0  | HOLT           | 0            | \$0          | 0          | \$0        | 18           | \$5,627      | 0           | \$0          |
| HOWELL         0         \$0         0         \$0         175         \$100,794         0         \$0           IRON         0         \$0         0         \$0         71         \$54,638         0         \$0           JACKSON         0         \$0         \$0         2,493         \$2,643,945         0         \$0           JASPER         0         \$0         0         \$0         619         \$674,005         0         \$0           JEFFERSON         8         \$42,209         6         \$53,553         488         \$395,756         0         \$0           JOHNSON         0         \$0         0         \$0         246         \$162,907         0         \$0           KNOX         0         \$0         0         \$0         20         \$7,896         0         \$0           LACLEDE         0         \$0         0         \$0         346         \$249,338         0         \$0           LAFAYETTE         0         \$0         0         \$0         180         \$110,278         0         \$0           LEWIS         0         \$0         \$0         51         \$36,597         0         \$0  <  | HOWARD         | 0            | \$0          | 0          | \$0        | 54           | \$32,267     | 0           | \$0          |
| IRON         0         \$0         0         \$0         71         \$54,638         0         \$0           JACKSON         0         \$0         0         \$0         2,493         \$2,643,945         0         \$0           JASPER         0         \$0         0         \$0         619         \$674,005         0         \$0           JEFFERSON         8         \$42,209         6         \$53,553         488         \$395,756         0         \$0           JOHNSON         0         \$0         0         \$0         246         \$162,907         0         \$0           KNOX         0         \$0         0         \$0         20         \$7,896         0         \$0           LACLEDE         0         \$0         0         \$0         346         \$249,338         0         \$0           LAFAYETTE         0         \$0         0         \$0         180         \$110,278         0         \$0           LAWRENCE         0         \$0         \$0         51         \$36,597         0         \$0           LEWIS         0         \$0         \$0         51         \$36,597         0         \$0  <  | HOWELL         | 0            | \$0          | 0          | \$0        | 175          | \$100,794    | 0           | \$0          |
| JACKSON         0         \$0         0         \$0         2,493         \$2,643,945         0         \$0           JASPER         0         \$0         0         \$0         619         \$674,005         0         \$0           JEFFERSON         8         \$42,209         6         \$53,553         488         \$395,756         0         \$0           JOHNSON         0         \$0         0         \$0         246         \$162,907         0         \$0           KNOX         0         \$0         0         \$0         20         \$7,896         0         \$0           LACLEDE         0         \$0         0         \$0         346         \$249,338         0         \$0           LAFAYETTE         0         \$0         0         \$0         180         \$110,278         0         \$0           LAWRENCE         0         \$0         0         \$0         51         \$36,597         0         \$0  | IRON           | 0            |              | 0          |            | 71           |              | 0           | \$0          |
| JASPER         0         \$0         0         \$0         619         \$674,005         0         \$0           JEFFERSON         8         \$42,209         6         \$53,553         488         \$395,756         0         \$0           JOHNSON         0         \$0         0         \$0         246         \$162,907         0         \$0           KNOX         0         \$0         0         \$0         20         \$7,896         0         \$0           LACLEDE         0         \$0         0         \$0         346         \$249,338         0         \$0           LAFAYETTE         0         \$0         0         \$0         180         \$110,278         0         \$0           LAWRENCE         0         \$0         0         \$0         182         \$112,380         0         \$0           LEWIS         0         \$0         50         51         \$36,597         0         \$0   | JACKSON        | 0            |              | 0          | \$0        | 2,493        | \$2,643,945  | 0           | \$0          |
| JEFFERSON         8         \$42,209         6         \$53,553         488         \$395,756         0         \$0           JOHNSON         0         \$0         0         \$0         246         \$162,907         0         \$0           KNOX         0         \$0         0         \$0         20         \$7,896         0         \$0           LACLEDE         0         \$0         0         \$0         346         \$249,338         0         \$0           LAFAYETTE         0         \$0         0         \$0         180         \$110,278         0         \$0           LAWRENCE         0         \$0         0         \$0         182         \$112,380         0         \$0           LEWIS         0         \$0         \$0         51         \$36,597         0         \$0   | JASPER         | 0            |              | 0          |            | •            |              | 0           | \$0          |
| JOHNSON         0         \$0         0         \$0         246         \$162,907         0         \$0           KNOX         0         \$0         0         \$0         20         \$7,896         0         \$0           LACLEDE         0         \$0         0         \$0         346         \$249,338         0         \$0           LAFAYETTE         0         \$0         0         \$0         180         \$110,278         0         \$0           LAWRENCE         0         \$0         0         \$0         182         \$112,380         0         \$0           LEWIS         0         \$0         \$0         51         \$36,597         0         \$0   |                | 8            |              | 6          |            | 488          | •            | 0           | \$0          |
| KNOX         0         \$0         0         \$0         20         \$7,896         0         \$0           LACLEDE         0         \$0         0         \$0         346         \$249,338         0         \$0           LAFAYETTE         0         \$0         0         \$0         180         \$110,278         0         \$0           LAWRENCE         0         \$0         0         \$0         182         \$112,380         0         \$0           LEWIS         0         \$0         \$0         51         \$36,597         0         \$0   | JOHNSON        | 0            |              | 0          |            | 246          |              |             | \$0          |
| LACLEDE         0         \$0         0         \$0         346         \$249,338         0         \$0           LAFAYETTE         0         \$0         0         \$0         180         \$110,278         0         \$0           LAWRENCE         0         \$0         0         \$0         182         \$112,380         0         \$0           LEWIS         0         \$0         \$0         51         \$36,597         0         \$0   | KNOX           | 0            |              | 0          |            | 20           |              | 0           | \$0          |
| LAFAYETTE         0         \$0         0         \$0         180         \$110,278         0         \$0           LAWRENCE         0         \$0         0         \$0         182         \$112,380         0         \$0           LEWIS         0         \$0         \$0         51         \$36,597         0         \$0   | LACLEDE        | 0            |              | 0          |            | 346          |              | 0           | \$0          |
| LAWRENCE         0         \$0         0         \$0         182         \$112,380         0         \$0           LEWIS         0         \$0         \$0         51         \$36,597         0         \$0   | LAFAYETTE      | 0            |              | 0          |            | 180          |              | 0           | \$0          |
| LEWIS 0 \$0 0 \$0 51 \$36,597 0 \$0  |                |              |              |            |            |              |              |             | \$0          |
|  |                |              |              | 0          | ·          |              |              |             | \$0          |
|  |                |              | · ·          | 2          |            |              | \$23,841     | 0           | \$0          |

|                               | DDIVATE LIONE | DDIVATE LIONE          | DOVOLLOADE                 | PSYCH CARE     | DOVOLLDELIAD | DOVOLI DELIAD           | DOVOLI DELIAD         | DOVOLI DELIAD         |
|-------------------------------|---------------|------------------------|----------------------------|----------------|--------------|-------------------------|-----------------------|-----------------------|
|                               | ICF/MR        | PRIVATE HOME<br>ICF/MR | PSYCH CARE<br>UNDER AGE 22 | UNDER AGE 22   | PRIVATE      | PRIVATE                 | PSYCH REHAB<br>PUBLIC | PSYCH REHAB<br>PUBLIC |
|                               | RECIPIENTS    | PAYMENTS               | RECIPIENTS                 | PAYMENTS       | RECIPIENTS   | PAYMENTS                | RECIPIENTS            | PAYMENTS              |
| LINN                          | 0             | \$0                    | 0                          | \$0            | 116          | \$54,266                | 0                     | \$0                   |
| LIVINGSTON                    | 0             | \$0                    | 0                          |                | 190          | \$69,264                | 0                     | \$0                   |
| MCDONALD                      | 0             | \$0                    | 0                          | \$0            | 93           | \$71,557                | 0                     | \$0                   |
| MACON                         | 0             | \$0                    | 0                          | \$0            | 66           | \$48,894                | 0                     | \$0                   |
| MADISON                       | 0             | \$0                    | 1                          | \$17,283       | 150          | \$133,434               | 0                     | \$0                   |
| MARIES                        | 0             | \$0                    | 0                          | \$0            | 23           | \$16,990                | 0                     | \$0                   |
| MARION                        | 0             | \$0                    | 0                          | \$0            | 540          | \$385,159               | 0                     | \$0                   |
| MERCER                        | 0             | \$0                    | 0                          |                | 14           | \$3,353                 | 0                     | \$0                   |
| MILLER                        | 0             | \$0                    | 0                          | \$0            | 168          | \$101,086               | 0                     | \$0                   |
| MISSISSIPPI                   | 0             | \$0                    | 0                          |                | 93           | \$78,533                | 0                     | \$0                   |
| MONITEAU                      | 0             | \$0                    | 0                          |                | 31           | \$18,174                | 0                     | \$0                   |
| MONROE                        | 0             | \$0                    | 0                          |                | 40           | \$26,191                | 0                     | \$0                   |
| MONTGOMERY                    | 0             | \$0                    | 0                          |                | 34           | \$21,777                | 0                     | \$0                   |
| MORGAN                        | 0             | \$0                    | 0                          | \$0            | 110          | \$59,787                | 0                     | \$0                   |
| NEW MADRID                    | 0             | \$0                    | 0                          | \$0            | 81           | \$42,647                | 0                     | \$0                   |
| NEWTON                        | 0             | \$0                    | 0                          | * -            | 160          | \$148,865               | 0                     | \$0                   |
| NODAWAY                       | 0             | \$0                    | 0                          | \$0            | 74           | \$20,771                | 0                     | \$0                   |
| OREGON                        | 0             | \$0                    | 0                          | * -            | 40           | \$27,649                | 0                     | \$0                   |
| OSAGE                         | 0             | \$0                    | 0                          | * -            | 17           | \$10,712                | 0                     | \$0                   |
| OZARK                         | 0             | \$0                    | 0                          | * -            | 15           | \$10,105                | 0                     | \$0                   |
| PEMISCOT                      | 0             | \$0                    | 0                          | ·              | 124          | \$150,182               | 0                     | \$0                   |
| PERRY                         | 0             | \$0                    | 0                          |                | 97           | \$71,305                | 0                     | \$0                   |
| PETTIS                        | 0             | \$0                    | 0                          |                | 243          | \$112,013               | 0                     | \$0                   |
| PHELPS                        | 0             | \$0                    | 0                          |                | 232          | \$179,554               | 0                     | \$0                   |
| PIKE                          | 0             | \$0                    | 0                          |                | 75           | \$63,346                | 0                     | \$0                   |
| PLATTE                        | 0             | \$0                    | 0                          | \$0            | 109          | \$94,171                | 0                     | \$0                   |
| POLK                          | 0             | \$0                    | 0                          |                | 98           | \$59,530                | 0                     | \$0                   |
| PULASKI                       | 0             | \$0                    | 0                          | \$0            | 248          | \$186,147               | 0                     | \$0                   |
| PUTMAN                        | 0             | \$0                    | 0                          |                | 17           | \$6,523                 | 0                     | \$0                   |
| RALLS                         | 0             | \$0                    | 0                          | * -            | 64           | \$54,777                | 0                     | \$0                   |
| RANDOLPH                      | 0             | \$0                    | 0                          | * -            | 162          | \$78,848                | 0                     | \$0                   |
| RAY                           | 0             | \$0                    | 0                          | · ·            | 39           | \$34,144                | 0                     | \$0                   |
| REYNOLDS                      | 0             | \$0                    | 0                          | * -            | 33           | \$27,358                | 0                     | \$0                   |
| RIPLEY                        | 0             | \$0                    | 0                          | * -            | 66           | \$58,284                | 0                     | \$0                   |
| ST. CHARLES                   | 0             | \$0                    | 3                          |                | 27           | \$15,718                | 0                     | \$0                   |
| ST. CLAIR                     | 0             | \$0                    | 0                          | * -            | 62           | \$50,212                | 0                     | \$0                   |
| ST. FRANCOIS                  | 0             | \$0                    | 1                          | \$15,555       | 688          | \$825,463               | 0                     | \$0                   |
| STE.GENEVIEVE                 | 0             | \$0                    | 0                          | ψŏ             | 118          | \$137,139               |                       | \$0                   |
| ST. LOUIS COUNTY              | 16            | \$86,316               | 11                         | \$171,102      | 2,187        | \$1,546,057             | 0                     | \$0                   |
| SALINE                        | 0             | \$0                    | 1                          | \$15,555       | 91           | \$44,015                | 0                     | \$0<br>\$0            |
| SCHUYLER                      | 0             | \$0                    | 0                          | ·              | 15           | \$4,846                 |                       |                       |
| SCOTLAND                      | 0             | \$0                    | 0                          |                | 22           | \$13,230                | 0                     | \$0                   |
| SCOTT                         | 0             | \$0<br>©0              | 0                          |                | 261          | \$137,479               | 0                     | \$0<br>\$0            |
| SHANNON<br>SHELBY             | 0             | \$0<br>\$0             | 0                          | ·              | 20           | \$10,529                | 0                     | \$0                   |
| _                             | 0             | \$0                    | 0                          |                | 52           | \$23,151                | 0                     | \$0<br>\$0            |
| STODDARD                      | 0             | \$0<br>\$0             | 0                          |                | 178<br>74    | \$130,444               | 0                     | \$0                   |
| STONE<br>SULLIVAN             | 0             |                        | 0                          |                | 22           | \$79,002                | 0                     | \$0<br>\$0            |
|                               | 0             | \$0                    | 0                          |                |              | \$8,756                 | 0                     |                       |
| TANEY                         | 0             | \$0                    | 0                          |                | 166          | \$126,732               | 0                     | \$0                   |
| TEXAS                         | 0             | \$0<br>\$0             | 0                          | * -            | 55<br>310    | \$24,873<br>\$210,515   | 0                     | \$0<br>\$0            |
| VERNON                        | 0             | \$0<br>\$0             |                            | * -            | 210          | \$219,515               | 0                     | \$0<br>\$0            |
| WARREN                        | 0             |                        | 1                          | \$2,304<br>\$0 | 9            | \$17,992<br>\$100,510   |                       | \$0<br>\$0            |
| WASHINGTON                    | 0             |                        | 0                          | ·              | 105          | \$100,510<br>\$100,364  | 0                     | \$0<br>\$0            |
| WAYNE                         | 0             | \$0<br>\$0             | 0                          |                | 114          | \$100,264<br>\$71,764   | 0                     | \$0<br>\$0            |
| WEBSTER<br>WORTH              | 0             | \$0<br>\$0             | 0                          | ·              | 99           | \$71,764<br>\$1,426     | 0                     | \$0<br>\$0            |
|                               | 0             |                        | _                          | * -            | 52           | \$1,426                 |                       | \$0                   |
| WRIGHT                        | 47            | \$0                    | 0                          |                |              | \$22,498<br>\$2,492,676 | 0                     |                       |
| ST. LOUIS CITY INVALID COUNTY |               | \$362,398              | 0                          |                | 2,721        | \$2,492,676             | 0                     | \$0<br>\$0            |
| INVALID COUNTY                | 0             | \$0                    | 0                          | \$0            | 36           | \$61,680                | 0                     | \$0                   |

|                | DEVCHOLOCIET | PSYCHOLOGIST | DELIAD CENTED | DELIAD CENTED                         | DUDAL HEALTH | DIIDAI UEALTU | CTATE INICTIT | STATE INISTIT |
|----------------|--------------|--------------|---------------|---------------------------------------|--------------|---------------|---------------|---------------|
|                | SERVICES     | SERVICES     | SERVICES      | SERVICES                              | CLINICS      | CLINICS       | TCM           | TCM           |
|                | RECIPIENTS   | PAYMENTS     | RECIPIENTS    | PAYMENTS                              | RECIPIENTS   | PAYMENTS      | RECIPIENTS    | PAYMENTS      |
| STATE TOTAL    | 6,723        | \$553,445    | 183           | \$33,224                              | 45,870       | \$5,750,908   | 4,403         | \$1,180,898   |
| ADAIR          | 17           | \$4,564      | 0             | \$0                                   | 234          | \$25,679      | 0             | \$0           |
| ANDREW         | 17           | \$510        | 0             | \$0                                   | 60           | \$7,008       | 0             | \$0           |
| ATCHISON       | 1            | \$180        | 0             | \$0                                   | 28           | \$4,032       | 0             | \$0           |
| AUDRAIN        | 8            | \$717        | 0             | \$0                                   | 144          | \$15,426      | 0             | \$0           |
| BARRY          | 101          | \$7,836      | 1             | \$85                                  | 547          | \$51,805      | 0             | \$0           |
| BARTON         | 51           | \$5,072      | 1             | \$375                                 | 243          | \$45,381      | 0             | \$0           |
| BATES          | 27           | \$2,565      | 0             | \$0                                   | 210          | \$15,920      | 0             | \$0           |
| BENTON         | 43           | \$2,904      | 0             | \$0                                   | 236          | \$25,649      | 0             | \$0           |
| BOLLINGER      | 4            | \$427        | 0             | \$0                                   | 409          | \$69,099      | 43            | \$7,733       |
| BOONE          | 132          | \$9,300      | 0             | \$0                                   | 42           | \$2,895       | 155           | \$21,764      |
| BUCHANAN       | 161          | \$10,716     | 1             | \$126                                 | 84           | \$8,320       | 1             | \$268         |
| BUTLER         | 52           | \$5,197      | 0             | \$0                                   | 5,024        | \$986,196     | 153           | \$32,512      |
| CALDWELL       | 1            | \$61         | 0             | \$0                                   | 56           | \$5,723       | 0             | \$0           |
| CALLAWAY       | 40           | \$2,631      | 0             | \$0                                   | 82           | \$7,046       | 31            | \$4,467       |
| CAMDEN         | 35           | \$2,988      | 0             | \$0                                   | 272          | \$15,620      | 1             | \$207         |
| CAPE GIRARDEAU | 57           | \$5,066      | 1             | \$29                                  | 1,088        | \$115,584     | 3             | \$423         |
| CARROLL        | 8            | \$857        | 0             | \$0                                   | 263          | \$20,743      | 14            | \$890         |
| CARTER         | 7            | \$1,116      | 0             | \$0                                   | 415          | \$60,373      | 10            | \$3,940       |
| CASS           | 83           | \$3,451      | 0             | \$0                                   | 174          | \$23,177      | 4             | \$1,382       |
| CEDAR          | 45           | \$4,650      | 0             | \$0                                   | 270          | \$27,040      | 0             | \$0           |
| CHARITON       | 3            | \$463        | 0             | \$0                                   | 47           | \$4,753       | 0             | \$0           |
| CHRISTIAN      | 231          | \$23,466     | 7             | \$947                                 | 463          | \$52,531      | 0             | \$0           |
| CLARK          | 3            | \$577        | 0             | \$0                                   | 104          | \$13,025      | 0             | \$0           |
| CLAY           | 124          | \$6,175      | 2             | \$1,415                               | 19           | \$1,972       | 6             | \$1,158       |
| CLINTON        | 9            | \$1,213      | 1             | \$30                                  | 56           | \$3,960       | 0             | \$0           |
| COLE           | 78           | \$3,704      | 0             | \$0                                   | 9            | \$1,685       | 14            | \$4,501       |
| COOPER         | 20           | \$1,462      | 0             | \$0                                   | 136          | \$10,140      | 0             | \$0           |
| CRAWFORD       | 42           | \$2,793      | 0             | \$0                                   | 772          | \$84,752      | 0             | \$0           |
| DADE           | 29           | \$2,894      | 0             | \$0                                   | 151          | \$33,804      | 0             | \$0           |
| DALLAS         | 47           | \$4,965      | 0             | \$0                                   | 669          | \$84,784      | 0             | \$0           |
| DAVIESS        | 2            | \$52         | 0             | \$0                                   | 140          | \$14,932      | 0             | \$0           |
| DEKALB         | 22           | \$809        | 0             | \$0                                   | 19           | \$1,062       | 0             | \$0           |
| DENT           | 20           | \$2,487      | 0             | \$0                                   | 695          | \$62,370      | 3             | \$613         |
| DOUGLAS        | 43           | \$4,789      | 0             | \$0                                   | 414          | \$42,523      | 26            | \$8,908       |
| DUNKLIN        | 29           | \$2,973      | 0             | \$0                                   | 2,414        | \$330,931     | 62            | \$13,651      |
| FRANKLIN       | 63           | \$2,293      | 6             | \$1,560                               | 295          | \$42,663      | 2             | \$1,045       |
| GASCONADE      | 10           | \$515        | 4             | \$579                                 | 90           | \$10,128      | 0             | \$0           |
| GENTRY         | 6            | \$238        | 0             | \$0                                   | 41           | \$6,182       | 0             | \$0           |
| GREENE         | 991          | \$97,822     | 19            | \$2,123                               | 939          | \$100,139     | 23            | \$5,772       |
| GRUNDY         | 6            | \$579        | 0             | \$0                                   | 195          | \$19,587      | 0             | \$0           |
| HARRISON       | 13           | \$210        | 0             | \$0                                   | 317          | \$32,011      | 0             | \$0           |
| HENRY          | 36           | \$2,652      | 0             | \$0                                   |              | \$45,913      | 0             | \$0           |
| HICKORY        | 11           | \$1,502      | 0             | \$0                                   | 185          | \$24,071      | 0             | \$0           |
| HOLT           | 3            | \$119        | 0             | \$0                                   | 27           | \$3,304       | 0             | \$0           |
| HOWARD         | 33           | \$1,160      | 0             | \$0                                   | 22           | \$1,533       | 2             | \$717         |
| HOWELL         | 35           | \$4,399      | 1             | \$36                                  | 1,633        | \$176,790     | 6             | \$1,261       |
| IRON           | 50           | \$1,708      | 1             | \$18                                  | 446          | \$59,994      | 1             | \$259         |
| JACKSON        | 552          | \$38,815     | 32            | \$6,604                               | 70           | \$9,161       | 419           | \$144,279     |
| JASPER         | 449          | \$41,544     | 2             | \$674                                 | 338          | \$45,714      | 0             | \$0           |
| JEFFERSON      | 195          | \$8,368      | 1             | \$5                                   | 358          | \$31,781      | 164           | \$46,820      |
| JOHNSON        | 23           | \$1,621      | 1             | \$50                                  | 187          | \$17,642      | 2             | \$501         |
| KNOX           | 3            | \$735        | 0             | \$0                                   | 85           | \$10,824      | 0             | \$0           |
| LACLEDE        | 43           | \$3,438      | 0             | \$0                                   | 455          | \$31,355      | 0             | \$0           |
| LAFAYETTE      | 25           | \$1,783      | 0             | \$0                                   | 275          | \$26,502      | 2             | \$294         |
| LAWRENCE       | 126          | \$12,798     | 8             | \$2,188                               | 471          | \$60,008      | 0             |               |
| LEWIS          | 1            | \$0          | 0             | \$0                                   | 311          | \$35,919      |               | \$0           |
| LINCOLN        | 29           | \$2,857      | 0             | \$0                                   | 223          | \$27,221      | 22            | \$5,944       |
|                |              |              |               | · · · · · · · · · · · · · · · · · · · |              |               |               |               |

|                    | PSVCHOI OGIST | PSYCHOLOGIST                                 | REHAR CENTER | DEHAR CENTER | DIIDAI HEALTH | DIIDAI HEALTH         | STATE INSTIT | STATE INISTIT       |
|--------------------|---------------|--|--------------|--------------|---------------|-----------------------|--------------|---------------------|
|                    | SERVICES      | SERVICES                                     | SERVICES     | SERVICES     | CLINICS       | CLINICS               | TCM          | TCM                 |
|                    | RECIPIENTS    | PAYMENTS                                     | RECIPIENTS   | PAYMENTS     | RECIPIENTS    | PAYMENTS              | RECIPIENTS   | PAYMENTS            |
| LINN               | 0             | \$0  | 0            | \$0          |               | \$9,165               | 0            | T -                 |
| LIVINGSTON         | 16            | \$956  | 0            | \$0          | 347           | \$35,999              | 0            | * -                 |
| MCDONALD           | 34            | \$2,614                                      | 0            | \$0          | 446           | \$42,895              | 0            | * -                 |
| MACON              | 1             | \$121  | 0            | \$0          | 125           | \$9,346               | 0            | \$0                 |
| MADISON            | 47            | \$5,174                                      | 0            | \$0          | 329           | \$33,859              | 1            | \$190               |
| MARIES             | 26            | \$669  | 0            | \$0          | 60            | \$4,879               | 0            |                     |
| MARION             | 22            | \$565  | 9            | \$645        | 206           | \$12,194              | 1            | \$648               |
| MERCER             | 0             | \$0  | 0            | \$0          | 108           | \$12,238              | 0            | <b>+</b> -          |
| MILLER             | 14            | \$1,424                                      | 0            | \$0          | 191           | \$11,932              | 0            | , ,                 |
| MISSISSIPPI        | 4             | \$365  | 0            | \$0          | 913           | \$104,508             | 0            |                     |
| MONITEAU           | 10            | \$809  | 0            | \$0          |               | \$2,000               | 0            |                     |
| MONROE             | 1             | \$62   | 0            | \$0          |               | \$4,950               | 0            |                     |
| MONTGOMERY         | 13            | \$663  | 0            | \$0          | 103           | \$11,941              | 5            |                     |
| MORGAN             | 41            | \$3,223                                      | 0            | \$0          | 139           | \$15,845              | 0            |                     |
| NEW MADRID         | 12            | \$1,107                                      | 10           | \$587        | 1,071         | \$135,740             | 0            | · ·                 |
| NEWTON             | 139           | \$12,116                                     | 3            | \$730        | 309           | \$35,168              | 0            |                     |
| NODAWAY            | 3             | \$417  | 1            | \$476        | 405           | \$45,568              | 0            |                     |
| OREGON             | 4             | \$1,004                                      | 3            | \$87         | 520           | \$76,655              | 66           |                     |
| OSAGE              | 11            | \$369  | 1            | \$132        | 8             | \$710                 | 0            | * -                 |
| OZARK              | 14            | \$1,471                                      | 0            | \$0          | 253           | \$33,527              | 0            | Ţ.                  |
| PEMISCOT           | 19            | \$1,483                                      | 0            | \$0          | 1,519         | \$174,240             | 1            | \$35                |
| PERRY              | 3             | \$112  | 0            | \$0          | 243           | \$26,873              | 0            | T -                 |
| PETTIS             | 80            | \$4,901                                      | 4            | \$734        | 74            | \$8,391               | 1            | \$207               |
| PHELPS             | 51            | \$4,141                                      | 0            | \$0          | 497           | \$35,206              | 1            | \$190               |
| PIKE               | 13            | \$1,013                                      | 0            | \$0          | 247           | \$25,677              | 5            |                     |
| PLATTE             | 31            | \$1,252                                      | 1            | \$97         | 1             | \$116                 | 3            |                     |
| POLK               | 133           | \$13,515                                     | 1            | \$54         | 652           | \$84,284              | 0            | * -                 |
| PULASKI            | 18            | \$1,851                                      | 0            | \$0          | 382           | \$28,951              | 0            |                     |
| PUTMAN             | 2             | \$72   | 0            | \$0          |               | \$12,424              | 0            | · ·                 |
| RALLS              | 3             | \$41<br>************************************ | 0            | \$0<br>\$040 | 37            | \$2,903               | 0            |                     |
| RANDOLPH<br>RAY    | 21            | \$966<br>\$040                               | 5<br>0       | \$619        | 163           | \$18,303              | 0            |                     |
|                    | 20            | \$940  | 0            | \$0          | 29            | \$2,822               |              |                     |
| REYNOLDS<br>RIPLEY | 11<br>17      | \$841<br>\$1,396                             | 0            | \$0<br>\$0   | 235<br>1,409  | \$33,009<br>\$202,608 | 12<br>37     | + - 7               |
| ST. CHARLES        | 70            | \$1,396<br>\$8,295                           | 1            | \$139        | 1,409         | \$2,866               | 381          | \$9,098<br>\$82,486 |
| ST. CLAIR          | 10            | \$743  | 0            | \$139        |               | \$25,175              | 0            | \$02,480            |
| ST. FRANCOIS       | 90            | \$4,979                                      | 7            | \$514        | 769           | \$67.060              | 4            | \$484               |
| STE.GENEVIEVE      | 2             |  | 0            | \$0          |               | \$26,839              | -            |                     |
| ST. LOUIS COUNTY   | 451           | \$28,007                                     | 21           | \$6,251      | 38            | \$4,211               | 2,080        |                     |
| SALINE             | 40            | \$2,311                                      | 2            | \$1,157      | 166           | \$17,885              | · · · · ·    | \$233               |
| SCHUYLER           | 4             | \$542  | 0            | \$0          |               | \$14,561              | 0            |                     |
| SCOTLAND           | 0             | · ·  | 0            | \$0          |               | \$13,982              | 0            |                     |
| SCOTT              | 36            | \$4,667                                      | 10           | \$1,211      | 1,864         | \$244,719             | _            |                     |
| SHANNON            | 4             | \$104  | 0            | \$0          |               | \$44,603              |              | \$527               |
| SHELBY             | 1             | \$61   | 2            | \$491        | 33            | \$2,897               | 0            |                     |
| STODDARD           | 14            | \$1,145                                      | 0            | \$0          |               | \$224,361             | 3            |                     |
| STONE              | 57            | \$7,789                                      | 0            | \$0          |               | \$49,658              |              |                     |
| SULLIVAN           | 4             | -\$221                                       | 0            | \$0          |               | \$50,022              |              |                     |
| TANEY              | 121           | \$12,753                                     | 0            | \$0          |               | \$98,040              |              | \$328               |
| TEXAS              | 25            | \$4,404                                      | 1            | \$27         | 898           | \$97,798              |              |                     |
| VERNON             | 155           | \$19,836                                     | 0            | \$0          |               | \$28,577              | 1            | \$605               |
| WARREN             | 9             |  | 0            | \$0          |               | \$4,165               |              |                     |
| WASHINGTON         | 12            | \$648  | 0            | \$0          |               | \$55,966              |              | \$1,037             |
| WAYNE              | 10            | · ·  | 0            | \$0          |               | \$127,583             |              |                     |
| WEBSTER            | 109           | \$7,887                                      | 2            | \$153        | 305           | \$40,921              | 2            |                     |
| WORTH              | 1             | \$211  | 0            | \$0          |               | \$2,366               |              |                     |
| WRIGHT             | 79            | \$8,262                                      | 0            | \$0          |               | \$107,096             |              |                     |
| ST. LOUIS CITY     | 275           | \$17,713                                     | 10           | \$2,273      |               | \$2,514               |              |                     |
| INVALID COUNTY     | 15            |  | 0            | \$0          |               | \$7,737               | 41           |                     |

### TABLE 23 MO HEALTHNET RECIPIENTS AND PAYMENTS - GRAND TOTAL AUGUST 2016

**CAPITATION: 539,169** 

ELIGIBILITY CATEGORY: ALL CATEGORIES NUMBER OF ELIGIBLES ENROLLED ON 08/31/16: 985,392

| NURSING FACILITIES  HOSPITALS INPATIENT OUTPATIENT  DENTAL SERVICES  PHARMACY  PART D - COPAYS  PHYSICIAN RELATED PHYSICIAN CLINIC FAMILY PLANNING X-RAY AND LAB NURSE PRACTITIONER PODIATRY CRNA SERVICES RURAL HEALTH CLINICS CASE MANAGEMENT FED QUALIFIED HEALTH CARE PSYCHOLOGIST SERVICES IN-HOME SERVICES ADULT DAY HEALTH CARE AGED AND DISABLED WAIVER PHYSICAL DISABLED WAIVER PHYSICAL DISABLED WAIVER INDEPENDENT LIVING WAIVER REHAB AND SPECIALTY SERVICES  AUDIOLOGY SERVICES  AUDIOLOGY SERVICES  AUDIOLOGY SERVICES  AUDIOLOGY SERVICES  OPTOMETRIC SERVICES | \$99,865.591.04<br>\$46,877,283.42<br>\$52,988,307.62<br>\$1,410,077.74<br>\$95,541,936.97<br>\$386,925.01<br>\$44,075,775.17<br>\$609,991.55<br>\$24,709,719.68<br>\$1,461,833.11<br>\$2,791,757.31<br>\$7,261.05<br>\$257,908.13<br>\$302.99<br>\$5,748,432.02<br>\$257,908.13<br>\$1,461,833.11<br>\$2,791,757.31<br>\$1,261.05<br>\$257,908.13<br>\$302.99<br>\$5,748,432.02<br>\$257,908.13<br>\$302.99<br>\$5,748,432.02<br>\$257,908.13<br>\$1,264,411.12<br>\$5,103,617.36<br>\$57,525,377.54 | 24,714 *  111,204 * 7,901 108,334  111,074 *  260,988 *  70,488 *  211,921 * 6,881 139,818 14,495 31,881 167 6,700 3 46,014 759 26,011 6,745    | \$3,952.41 \$898.04 \$5,933.08 \$489.12 \$127.33 \$366.08 \$5.49 \$207.98 \$88.65 \$176.73 \$100.85 \$87.57 \$43.48 \$38.49 \$0.00 \$124.93 \$30.03 \$304.19 \$82.05   | \$ERVICE<br>154,507<br>1,097,408<br>71,419<br>1,025,989<br>36,232<br>1,051,090<br>501,507<br>2,045,702<br>14,421<br>1,649,781<br>35,434<br>117,926<br>374<br>11,784<br>146<br>74,479<br>818<br>119,382<br>21,157 | RECIPIENT 6.3  9.9 9.0 9.5  3.3  4.0  7.1  9.7 2.1 11.8 2.4 3.7 2.2 1.8 0.0 1.6 1.1 4.6                              | \$42.30<br>\$14.98<br>\$41.26<br>\$23.67<br>\$19.41<br>\$21.89<br>\$0.00<br>\$77.18<br>\$27.87   |
|---|---|---|--|--|--|--|
| HOSPITALS  INPATIENT OUTPATIENT OUTPATIENT  DENTAL SERVICES  PHARMACY  PART D - COPAYS  PHYSICIAN RELATED PHYSICIAN CLINIC FAMILY PLANNING X-RAY AND LAB NURSE PRACTITIONER PODIATRY CRNA SERVICES RURAL HEALTH CLINICS CASE MANAGEMENT FED QUALIFIED HEALTH CARE PSYCHOLOGIST SERVICES  IN-HOME SERVICES HOME HEALTH SERVICES ADULT DAY HEALTH CARE AGED AND DISABLED WAIVER PERSONAL CARE AIDS WAIVER PHYSICAL DISABLED WAIVER INDEPENDENT LIVING WAIVER REHAB AND SPECIALTY SERVICES  AUDIOLOGY SERVICES   | \$99.865.591.04 \$46,877,283.42 \$52,988,307.62 \$1,410,077.74 \$95,541,936.97 \$386,925.01 \$44,075,775.17 \$609,991.55 \$24,709,719.68 \$1,461,833.11 \$2,791,757.31 \$7,261.05 \$257,908.13 \$302.99 \$5,748,432.02 \$22,794.95 \$7,912,329.85 \$553,444.53 \$66,129,732.47 \$381,559.01 \$1,264,411.12 \$5,103,617.36 \$57,525,377.54   | 111,204 * 7,901 108,334  11,074 *  260,988 *  70,488 *  211,921 * 6,881 139,818 14,495 31,881 167 6,700 3 46,014 759 26,011 6,745  55,374 * 742 | \$698.04<br>\$5,933.08<br>\$489.12<br>\$127.33<br>\$366.08<br>\$5.49<br>\$207.98<br>\$88.65<br>\$176.73<br>\$100.85<br>\$87.57<br>\$43.48<br>\$38.49<br>\$0.00<br>\$124.93<br>\$30.03<br>\$304.19<br>\$82.05 | 1,097,408<br>71,419<br>1,025,989<br>36,232<br>1,051,090<br>501,507<br>2,045,702<br>14,421<br>1,649,781<br>35,434<br>117,926<br>374<br>11,784<br>146<br>74,479<br>818<br>119,382                                  | 9.9<br>9.0<br>9.5<br>3.3<br>4.0<br>7.1<br>9.7<br>2.1<br>11.8<br>2.4<br>3.7<br>2.2<br>1.8<br>0.0<br>1.6<br>1.1<br>4.6 | \$91.00<br>\$656.37<br>\$51.65<br>\$38.92<br>\$90.90<br>\$0.77<br>\$21.55<br>\$42.30<br>\$14.98<br>\$41.26<br>\$23.67<br>\$19.41<br>\$21.89<br>\$0.00<br>\$77.18 |
| INPATIENT OUTPATIENT  DENTAL SERVICES  PHARMACY  PART D - COPAYS  PHYSICIAN RELATED PHYSICIAN CLINIC FAMILY PLANNING X-RAY AND LAB NURSE PRACTITIONER PODIATRY CRNA SERVICES RURAL HEALTH CLINICS CASE MANAGEMENT FED QUALIFIED HEALTH CARE PSYCHOLOGIST SERVICES  IN-HOME SERVICES HOME HEALTH SERVICES ADULT DAY HEALTH CARE PERSONAL CARE AIDS WAIVER PHYSICAL DISABLED WAIVER INDEPENDENT LIVING WAIVER INDEPENDENT LIVING WAIVER REHAB AND SPECIALTY SERVICES  AUDIOLOGY SERVICES  REHAB AND SPECIALTY SERVICES  AUDIOLOGY SERVICES                                      | \$46,877,283.42<br>\$52,988,307.62<br>\$1,410,077.74<br>\$95,541,936.97<br>\$386,925.01<br>\$44,075,775.17<br>\$609,991.55<br>\$24,709,719.68<br>\$1,461,833.11<br>\$2,791,757.31<br>\$7,261.05<br>\$257,908.13<br>\$302.99<br>\$5,748,432.02<br>\$227,794.95<br>\$7,912,329.85<br>\$553,444.53<br>\$66,129,732.47<br>\$381,559.01<br>\$1,264,411.12<br>\$5,103,617.36<br>\$57,525,377.54   | 7,901 108,334  11,074 *  260,988 *  70,488 *  211,921 * 6,881 139,818 14,495 31,881 167 6,700 3 46,014 759 26,011 6,745  55,374 * 742           | \$5,933.08<br>\$489.12<br>\$127.33<br>\$366.08<br>\$5.49<br>\$207.98<br>\$88.65<br>\$176.73<br>\$100.85<br>\$87.57<br>\$43.48<br>\$38.49<br>\$0.00<br>\$124.93<br>\$30.03<br>\$304.19<br>\$82.05             | 71,419<br>1,025,989<br>36,232<br>1,051,090<br>501,507<br>2,045,702<br>14,421<br>1,649,781<br>35,434<br>117,926<br>374<br>11,784<br>146<br>74,479<br>818<br>119,382   | 9.0<br>9.5<br>3.3<br>4.0<br>7.1<br>9.7<br>2.1<br>11.8<br>2.4<br>3.7<br>2.2<br>1.8<br>0.0<br>1.6<br>1.1<br>4.6        | \$656.37<br>\$51.65<br>\$38.92<br>\$90.90<br>\$0.77<br>\$21.55<br>\$42.30<br>\$14.98<br>\$41.26<br>\$23.67<br>\$19.41<br>\$21.89<br>\$0.00<br>\$77.18            |
| INPATIENT OUTPATIENT  DENTAL SERVICES  PHARMACY  PART D - COPAYS  PHYSICIAN RELATED PHYSICIAN CLINIC FAMILY PLANNING X-RAY AND LAB NURSE PRACTITIONER PODIATRY CRNA SERVICES RURAL HEALTH CLINICS CASE MANAGEMENT FED QUALIFIED HEALTH CARE PSYCHOLOGIST SERVICES  IN-HOME SERVICES HOME HEALTH SERVICES ADULT DAY HEALTH CARE PERSONAL CARE AIDS WAIVER PHYSICAL DISABLED WAIVER INDEPENDENT LIVING WAIVER INDEPENDENT LIVING WAIVER REHAB AND SPECIALTY SERVICES  AUDIOLOGY SERVICES  REHAB AND SPECIALTY SERVICES  AUDIOLOGY SERVICES                                      | \$46,877,283.42<br>\$52,988,307.62<br>\$1,410,077.74<br>\$95,541,936.97<br>\$386,925.01<br>\$44,075,775.17<br>\$609,991.55<br>\$24,709,719.68<br>\$1,461,833.11<br>\$2,791,757.31<br>\$7,261.05<br>\$257,908.13<br>\$302.99<br>\$5,748,432.02<br>\$227,794.95<br>\$7,912,329.85<br>\$553,444.53<br>\$66,129,732.47<br>\$381,559.01<br>\$1,264,411.12<br>\$5,103,617.36<br>\$57,525,377.54   | 7,901 108,334  11,074 *  260,988 *  70,488 *  211,921 * 6,881 139,818 14,495 31,881 167 6,700 3 46,014 759 26,011 6,745  55,374 * 742           | \$5,933.08<br>\$489.12<br>\$127.33<br>\$366.08<br>\$5.49<br>\$207.98<br>\$88.65<br>\$176.73<br>\$100.85<br>\$87.57<br>\$43.48<br>\$38.49<br>\$0.00<br>\$124.93<br>\$30.03<br>\$304.19<br>\$82.05             | 71,419<br>1,025,989<br>36,232<br>1,051,090<br>501,507<br>2,045,702<br>14,421<br>1,649,781<br>35,434<br>117,926<br>374<br>11,784<br>146<br>74,479<br>818<br>119,382   | 9.0<br>9.5<br>3.3<br>4.0<br>7.1<br>9.7<br>2.1<br>11.8<br>2.4<br>3.7<br>2.2<br>1.8<br>0.0<br>1.6<br>1.1<br>4.6        | \$656.37<br>\$51.65<br>\$38.92<br>\$90.90<br>\$0.77<br>\$21.55<br>\$42.30<br>\$14.98<br>\$41.26<br>\$23.67<br>\$19.41<br>\$21.89<br>\$0.00<br>\$77.18            |
| PHARMACY  PART D - COPAYS  PHYSICIAN RELATED PHYSICIAN CLINIC FAMILY PLANNING X-RAY AND LAB NURSE PRACTITIONER PODIATRY CRNA SERVICES RURAL HEALTH CLINICS CASE MANAGEMENT FED QUALIFIED HEALTH CARE PSYCHOLOGIST SERVICES  IN-HOME SERVICES ADULT DAY HEALTH CARE AGED AND DISABLED WAIVER PHYSICAL DISABLED WAIVER INDEPENDENT LIVING WAIVER REHAB AND SPECIALTY SERVICES AUDIOLOGY SERVICES AUDIOLOGY SERVICES   | \$1,410,077.74  \$95,541,936.97  \$386,925.01  \$44,075,775.17  \$609,991.55  \$24,709,719.68  \$1,461,833.11  \$2,791,757.31  \$7,261.05  \$257,908.13  \$302.99  \$5,748,432.02  \$22,794.95  \$7,912,329.85  \$553,444.53  \$66,129,732.47  \$381,559.01  \$1,264,411.12  \$5,103,617.36  \$57,525,377.54  | 11,074 *  260,988 *  70,488 *  211,921 * 6,881 139,818 14,495 31,881 167 6,700 3 46,014 759 26,011 6,745  55,374 * 742                          | \$127.33<br>\$366.08<br>\$5.49<br>\$207.98<br>\$88.65<br>\$176.73<br>\$100.85<br>\$87.57<br>\$43.48<br>\$38.49<br>\$0.00<br>\$124.93<br>\$30.03<br>\$304.19<br>\$82.05                                       | 36,232<br>1,051,090<br>501,507<br>2,045,702<br>14,421<br>1,649,781<br>35,434<br>117,926<br>374<br>11,784<br>146<br>74,479<br>818<br>119,382  | 3.3  4.0  7.1  9.7  2.1  11.8  2.4  3.7  2.2  1.8  0.0  1.6  1.1  4.6  | \$38.92<br>\$90.90<br>\$0.77<br>\$21.55<br>\$42.30<br>\$14.98<br>\$41.26<br>\$23.67<br>\$19.41<br>\$21.89<br>\$0.00<br>\$77.18                                   |
| PHARMACY  PART D - COPAYS  PHYSICIAN RELATED PHYSICIAN CLINIC FAMILY PLANNING X-RAY AND LAB NURSE PRACTITIONER PODIATRY CRNA SERVICES RURAL HEALTH CLINICS CASE MANAGEMENT FED QUALIFIED HEALTH CARE PSYCHOLOGIST SERVICES  IN-HOME SERVICES HOME HEALTH SERVICES ADULT DAY HEALTH CARE AGED AND DISABLED WAIVER PERSONAL CARE AIDS WAIVER PHYSICAL DISABLED WAIVER INDEPENDENT LIVING WAIVER REHAB AND SPECIALTY SERVICES  AUDIOLOGY SERVICES  REHAB AND SPECIALTY SERVICES  | \$95,541,936.97  \$386,925.01  \$44,075,775.17  \$609,991.55  \$24,709,719.68  \$1,461,833.11  \$2,791,757.31  \$7,261.05  \$257,908.13  \$302.99  \$5,748,432.02  \$22,794.95  \$7,912,329.85  \$553,444.53  \$66,129,732.47  \$381,559.01  \$1,264,411.12  \$5,103,617.36  \$57,525,377.54  | 260,988 *  70,488 *  211,921 * 6,881 139,818 14,495 31,881 167 6,700 3 46,014 759 26,011 6,745 55,374 * 742                                     | \$366.08<br>\$5.49<br>\$207.98<br>\$88.65<br>\$176.73<br>\$100.85<br>\$87.57<br>\$43.48<br>\$38.49<br>\$0.00<br>\$124.93<br>\$30.03<br>\$304.19<br>\$82.05   | 1,051,090<br>501,507<br>2,045,702<br>14,421<br>1,649,781<br>35,434<br>117,926<br>374<br>11,784<br>146<br>74,479<br>818<br>119,382  | 4.0<br>7.1<br>9.7<br>2.1<br>11.8<br>2.4<br>3.7<br>2.2<br>1.8<br>0.0<br>1.6<br>1.1<br>4.6                             | \$90.90<br>\$0.77<br>\$21.55<br>\$42.30<br>\$14.98<br>\$41.26<br>\$23.67<br>\$19.41<br>\$21.89<br>\$0.00<br>\$77.18  |
| PART D - COPAYS  PHYSICIAN RELATED PHYSICIAN CLINIC FAMILY PLANNING X-RAY AND LAB NURSE PRACTITIONER PODIATRY CRNA SERVICES RURAL HEALTH CLINICS CASE MANAGEMENT FED QUALIFIED HEALTH CARE PSYCHOLOGIST SERVICES IN-HOME SERVICES HOME HEALTH SERVICES ADULT DAY HEALTH CARE AGED AND DISABLED WAIVER PERSONAL CARE AIDS WAIVER PHYSICAL DISABLED WAIVER INDEPENDENT LIVING WAIVER REHAB AND SPECIALTY SERVICES AUDIOLOGY SERVICES  | \$386,925.01<br>\$44,075,775.17<br>\$609,991.55<br>\$24,709,719.68<br>\$1,461,833.11<br>\$2,791,757.31<br>\$7,261.05<br>\$257,908.13<br>\$302.99<br>\$5,748,432.02<br>\$22,794.95<br>\$7,912,329.85<br>\$553,444.53<br>\$66,129,732.47<br>\$381,559.01<br>\$1,264,411.12<br>\$5,103,617.36<br>\$57,525,377.54   | 70,488 *  211,921 * 6,881 139,818 14,495 31,881 167 6,700 3 46,014 759 26,011 6,745 55,374 * 742  | \$5.49<br>\$207.98<br>\$88.65<br>\$176.73<br>\$100.85<br>\$87.57<br>\$43.48<br>\$38.49<br>\$0.00<br>\$124.93<br>\$30.03<br>\$304.19<br>\$82.05   | 501,507<br>2,045,702<br>14,421<br>1,649,781<br>35,434<br>117,926<br>374<br>11,784<br>146<br>74,479<br>818<br>119,382   | 7.1<br>9.7<br>2.1<br>11.8<br>2.4<br>3.7<br>2.2<br>1.8<br>0.0<br>1.6<br>1.1<br>4.6                                    | \$0.77<br>\$21.55<br>\$42.30<br>\$14.98<br>\$41.26<br>\$23.67<br>\$19.41<br>\$21.89<br>\$0.00<br>\$77.18   |
| PHYSICIAN RELATED PHYSICIAN CLINIC FAMILY PLANNING X-RAY AND LAB NURSE PRACTITIONER PODIATRY CRNA SERVICES RURAL HEALTH CLINICS CASE MANAGEMENT FED QUALIFIED HEALTH CARE PSYCHOLOGIST SERVICES IN-HOME SERVICES HOME HEALTH SERVICES ADULT DAY HEALTH CARE AGED AND DISABLED WAIVER PERSONAL CARE AIDS WAIVER PHYSICAL DISABLED WAIVER INDEPENDENT LIVING WAIVER REHAB AND SPECIALTY SERVICES AUDIOLOGY SERVICES   | \$44.075,775.17 \$609,991.55 \$24,709,719.68 \$1,461,833.11 \$2,791,757.31 \$7,261.05 \$257,908.13 \$302.99 \$5,748,432.02 \$22,794.95 \$7,912,329.85 \$553,444.53 \$66,129,732.47 \$381,559.01 \$1,264,411.12 \$5,103,617.36 \$57,525,377.54   | 211,921 * 6,881 139,818 14,495 31,881 167 6,700 3 46,014 759 26,011 6,745 55,374 * 742  | \$207.98<br>\$88.65<br>\$176.73<br>\$100.85<br>\$87.57<br>\$43.48<br>\$38.49<br>\$0.00<br>\$124.93<br>\$30.03<br>\$304.19<br>\$82.05   | 2,045,702<br>14,421<br>1,649,781<br>35,434<br>117,926<br>374<br>11,784<br>146<br>74,479<br>818<br>119,382  | 9.7<br>2.1<br>11.8<br>2.4<br>3.7<br>2.2<br>1.8<br>0.0<br>1.6<br>1.1  | \$21.55<br>\$42.30<br>\$14.98<br>\$41.26<br>\$23.67<br>\$19.41<br>\$21.89<br>\$0.00<br>\$77.18   |
| PHYSICIAN RELATED PHYSICIAN CLINIC FAMILY PLANNING X-RAY AND LAB NURSE PRACTITIONER PODIATRY CRNA SERVICES RURAL HEALTH CLINICS CASE MANAGEMENT FED QUALIFIED HEALTH CARE PSYCHOLOGIST SERVICES IN-HOME SERVICES HOME HEALTH SERVICES ADULT DAY HEALTH CARE AGED AND DISABLED WAIVER PERSONAL CARE AIDS WAIVER PHYSICAL DISABLED WAIVER INDEPENDENT LIVING WAIVER REHAB AND SPECIALTY SERVICES AUDIOLOGY SERVICES   | \$44.075,775.17 \$609,991.55 \$24,709,719.68 \$1,461,833.11 \$2,791,757.31 \$7,261.05 \$257,908.13 \$302.99 \$5,748,432.02 \$22,794.95 \$7,912,329.85 \$553,444.53 \$66,129,732.47 \$381,559.01 \$1,264,411.12 \$5,103,617.36 \$57,525,377.54   | 211,921 * 6,881 139,818 14,495 31,881 167 6,700 3 46,014 759 26,011 6,745 55,374 * 742  | \$207.98<br>\$88.65<br>\$176.73<br>\$100.85<br>\$87.57<br>\$43.48<br>\$38.49<br>\$0.00<br>\$124.93<br>\$30.03<br>\$304.19<br>\$82.05   | 2,045,702<br>14,421<br>1,649,781<br>35,434<br>117,926<br>374<br>11,784<br>146<br>74,479<br>818<br>119,382  | 9.7<br>2.1<br>11.8<br>2.4<br>3.7<br>2.2<br>1.8<br>0.0<br>1.6<br>1.1  | \$21.55<br>\$42.30<br>\$14.98<br>\$41.26<br>\$23.67  |
| PHYSICIAN CLINIC FAMILY PLANNING X-RAY AND LAB NURSE PRACTITIONER PODIATRY CRNA SERVICES RURAL HEALTH CLINICS CASE MANAGEMENT FED QUALIFIED HEALTH CARE PSYCHOLOGIST SERVICES IN-HOME SERVICES HOME HEALTH SERVICES ADULT DAY HEALTH CARE AGED AND DISABLED WAIVER PERSONAL CARE AIDS WAIVER PHYSICAL DISABLED WAIVER INDEPENDENT LIVING WAIVER REHAB AND SPECIALTY SERVICES AUDIOLOGY SERVICES   | \$609,991.55<br>\$24,709,719.68<br>\$1,461,833.11<br>\$2,791,757.31<br>\$7,261.05<br>\$257,908.13<br>\$302.99<br>\$5,748,432.02<br>\$22,744.95<br>\$7,912,329.85<br>\$553,444.53<br>\$66,129,732.47<br>\$381,559.01<br>\$1,264,411.12<br>\$5,103,617.36<br>\$57,525,377.54  | 6,881<br>139,818<br>14,495<br>31,881<br>167<br>6,700<br>3<br>46,014<br>759<br>26,011<br>6,745<br>55,374 *                                       | \$88.65<br>\$176.73<br>\$100.85<br>\$87.57<br>\$43.48<br>\$38.49<br>\$0.00<br>\$124.93<br>\$30.03<br>\$304.19<br>\$82.05   | 14,421<br>1,649,781<br>35,434<br>117,926<br>374<br>11,784<br>146<br>74,479<br>818<br>119,382   | 2.1<br>11.8<br>2.4<br>3.7<br>2.2<br>1.8<br>0.0<br>1.6<br>1.1   | \$42.30<br>\$14.98<br>\$41.26<br>\$23.67<br>\$19.41<br>\$21.89<br>\$0.00<br>\$77.18  |
| CLINIC FAMILY PLANNING X-RAY AND LAB NURSE PRACTITIONER PODIATRY CRNA SERVICES RURAL HEALTH CLINICS CASE MANAGEMENT FED QUALIFIED HEALTH CARE PSYCHOLOGIST SERVICES  IN-HOME SERVICES HOME HEALTH SERVICES ADULT DAY HEALTH CARE AGED AND DISABLED WAIVER PERSONAL CARE AIDS WAIVER PHYSICAL DISABLED WAIVER INDEPENDENT LIVING WAIVER  REHAB AND SPECIALTY SERVICES AUDIOLOGY SERVICES   | \$24,709,719.68<br>\$1,461,833.11<br>\$2,791,757.31<br>\$7,261.05<br>\$257,908.13<br>\$302.99<br>\$5,748,432.02<br>\$22,794.95<br>\$7,912,329.85<br>\$553,444.53<br>\$66,129,732.47<br>\$381,559.01<br>\$1,264,411.12<br>\$5,103,617.36<br>\$57,525,377.54  | 139,818<br>14,495<br>31,881<br>167<br>6,700<br>3<br>46,014<br>759<br>26,011<br>6,745<br>55,374 *  | \$176.73<br>\$100.85<br>\$87.57<br>\$43.48<br>\$38.49<br>\$0.00<br>\$124.93<br>\$30.03<br>\$304.19<br>\$82.05  | 1,649,781<br>35,434<br>117,926<br>374<br>11,784<br>146<br>74,479<br>818<br>119,382   | 11.8<br>2.4<br>3.7<br>2.2<br>1.8<br>0.0<br>1.6<br>1.1  | \$14.98<br>\$41.26<br>\$23.67<br>\$19.41<br>\$21.89<br>\$0.00<br>\$77.18   |
| FAMILY PLANNING X-RAY AND LAB NURSE PRACTITIONER PODIATRY CRNA SERVICES RURAL HEALTH CLINICS CASE MANAGEMENT FED QUALIFIED HEALTH CARE PSYCHOLOGIST SERVICES  IN-HOME SERVICES HOME HEALTH SERVICES ADULT DAY HEALTH CARE AGED AND DISABLED WAIVER PERSONAL CARE AIDS WAIVER PHYSICAL DISABLED WAIVER INDEPENDENT LIVING WAIVER  REHAB AND SPECIALTY SERVICES AUDIOLOGY SERVICES  | \$1,461,833.11<br>\$2,791,757.31<br>\$7,261.05<br>\$257,908.13<br>\$302.99<br>\$5,748,432.02<br>\$22,794.95<br>\$7,912,329.85<br>\$553,444.53<br>\$66,129,732.47<br>\$381,559.01<br>\$1,264,411.12<br>\$5,103,617.36<br>\$57,525,377.54   | 14,495<br>31,881<br>167<br>6,700<br>3<br>46,014<br>759<br>26,011<br>6,745<br>55,374 *   | \$100.85<br>\$87.57<br>\$43.48<br>\$38.49<br>\$0.00<br>\$124.93<br>\$30.03<br>\$304.19<br>\$82.05  | 35,434<br>117,926<br>374<br>11,784<br>146<br>74,479<br>818<br>119,382  | 2.4<br>3.7<br>2.2<br>1.8<br>0.0<br>1.6<br>1.1<br>4.6   | \$41.26<br>\$23.67<br>\$19.41<br>\$21.89<br>\$0.00<br>\$77.18  |
| X-RAY AND LAB  NURSE PRACTITIONER  PODIATRY CRNA SERVICES RURAL HEALTH CLINICS CASE MANAGEMENT FED QUALIFIED HEALTH CARE PSYCHOLOGIST SERVICES  IN-HOME SERVICES HOME HEALTH SERVICES ADULT DAY HEALTH CARE AGED AND DISABLED WAIVER PERSONAL CARE AIDS WAIVER PHYSICAL DISABLED WAIVER INDEPENDENT LIVING WAIVER  REHAB AND SPECIALTY SERVICES AUDIOLOGY SERVICES  | \$2,791,757.31<br>\$7,261.05<br>\$257,908.13<br>\$302.99<br>\$5,748,432.02<br>\$22,794.95<br>\$7,912,329.85<br>\$553,444.53<br>\$66,129,732.47<br>\$381,559.01<br>\$1,264,411.12<br>\$5,103,617.36<br>\$57,525,377.54   | 31,881<br>167<br>6,700<br>3<br>46,014<br>759<br>26,011<br>6,745<br>55,374 *<br>742  | \$87.57<br>\$43.48<br>\$38.49<br>\$0.00<br>\$124.93<br>\$30.03<br>\$304.19<br>\$82.05  | 117,926<br>374<br>11,784<br>146<br>74,479<br>818<br>119,382  | 3.7<br>2.2<br>1.8<br>0.0<br>1.6<br>1.1<br>4.6  | \$23.67<br>\$19.41<br>\$21.89<br>\$0.00<br>\$77.18<br>\$27.87  |
| NURSE PRACTITIONER PODIATRY CRNA SERVICES RURAL HEALTH CLINICS CASE MANAGEMENT FED QUALIFIED HEALTH CARE PSYCHOLOGIST SERVICES  IN-HOME SERVICES HOME HEALTH SERVICES ADULT DAY HEALTH CARE AGED AND DISABLED WAIVER PERSONAL CARE AIDS WAIVER PHYSICAL DISABLED WAIVER INDEPENDENT LIVING WAIVER  REHAB AND SPECIALTY SERVICES AUDIOLOGY SERVICES  | \$7,261.05<br>\$257,908.13<br>\$302.99<br>\$5,748,432.02<br>\$22,794.95<br>\$7,912,329.85<br>\$553,444.53<br>\$66,129,732.47<br>\$381,559.01<br>\$1,264,411.12<br>\$5,103,617.36<br>\$57,525,377.54   | 167<br>6,700<br>3<br>46,014<br>759<br>26,011<br>6,745<br>55,374 *   | \$43.48<br>\$38.49<br>\$0.00<br>\$124.93<br>\$30.03<br>\$304.19<br>\$82.05   | 374<br>11,784<br>146<br>74,479<br>818<br>119,382   | 2.2<br>1.8<br>0.0<br>1.6<br>1.1<br>4.6   | \$19.41<br>\$21.89<br>\$0.00<br>\$77.18<br>\$27.87   |
| PODIATRY CRNA SERVICES RURAL HEALTH CLINICS CASE MANAGEMENT FED QUALIFIED HEALTH CARE PSYCHOLOGIST SERVICES  IN-HOME SERVICES HOME HEALTH SERVICES ADULT DAY HEALTH CARE AGED AND DISABLED WAIVER PERSONAL CARE AIDS WAIVER PHYSICAL DISABLED WAIVER INDEPENDENT LIVING WAIVER  REHAB AND SPECIALTY SERVICES AUDIOLOGY SERVICES   | \$257,908.13<br>\$302.99<br>\$5,748,432.02<br>\$22,794.95<br>\$7,912.329.85<br>\$53,444.53<br>\$66,129,732.47<br>\$381,559.01<br>\$1,264,411.12<br>\$5,103,617.36<br>\$57,525,377.54  | 6,700<br>3<br>46,014<br>759<br>26,011<br>6,745<br>55,374 *  | \$38.49<br>\$0.00<br>\$124.93<br>\$30.03<br>\$304.19<br>\$82.05  | 11,784<br>146<br>74,479<br>818<br>119,382  | 1.8<br>0.0<br>1.6<br>1.1<br>4.6  | \$21.89<br>\$0.00<br>\$77.18<br>\$27.87  |
| CRNA SERVICES RURAL HEALTH CLINICS CASE MANAGEMENT FED QUALIFIED HEALTH CARE PSYCHOLOGIST SERVICES  IN-HOME SERVICES HOME HEALTH SERVICES ADULT DAY HEALTH CARE AGED AND DISABLED WAIVER PERSONAL CARE AIDS WAIVER PHYSICAL DISABLED WAIVER INDEPENDENT LIVING WAIVER  REHAB AND SPECIALTY SERVICES AUDIOLOGY SERVICES  | \$302.99<br>\$5,748.432.02<br>\$22,794.95<br>\$7,912,329.85<br>\$553,444.53<br>\$66,129.732.47<br>\$381,559.01<br>\$1,264,411.12<br>\$5,103,617.36<br>\$57,525,377.54   | 3<br>46,014<br>759<br>26,011<br>6,745<br>55,374 *   | \$0.00<br>\$124.93<br>\$30.03<br>\$304.19<br>\$82.05   | 146<br>74,479<br>818<br>119,382  | 0.0<br>1.6<br>1.1<br>4.6   | \$0.00<br>\$77.18<br>\$27.87   |
| RURAL HEALTH CLINICS CASE MANAGEMENT FED QUALIFIED HEALTH CARE PSYCHOLOGIST SERVICES  IN-HOME SERVICES HOME HEALTH SERVICES ADULT DAY HEALTH CARE AGED AND DISABLED WAIVER PERSONAL CARE AIDS WAIVER PHYSICAL DISABLED WAIVER INDEPENDENT LIVING WAIVER  REHAB AND SPECIALTY SERVICES AUDIOLOGY SERVICES  | \$5,748,432.02<br>\$22,794.95<br>\$7,912,329.85<br>\$553,444.53<br>\$66,129,732.47<br>\$381,559.01<br>\$1,264,411.12<br>\$5,103,617.36<br>\$57,525,377.54   | 46,014<br>759<br>26,011<br>6,745<br>55,374 *  | \$124.93<br>\$30.03<br>\$304.19<br>\$82.05   | 74,479<br>818<br>119,382   | 1.6<br>1.1<br>4.6  | \$77.18<br>\$27.87   |
| CASE MANAGEMENT FED QUALIFIED HEALTH CARE PSYCHOLOGIST SERVICES  IN-HOME SERVICES HOME HEALTH SERVICES ADULT DAY HEALTH CARE AGED AND DISABLED WAIVER PERSONAL CARE AIDS WAIVER PHYSICAL DISABLED WAIVER INDEPENDENT LIVING WAIVER  REHAB AND SPECIALTY SERVICES AUDIOLOGY SERVICES   | \$22,794.95<br>\$7,912,329.85<br>\$553,444.53<br>\$66,129,732.47<br>\$381,559.01<br>\$1,264,411.12<br>\$5,103,617.36<br>\$57,525,377.54   | 759<br>26,011<br>6,745<br>55,374 *  | \$30.03<br>\$304.19<br>\$82.05   | 818<br>119,382   | 1.1<br>4.6   | \$27.87  |
| FED QUALIFIED HEALTH CARE PSYCHOLOGIST SERVICES  IN-HOME SERVICES  HOME HEALTH SERVICES  ADULT DAY HEALTH CARE  AGED AND DISABLED WAIVER PERSONAL CARE AIDS WAIVER PHYSICAL DISABLED WAIVER INDEPENDENT LIVING WAIVER  REHAB AND SPECIALTY SERVICES  AUDIOLOGY SERVICES   | \$7,912,329.85<br>\$553,444.53<br>\$66,129,732.47<br>\$381,559.01<br>\$1,264,411.12<br>\$5,103,617.36<br>\$57,525,377.54  | 26,011<br>6,745<br>55,374 *<br>742  | \$304.19<br>\$82.05  | 119,382  | 4.6  |  |
| IN-HOME SERVICES  HOME HEALTH SERVICES  ADULT DAY HEALTH CARE  AGED AND DISABLED WAIVER  PERSONAL CARE  AIDS WAIVER  PHYSICAL DISABLED WAIVER  INDEPENDENT LIVING WAIVER  REHAB AND SPECIALTY SERVICES  AUDIOLOGY SERVICES  | \$553,444.53<br>\$66,129,732.47<br>\$381,559.01<br>\$1,264,411.12<br>\$5,103,617.36<br>\$57,525,377.54  | 6,745<br>55,374 *<br>742  | \$82.05  |  |  | ახი.∠8   |
| HOME HEALTH SERVICES ADULT DAY HEALTH CARE AGED AND DISABLED WAIVER PERSONAL CARE AIDS WAIVER PHYSICAL DISABLED WAIVER INDEPENDENT LIVING WAIVER  REHAB AND SPECIALTY SERVICES AUDIOLOGY SERVICES   | \$381,559.01<br>\$1,264,411.12<br>\$5,103,617.36<br>\$57,525,377.54   | 742   |  |  | 3.1  | \$26.16  |
| HOME HEALTH SERVICES ADULT DAY HEALTH CARE AGED AND DISABLED WAIVER PERSONAL CARE AIDS WAIVER PHYSICAL DISABLED WAIVER INDEPENDENT LIVING WAIVER  REHAB AND SPECIALTY SERVICES AUDIOLOGY SERVICES   | \$381,559.01<br>\$1,264,411.12<br>\$5,103,617.36<br>\$57,525,377.54   | 742   | \$1,194.24   | 15,355,042   | 277.3  | \$4.31   |
| ADULT DAY HEALTH CARE AGED AND DISABLED WAIVER PERSONAL CARE AIDS WAIVER PHYSICAL DISABLED WAIVER INDEPENDENT LIVING WAIVER  REHAB AND SPECIALTY SERVICES AUDIOLOGY SERVICES  | \$1,264,411.12<br>\$5,103,617.36<br>\$57,525,377.54   |   | \$514.23   | 35,040   | 47.2   | \$10.89  |
| AGED AND DISABLED WAIVER PERSONAL CARE AIDS WAIVER PHYSICAL DISABLED WAIVER INDEPENDENT LIVING WAIVER  REHAB AND SPECIALTY SERVICES AUDIOLOGY SERVICES  | \$5,103,617.36<br>\$57,525,377.54   | 1,108   | \$1.141.17   | 552,970  | 499.1  | \$2.29   |
| PERSONAL CARE AIDS WAIVER PHYSICAL DISABLED WAIVER INDEPENDENT LIVING WAIVER  REHAB AND SPECIALTY SERVICES AUDIOLOGY SERVICES   | \$57,525,377.54   | 10,309  | \$495.06   | 1,220,464  | 118.4  | \$4.18   |
| AIDS WAIVER PHYSICAL DISABLED WAIVER INDEPENDENT LIVING WAIVER  REHAB AND SPECIALTY SERVICES AUDIOLOGY SERVICES   |   | 51,590  | \$1,115.05   | 13,305,437   | 257.9  | \$4.32   |
| INDEPENDENT LIVING WAIVER  REHAB AND SPECIALTY SERVICES  AUDIOLOGY SERVICES   | \$181,743.67  | 41  | \$4,432.77   | 7,584  | 185.0  | \$23.96  |
| REHAB AND SPECIALTY SERVICES AUDIOLOGY SERVICES   | \$1,545,931.85  | 146   | \$10,588.57  | 198,455  | 1,359.3  | \$7.79   |
| AUDIOLOGY SERVICES  | \$127,091.92  | 135   | \$941.42   | 35,092   | 259.9  | \$3.62   |
| AUDIOLOGY SERVICES  | \$21,967,746.00   | 971,317 *   | \$22.62  | 3,492,666  | 3.6  | \$6.29   |
|   | \$27,287.13   | 368   | \$74.15  | 1,365  | 3.7  | \$19.99  |
| OF TOMETHIS SERVICES  | \$712.161.79  | 11.385  | \$62.55  | 32.771   | 2.9  | \$21.73  |
| DURABLE MEDICAL EQUIPMENT   | \$5,146,352.10  | 27,804  | \$185.09   | 1,546,198  | 55.6   | \$3.33   |
| AMBULANCE SERVICES  | \$4,929,635.21  | 10,819  | \$455.65   | 235,850  | 21.8   | \$20.90  |
| REHABILITATION CENTER   | \$33,223.72   | 184   | \$180.56   | 4,843  | 26.3   | \$6.86   |
| HOSPICE   | \$7,834,062.88  | 3,275   | \$2,392.08   | 62,866   | 19.2   | \$124.62   |
| NON-EMERGENCY TRANS   | \$3,280,977.35  | 966,010   | \$3.40   | 1,608,422  | 1.7  | \$2.04   |
| NON-PARTICIPATING PROV  | \$3,131.58  | 105   | \$29.82  | 286  | 2.7  | \$10.95  |
| COMPREHENSIVE DAY REHAB   | \$0.00  | 0   | \$0.00   | 0  | 0.0  | \$0.00   |
| DISEASE MANAGEMENT  | \$914.24  | 34  | \$26.89  | 65   | 1.9  | \$14.07  |
| BUY-IN PREMIUMS   | \$17,932,988.90   | 140,869 **  | \$127.30   |  |  |  |
| PART-A<br>PART-B  | \$548,309.60<br>\$17,384,679.30   | 1,253<br>139,616  | \$437.60<br>\$124.52   |  |  |  |
| TAICI-D   | \$17,304,679.30   | 139,010   | \$124.52   |  |  |  |
| MENTAL HEALTH SERVICES  | \$92,672,846.70   | 45,512 *  | \$2,036.23   | 4,478,034  | 98.4   | \$20.69  |
| PRIVATE HOME ICF/ID   | \$531,747.25  | 79  | \$6,730.98   | 2,403  | 30.4   | \$221.28   |
| ID/DD WAIVER  | \$60,334,125.45   | 9,927   | \$6,077.78   | 2,011,497  | 202.6  | \$29.99  |
| PSYCH REHAB-PRIVATE   | \$20,074,652.38   | 24,481  | \$820.01   | 830,157  | 33.9   | \$24.18  |
| CSTAR - PRIVATE TARGETED CASE MANAGEMENT  | \$2,138,357.99  | 3,513   | \$608.70   | 176,452  | 50.2   | \$12.12  |
| COMMUNITY SUPPORT WAIVER  | \$5,904,625.91<br>\$3,689,337.72  | 15,706<br>1,879   | \$375.95<br>\$1,963.46   | 677,997<br>779,528   | 43.2<br>414.9  | \$8.71<br>\$4.73   |
|   |   |   |  |  |  |  |
| STATE INSTITUTIONS  | \$13,916,102.10   | 6,324 *   | \$2,200.52   | 192,934  | 30.5   | \$72.13  |
| ICF/INTELLECTUAL DISABILITIES   | \$6,768,713.11  | 334   | \$20,265.61  | 9,895  | 29.6   | \$684.05   |
| MENTAL HOSPITAL   | \$0.00  | 0   | \$0.00   | 0  | 0.0  | \$0.00   |
| PSYCH CARE UNDER AGE 22 PSYCH REHAB-PUBLIC  | \$362,919.13  | 27  | \$13,441.45  | 632  | 23.4<br>0.0  | \$574.24   |
| CSTAR - PUBLIC  | \$0.00<br>\$0.00  | 0   | \$0.00<br>\$0.00   | 0  | 0.0  | \$0.00<br>\$0.00   |
| TARGETED CASE MANAGEMENT  | \$1.180.897.92  | 4,409   | \$267.84   | 136,678  | 31.0   | \$8.64   |
| FSD CASE MANAGEMENT   | \$5,603,571.94  | 1,612   | \$3,476.16   | 45,729   | 28.4   | \$122.54   |
| EPSDT SERVICES  | ¢12 505 027 72  | E2 046 *  | ¢257.00  | 1 640 770  | 24.0   | <b>CO 04</b>   |
| EPSDT SCREENINGS  | \$13,585,837.73<br>\$765,097.66   | 52,846 *  | \$257.08<br>\$90.29  | 1,648,772<br>8,804   | 31.2   | \$8.24<br>\$86.90  |
| EPSDT SCREENINGS EPSDT REFERRAL SERVICES  | \$12,710,740.07   | 8,474<br>49,334   | \$90.29<br>\$257.65  | 1,638,968  | 1.0<br>33.2  | \$86.90<br>\$7.76  |
| EPSDT TARGETED CASE MGMT  | \$12,710,740.07   | 49,334<br>999   | \$257.05   | 1,036,966  | 1.0  | \$110.00   |
|   |   |   |  | 1,000  | 1.0  | ψ110.00  |
| MANAGED CARE PREMIUMS   | \$112,564,696.95  | 539,169 *   | \$208.77   |  |  |  |
| TOTAL   | \$677,730,010.96  | 1,027,878 *   | \$659.35   |  |  |  |

<sup>\*</sup> Unduplicated total. \*\* Recipients are not added to the total.

Note: 1) Total expenditures do not include \$680.54. 2) The number of eligibles enrolled on the last day of the month is a point in time count of eligibles active on that date. 3) Women's Health Services was removed from grand total in July 2009. 4) Beginning August 2012, coding changes were made to allow for more timely reporting of MO HealthNet eligibles. August numbers reflect the coding change while July numbers reflect the prior method of waiting two months for data. 5) Capitation information provides the number of unduplicated individuals for which a claim was paid/adjusted during the month. 6) Managed Care enrollment includes both current and prior period enrollment paid in this month. Enrollment may appear higher than previous reports due to prior period adjustments in the Managed Care rates.

ELIGIBILITY CATEGORY: OLD AGE ASSISTANCE NUMBER OF ELIGIBLES ENROLLED ON 08/31/16: 64,593

|   |                                  |                 | COST PER               | UNITS OF         | UNITS PER    | COST PER            |
|---|----------------------------------|-----------------|------------------------|------------------|--------------|---------------------|
|   | EXPENDITURES                     | RECIPIENTS      | RECIPIENT              | SERVICE          | RECIPIENT    | SERVICE             |
| NURSING FACILITIES                              | \$68,364,975.52                  | 17,813 *        | \$3,837.93             | 112,897          | 6.3          | \$605.55            |
| HOCDITALC                                       | ₾E 400 004 74                    | 40.440.*        | COOC 47                | 440.400          | 44.0         | Фог о <b>7</b>      |
| INPATIENT                                       | \$5,196,921.71<br>\$1,739,066,06 | 13,118 *<br>259 | \$396.17<br>\$6.714.54 | 148,198<br>3,050 | 11.3<br>11.8 | \$35.07<br>\$570.19 |
| OUTPATIENT                                      | \$3,457,855.65                   | 13,028          | \$265.42               | 145,148          | 11.1         | \$23.82             |
|   |                                  |                 |                        |                  |              |                     |
| DENTAL SERVICES                                 | \$71,693.90                      | 1,671 *         | \$42.90                | 1,332            | 0.8          | \$53.82             |
| PHARMACY  | \$2,836,306.95                   | 16,990 *        | \$166.94               | 96,336           | 5.7          | \$29.44             |
| PART D - COPAYS                                 | \$130,821.66                     | 25,247 *        | \$5.18                 | 176,068          | 7.0          | \$0.74              |
| TARKE B COLLEGE                                 |                                  | 20,241          | ψ5.10                  | 170,000          | 7.0          | ψ0.7 4              |
| PHYSICIAN RELATED                               | \$3,820,045.76                   | 34,761 *        | \$109.89               | 314,686          | 9.1          | \$12.14             |
| PHYSICIAN                                       | \$87,201.02                      | 1,806           | \$48.28                | 3,709            | 2.1          | \$23.51             |
| CLINIC  | \$2,793,510.77                   | 26,406          | \$105.79               | 266,386          | 10.1         | \$10.49             |
| FAMILY PLANNING                                 | \$272.32                         | 4 690           | \$136.16               | 30.931           | 1.5          | \$90.77             |
| X-RAY AND LAB NURSE PRACTITIONER                | \$182,407.19<br>\$2,815.38       | 4,680<br>64     | \$38.98<br>\$43.99     | 20,831<br>186    | 4.5<br>2.9   | \$8.76<br>\$15.14   |
| PODIATRY  | \$51,574.70                      | 2,886           | \$17.87                | 4.821            | 1.7          | \$10.70             |
| CRNA SERVICES                                   | \$0.00                           | 2,000           | \$0.00                 | 0                | 0.0          | \$0.00              |
| RURAL HEALTH CLINICS                            | \$398,507.09                     | 7.774           | \$51.26                | 11,539           | 1.5          | \$34.54             |
| CASE MANAGEMENT                                 | \$0.00                           | 0               | \$0.00                 | 0                | 0.0          | \$0.00              |
| FED QUALIFIED HEALTH CARE                       | \$262,567.21                     | 1,173           | \$223.84               | 4,174            | 3.6          | \$62.91             |
| PSYCHOLOGIST SERVICES                           | \$41,190.08                      | 1,229           | \$33.52                | 3,037            | 2.5          | \$13.56             |
| IN-HOME SERVICES                                | \$24,413,886.75                  | 20,247 *        | \$1,205.80             | 5,546,490        | 273.9        | \$4.40              |
| HOME HEALTH SERVICES                            | \$29.159.50                      | 58              | \$502.75               | 2,193            | 37.8         | \$13.30             |
| ADULT DAY HEALTH CARE                           | \$0.00                           | 0               | \$0.00                 | 0                | 0.0          | \$0.00              |
| AGED AND DISABLED WAIVER                        | \$4,830,200.92                   | 9,603           | \$502.99               | 1,146,855        | 119.4        | \$4.21              |
| PERSONAL CARE                                   | \$19,545,399.94                  | 18,891          | \$1,034.64             | 4,396,271        | 232.7        | \$4.45              |
| AIDS WAIVER                                     | \$5,986.85                       | 2               | \$2,993.43             | 64               | 32.0         | \$93.54             |
| PHYSICAL DISABLED WAIVER                        | \$0.00                           | 0               | \$0.00                 | 0                | 0.0          | \$0.00              |
| INDEPENDENT LIVING WAIVER                       | \$3,139.54                       | 2               | \$1,569.77             | 1,107            | 553.5        | \$2.84              |
| DELLAD AND ODEOLAL TV OFFICEO                   | <b>#0.545.040.00</b>             | 00.070 *        | <b>#</b> 400.40        | 040.004          | 40.0         | <b>040.55</b>       |
| REHAB AND SPECIALTY SERVICES AUDIOLOGY SERVICES | \$8,545,240.09                   | 66,676 *<br>78  | \$128.16<br>\$63.29    | 810,291<br>143   | 12.2         | \$10.55<br>\$34.52  |
| OPTOMETRIC SERVICES                             | \$4,936.37<br>\$95,792.68        | 2,217           | \$43.21                | 4.721            | 1.8<br>2.1   | \$34.52<br>\$20.29  |
| DURABLE MEDICAL EQUIPMENT                       | \$848,179.51                     | 8,078           | \$105.00               | 560,843          | 69.4         | \$1.51              |
| AMBULANCE SERVICES                              | \$505,379.01                     | 2.704           | \$186.90               | 50,387           | 18.6         | \$10.03             |
| REHABILITATION CENTER                           | \$18,450.60                      | 89              | \$207.31               | 3,399            | 38.2         | \$5.43              |
| HOSPICE   | \$6,189,910.88                   | 2,760           | \$2,242.72             | 51,172           | 18.5         | \$120.96            |
| NON-EMERGENCY TRANS                             | \$881,417.57                     | 65,104          | \$13.54                | 139,525          | 2.1          | \$6.32              |
| NON-PARTICIPATING PROV                          | \$1,126.15                       | 42              | \$26.81                | 97               | 2.3          | \$11.61             |
| COMPREHENSIVE DAY REHAB                         | \$0.00                           | 0               | \$0.00                 | 0                | 0.0          | \$0.00              |
| DISEASE MANAGEMENT                              | \$47.32                          | 2               | \$23.66                | 4                | 2.0          | \$11.83             |
| BUY-IN PREMIUMS                                 | \$3,649,574.00                   | 28,454 **       | \$128.26               |                  |              |                     |
| PART-A  | \$202,715.60                     | 500             | \$405.43               |                  |              |                     |
| PART-B  | \$3,446,858.40                   | 27,954          | \$123.30               |                  |              |                     |
| MENTAL HEALTH SERVICES                          | \$6,273,025.82                   | 1,921 *         | \$3,265.50             | 199,113          | 103.7        | \$31.50             |
| PRIVATE HOME ICF/ID                             | \$46,076.42                      | 7               | \$6,582.35             |                  | 31.0         | \$212.33            |
| ID/DD WAIVER                                    | \$5,079,897.19                   | 736             | \$6,902.03             |                  | 156.0        | \$44.25             |
| PSYCH REHAB-PRIVATE                             | \$826,278.34                     | 1,002           | \$824.63               | 45,144           | 45.1         | \$18.30             |
| CSTAR - PRIVATE                                 | \$18,314.30                      | 47              | \$389.67               | 1,653            | 35.2         | \$11.08             |
| TARGETED CASE MANAGEMENT                        | \$273,837.61                     | 711             | \$385.14               |                  | 44.4         | \$8.68              |
| COMMUNITY SUPPORT WAIVER                        | \$28,621.96                      | 20              | \$1,431.10             | 5,762            | 288.1        | \$4.97              |
| STATE INSTITUTIONS                              | \$1,361,370.05                   | 234 *           | \$5,817.82             | 7,032            | 30.0         | \$193.60            |
| ICF/INTELLECTUAL DISABILITIES                   | \$1,317,409.73                   | 66              | \$19,960.75            |                  | 29.5         | \$677.68            |
| MENTAL HOSPITAL                                 | \$0.00                           | 0               | \$0.00                 |                  | 0.0          | \$0.00              |
| PSYCH CARE UNDER AGE 22                         | \$0.00                           | 0               | \$0.00                 | 0                | 0.0          | \$0.00              |
| PSYCH REHAB-PUBLIC                              | \$0.00                           | 0               | \$0.00                 |                  | 0.0          | \$0.00              |
| CSTAR - PUBLIC                                  | \$0.00                           | 0               | \$0.00                 |                  | 0.0          | \$0.00              |
| TARGETED CASE MANAGEMENT FSD CASE MANAGEMENT    | \$43,960.32<br>\$0.00            | 168<br>0        | \$261.67<br>\$0.00     | 5,088<br>0       | 30.3<br>0.0  | \$8.64<br>\$0.00    |
| 1 00 0/02 W.W.OLWEIVI                           | ψ0.00                            |                 | ψ0.00                  | 0                | 0.0          | Ψ0.00               |
| EPSDT SERVICES                                  | \$7,359.24                       | 70 *            | \$105.13               | 3,006            | 42.9         | \$2.45              |
| EPSDT SCREENINGS                                | \$0.00                           | 0               | \$0.00                 |                  | 0.0          | \$0.00              |
| EPSDT REFERRAL SERVICES                         | \$7,359.24                       | 70              | \$105.13               |                  | 42.9         | \$2.45              |
| EPSDT TARGETED CASE MGMT                        | \$0.00                           | 0               | \$0.00                 | 0                | 0.0          | \$0.00              |
| MANAGED CARE PREMIUMS                           | \$0.00                           | 0 *             | \$0.00                 |                  |              |                     |
|   |                                  |                 | ·                      |                  |              |                     |
| TOTAL   | \$124,671,221.45                 | 74,091 *        | \$1,682.68             |                  |              |                     |

<sup>\*</sup> Unduplicated total.

<sup>\*\*</sup> Recipients are not added to the total.

ELIGIBILITY CATEGORY: MO HEALTHNET FOR FAMILIES - ADULTS & CHILDREN NUMBER OF ELIGIBLES ENROLLED ON 08/31/16: 277,803

|  |                                |                  | COST PER               | UNITS OF         | UNITS PER     | COST PER           |
|--|--------------------------------|------------------|------------------------|------------------|---------------|--------------------|
|  | EXPENDITURES                   | RECIPIENTS       | RECIPIENT              | SERVICE          | RECIPIENT     | SERVICE            |
| NURSING FACILITIES                       | \$64,840.57                    | 18 *             | \$3,602.25             | 42               | 2.3           | \$1,543.82         |
| HOSPITALS                                | \$10,271,516.77                | 17,197 *         | \$597.29               | 114,695          | 6.7           | \$89.56            |
| INPATIENT                                | \$3,237,097.12                 | 675              | \$4,795.70             | 4,614            | 6.8           | \$701.58           |
| OUTPATIENT                               | \$7,034,419.65                 | 16,972           | \$414.47               | 110,081          | 6.5           | \$63.90            |
| DENTAL SERVICES                          | \$248,735.31                   | 1,548 *          | \$160.68               | 7,070            | 4.6           | \$35.18            |
| PHARMACY                                 | \$17.122.268.03                | 64.442.*         | ¢267.06                | 181.785          | 2.0           | ¢04.40             |
| PHARMACT                                 | \$17,122,268.03                | 64,113 *         | \$267.06               | 181,785          | 2.8           | \$94.19            |
| PART D - COPAYS                          | \$874.25                       | 197 *            | \$4.44                 | 1,230            | 6.2           | \$0.71             |
| PHYSICIAN RELATED                        | \$5,552,151.97                 | 28,300 *         | \$196.19               | 186,267          | 6.6           | \$29.81            |
| PHYSICIAN                                | \$54,925.28                    | 532              | \$103.24               | 912              | 1.7           | \$60.23            |
| CLINIC                                   | \$1,935,643.98                 | 12,781           | \$151.45               | 125,783          | 9.8           | \$15.39            |
| FAMILY PLANNING                          | \$513,529.97                   | 5,734            | \$89.56                | 11,382           | 2.0           | \$45.12            |
| X-RAY AND LAB NURSE PRACTITIONER         | \$415,450.04<br>\$61.81        | 3,777            | \$109.99<br>\$30.91    | 12,336<br>3      | 3.3<br>1.5    | \$33.68<br>\$20.60 |
| PODIATRY                                 | \$18,128.31                    | 176              | \$103.00               | 315              | 1.8           | \$57.55            |
| CRNA SERVICES                            | \$0.00                         | 0                | \$0.00                 | 0                | 0.0           | \$0.00             |
| RURAL HEALTH CLINICS                     | \$1,144,183.00                 | 7,231            | \$158.23               | 11,896           | 1.6           | \$96.18            |
| CASE MANAGEMENT                          | \$1,066.56                     | 48               | \$22.22                | 55               | 1.1           | \$19.39            |
| FED QUALIFIED HEALTH CARE                | \$1,402,869.57                 | 4,880            | \$287.47<br>\$137.54   | 21,356           | 4.4           | \$65.69<br>\$20.74 |
| PSYCHOLOGIST SERVICES                    | \$66,293.45                    | 482              | \$137.54               | 2,229            | 4.6           | \$29.74            |
| IN-HOME SERVICES                         | \$250,399.49                   | 273 *            | \$917.21               | 55,781           | 204.3         | \$4.49             |
| HOME HEALTH SERVICES                     | \$14,181.78                    | 28               | \$506.49               | 516              | 18.4          | \$27.48            |
| ADULT DAY HEALTH CARE                    | \$288.92                       | 1                | \$288.92               | 124              | 124.0         | \$2.33             |
| AGED AND DISABLED WAIVER PERSONAL CARE   | \$0.00<br>\$235.928.79         | 0<br>237         | \$0.00<br>\$995.48     | 55.141           | 0.0<br>232.7  | \$0.00<br>\$4.28   |
| AIDS WAIVER                              | \$0.00                         | 0                | \$0.00                 | 0                | 0.0           | \$0.00             |
| PHYSICAL DISABLED WAIVER                 | \$0.00                         | 0                | \$0.00                 | 0                | 0.0           | \$0.00             |
| INDEPENDENT LIVING WAIVER                | \$0.00                         | 0                | \$0.00                 | 0                | 0.0           | \$0.00             |
| REHAB AND SPECIALTY SERVICES             | Фого осо <b>7</b> 4            | 205 200 *        | <b>©</b> 2.24          | 454.000          | 4.0           | <b>CO 40</b>       |
| AUDIOLOGY SERVICES                       | \$952,969.71<br>\$13,911.74    | 285,206 *<br>44  | \$3.34<br>\$316.18     | 454,222<br>200   | 1.6<br>4.6    | \$2.10<br>\$69.56  |
| OPTOMETRIC SERVICES                      | \$112,946.94                   | 1,536            | \$73.53                | 5,365            | 3.5           | \$21.05            |
| DURABLE MEDICAL EQUIPMENT                | \$282,605.86                   | 766              | \$368.94               | 9,496            | 12.4          | \$29.76            |
| AMBULANCE SERVICES                       | \$451,234.69                   | 575              | \$784.76               | 16,528           | 28.7          | \$27.30            |
| REHABILITATION CENTER                    | \$3,376.30                     | 10               | \$337.63               | 217              | 21.7          | \$15.56            |
| HOSPICE NON-EMERGENCY TRANS              | \$10,291.32<br>\$78,602.86     | 3<br>285,135     | \$3,430.44<br>\$0.28   | 72<br>422,344    | 24.0<br>1.5   | \$142.94<br>\$0.19 |
| NON-PARTICIPATING PROV                   | \$0.00                         | 203,133          | \$0.00                 | 0                | 0.0           | \$0.00             |
| COMPREHENSIVE DAY REHAB                  | \$0.00                         | 0                | \$0.00                 | 0                | 0.0           | \$0.00             |
| DISEASE MANAGEMENT                       | \$0.00                         | 0                | \$0.00                 | 0                | 0.0           | \$0.00             |
| BUY-IN PREMIUMS                          | \$4,384.80                     | 33 **            | \$132.87               |                  |               |                    |
| PART-A                                   | \$0.00                         | 0                | \$0.00                 |                  |               |                    |
| PART-B                                   | \$4,384.80                     | 33               | \$132.87               |                  |               |                    |
| MENTAL HEALTH SERVICES                   | \$2,957,398.95                 | 4,962 *          | \$596.01               | 173,754          | 35.0          | \$17.02            |
| PRIVATE HOME ICF/ID                      | \$0.00                         | 0                | \$0.00                 | 0                | 0.0           | \$0.00             |
| ID/DD WAIVER PSYCH REHAB-PRIVATE         | \$129,814.86<br>\$1,788,983.40 | 105<br>2,775     | \$1,236.33<br>\$644.68 | 14,948<br>55,362 | 142.4<br>20.0 | \$8.68<br>\$32.31  |
| CSTAR - PRIVATE                          | \$694,078.14                   | 1,243            | \$558.39               | 59,976           | 48.3          | \$11.57            |
| TARGETED CASE MANAGEMENT                 | \$249,430.92                   | 1,028            | \$242.64               | 28,192           | 27.4          | \$8.85             |
| COMMUNITY SUPPORT WAIVER                 | \$95,091.63                    | 48               | \$1,981.08             | 15,276           | 318.3         | \$6.22             |
| STATE INSTITUTIONS                       | \$156,011.48                   | 353 *            | \$441.96               | 9,256            | 26.2          | \$16.86            |
| ICF/INTELLECTUAL DISABILITIES            | \$0.00                         | 0                | \$0.00                 | 0                | 0.0           | \$0.00             |
| MENTAL HOSPITAL                          | \$0.00                         | 0                | \$0.00                 | 0                | 0.0           | \$0.00             |
| PSYCH CARE UNDER AGE 22                  | \$77,197.40                    | 5                | \$15,439.48            | 134              | 26.8          | \$576.10           |
| PSYCH REHAB-PUBLIC                       | \$0.00                         | 0                | \$0.00                 | 0                | 0.0           | \$0.00             |
| CSTAR - PUBLIC TARGETED CASE MANAGEMENT  | \$0.00<br>\$78,814.08          | 348              | \$0.00<br>\$226.48     | 9,122            | 0.0<br>26.2   | \$0.00<br>\$8.64   |
| FSD CASE MANAGEMENT                      | \$0.00                         | 0                | \$0.00                 | 9,122            | 0.0           | \$0.00             |
| EDEDT SERVICES                           | PO 404 577 07                  | 0.000 *          | <b>#000.04</b>         | 070.545          | 20.0          | Ф <b>Т</b> 00      |
| EPSDT SERVICES EPSDT SCREENINGS          | \$2,184,577.67<br>\$119,375.69 | 9,666 *<br>1,301 | \$226.01<br>\$91.76    | 273,545<br>1,307 | 28.3<br>1.0   | \$7.99<br>\$91.34  |
| EPSDT SCREENINGS EPSDT REFERRAL SERVICES | \$2,065,201.98                 | 9,166            | \$225.31               | 272,238          | 29.7          | \$7.59             |
| EPSDT TARGETED CASE MGMT                 | \$0.00                         | 0                | \$0.00                 | 0                | 0.0           | \$0.00             |
| MANAGED CARE PREMIUMS                    | \$41,451,379.00                | 201,172 *        | \$206.05               |                  |               |                    |
| TOTAL                                    |                                |                  |                        |                  |               |                    |
| TOTAL                                    | \$81,217,508.00                | 296,068 *        | \$274.32               |                  |               |                    |

<sup>\*</sup> Unduplicated total.

<sup>\*\*</sup> Recipients are not added to the total.

ELIGIBILITY CATEGORY: MO HEALTHNET FOR FAMILIES - ADULTS NUMBER OF ELIGIBLES ENROLLED ON 08/31/16: 92,911

|  |  |             | COST PER             | UNITS OF        | UNITS PER    | COST PER           |
|--|--|-------------|----------------------|-----------------|--------------|--------------------|
|  | EXPENDITURES                             | RECIPIENTS  | RECIPIENT            | SERVICE         | RECIPIENT    | SERVICE            |
| NURSING FACILITIES                             | \$62,626.53                              | 16 *        | \$3,914.16           | 39              | 2.4          | \$1,605.81         |
| HOSPITALS                                      | \$6,752,005.03                           | 10,336 *    | \$653.25             | 86,207          | 8.3          | \$78.32            |
| INPATIENT                                      | \$2,028,618.49                           | 432         | \$4,695.88           | 2,609           | 6.0          | \$777.55           |
| OUTPATIENT                                     | \$4,723,386.54                           | 10,218      | \$462.26             | 83,598          | 8.2          | \$56.50            |
| DENTAL SERVICES                                | \$37,558.31                              | 195 *       | \$192.61             | 923             | 4.7          | \$40.69            |
| DENTAL SERVICES                                | \$37,556.31                              | 195         | \$192.01             | 923             | 4.7          | \$40.69            |
| PHARMACY                                       | \$9,468,411.97                           | 32,509 *    | \$291.26             | 115,009         | 3.5          | \$82.33            |
| PART D - COPAYS                                | \$860.25                                 | 191 *       | \$4.50               | 0               | 0.0          | \$0.00             |
| PHYSICIAN RELATED                              | \$3,404,665.78                           | 16,057 *    | \$212.04             | 109,175         | 6.8          | \$31.19            |
| PHYSICIAN                                      | \$33,828.52                              | 294         | \$115.06             | 544             | 1.8          | \$62.18            |
| CLINIC   | \$1,425,608.73                           | 8,226       | \$173.31             | 75,916          | 9.2          | \$18.78            |
| FAMILY PLANNING                                | \$378,776.44                             | 3,918       | \$96.68              | 9,113           | 2.3          | \$41.56            |
| X-RAY AND LAB                                  | \$343,374.76                             | 2,790       | \$123.07             | 9,798           | 3.5          | \$35.05            |
| NURSE PRACTITIONER PODIATRY                    | \$55.39                                  | 1<br>112    | \$55.39<br>\$115.74  | 1<br>212        | 1.0<br>1.9   | \$55.39            |
| CRNA SERVICES                                  | \$12,962.43<br>\$0.00                    | 0           | \$0.00               | 0               | 0.0          | \$61.14<br>\$0.00  |
| RURAL HEALTH CLINICS                           | \$576,879.88                             | 3,405       | \$169.42             | 5,683           | 1.7          | \$101.51           |
| CASE MANAGEMENT                                | \$816.48                                 | 38          | \$21.49              | 43              | 1.1          | \$18.99            |
| FED QUALIFIED HEALTH CARE                      | \$610,734.70                             | 2,358       | \$259.01             | 7,390           | 3.1          | \$82.64            |
| PSYCHOLOGIST SERVICES                          | \$21,628.45                              | 222         | \$97.43              | 475             | 2.1          | \$45.53            |
| IN-HOME SERVICES                               | \$248,743,73                             | 266 *       | \$935.13             | 55,541          | 208.8        | \$4.48             |
| HOME HEALTH SERVICES                           | \$13,166.38                              | 23          | \$572.45             | 488             | 21.2         | \$26.98            |
| ADULT DAY HEALTH CARE                          | \$0.00                                   | 0           | \$0.00               | 0               | 0.0          | \$0.00             |
| AGED AND DISABLED WAIVER                       | \$0.00                                   | 0           | \$0.00               | 0               | 0.0          | \$0.00             |
| PERSONAL CARE                                  | \$235,577.35                             | 236         | \$998.21             | 55,053          | 233.3        | \$4.28             |
| AIDS WAIVER PHYSICAL DISABLED WAIVER           | \$0.00<br>\$0.00                         | 0           | \$0.00<br>\$0.00     | 0               | 0.0          | \$0.00<br>\$0.00   |
| INDEPENDENT LIVING WAIVER                      | \$0.00                                   | 0           | \$0.00               | 0               | 0.0          | \$0.00             |
|  |  |             |                      |                 |              |                    |
| REHAB AND SPECIALTY SERVICES                   | \$410,923.14                             | 96,594 *    | \$4.25               | 164,675         | 1.7          | \$2.50             |
| AUDIOLOGY SERVICES OPTOMETRIC SERVICES         | \$215.98<br>\$30,941.98                  | 9<br>432    | \$24.00<br>\$71.62   | 9<br>1.452      | 1.0<br>3.4   | \$24.00<br>\$21.31 |
| DURABLE MEDICAL EQUIPMENT                      | \$75,109.68                              | 455         | \$165.08             | 6,690           | 14.7         | \$11.23            |
| AMBULANCE SERVICES                             | \$273,703.04                             | 391         | \$700.01             | 9,251           | 23.7         | \$29.59            |
| REHABILITATION CENTER                          | \$0.00                                   | 0           | \$0.00               | 0               | 0.0          | \$0.00             |
| HOSPICE  | \$1,656.70                               | 1           | \$1,656.70           | 10              | 10.0         | \$165.67           |
| NON-EMERGENCY TRANS                            | \$29,295.76                              | 96,555      | \$0.30               | 147,263         | 1.5          | \$0.20             |
| NON-PARTICIPATING PROV COMPREHENSIVE DAY REHAB | \$0.00<br>\$0.00                         | 0           | \$0.00<br>\$0.00     | 0               | 0.0          | \$0.00<br>\$0.00   |
| DISEASE MANAGEMENT                             | \$0.00                                   | 0           | \$0.00               | 0               | 0.0          | \$0.00             |
| BUY-IN PREMIUMS                                | \$4,384.80                               | 33 **       | \$132.87             |                 |              |                    |
| PART-A   | \$0.00                                   | 0           | \$0.00               |                 |              |                    |
| PART-B   | \$4,384.80                               | 33          | \$132.87             |                 |              |                    |
| MENTAL HEALTH SERVICES                         | \$1,141,226.58                           | 2,158 *     | \$528.84             | 70,159          | 32.5         | \$16.27            |
| PRIVATE HOME ICF/ID                            | \$0.00                                   | 0           | \$0.00               |                 | 0.0          |                    |
| ID/DD WAIVER                                   | \$1,438.60                               | 3           | \$479.53             | 263             | 87.7         | \$5.47             |
| PSYCH REHAB-PRIVATE                            | \$557,900.04                             | 1,050       | \$531.33             | 18,046          | 17.2         | \$30.92            |
| CSTAR - PRIVATE TARGETED CASE MANAGEMENT       | \$562,615.20<br>\$15,889.38              | 1,093<br>65 | \$514.74<br>\$244.45 | 49,935<br>1,598 | 45.7<br>24.6 | \$11.27<br>\$9.94  |
| COMMUNITY SUPPORT WAIVER                       | \$3,383.36                               | 1           | \$3,383.36           |                 | 317.0        |                    |
|  |  |             |                      |                 |              | •                  |
| STATE INSTITUTIONS                             | \$3,084.48                               | 18 *        | \$171.36             | 357             | 19.8         | \$8.64             |
| ICF/INTELLECTUAL DISABILITIES MENTAL HOSPITAL  | \$0.00<br>\$0.00                         | 0           | \$0.00<br>\$0.00     |                 | 0.0          |                    |
| PSYCH CARE UNDER AGE 22                        | \$0.00                                   | 0           | \$0.00               |                 | 0.0          |                    |
| PSYCH REHAB-PUBLIC                             | \$0.00                                   | 0           | \$0.00               |                 | 0.0          | *                  |
| CSTAR - PUBLIC                                 | \$0.00                                   | 0           | \$0.00               |                 | 0.0          |                    |
| TARGETED CASE MANAGEMENT FSD CASE MANAGEMENT   | \$3,084.48<br>\$0.00                     | 18<br>0     | \$171.36<br>\$0.00   | 357<br>0        | 19.8<br>0.0  |                    |
| I OD OAGE WANAGEWENT                           | \$0.00                                   | U           | \$0.00               | 0               | 0.0          | φυ.00              |
| EPSDT SERVICES                                 | \$10,177.78                              | 127 *       | \$80.14              | 230             | 1.8          | \$44.25            |
| EPSDT SCREENINGS                               | \$123.62                                 | 2           | \$61.81              | 2               | 1.0          |                    |
| EPSDT REFERRAL SERVICES                        | \$10,054.16                              | 127         | \$79.17              | 228             | 1.8          |                    |
| EPSDT TARGETED CASE MGMT                       | \$0.00                                   | 0           | \$0.00               | 0               | 0.0          | \$0.00             |
| MANAGED CARE PREMIUMS                          | \$20,810,298.35                          | 68,062 *    | \$305.76             |                 |              |                    |
| TOTAL  | \$42,354,966.73                          | 101,240 *   | \$418.36             |                 |              |                    |
| IOIAL  | ψ <del>τ</del> ∠,JJ <del>4</del> ,JUU./J | 101,240     | ψ <del>4</del> 10.30 |                 |              |                    |

<sup>\*</sup> Unduplicated total.

<sup>\*\*</sup> Recipients are not added to the total.

<sup>\*\*\*</sup> MO HealthNet for Families activity for both parent and child are in the parent total.

ELIGIBILITY CATEGORY: MO HEALTHNET FOR FAMILIES - CHILDREN

NUMBER OF ELIGIBLES ENROLLED ON 08/31/16: 184,892

|   |                                |                  | COST PER               | UNITS OF         | UNITS PER     | COST PER           |
|---|--------------------------------|------------------|------------------------|------------------|---------------|--------------------|
|   | EXPENDITURES                   | RECIPIENTS       | RECIPIENT              | SERVICE          | RECIPIENT     | SERVICE            |
| NURSING FACILITIES                              | \$2,214.04                     | 2 *              | \$1,107.02             | 3                | 1.5           | \$738.01           |
| HOSPITALS                                       | \$3,519,511.74                 | 6,861 *          | \$512.97               | 28,488           | 4.2           | \$123.54           |
| INPATIENT                                       | \$1,208,478.63                 | 243              | \$4,973.16             | 2,005            | 8.3           | \$602.73           |
| OUTPATIENT                                      | \$2,311,033.11                 | 6,754            | \$342.17               | 26,483           | 3.9           | \$87.26            |
| DENTAL SERVICES                                 | \$211,177.00                   | 1.353 *          | \$156.08               | 6.147            | 4.5           | \$34.35            |
| DENTAL SERVICES                                 | \$211,177.00                   | 1,333            | \$150.00               | 0,147            | 4.5           | φ34.33             |
| PHARMACY  | \$7,653,856.06                 | 31,604 *         | \$242.18               | 66,776           | 2.1           | \$114.62           |
| PART D - COPAYS                                 | \$14.00                        | 6 *              | \$2.33                 | 0                | 0.0           | \$0.00             |
| TAKT D-GOTATO                                   | ψ14.00                         | U                | Ψ2.55                  |                  | 0.0           | ψ0.00              |
| PHYSICIAN RELATED                               | \$2,147,486.19                 | 12,243 *         | \$175.41               | 77,092           | 6.3           | \$27.86            |
| PHYSICIAN                                       | \$21,096.76                    | 238              | \$88.64                | 368              | 1.5           | \$57.33            |
| CLINIC<br>FAMILY PLANNING                       | \$510,035.25<br>\$134,753.53   | 4,555<br>1,816   | \$111.97<br>\$74.20    | 49,867<br>2,269  | 11.0<br>1.3   | \$10.23<br>\$59.39 |
| X-RAY AND LAB                                   | \$72,075.28                    | 987              | \$74.20<br>\$73.02     | 2,269            | 2.6           | \$28.40            |
| NURSE PRACTITIONER                              | \$6.42                         | 1                | \$6.42                 | 2,000            | 2.0           | \$3.21             |
| PODIATRY  | \$5,165.88                     | 64               | \$80.72                | 103              | 1.6           | \$50.15            |
| CRNA SERVICES                                   | \$0.00                         | 0                | \$0.00                 | 0                | 0.0           | \$0.00             |
| RURAL HEALTH CLINICS                            | \$567,303.12                   | 3,826            | \$148.28               | 6,213            | 1.6           | \$91.31            |
| CASE MANAGEMENT                                 | \$250.08                       | 10               | \$25.01                | 12               | 1.2           | \$20.84            |
| FED QUALIFIED HEALTH CARE PSYCHOLOGIST SERVICES | \$792,134.87<br>\$44.665.00    | 2,522<br>260     | \$314.09<br>\$171.79   | 13,966<br>1.754  | 5.5<br>6.8    | \$56.72<br>\$25.46 |
| T 3 TOTIOEOGIST SERVICES                        | \$44,003.00                    | 200              | ψ171.7 <i>9</i>        | 1,734            | 0.0           | \$25.40            |
| IN-HOME SERVICES                                | \$1,655.76                     | 7 *              | \$236.54               | 240              | 34.3          | \$6.90             |
| HOME HEALTH SERVICES                            | \$1,015.40                     | 5                | \$203.08               | 28               | 5.6           | \$36.26            |
| ADULT DAY HEALTH CARE                           | \$288.92                       | 1                | \$288.92               | 124              | 124.0         | \$2.33             |
| AGED AND DISABLED WAIVER                        | \$0.00                         | 0                | \$0.00                 | 0                | 0.0           | \$0.00             |
| PERSONAL CARE AIDS WAIVER                       | \$351.44<br>\$0.00             | 1 0              | \$351.44<br>\$0.00     | 88               | 88.0<br>0.0   | \$3.99<br>\$0.00   |
| PHYSICAL DISABLED WAIVER                        | \$0.00                         | 0                | \$0.00                 | 0                | 0.0           | \$0.00             |
| INDEPENDENT LIVING WAIVER                       | \$0.00                         | 0                | \$0.00                 | 0                | 0.0           | \$0.00             |
|   |                                |                  |                        |                  |               |                    |
| REHAB AND SPECIALTY SERVICES                    | \$542,046.57                   | 188,612 *        | \$2.87                 | 289,547          | 1.5           | \$1.87             |
| AUDIOLOGY SERVICES OPTOMETRIC SERVICES          | \$13,695.76                    | 35               | \$391.31<br>\$74.28    | 191              | 5.5           | \$71.71            |
| DURABLE MEDICAL EQUIPMENT                       | \$82,004.96<br>\$207,496.18    | 1,104<br>311     | \$74.28<br>\$667.19    | 3,913<br>2,806   | 3.5<br>9.0    | \$20.96<br>\$73.95 |
| AMBULANCE SERVICES                              | \$177,531.65                   | 184              | \$964.85               | 7,277            | 39.6          | \$24.40            |
| REHABILITATION CENTER                           | \$3,376.30                     | 10               | \$337.63               | 217              | 21.7          | \$15.56            |
| HOSPICE   | \$8,634.62                     | 2                | \$4,317.31             | 62               | 31.0          | \$139.27           |
| NON-EMERGENCY TRANS                             | \$49,307.10                    | 188,580          | \$0.26                 | 275,081          | 1.5           | \$0.18             |
| NON-PARTICIPATING PROV                          | \$0.00                         | 0                | \$0.00                 | 0                | 0.0           | \$0.00             |
| COMPREHENSIVE DAY REHAB DISEASE MANAGEMENT      | \$0.00<br>\$0.00               | 0                | \$0.00<br>\$0.00       | 0                | 0.0           | \$0.00<br>\$0.00   |
| DISEASE WANAGEMENT                              | \$0.00                         | U                | φ0.00                  | U                | 0.0           | φ0.00              |
| BUY-IN PREMIUMS                                 | \$0.00                         | 0 **             | \$0.00                 |                  |               |                    |
| PART-A  | \$0.00                         | 0                | \$0.00                 |                  |               |                    |
| PART-B  | \$0.00                         | 0                | \$0.00                 |                  |               |                    |
| MENTAL HEALTH SERVICES                          | \$1,816,172.37                 | 2,804 *          | \$647.71               | 103,595          | 37.0          | \$17.53            |
| PRIVATE HOME ICF/ID                             | \$0.00                         | 0                | \$0.00                 |                  | 0.0           |                    |
| ID/DD WAIVER                                    | \$128,376.26                   | 102              | \$1,258.59             | 14,685           | 144.0         | \$8.74             |
| PSYCH REHAB-PRIVATE                             | \$1,231,083.36                 | 1,725            | \$713.67               | 37,316           | 21.6          |                    |
| CSTAR - PRIVATE TARGETED CASE MANAGEMENT        | \$131,462.94                   | 150              | \$876.42               | 10,041           | 66.9          |                    |
| COMMUNITY SUPPORT WAIVER                        | \$233,541.54<br>\$91,708.27    | 963<br>47        | \$242.51<br>\$1,951.24 | 26,594<br>14,959 | 27.6<br>318.3 | \$8.78<br>\$6.13   |
| GOWNIONTY COLL CITY WATER                       | ψο 1,7 ο Ο. Σ7                 | 11               | Ψ1,001.21              | 1 1,000          | 010.0         | ψ0.10              |
| STATE INSTITUTIONS                              | \$152,927.00                   | 335 *            | \$456.50               |                  | 26.6          | \$17.18            |
| ICF/INTELLECTUAL DISABILITIES                   | \$0.00                         | 0                | \$0.00                 |                  | 0.0           |                    |
| MENTAL HOSPITAL                                 | \$0.00                         | 0                | \$0.00<br>\$15.430.48  |                  | 0.0           |                    |
| PSYCH CARE UNDER AGE 22 PSYCH REHAB-PUBLIC      | \$77,197.40<br>\$0.00          | 5<br>0           | \$15,439.48<br>\$0.00  |                  | 26.8<br>0.0   |                    |
| CSTAR - PUBLIC                                  | \$0.00                         | 0                | \$0.00                 |                  | 0.0           |                    |
| TARGETED CASE MANAGEMENT                        | \$75,729.60                    | 330              | \$229.48               | 8,765            | 26.6          |                    |
| FSD CASE MANAGEMENT                             | \$0.00                         | 0                | \$0.00                 | 0                | 0.0           | \$0.00             |
| EDODT OFFINIOSO                                 | 00.474.000.57                  | 0.500 *          | A007 :-                | 070.0:-          | 22.5          | <b>A</b>           |
| EPSDT SERVICES                                  | \$2,174,399.89<br>\$119,252.07 | 9,539 *<br>1,299 | \$227.95<br>\$01.80    | 273,315          | 28.6<br>1.0   | \$7.96<br>\$01.38  |
| EPSDT SCREENINGS EPSDT REFERRAL SERVICES        | \$119,252.07<br>\$2,055,147.82 | 1,299<br>9,039   | \$91.80<br>\$227.36    | 1,305<br>272,010 | 1.0<br>30.1   | \$91.38<br>\$7.56  |
| EPSDT TARGETED CASE MGMT                        | \$2,055,147.82                 | 9,039            | \$0.00                 |                  | 0.0           |                    |
|   | ψ3.03                          | <u> </u>         | <del>\$5.50</del>      |                  | 3.0           | <b>\$2.30</b>      |
| MANAGED CARE PREMIUMS                           | \$20,641,080.65                | 133,110 *        | \$155.07               |                  |               |                    |
| TOTAL   | \$20.060.E44.07                | 404.000 *        | ¢400.47                |                  |               |                    |
| TOTAL   | \$38,862,541.27                | 194,828 *        | \$199.47               |                  |               | l                  |

<sup>\*</sup> Unduplicated total.

<sup>\*\*</sup> Recipients are not added to the total.

<sup>\*\*\*</sup> MO HealthNet for Families activity for both parent and child are in the parent total.

ELIGIBILITY CATEGORY: PERMANENTLY & TOTALLY DISABLED NUMBER OF ELIGIBLES ENROLLED ON 08/31/16: 152,522

|  |                                    |                 | COST PER                  | UNITS OF             | UNITS PER      | COST PER            |
|--|------------------------------------|-----------------|---------------------------|----------------------|----------------|---------------------|
|  | EXPENDITURES                       | RECIPIENTS      | RECIPIENT                 | SERVICE              | RECIPIENT      | SERVICE             |
| NURSING FACILITIES                               | \$29,094,221.75                    | 6,832 *         | \$4,258.52                | 40,812               | 6.0            | \$712.88            |
| HOSPITALS  | \$59,859,604.37                    | 50,337 *        | \$1,189.18                | 644.124              | 12.8           | \$92.93             |
| INPATIENT  | \$28,104,183.00                    | 3,905           | \$7,196.97                | 40,261               | 10.3           | \$698.05            |
| OUTPATIENT                                       | \$31,755,421.37                    | 49,613          | \$640.06                  | 603,863              | 12.2           | \$52.59             |
| DENTAL SERVICES                                  | \$364,245.44                       | 2.963 *         | \$122.93                  | 6,501                | 2.2            | \$56.03             |
| DENTAL GENVIOLO                                  | ΨΟΟΤ,ΣΠΟ.ΤΤ                        | 2,300           | ψ122.30                   | 0,001                | 2.2            | φου.σο              |
| PHARMACY   | \$52,846,544.15                    | 78,444 *        | \$673.68                  | 541,117              | 6.9            | \$97.66             |
| PART D - COPAYS                                  | \$238,441.28                       | 42,220 *        | \$5.65                    | 308,389              | 7.3            | \$0.77              |
| PHYSICIAN RELATED                                | \$23,435,699.80                    | 94,359 *        | \$248.37                  | 1,097,755            | 11.6           | \$21.35             |
| PHYSICIAN  | \$288.545.99                       | 3,404           | \$84.77                   | 7,566                | 2.2            | \$38.14             |
| CLINIC   | \$15,372,400.31                    | 74,279          | \$206.95                  | 925,265              | 12.5           | \$16.61             |
| FAMILY PLANNING                                  | \$176,411.59                       | 1,655           | \$106.59                  | 7,065                | 4.3            | \$24.97             |
| X-RAY AND LAB                                    | \$1,508,039.86                     | 16,702          | \$90.29                   | 60,963               | 3.7            | \$24.74             |
| NURSE PRACTITIONER PODIATRY                      | \$4,213.26                         | 94<br>3,178     | \$44.82<br>\$50.96        | 176<br>5,831         | 1.9<br>1.8     | \$23.94             |
| CRNA SERVICES                                    | \$161,961.35<br>\$302.99           | 3,176           | \$101.00                  | 146                  | 48.7           | \$27.78<br>\$2.08   |
| RURAL HEALTH CLINICS                             | \$2,271,857.60                     | 17,929          | \$126.71                  | 29,938               | 1.7            | \$75.89             |
| CASE MANAGEMENT                                  | \$243.24                           | 11              | \$22.11                   | 11                   | 1.0            | \$22.11             |
| FED QUALIFIED HEALTH CARE                        | \$3,435,423.43                     | 10,732          | \$320.11                  | 52,197               | 4.9            | \$65.82             |
| PSYCHOLOGIST SERVICES                            | \$216,300.18                       | 3,664           | \$59.03                   | 8,597                | 2.4            | \$25.16             |
| IN-HOME SERVICES                                 | \$39,089,703.48                    | 32,976 *        | \$1,185.40                | 9,197,712            | 278.9          | \$4.25              |
| HOME HEALTH SERVICES                             | \$317,406.86                       | 603             | \$526.38                  | 29,036               | 48.2           | \$10.93             |
| ADULT DAY HEALTH CARE                            | \$1,249,861.33                     | 1,091           | \$1,145.61                | 546,599              | 501.0          | \$2.29              |
| AGED AND DISABLED WAIVER                         | \$232,282.93                       | 646             | \$359.57                  | 61,161               | 94.7           | \$3.80              |
| PERSONAL CARE AIDS WAIVER                        | \$35,488,577.75<br>\$175,756.82    | 30,718<br>39    | \$1,155.30<br>\$4,506.59  | 8,326,468<br>7,520   | 271.1<br>192.8 | \$4.26<br>\$23.37   |
| PHYSICAL DISABLED WAIVER                         | \$1,501,865.41                     | 142             | \$10,576.52               | 192,943              | 1,358.8        | \$7.78              |
| INDEPENDENT LIVING WAIVER                        | \$123,952.38                       | 133             | \$931.97                  | 33,985               | 255.5          | \$3.65              |
|  |                                    |                 |                           |                      |                |                     |
| REHAB AND SPECIALTY SERVICES                     | \$10,715,761.48                    | 154,041 *       | \$69.56                   | 1,399,310            | 9.1            | \$7.66              |
| AUDIOLOGY SERVICES OPTOMETRIC SERVICES           | \$3,635.09<br>\$263,259.37         | 139<br>4,215    | \$26.15<br>\$62.46        | 372<br>11.405        | 2.7<br>2.7     | \$9.77<br>\$23.08   |
| DURABLE MEDICAL EQUIPMENT                        | \$3,474,942.40                     | 16,788          | \$206.99                  | 909,810              | 54.2           | \$3.82              |
| AMBULANCE SERVICES                               | \$3,260,602.52                     | 6,592           | \$494.63                  | 137,095              | 20.8           | \$23.78             |
| REHABILITATION CENTER                            | \$6,471.93                         | 63              | \$102.73                  | 784                  | 12.4           | \$8.26              |
| HOSPICE  | \$1,564,681.83                     | 492             | \$3,180.25                | 11,170               | 22.7           | \$140.08            |
| NON-EMERGENCY TRANS                              | \$2,139,740.97                     | 152,033         | \$14.07                   | 328,452              | 2.2            | \$6.51              |
| NON-PARTICIPATING PROV COMPREHENSIVE DAY REHAB   | \$1,896.04<br>\$0.00               | 58<br>0         | \$32.69<br>\$0.00         | 179<br>0             | 3.1<br>0.0     | \$10.59<br>\$0.00   |
| DISEASE MANAGEMENT                               | \$531.33                           | 19              | \$27.96                   | 43                   | 2.3            | \$12.36             |
|  |                                    |                 | •                         |                      |                |                     |
| BUY-IN PREMIUMS                                  | \$5,966,901.90                     | 48,912 **       | \$121.99                  |                      |                |                     |
| PART-A<br>PART-B                                 | \$5,384.00<br>\$5.961.517.90       | 14<br>48,898    | \$384.57<br>\$121.92      |                      |                |                     |
| TAKTE  | φο,σοτ,σττ.σο                      | 40,030          | Ψ121.32                   |                      |                |                     |
| MENTAL HEALTH SERVICES                           | \$73,229,839.13                    | 30,190 *        | \$2,425.63                |                      | 119.0          |                     |
| PRIVATE HOME ICF/ID                              | \$485,670.83                       | 72              | \$6,745.43                |                      | 30.4           | \$222.17            |
| ID/DD WAIVER PSYCH REHAB-PRIVATE                 | \$50,133,672.82<br>\$14,142,329.00 | 7,941<br>16,415 | \$6,313.27<br>\$861.55    | 1,683,688<br>639,760 | 212.0<br>39.0  | \$29.78<br>\$22.11  |
| CSTAR - PRIVATE                                  | \$892.173.16                       | 1,569           | \$568.63                  | ,                    | 45.6           | \$12.48             |
| TARGETED CASE MANAGEMENT                         | \$4,302,098.66                     | 10,641          | \$404.29                  |                      | 46.7           | \$8.66              |
| COMMUNITY SUPPORT WAIVER                         | \$3,273,894.66                     | 1,657           | \$1,975.80                | 699,389              | 422.1          | \$4.68              |
| STATE INSTITUTIONS                               | \$6,293,420.15                     | 3,146 *         | \$2,000.45                | 101,745              | 22.2           | ¢61.95              |
| ICF/INTELLECTUAL DISABILITIES                    | \$5,451,303.38                     | 3,146 °<br>268  | \$2,000.45<br>\$20,340.68 |                      | 32.3<br>29.7   | \$61.85<br>\$685.61 |
| MENTAL HOSPITAL                                  | \$0.00                             | 0               | \$0.00                    |                      | 0.0            | \$0.00              |
| PSYCH CARE UNDER AGE 22                          | \$32,237.73                        | 2               | \$16,118.87               |                      | 29.0           | \$555.82            |
| PSYCH REHAB-PUBLIC                               | \$0.00                             | 0               | \$0.00                    |                      | 0.0            | \$0.00              |
| CSTAR - PUBLIC TARGETED CASE MANAGEMENT          | \$0.00<br>\$809,879.04             | 0<br>2,877      | \$0.00<br>\$281.50        |                      | 0.0<br>32.6    | \$0.00<br>\$8.64    |
| FSD CASE MANAGEMENT                              | \$809,879.04                       | 2,877           | \$281.50                  |                      | 32.b<br>0.0    |                     |
|  |                                    |                 |                           |                      |                |                     |
| EPSDT SERVICES                                   | \$3,025,247.66                     | 2,115 *         | \$1,430.38                |                      | 266.6          | \$5.37              |
| EPSDT SCREENINGS                                 | \$5,059.49                         | 71              | \$71.26                   |                      | 0.9            |                     |
| EPSDT REFERRAL SERVICES EPSDT TARGETED CASE MGMT | \$3,020,188.17<br>\$0.00           | 2,104<br>0      | \$1,435.45<br>\$0.00      |                      | 267.9<br>0.0   | \$5.36<br>\$0.00    |
| 2. CD. MANGETED ONCE MONT                        | Ψ0.00                              |                 | Ψ0.00                     |                      | 0.0            | Ψ0.00               |
| MANAGED CARE PREMIUMS                            | \$0.00                             | 0 *             | \$0.00                    |                      |                |                     |
| TOTAL  | \$304,159,630.59                   | 169,789 *       | \$1,791.40                |                      |                |                     |
| 1  | ψυυτ, τυυ,υυυ.υσ                   | 100,100         | ψ1,1 <del>3</del> 1.40    |                      |                |                     |

<sup>\*</sup> Unduplicated total.

<sup>\*\*</sup> Recipients are not added to the total.

ELIGIBILITY CATEGORY: AID TO THE BLIND NUMBER OF ELIGIBLES ENROLLED ON 08/31/16: 1,119

|   |                             |            | 0007.050               | 1111170.05          | LINUTO DED             | COST PER           |
|---|-----------------------------|------------|------------------------|---------------------|------------------------|--------------------|
|   | EXPENDITURES                | RECIPIENTS | COST PER<br>RECIPIENT  | UNITS OF<br>SERVICE | UNITS PER<br>RECIPIENT | SERVICE            |
| NURSING FACILITIES                              | \$63,122.88                 | 15 *       | \$4,208.19             | 45                  | 3.0                    | \$1,402.73         |
|   |                             |            |                        |                     |                        |                    |
| HOSPITALS                                       | \$245,899.70                | 306 *      | \$803.59               | 5,413               | 17.7                   | \$45.43            |
| INPATIENT                                       | \$66,857.15                 | 13         | \$5,142.86             | 139                 | 10.7                   | \$480.99           |
| OUTPATIENT                                      | \$179,042.55                | 302        | \$592.86               | 5,274               | 17.5                   | \$33.95            |
| DENTAL SERVICES                                 | \$4,015.80                  | 24 *       | \$167.33               | 64                  | 2.7                    | \$62.75            |
| PHARMACY  | \$176,506.41                | 360 *      | \$490.30               | 2,673               | 7.4                    | \$66.03            |
| PART D - COPAYS                                 | \$1,485.56                  | 328 *      | \$4.53                 | 2,204               | 6.7                    | \$0.67             |
| PHYSICIAN RELATED                               | \$104,791,14                | 533 *      | \$196.61               | 6,313               | 11.8                   | \$16.60            |
| PHYSICIAN                                       | \$1,001.89                  | 16         | \$62.62                | 27                  | 1.7                    | \$37.11            |
| CLINIC  | \$72,274.23                 | 459        | \$157.46               | 5,548               | 12.1                   | \$13.03            |
| FAMILY PLANNING                                 | \$80.81                     | 1          | \$80.81                | 1                   | 1.0                    | \$80.81            |
| X-RAY AND LAB                                   | \$5,723.69                  | 71         | \$80.62                | 266                 | 3.8                    | \$21.52            |
| NURSE PRACTITIONER                              | \$35.23                     | 1          | \$35.23                | 2                   | 2.0                    | \$17.62            |
| PODIATRY  | \$949.34                    | 32         | \$29.67                | 52                  | 1.6                    | \$18.26            |
| CRNA SERVICES                                   | \$0.00                      | 0          | \$0.00                 | 0                   | 0.0                    | \$0.00             |
| RURAL HEALTH CLINICS                            | \$6,520.41                  | 78         | \$83.60                | 110                 | 1.4                    | \$59.28            |
| CASE MANAGEMENT                                 | \$0.00                      | 0          | \$0.00                 | 0                   | 0.0                    | \$0.00             |
| FED QUALIFIED HEALTH CARE PSYCHOLOGIST SERVICES | \$17,607.00<br>\$598.54     | 41<br>12   | \$429.44<br>\$49.88    | 285<br>22           | 7.0<br>1.8             | \$61.78<br>\$27.21 |
| F31CHOLOGIST SERVICES                           | <b></b> Ф090.04             | 12         | φ49.00                 | 22                  | 1.0                    | <b>Φ21.21</b>      |
| IN-HOME SERVICES                                | \$691.877.48                | 474 *      | \$1,459.66             | 165,657             | 349.5                  | \$4.18             |
| HOME HEALTH SERVICES                            | \$155.86                    | 1          | \$155.86               | 6                   | 6.0                    | \$25.98            |
| ADULT DAY HEALTH CARE                           | \$12,937.43                 | 13         | \$995.19               | 5,679               | 436.8                  | \$2.28             |
| AGED AND DISABLED WAIVER                        | \$39,634.95                 | 56         | \$707.77               | 12,101              | 216.1                  | \$3.28             |
| PERSONAL CARE                                   | \$613,239.40                | 455        | \$1,347.78             | 144,646             | 317.9                  | \$4.24             |
| AIDS WAIVER                                     | \$0.00                      | 0          | \$0.00                 | 0                   | 0.0                    | \$0.00             |
| PHYSICAL DISABLED WAIVER                        | \$25,909.84                 | 3          | \$8,636.61             | 3,225               | 1,075.0                | \$8.03             |
| INDEPENDENT LIVING WAIVER                       | \$0.00                      | 0          | \$0.00                 | 0                   | 0.0                    | \$0.00             |
|   | A                           |            | A-1-4                  |                     |                        | <b>A</b>           |
| REHAB AND SPECIALTY SERVICES                    | \$58,534.28                 | 1,136 *    | \$51.53                | 14,870              | 13.1                   | \$3.94             |
| AUDIOLOGY SERVICES                              | \$35.15                     | 3          | \$11.72                | 5<br>50             | 1.7                    | \$7.03             |
| OPTOMETRIC SERVICES DURABLE MEDICAL EQUIPMENT   | \$1,593.16<br>\$12,967.31   | 20<br>141  | \$79.66<br>\$91.97     | 11,636              | 2.5<br>82.5            | \$31.86<br>\$1.11  |
| AMBULANCE SERVICES                              | \$14,515.93                 | 43         | \$337.58               | 683                 | 15.9                   | \$21.25            |
| REHABILITATION CENTER                           | \$0.00                      | 0          | \$0.00                 | 003                 | 0.0                    | \$0.00             |
| HOSPICE   | \$14,039.94                 | 3          | \$4,679.98             | 100                 | 33.3                   | \$140.40           |
| NON-EMERGENCY TRANS                             | \$15,382.79                 | 1,126      | \$13.66                | 2,396               | 2.1                    | \$6.42             |
| NON-PARTICIPATING PROV                          | \$0.00                      | 0          | \$0.00                 | 0                   | 0.0                    | \$0.00             |
| COMPREHENSIVE DAY REHAB                         | \$0.00                      | 0          | \$0.00                 | 0                   | 0.0                    | \$0.00             |
| DISEASE MANAGEMENT                              | \$0.00                      | 0          | \$0.00                 | 0                   | 0.0                    | \$0.00             |
| BUY-IN PREMIUMS                                 | \$83,615.40                 | 669 **     | \$124.99               |                     |                        |                    |
| PART-A  | \$1,644.00                  | 4          | \$411.00               |                     |                        |                    |
| PART-B  | \$81,971.40                 | 665        | \$123.27               |                     |                        |                    |
| MENTAL HEALTH OFFINIOS                          | <b>\$0.40.050.50</b>        | 40= 4      | <b>A A A A A A A B</b> | 10.011              | 470.0                  | <b>A</b> 40.00     |
| MENTAL HEALTH SERVICES                          | \$240,352.58                | 107 *      | \$2,246.29             | 18,214              | 170.2                  | \$13.20            |
| PRIVATE HOME ICF/ID                             | \$0.00<br>\$166.710.65      | 0          | \$0.00<br>\$6.174.80   | 0 9 101             | 0.0                    | \$0.00             |
| ID/DD WAIVER PSYCH REHAB-PRIVATE                | \$166,719.65<br>\$17,540.77 | 27<br>36   | \$6,174.80<br>\$487.24 | 8,191<br>696        | 303.4<br>19.3          | \$20.35<br>\$25.20 |
| CSTAR - PRIVATE                                 | \$7,501.96                  | 11         | \$682.00               | 502                 | 45.6                   | \$25.20<br>\$14.94 |
| TARGETED CASE MANAGEMENT                        | \$21,487.68                 | 51         | \$421.33               | 2,487               | 48.8                   | \$8.64             |
| COMMUNITY SUPPORT WAIVER                        | \$27,102.52                 | 14         | \$1,935.89             | 6,338               | 452.7                  | \$4.28             |
|   |                             |            |                        |                     |                        |                    |
| STATE INSTITUTIONS                              | \$4,034.88                  | 21 *       | \$192.14               | 467                 | 22.2                   | \$8.64             |
| ICF/INTELLECTUAL DISABILITIES                   | \$0.00                      | 0          | \$0.00                 | 0                   | 0.0                    | \$0.00             |
| MENTAL HOSPITAL                                 | \$0.00                      | 0          | \$0.00                 | 0                   | 0.0                    | \$0.00             |
| PSYCH CARE UNDER AGE 22                         | \$0.00                      | 0          | \$0.00                 | 0                   | 0.0                    | \$0.00             |
| PSYCH REHAB-PUBLIC                              | \$0.00                      | 0          | \$0.00                 | 0                   | 0.0                    | \$0.00             |
| CSTAR - PUBLIC                                  | \$0.00                      | 0          | \$0.00                 | 0<br>467            | 0.0                    | \$0.00             |
| TARGETED CASE MANAGEMENT<br>FSD CASE MANAGEMENT | \$4,034.88<br>\$0.00        | 21<br>0    | \$192.14<br>\$0.00     | 0                   | 22.2<br>0.0            | \$8.64<br>\$0.00   |
| EDEDT SEDVICES                                  | ФО 070 OC                   | 0 +        | <b>074.05</b>          | 4.070               | 474.0                  | фо 1 <b>-</b> 7    |
| EPSDT SERVICES EPSDT SCREENINGS                 | \$2,973.20<br>\$61.81       | 8 *<br>1   | \$371.65<br>\$61.81    | 1,373               | 171.6<br>1.0           | \$2.17<br>\$61.81  |
| EPSDT SCREENINGS EPSDT REFERRAL SERVICES        | \$61.81<br>\$2,911.39       | 8          | \$61.81<br>\$363.92    | 1,372               | 1.0                    | \$61.81<br>\$2.12  |
| EPSDT TARGETED CASE MGMT                        | \$2,911.39                  | 0          | \$363.92               | 1,372               | 0.0                    | \$2.12             |
|   |                             |            | ·                      | 0                   | 0.0                    | ψ0.00              |
| MANAGED CARE PREMIUMS                           | \$0.00                      | 0 *        | \$0.00                 |                     |                        |                    |
| TOTAL   | \$1,677,209.31              | 1,176 *    | \$1,426.20             |                     |                        |                    |

<sup>\*</sup> Unduplicated total.

<sup>\*\*</sup> Recipients are not added to the total.

ELIGIBILITY CATEGORY: SPECIFIED LOW-INCOME MEDICARE BENEFICIARY NUMBER OF ELIGIBLES ENROLLED ON 08/31/16:

|  |                              |              | COST PER                                     | UNITS OF | UNITS PER | COST PER         |
|--|------------------------------|--------------|--|----------|-----------|------------------|
|  | EXPENDITURES                 | RECIPIENTS   | RECIPIENT                                    | SERVICE  | RECIPIENT | SERVICE          |
| NURSING FACILITIES                         | \$0.00                       | 0 *          | \$0.00                                       | 0        | 0.0       | \$0.00           |
| HOSPITALS                                  | \$0.00                       | 0 *          | \$0.00                                       | 0        | 0.0       | \$0.00           |
| INPATIENT                                  | \$0.00                       | 0            | \$0.00                                       | 0        | 0.0       | \$0.00           |
| OUTPATIENT                                 | \$0.00                       | 0            | \$0.00                                       | 0        | 0.0       | \$0.00           |
|  | ·                            |              |  |          |           |                  |
| DENTAL SERVICES                            | \$0.00                       | 0 *          | \$0.00                                       | 0        | 0.0       | \$0.00           |
| PHARMACY                                   | \$0.00                       | 0 *          | \$0.00                                       | 0        | 0.0       | \$0.00           |
| Thutting                                   | Ψο.σο                        | ,            | ψ0.00  | Ü        | 0.0       | ψ0.00            |
| PART D - COPAYS                            | \$0.00                       | 0 *          | \$0.00                                       | 0        | 0.0       | \$0.00           |
| DUNGISIAN DEL ATED                         | 40.00                        | 2 *          | <b>*</b> *********************************** |          | 2.2       | <b>#</b> 2.22    |
| PHYSICIAN RELATED PHYSICIAN                | \$0.00<br>\$0.00             | 0 *          | \$0.00<br>\$0.00                             | 0        | 0.0       | \$0.00<br>\$0.00 |
| CLINIC                                     | \$0.00                       | 0            | \$0.00                                       | 0        | 0.0       | \$0.00           |
| FAMILY PLANNING                            | \$0.00                       | 0            | \$0.00                                       | 0        | 0.0       | \$0.00           |
| X-RAY AND LAB                              | \$0.00                       | 0            | \$0.00                                       | 0        | 0.0       | \$0.00           |
| NURSE PRACTITIONER                         | \$0.00                       | 0            | \$0.00                                       | 0        | 0.0       | \$0.00           |
| PODIATRY                                   | \$0.00                       | 0            | \$0.00                                       | 0        | 0.0       | \$0.00           |
| CRNA SERVICES RURAL HEALTH CLINICS         | \$0.00<br>\$0.00             | 0            | \$0.00<br>\$0.00                             | 0        | 0.0       | \$0.00<br>\$0.00 |
| CASE MANAGEMENT                            | \$0.00                       | 0            | \$0.00                                       | 0        | 0.0       | \$0.00           |
| FED QUALIFIED HEALTH CARE                  | \$0.00                       | 0            | \$0.00                                       | 0        | 0.0       | \$0.00           |
| PSYCHOLOGIST SERVICES                      | \$0.00                       | 0            | \$0.00                                       | 0        | 0.0       | \$0.00           |
|  |                              |              |  |          |           |                  |
| IN-HOME SERVICES                           | \$0.00                       | 0 *          | \$0.00                                       | 0        | 0.0       | \$0.00           |
| HOME HEALTH SERVICES ADULT DAY HEALTH CARE | \$0.00<br>\$0.00             | 0            | \$0.00<br>\$0.00                             | 0        | 0.0       | \$0.00<br>\$0.00 |
| AGED AND DISABLED WAIVER                   | \$0.00                       | 0            | \$0.00                                       | 0        | 0.0       | \$0.00           |
| PERSONAL CARE                              | \$0.00                       | 0            | \$0.00                                       | 0        | 0.0       | \$0.00           |
| AIDS WAIVER                                | \$0.00                       | 0            | \$0.00                                       | 0        | 0.0       | \$0.00           |
| PHYSICAL DISABLED WAIVER                   | \$0.00                       | 0            | \$0.00                                       | 0        | 0.0       | \$0.00           |
| INDEPENDENT LIVING WAIVER                  | \$0.00                       | 0            | \$0.00                                       | 0        | 0.0       | \$0.00           |
| REHAB AND SPECIALTY SERVICES               | \$0.00                       | 0 *          | \$0.00                                       | 0        | 0.0       | \$0.00           |
| AUDIOLOGY SERVICES                         | \$0.00                       | 0            | \$0.00                                       | 0        | 0.0       | \$0.00           |
| OPTOMETRIC SERVICES                        | \$0.00                       | 0            | \$0.00                                       | 0        | 0.0       | \$0.00           |
| DURABLE MEDICAL EQUIPMENT                  | \$0.00                       | 0            | \$0.00                                       | 0        | 0.0       | \$0.00           |
| AMBULANCE SERVICES                         | \$0.00                       | 0            | \$0.00                                       | 0        | 0.0       | \$0.00           |
| REHABILITATION CENTER                      | \$0.00                       | 0            | \$0.00                                       | 0        | 0.0       | \$0.00           |
| HOSPICE NON-EMERGENCY TRANS                | \$0.00<br>\$0.00             | 0            | \$0.00<br>\$0.00                             | 0        | 0.0       | \$0.00<br>\$0.00 |
| NON-PARTICIPATING PROV                     | \$0.00                       | 0            | \$0.00                                       | 0        | 0.0       | \$0.00           |
| COMPREHENSIVE DAY REHAB                    | \$0.00                       | 0            | \$0.00                                       | 0        | 0.0       | \$0.00           |
| DISEASE MANAGEMENT                         | \$0.00                       | 0            | \$0.00                                       | 0        | 0.0       | \$0.00           |
|  | 04.445.004.40                | 44.000 **    | <b>*</b> 405.00                              |          |           |                  |
| BUY-IN PREMIUMS PART-A                     | \$1,415,934.10               | 11,322 **    | \$125.06                                     |          |           |                  |
| PART-B                                     | \$8,035.00<br>\$1,407,899.10 | 20<br>11,302 | \$401.75<br>\$124.57                         |          |           |                  |
| TAICLE                                     | ψ1,407,000.10                | 11,002       | Ψ124.01                                      |          |           |                  |
| MENTAL HEALTH SERVICES                     | \$0.00                       | 0 *          | \$0.00                                       | 0        | 0.0       | \$0.00           |
| PRIVATE HOME ICF/ID                        | \$0.00                       | 0            | \$0.00                                       |          |           | *                |
| ID/DD WAIVER                               | \$0.00                       | 0            | \$0.00                                       |          |           |                  |
| PSYCH REHAB-PRIVATE CSTAR - PRIVATE        | \$0.00<br>\$0.00             | 0            | \$0.00<br>\$0.00                             |          |           |                  |
| TARGETED CASE MANAGEMENT                   | \$0.00                       | 0            | \$0.00                                       |          |           |                  |
| COMMUNITY SUPPORT WAIVER                   | \$0.00                       | 0            | \$0.00                                       |          |           |                  |
|  | ·                            |              |  |          |           |                  |
| STATE INSTITUTIONS                         | \$0.00                       | 0 *          | \$0.00                                       | 0        | 0.0       | \$0.00           |
| ICF/INTELLECTUAL DISABILITIES              | \$0.00                       | 0            | \$0.00                                       |          |           |                  |
| MENTAL HOSPITAL PSYCH CARE UNDER AGE 22    | \$0.00<br>\$0.00             | 0            | \$0.00<br>\$0.00                             |          |           |                  |
| PSYCH REHAB-PUBLIC                         | \$0.00                       | 0            | \$0.00                                       |          |           | *                |
| CSTAR - PUBLIC                             | \$0.00                       | 0            | \$0.00                                       |          |           |                  |
| TARGETED CASE MANAGEMENT                   | \$0.00                       | 0            | \$0.00                                       |          |           | \$0.00           |
| FSD CASE MANAGEMENT                        | \$0.00                       | 0            | \$0.00                                       | 0        | 0.0       | \$0.00           |
| EDENT SERVICES                             | <b>#0.00</b>                 | ^ +          | фо oo  |          | 0.0       | <b>#0.00</b>     |
| EPSDT SERVICES EPSDT SCREENINGS            | \$0.00<br>\$0.00             | 0 *          | \$0.00<br>\$0.00                             |          |           | \$0.00<br>\$0.00 |
| EPSDT REFERRAL SERVICES                    | \$0.00                       | 0            | \$0.00                                       |          |           |                  |
| EPSDT TARGETED CASE MGMT                   | \$0.00                       | 0            | \$0.00                                       |          |           |                  |
|  |                              |              |  |          |           |                  |
| MANAGED CARE PREMIUMS                      | \$0.00                       | 0 *          | \$0.00                                       |          |           |                  |
| TOTAL                                      | ¢1 445 024 40                | 0 *          | \$0.00                                       |          |           |                  |
| TOTAL                                      | \$1,415,934.10               | U ^          | \$0.00                                       |          |           |                  |

<sup>\*</sup> Unduplicated total. \*\* Recipients are not added to the total.

Note: SLMB Recipients do not receive MO HealthNet benefits. They only receive payment for Part A and B Medicare premiums.

ELIGIBILITY CATEGORY: MO HEALTHNET FOR PREGNANT WOMEN (MAF INCOME LIMIT)

NUMBER OF ELIGIBLES ENROLLED ON 08/31/16: 9,723

|  |                                  |                     | COST PER               | UNITS OF        | UNITS PER     | COST PER             |
|--|----------------------------------|---------------------|------------------------|-----------------|---------------|----------------------|
|  | EXPENDITURES                     | RECIPIENTS          | RECIPIENT              | SERVICE         | RECIPIENT     | SERVICE              |
| NURSING FACILITIES                               | \$154.42                         | 1 *                 | \$154.42               | 1               | 1.0           | \$154.42             |
| HOSPITALS  | \$2,000,000,00                   | 2.864 *             | \$719.31               | 20.007          | 7.0           | ¢402.54              |
| INPATIENT  | \$2,060,090.00<br>\$1,120,208.67 | <u>2,004</u><br>417 | \$2,686.35             | 20,097<br>1,444 | 3.5           | \$102.51<br>\$775.77 |
| OUTPATIENT                                       | \$939,881.33                     | 2.717               | \$345.93               | 18.653          | 6.9           | \$50.39              |
|  |                                  | _,                  |                        |                 |               | ,,,,,,               |
| DENTAL SERVICES                                  | \$20,413.62                      | 70 *                | \$291.62               | 336             | 4.8           | \$60.75              |
| PHARMACY   | <b>↑</b> 700 400 55              | 4.000 *             | £470.00                | 40.044          | 0.4           | Ф <b>7</b> С 44      |
| PHARMACT   | \$782,488.55                     | 4,366 *             | \$179.22               | 10,241          | 2.4           | \$76.41              |
| PART D - COPAYS                                  | \$24.17                          | 14 *                | \$1.73                 | 49              | 3.5           | \$0.49               |
|  |                                  |                     |                        |                 |               |                      |
| PHYSICIAN RELATED                                | \$1,212,165.72                   | 4,005 *             | \$302.66               | 54,596          | 13.6          | \$22.20              |
| PHYSICIAN  | \$33,972.35                      | 100                 | \$339.72               | 283             | 2.8           | \$120.04             |
| CLINIC<br>FAMILY PLANNING                        | \$524,172.23                     | 2,387               | \$219.59               | 42,530          | 17.8          | \$12.32<br>\$42.40   |
| X-RAY AND LAB                                    | \$151,061.48<br>\$128.181.78     | 679<br>1.004        | \$222.48<br>\$127.67   | 3,563<br>4.470  | 5.3<br>4.5    | \$42.40<br>\$28.68   |
| NURSE PRACTITIONER                               | \$0.00                           | 1,004               | \$0.00                 | 0               | 0.0           | \$0.00               |
| PODIATRY   | \$121.03                         | 2                   | \$60.52                | 3               | 1.5           | \$40.34              |
| CRNA SERVICES                                    | \$0.00                           | 0                   | \$0.00                 | 0               | 0.0           | \$0.00               |
| RURAL HEALTH CLINICS                             | \$140,554.12                     | 644                 | \$218.25               | 1,364           | 2.1           | \$103.05             |
| CASE MANAGEMENT                                  | \$5,699.43                       | 196                 | \$29.08                | 216             | 1.1           | \$26.39              |
| FED QUALIFIED HEALTH CARE                        | \$226,181.83                     | 640                 | \$353.41               | 2,112           | 3.3           | \$107.09             |
| PSYCHOLOGIST SERVICES                            | \$2,221.47                       | 18                  | \$123.42               | 55              | 3.1           | \$40.39              |
| IN-HOME SERVICES                                 | \$12,201.73                      | 16 *                | \$762.61               | 2,177           | 136.1         | \$5.60               |
| HOME HEALTH SERVICES                             | \$3,635.42                       | 8                   | \$454.43               | 106             | 130.1         | \$34.30              |
| ADULT DAY HEALTH CARE                            | \$5,055.42<br>\$55.92            | 1                   | \$55.92                | 24              | 24.0          | \$2.33               |
| AGED AND DISABLED WAIVER                         | \$0.00                           | 0                   | \$0.00                 | 0               | 0.0           | \$0.00               |
| PERSONAL CARE                                    | \$8,510.39                       | 8                   | \$1,063.80             | 2,047           | 255.9         | \$4.16               |
| AIDS WAIVER                                      | \$0.00                           | 0                   | \$0.00                 | 0               | 0.0           | \$0.00               |
| PHYSICAL DISABLED WAIVER                         | \$0.00                           | 0                   | \$0.00                 | 0               | 0.0           | \$0.00               |
| INDEPENDENT LIVING WAIVER                        | \$0.00                           | 0                   | \$0.00                 | 0               | 0.0           | \$0.00               |
| REHAB AND SPECIALTY SERVICES                     | <b>↑</b> 70,000,00               | 44.004.*            | ФС CO                  | 07.005          | 0.5           | \$2.64               |
| AUDIOLOGY SERVICES                               | \$72,860.23<br>\$0.00            | 11,004 *            | \$6.62<br>\$0.00       | 27,605<br>0     | 2.5           | \$2.64               |
| OPTOMETRIC SERVICES                              | \$4.131.77                       | 56                  | \$73.78                | 194             | 3.5           | \$21.30              |
| DURABLE MEDICAL EQUIPMENT                        | \$4,584.44                       | 30                  | \$152.81               | 2,308           | 76.9          | \$1.99               |
| AMBULANCE SERVICES                               | \$60,101.23                      | 92                  | \$653.27               | 2,109           | 22.9          | \$28.50              |
| REHABILITATION CENTER                            | \$0.00                           | 0                   | \$0.00                 | 0               | 0.0           | \$0.00               |
| HOSPICE  | \$0.00                           | 0                   | \$0.00                 | 0               | 0.0           | \$0.00               |
| NON-EMERGENCY TRANS                              | \$3,984.05                       | 10,992              | \$0.36                 | 22,991          | 2.1           | \$0.17               |
| NON-PARTICIPATING PROV                           | \$0.00                           | 0                   | \$0.00                 | 0               | 0.0           | \$0.00               |
| COMPREHENSIVE DAY REHAB DISEASE MANAGEMENT       | \$0.00                           | 0 2                 | \$0.00                 | 0               | 0.0           | \$0.00<br>\$19.58    |
| DISEASE MANAGEMENT                               | \$58.74                          | 2                   | \$29.37                | 3               | 1.5           | \$19.58              |
| BUY-IN PREMIUMS                                  | \$0.00                           | 0 **                | \$0.00                 |                 |               |                      |
| PART-A   | \$0.00                           | 0                   | \$0.00                 |                 |               |                      |
| PART-B   | \$0.00                           | 0                   | \$0.00                 |                 |               |                      |
|  |                                  |                     | •                      |                 |               | •                    |
| MENTAL HEALTH SERVICES                           | \$150,184.33                     | 300 *               | \$500.61               | 12,993          | 43.3          |                      |
| PRIVATE HOME ICF/ID                              | \$0.00                           | 0                   | \$0.00                 | 0               | 0.0           | \$0.00               |
| ID/DD WAIVER PSYCH REHAB-PRIVATE                 | \$7,960.67<br>\$36,670.12        | 3<br>82             | \$2,653.56<br>\$447.20 | 408<br>1,129    | 136.0<br>13.8 | \$19.51<br>\$32.48   |
| CSTAR - PRIVATE                                  | \$102,082.45                     | 205                 | \$497.96               | 11,118          | 54.2          | \$9.18               |
| TARGETED CASE MANAGEMENT                         | \$3,471.09                       | 18                  | \$192.84               | 338             | 18.8          | \$10.27              |
| COMMUNITY SUPPORT WAIVER                         | \$0.00                           | 0                   | \$0.00                 | 0               | 0.0           | \$0.00               |
|  |                                  |                     |                        |                 |               |                      |
| STATE INSTITUTIONS                               | \$1,676.16                       | 3 *                 | \$558.72               | 194             | 64.7          | \$8.64               |
| ICF/INTELLECTUAL DISABILITIES                    | \$0.00                           | 0                   | \$0.00                 | 0               | 0.0           | \$0.00               |
| MENTAL HOSPITAL                                  | \$0.00                           | 0                   | \$0.00                 | 0               | 0.0           | \$0.00               |
| PSYCH CARE UNDER AGE 22 PSYCH REHAB-PUBLIC       | \$0.00<br>\$0.00                 | 0                   | \$0.00<br>\$0.00       | 0               | 0.0           | \$0.00<br>\$0.00     |
| CSTAR - PUBLIC                                   | \$0.00                           | 0                   | \$0.00                 | 0               | 0.0           | \$0.00               |
| TARGETED CASE MANAGEMENT                         | \$1,676.16                       | 3                   | \$558.72               | 194             | 64.7          | \$8.64               |
| FSD CASE MANAGEMENT                              | \$0.00                           | 0                   | \$0.00                 | 0               | 0.0           | \$0.00               |
|  |                                  |                     |                        |                 |               |                      |
| EPSDT SERVICES                                   | \$30,927.86                      | 315 *               | \$98.18                | 710             | 2.3           | \$43.56              |
| EPSDT SCREENINGS                                 | \$244.82                         | 4                   | \$61.21                | 4               | 1.0           |                      |
| EPSDT REFERRAL SERVICES EPSDT TARGETED CASE MGMT | \$30,683.04<br>\$0.00            | 313                 | \$98.03<br>\$0.00      | 706<br>0        | 2.3           | \$43.46<br>\$0.00    |
| EFSDT TANGETED CASE WIGHT                        | Φ0.00                            | U                   | φυ.00                  | U               | 0.0           | φυ.00                |
| MANAGED CARE PREMIUMS                            | \$3,607,806.93                   | 10,241 *            | \$352.29               |                 |               |                      |
|  |                                  |                     |                        |                 |               |                      |
| TOTAL  | \$7,950,993.72                   | 15,198 *            | \$523.16               |                 |               |                      |

<sup>\*</sup> Unduplicated total.

<sup>\*\*</sup> Recipients are not added to the total.

ELIGIBILITY CATEGORY: BLIND PENSION
NUMBER OF ELIGIBLES ENROLLED ON 08/31/16: 2,901

|  |                            |                | COST PER               | UNITS OF       | UNITS PER     | COST PER           |
|--|----------------------------|----------------|------------------------|----------------|---------------|--------------------|
|  | EXPENDITURES               | RECIPIENTS     | RECIPIENT              | SERVICE        | RECIPIENT     | SERVICE            |
| NURSING FACILITIES                             | \$87,857.02                | 25 *           | \$3,514.28             | 495            | 19.8          | \$177.49           |
| HOSPITALS                                      | \$166,687.23               | 566 *          | \$294.50               | 6,518          | 11.5          | \$25.57            |
| INPATIENT                                      | \$11,319.63                | 4              | \$2,829.91             | 32             | 8.0           | \$353.74           |
| OUTPATIENT                                     | \$155,367.60               | 563            | \$275.96               | 6,486          | 11.5          | \$23.95            |
|  |                            |                |                        |                |               |                    |
| DENTAL SERVICES                                | \$8,647.70                 | 75 *           | \$115.30               | 133            | 1.8           | \$65.02            |
| PHARMACY                                       | \$398,295.29               | 1,659 *        | \$240.08               | 12,500         | 7.5           | \$31.86            |
| THANNACT                                       | \$390,293.29               | 1,059          | \$240.00               | 12,300         | 7.5           | φ51.00             |
| PART D - COPAYS                                | \$0.00                     | 0 *            | \$0.00                 | 0              | 0.0           | \$0.00             |
|  |                            |                |                        |                |               |                    |
| PHYSICIAN RELATED                              | \$183,928.53               | 1,172 *        | \$156.94               | 14,378         | 12.3          | \$12.79            |
| PHYSICIAN<br>CLINIC                            | \$3,768.34<br>\$144,273.47 | 42<br>1,004    | \$89.72<br>\$143.70    | 126<br>13,046  | 3.0<br>13.0   | \$29.91<br>\$11.06 |
| FAMILY PLANNING                                | \$261.29                   | 6              | \$43.55                | 13,040         | 1.0           | \$43.55            |
| X-RAY AND LAB                                  | \$5,269.63                 | 126            | \$41.82                | 484            | 3.8           | \$10.89            |
| NURSE PRACTITIONER                             | \$30.22                    | 2              | \$15.11                | 2              | 1.0           | \$15.11            |
| PODIATRY                                       | \$3,147.74                 | 74             | \$42.54                | 172            | 2.3           | \$18.30            |
| CRNA SERVICES                                  | \$0.00                     | 0              | \$0.00                 | 0              | 0.0           | \$0.00             |
| RURAL HEALTH CLINICS CASE MANAGEMENT           | \$9,658.62<br>\$0.00       | 158<br>0       | \$61.13<br>\$0.00      | 313<br>0       | 2.0           | \$30.86<br>\$0.00  |
| FED QUALIFIED HEALTH CARE                      | \$16,062.45                | 46             | \$0.00<br>\$349.18     | 157            | 3.4           | \$0.00<br>\$102.31 |
| PSYCHOLOGIST SERVICES                          | \$1,456.77                 | 33             | \$44.14                | 72             | 2.2           | \$20.23            |
|  | Ţ.,                        |                | Ψ1                     | 12             |               | Ψ20.20             |
| IN-HOME SERVICES                               | \$1,366,554.19             | 1,096 *        | \$1,246.86             | 314,577        | 287.0         | \$4.34             |
| HOME HEALTH SERVICES                           | \$233.79                   | 1              | \$233.79               | 3              | 3.0           | \$77.93            |
| ADULT DAY HEALTH CARE                          | \$0.00                     | 0              | \$0.00                 | 0              | 0.0           | \$0.00             |
| AGED AND DISABLED WAIVER PERSONAL CARE         | \$767.76<br>\$1,347,396.04 | 3<br>1.062     | \$255.92<br>\$1.268.73 | 179<br>312.108 | 59.7<br>293.9 | \$4.29<br>\$4.32   |
| AIDS WAIVER                                    | \$0.00                     | 0              | \$0.00                 | 312,100        | 0.0           | \$0.00             |
| PHYSICAL DISABLED WAIVER                       | \$18,156.60                | 1              | \$18,156.60            | 2,287          | 2,287.0       | \$7.94             |
| INDEPENDENT LIVING WAIVER                      | \$0.00                     | 0              | \$0.00                 | 0              | 0.0           | \$0.00             |
|  |                            |                |                        |                |               |                    |
| REHAB AND SPECIALTY SERVICES                   | \$41,966.71                | 423 *          | \$99.21                | 20,748         | 49.1          | \$2.02             |
| AUDIOLOGY SERVICES OPTOMETRIC SERVICES         | \$251.32<br>\$2,256.49     | <u>2</u><br>52 | \$125.66<br>\$43.39    | 6<br>103       | 3.0           | \$41.89<br>\$21.91 |
| DURABLE MEDICAL EQUIPMENT                      | \$20.395.71                | 330            | \$61.81                | 19,367         | 58.7          | \$1.05             |
| AMBULANCE SERVICES                             | \$9,949.92                 | 60             | \$165.83               | 1,171          | 19.5          | \$8.50             |
| REHABILITATION CENTER                          | \$44.60                    | 1              | \$44.60                | 9              | 9.0           | \$4.96             |
| HOSPICE  | \$9,068.67                 | 7              | \$1,295.52             | 92             | 13.1          | \$98.57            |
| NON-EMERGENCY TRANS                            | \$0.00                     | 0              | \$0.00                 | 0              | 0.0           | \$0.00             |
| NON-PARTICIPATING PROV COMPREHENSIVE DAY REHAB | \$0.00<br>\$0.00           | 0              | \$0.00<br>\$0.00       | 0              | 0.0           | \$0.00<br>\$0.00   |
| DISEASE MANAGEMENT                             | \$0.00                     | 0              | \$0.00                 | 0              | 0.0           | \$0.00             |
| BIGENGE WAY (GEMENT                            | ψ0.00                      |                | Ψ0.00                  |                | 0.0           | Ψ0.00              |
| BUY-IN PREMIUMS                                | \$0.00                     | 0 **           | \$0.00                 |                |               |                    |
| PART-A   | \$0.00                     | 0              | \$0.00                 |                |               |                    |
| PART-B   | \$0.00                     | 0              | \$0.00                 |                |               |                    |
| MENTAL LIENT TH SERVICES                       | \$0.00                     | 0 *            | <b>#0.00</b>           |                | 0.0           | <b>#0.00</b>       |
| PRIVATE HOME ICF/ID                            | \$0.00                     | 0 "            | \$0.00<br>\$0.00       |                |               | \$0.00<br>\$0.00   |
| ID/DD WAIVER                                   | \$0.00                     | 0              | \$0.00                 |                | 0.0           | \$0.00             |
| PSYCH REHAB-PRIVATE                            | \$0.00                     | 0              | \$0.00                 |                |               | \$0.00             |
| CSTAR - PRIVATE                                | \$0.00                     | 0              | \$0.00                 | 0              | 0.0           | \$0.00             |
| TARGETED CASE MANAGEMENT                       | \$0.00                     | 0              | \$0.00                 |                | 0.0           | \$0.00             |
| COMMUNITY SUPPORT WAIVER                       | \$0.00                     | 0              | \$0.00                 | 0              | 0.0           | \$0.00             |
| STATE INSTITUTIONS                             | \$0.00                     | 0 *            | \$0.00                 | 0              | 0.0           | \$0.00             |
| ICF/INTELLECTUAL DISABILITIES                  | \$0.00                     | 0              | \$0.00                 |                | 0.0           | \$0.00             |
| MENTAL HOSPITAL                                | \$0.00                     | 0              | \$0.00                 |                | 0.0           | \$0.00             |
| PSYCH CARE UNDER AGE 22                        | \$0.00                     | 0              | \$0.00                 |                |               | \$0.00             |
| PSYCH REHAB-PUBLIC                             | \$0.00                     | 0              | \$0.00                 |                | 0.0           | \$0.00             |
| CSTAR - PUBLIC                                 | \$0.00                     | 0              | \$0.00                 |                |               | \$0.00             |
| TARGETED CASE MANAGEMENT FSD CASE MANAGEMENT   | \$0.00<br>\$0.00           | 0              | \$0.00<br>\$0.00       |                | 0.0           | \$0.00<br>\$0.00   |
| FOD CASE INANAGENIENT                          | \$0.00                     | U              | φυ.υυ                  | 0              | 0.0           | φυ.00              |
| EPSDT SERVICES                                 | -\$352.21                  | 2 *            | -\$176.11              | 76             | 38.0          | -\$4.63            |
| EPSDT SCREENINGS                               | \$0.00                     | 0              | \$0.00                 |                |               | \$0.00             |
| EPSDT REFERRAL SERVICES                        | -\$352.21                  | 2              | -\$176.11              | 76             | 38.0          | -\$4.63            |
| EPSDT TARGETED CASE MGMT                       | \$0.00                     | 0              | \$0.00                 | 0              | 0.0           | \$0.00             |
| MANAGED CARE PREMIUMS                          | \$0.00                     | 0 *            | \$0.00                 |                |               |                    |
| MANAGED CARE FREINIUNG                         | \$0.00                     | U "            | φυ.00                  |                |               |                    |
| TOTAL  | \$2,253,584.46             | 2,262 *        | \$996.28               |                |               |                    |
|  | . ,,                       | -,             | + ·                    |                |               |                    |

<sup>\*</sup> Unduplicated total.

<sup>\*\*</sup> Recipients are not added to the total.

ELIGIBILITY CATEGORY: FOSTER CARE NUMBER OF ELIGIBLES ENROLLED ON 08/31/16: 19,314

|  |                             |             | COST PER               | UNITS OF         | UNITS PER     | COST PER           |
|--|-----------------------------|-------------|------------------------|------------------|---------------|--------------------|
|  | EXPENDITURES                | RECIPIENTS  | RECIPIENT              | SERVICE          | RECIPIENT     | SERVICE            |
| NURSING FACILITIES                         | \$0.00                      | 0 *         | \$0.00                 | 0                | 0.0           | \$0.00             |
| HOSPITALS                                  | \$948,437.55                | 1,099 *     | \$863.00               | 5,501            | 5.0           | \$172.41           |
| INPATIENT                                  | \$627,444.70                | 1,099       | \$4,901.91             | 1.026            | 8.0           | \$611.54           |
| OUTPATIENT                                 | \$320,992.85                | 1,005       | \$319.40               | 4,475            | 4.5           | \$71.73            |
|  |                             |             |                        | · ·              |               |                    |
| DENTAL SERVICES                            | \$49,599.02                 | 417 *       | \$118.94               | 1,733            | 4.2           | \$28.62            |
| PHARMACY                                   | \$2,077,136.28              | 7,011 *     | \$296.27               | 18,425           | 2.6           | \$112.73           |
| PART D - COPAYS                            | \$3.40                      | 2 *         | \$1.70                 | 4                | 2.0           | \$0.85             |
|  |                             |             |                        |                  |               |                    |
| PHYSICIAN RELATED                          | \$487,334.00                | 2,498 *     | \$195.09               | 15,325           | 6.1           | \$31.80            |
| PHYSICIAN<br>CLINIC                        | \$4,550.95<br>\$143,623.68  | 56<br>1,048 | \$81.27<br>\$137.05    | 9,340            | 1.4<br>8.9    | \$56.89<br>\$15.38 |
| FAMILY PLANNING                            | \$18,764.38                 | 295         | \$63.61                | 9,340            | 2.1           | \$30.41            |
| X-RAY AND LAB                              | \$28,785.01                 | 177         | \$162.63               | 470              | 2.7           | \$61.24            |
| NURSE PRACTITIONER                         | \$0.00                      | 0           | \$0.00                 | 0                | 0.0           | \$0.00             |
| PODIATRY                                   | \$319.10                    | 8           | \$39.89                | 9                | 1.1           | \$35.46            |
| CRNA SERVICES                              | \$0.00                      | 0           | \$0.00                 | 0                | 0.0           | \$0.00             |
| RURAL HEALTH CLINICS                       | \$103,989.82                | 677         | \$153.60               | 1,063            | 1.6           | \$97.83            |
| CASE MANAGEMENT                            | \$46.08                     | 3           | \$15.36                | 3                | 1.0           | \$15.36            |
| FED QUALIFIED HEALTH CARE                  | \$129,454.35                | 418         | \$309.70               | 2,115            | 5.1           | \$61.21            |
| PSYCHOLOGIST SERVICES                      | \$57,800.63                 | 290         | \$199.31               | 1,628            | 5.6           | \$35.50            |
| IN-HOME SERVICES                           | \$1,886.65                  | 3 *         | \$628.88               | 439              | 146.3         | \$4.30             |
| HOME HEALTH SERVICES                       | \$635.76                    | 1           | \$635.76               | 8                | 8.0           | \$79.47            |
| ADULT DAY HEALTH CARE                      | \$745.60                    | 1           | \$745.60               | 320              | 320.0         | \$2.33             |
| AGED AND DISABLED WAIVER                   | \$0.00                      | 0           | \$0.00                 | 0                | 0.0           | \$0.00             |
| PERSONAL CARE                              | \$505.29                    | 1           | \$505.29               | 111              | 111.0         | \$4.55             |
| AIDS WAIVER                                | \$0.00                      | 0           | \$0.00                 | 0                | 0.0           | \$0.00             |
| PHYSICAL DISABLED WAIVER                   | \$0.00                      | 0           | \$0.00                 | 0                | 0.0           | \$0.00             |
| INDEPENDENT LIVING WAIVER                  | \$0.00                      | 0           | \$0.00                 | 0                | 0.0           | \$0.00             |
| REHAB AND SPECIALTY SERVICES               | \$124,210.54                | 19,513 *    | \$6.37                 | 31,553           | 1.6           | \$3.94             |
| AUDIOLOGY SERVICES                         | \$1,368.29                  | 19,515      | \$124.39               | 132              | 12.0          | \$10.37            |
| OPTOMETRIC SERVICES                        | \$17,506.17                 | 243         | \$72.04                | 829              | 3.4           | \$21.12            |
| DURABLE MEDICAL EQUIPMENT                  | \$62,507.35                 | 87          | \$718.48               | 868              | 10.0          | \$72.01            |
| AMBULANCE SERVICES                         | \$35,390.28                 | 27          | \$1,310.75             | 1,823            | 67.5          | \$19.41            |
| REHABILITATION CENTER                      | \$1,120.40                  | 5           | \$224.08               | 110              | 22.0          | \$10.19            |
| HOSPICE                                    | \$0.00                      | 0           | \$0.00                 | 0                | 0.0           | \$0.00             |
| NON-EMERGENCY TRANS                        | \$6,298.07                  | 19,499      | \$0.32                 | 27,790           | 1.4           | \$0.23             |
| NON-PARTICIPATING PROV                     | \$0.00                      | 0           | \$0.00                 | 0                | 0.0           | \$0.00             |
| COMPREHENSIVE DAY REHAB DISEASE MANAGEMENT | \$0.00<br>\$19.98           | 0<br>1      | \$0.00<br>\$19.98      | 0                | 0.0<br>1.0    | \$0.00<br>\$19.98  |
| DISEASE MANAGEMENT                         | \$19.96                     |             | \$19.90                |                  | 1.0           | \$19.90            |
| BUY-IN PREMIUMS                            | \$0.00                      | 0 **        | \$0.00                 |                  |               |                    |
| PART-A                                     | \$0.00                      | 0           | \$0.00                 |                  |               |                    |
| PART-B                                     | \$0.00                      | 0           | \$0.00                 |                  |               |                    |
| MENTAL HEALTH SERVICES                     | \$746,562.92                | 1,010 *     | \$739.17               | 48,767           | 48.3          | \$15.31            |
| PRIVATE HOME ICF/ID                        | \$0.00                      | 0           | \$0.00                 |                  | 0.0           | *                  |
| ID/DD WAIVER                               | \$185,923.33                | 73          | \$2,546.89             | 12,593           | 172.5         | \$14.76            |
| PSYCH REHAB-PRIVATE                        | \$375,745.05                | 567         | \$662.69               |                  | 20.3          | \$32.67            |
| CSTAR - PRIVATE TARGETED CASE MANAGEMENT   | \$11,528.10<br>\$124.927.80 | 23<br>433   | \$501.22               | 863              | 37.5          | \$13.36            |
| COMMUNITY SUPPORT WAIVER                   | \$48,438.64                 | 24          | \$288.52<br>\$2,018.28 | 13,702<br>10,108 | 31.6<br>421.2 | \$9.12<br>\$4.79   |
| GOWNIONT COLL CITY WATER                   | ψ 10, 100.0 T               | 21          | ΨΕ,010.Ε0              | 10,100           | 121.2         | ψ1.70              |
| STATE INSTITUTIONS                         | \$1,724,812.32              | 646 *       | \$2,669.99             | 18,739           | 29.0          | \$92.04            |
| ICF/INTELLECTUAL DISABILITIES              | \$0.00                      | 0           | \$0.00                 |                  | 0.0           |                    |
| MENTAL HOSPITAL                            | \$0.00                      | 0           | \$0.00                 |                  | 0.0           |                    |
| PSYCH CARE UNDER AGE 22                    | \$0.00                      | 0           | \$0.00                 |                  | 0.0           | *                  |
| PSYCH REHAB-PUBLIC CSTAR - PUBLIC          | \$0.00<br>\$0.00            | 0           | \$0.00<br>\$0.00       |                  | 0.0           |                    |
| TARGETED CASE MANAGEMENT                   | \$27,984.96                 | 118         | \$237.16               | 3,239            | 27.5          |                    |
| FSD CASE MANAGEMENT                        | \$1,696,827.36              | 541         | \$3,136.46             | 15,500           | 28.6          |                    |
|  |                             |             |                        |                  |               |                    |
| EPSDT SERVICES                             | \$1,422,574.85              | 5,054 *     | \$281.48               | 140,376          | 27.8          | \$10.13            |
| EPSDT SCREENINGS                           | \$31,808.67                 | 371         | \$85.74                |                  | 1.0           |                    |
| EPSDT REFERRAL SERVICES                    | \$1,351,716.18              | 4,780       | \$282.79               |                  | 29.2          | \$9.68             |
| EPSDT TARGETED CASE MGMT                   | \$39,050.00                 | 355         | \$110.00               | 355              | 1.0           | \$110.00           |
| MANAGED CARE PREMIUMS                      | \$2,270,512.29              | 12,847 *    | \$176.73               |                  |               |                    |
| TOTAL                                      | \$9,853,069.82              | 20,669 *    | \$476.71               |                  |               |                    |
| I.O.UF                                     | ψ <del>3</del> ,000,009.02  | ۷٠,009      | ψ410./ I               |                  |               | 1                  |

<sup>\*</sup> Unduplicated total.

<sup>\*\*</sup> Recipients are not added to the total.

ELIGIBILITY CATEGORY: CHILD WELFARE SERVICES NUMBER OF ELIGIBLES ENROLLED ON 08/31/16: 259

|   |                      |            | COST PER           | UNITS OF | UNITS PER   | COST PER           |
|---|----------------------|------------|--------------------|----------|-------------|--------------------|
|   | EXPENDITURES         | RECIPIENTS | RECIPIENT          | SERVICE  | RECIPIENT   | SERVICE            |
| NURSING FACILITIES  | \$0.00               | 0 *        | \$0.00             | 0        | 0.0         | \$0.00             |
| HOSPITALS   | \$40,760.37          | 25 *       | \$1,630.41         | 123      | 4.9         | \$331.39           |
| INPATIENT   | \$36,089.40          | 10         | \$3,608.94         | 60       | 6.0         | \$601.49           |
| OUTPATIENT  | \$4,670.97           | 16         | \$291.94           | 63       | 3.9         | \$74.14            |
|   |                      |            |                    |          |             |                    |
| DENTAL SERVICES   | \$73.42              | 1 *        | \$73.42            | 4        | 4.0         | \$18.36            |
| PHARMACY  | \$20,901.96          | 88 *       | \$237.52           | 213      | 2.4         | \$98.13            |
|   | \$20\001100          |            | Q201102            | 210      | 22.1        | φσσ.10             |
| PART D - COPAYS   | \$0.00               | 0 *        | \$0.00             | 0        | 0.0         | \$0.00             |
| PHYSICIAN RELATED   | \$8,631.07           | 50 *       | \$172.62           | 198      | 4.0         | \$43.59            |
| PHYSICIAN RELATED  PHYSICIAN  | \$0.00               | 0          | \$0.00             | 198      | 0.0         | \$0.00             |
| CLINIC  | \$5,158.78           | 29         | \$177.89           | 96       | 3.3         | \$53.74            |
| FAMILY PLANNING   | \$182.31             | 5          | \$36.46            | 4        | 0.8         | \$45.58            |
| X-RAY AND LAB   | \$421.47             | 5          | \$84.29            | 17       | 3.4         | \$24.79            |
| NURSE PRACTITIONER  | \$0.00               | 0          | \$0.00             | 0        | 0.0         | \$0.00             |
| PODIATRY  | \$0.00               | 0          | \$0.00             | 0        | 0.0         | \$0.00             |
| CRNA SERVICES   | \$0.00               | 0          | \$0.00             | 0        | 0.0         | \$0.00             |
| RURAL HEALTH CLINICS  | \$1,088.88           | 5          | \$217.78<br>\$0.00 | 12       | 2.4         | \$90.74            |
| CASE MANAGEMENT FED QUALIFIED HEALTH CARE   | \$0.00<br>\$331.20   | 0          | \$0.00<br>\$331.20 | 0        | 0.0<br>2.0  | \$0.00<br>\$165.60 |
| PSYCHOLOGIST SERVICES   | \$1.448.43           | 12         | \$120.70           | 67       | 5.6         | \$21.62            |
|   | \$1,110.10           | 12         | ψ120.70            | 01       | 0.0         | ΨΕ1.0Ε             |
| IN-HOME SERVICES  | \$0.00               | 0 *        | \$0.00             | 0        | 0.0         | \$0.00             |
| HOME HEALTH SERVICES  | \$0.00               | 0          | \$0.00             | 0        | 0.0         | \$0.00             |
| ADULT DAY HEALTH CARE   | \$0.00               | 0          | \$0.00             | 0        | 0.0         | \$0.00             |
| AGED AND DISABLED WAIVER  | \$0.00               | 0          | \$0.00             | 0        | 0.0         | \$0.00             |
| PERSONAL CARE AIDS WAIVER   | \$0.00               | 0          | \$0.00             | 0        | 0.0         | \$0.00             |
| PHYSICAL DISABLED WAIVER  | \$0.00<br>\$0.00     | 0          | \$0.00<br>\$0.00   | 0        | 0.0         | \$0.00<br>\$0.00   |
| INDEPENDENT LIVING WAIVER   | \$0.00               | 0          | \$0.00             | 0        | 0.0         | \$0.00             |
| INDEL ENDERT EIVING WAIVER  | ψ0.00                |            | Ψ0.00              |          | 0.0         | ψ0.00              |
| REHAB AND SPECIALTY SERVICES  | \$641.18             | 5 *        | \$128.24           | 46       | 9.2         | \$13.94            |
| AUDIOLOGY SERVICES  | \$0.00               | 0          | \$0.00             | 0        | 0.0         | \$0.00             |
| OPTOMETRIC SERVICES   | \$335.78             | 4          | \$83.95            | 16       | 4.0         | \$20.99            |
| DURABLE MEDICAL EQUIPMENT   | \$0.00               | 0          | \$0.00             | 0        | 0.0         | \$0.00             |
| AMBULANCE SERVICES  | \$0.00               | 0          | \$0.00             | 0        | 0.0         | \$0.00             |
| REHABILITATION CENTER HOSPICE   | \$305.40<br>\$0.00   | 1 0        | \$305.40<br>\$0.00 | 30       | 30.0<br>0.0 | \$10.18<br>\$0.00  |
| NON-EMERGENCY TRANS   | \$0.00               | 0          | \$0.00             | 0        | 0.0         | \$0.00             |
| NON-PARTICIPATING PROV  | \$0.00               | 0          | \$0.00             | 0        | 0.0         | \$0.00             |
| COMPREHENSIVE DAY REHAB   | \$0.00               | 0          | \$0.00             | 0        | 0.0         | \$0.00             |
| DISEASE MANAGEMENT  | \$0.00               | 0          | \$0.00             | 0        | 0.0         | \$0.00             |
|   |                      | - 11       | ****               |          |             |                    |
| BUY-IN PREMIUMS   | \$0.00               | 0 **       | \$0.00             |          |             |                    |
| PART-A<br>PART-B  | \$0.00<br>\$0.00     | 0          | \$0.00<br>\$0.00   |          |             |                    |
| PART-B  | φ0.00                | U          | \$0.00             |          |             |                    |
| MENTAL HEALTH SERVICES  | \$1,503.36           | 4 *        | \$375.84           | 50       | 12.5        | \$30.07            |
| PRIVATE HOME ICF/ID   | \$0.00               | 0          | \$0.00             |          |             | \$0.00             |
| ID/DD WAIVER  | \$0.00               | 0          | \$0.00             |          | 0.0         | \$0.00             |
| PSYCH REHAB-PRIVATE   | \$1,469.00           | 3          | \$489.67           |          |             | \$29.38            |
| CSTAR - PRIVATE   | -\$69.32             | 0          | \$0.00             |          | 0.0         | -\$5.78            |
| TARGETED CASE MANAGEMENT COMMUNITY SUPPORT WAIVER   | \$103.68<br>\$0.00   | 1 0        | \$103.68<br>\$0.00 |          | 12.0<br>0.0 | \$8.64<br>\$0.00   |
| COMMUNITY SUPPORT WAIVER  | φ0.00                | U          | φυ.υυ              | U        | 0.0         | \$0.00             |
| STATE INSTITUTIONS  | \$4,412.31           | 5 *        | \$882.46           | 43       | 8.6         | \$102.61           |
| ICF/INTELLECTUAL DISABILITIES   | \$0.00               | 0          | \$0.00             |          | 0.0         | \$0.00             |
| MENTAL HOSPITAL   | \$0.00               | 0          | \$0.00             |          | 0.0         | \$0.00             |
| PSYCH CARE UNDER AGE 22   | \$0.00               | 0          | \$0.00             |          |             | \$0.00             |
| PSYCH REHAB-PUBLIC  | \$0.00               | 0          | \$0.00             |          | 0.0         | \$0.00             |
| CSTAR - PUBLIC TARGETED CASE MANAGEMENT   | \$0.00<br>\$0.00     | 0          | \$0.00<br>\$0.00   |          | 0.0         | \$0.00<br>\$0.00   |
| FSD CASE MANAGEMENT   | \$0.00<br>\$4,412.31 | 5          | \$0.00<br>\$882.46 |          | 8.6         | \$0.00<br>\$102.61 |
|   | Ψ1,112.01            |            | ψυυ2.40            | +5       | 3.0         | Ψ102.01            |
| EPSDT SERVICES  | \$9,615.78           | 58 *       | \$165.79           | 971      | 16.7        | \$9.90             |
| EPSDT SCREENINGS  | \$309.05             | 6          | \$51.51            |          | 0.8         | \$61.81            |
| EPSDT REFERRAL SERVICES   | \$8,976.73           | 54         | \$166.24           | 963      | 17.8        | \$9.32             |
| EPSDT TARGETED CASE MGMT  | \$330.00             | 3          | \$110.00           | 3        | 1.0         | \$110.00           |
| MANAGED CARE PREMIUMS   | \$29,669.76          | 210 *      | \$141.28           |          |             |                    |
| THE RESIDENCE OF THE PROPERTY | Ψ23,003.10           | 210        | ψ1+1.20            |          |             |                    |
| TOTAL   | \$116,209.21         | 299 *      | \$388.66           |          |             |                    |
|   |                      |            |                    |          |             |                    |

<sup>\*</sup> Unduplicated total.

<sup>\*\*</sup> Recipients are not added to the total.

**ELIGIBILITY CATEGORY: REFUGEE** 

NUMBER OF ELIGIBLES ENROLLED ON 08/31/16: 295

|  |                       |               | COST PER             | UNITS OF        | UNITS PER   | COST PER          |
|--|-----------------------|---------------|----------------------|-----------------|-------------|-------------------|
|  | EXPENDITURES          | RECIPIENTS    | RECIPIENT            | SERVICE         | RECIPIENT   | SERVICE           |
| NURSING FACILITIES                               | \$0.00                | 0 *           | \$0.00               | 0               | 0.0         | \$0.00            |
| HOSPITALS  | \$12,791.78           | 23 *          | \$556.16             | 243             | 10.6        | \$52.64           |
| INPATIENT  | \$3,726.40            | 1             | \$3,726.40           | 5               | 5.0         | \$745.28          |
| OUTPATIENT                                       | \$9,065.38            | 23            | \$394.15             | 238             | 10.4        | \$38.09           |
| DENTAL OFFICEO                                   | <b>#0.00</b>          | 0.*           | <b>#0.00</b>         | 0               | 0.0         | фо оо             |
| DENTAL SERVICES                                  | \$0.00                | 0 *           | \$0.00               | 0               | 0.0         | \$0.00            |
| PHARMACY   | \$19,456.90           | 75 *          | \$259.43             | 217             | 2.9         | \$89.66           |
|  |                       |               |                      |                 |             |                   |
| PART D - COPAYS                                  | \$0.00                | 0 *           | \$0.00               | 0               | 0.0         | \$0.00            |
| PHYSICIAN RELATED                                | \$23,720.12           | 89 *          | \$266.52             | 489             | 5.5         | \$48.51           |
| PHYSICIAN  | \$0.00                | 0             | \$0.00               | 0               | 0.0         | \$0.00            |
| CLINIC   | \$6,021.31            | 22            | \$273.70             | 91              | 4.1         | \$66.17           |
| FAMILY PLANNING                                  | \$19.86               | 1             | \$19.86              | 1               | 1.0         | \$19.86           |
| X-RAY AND LAB NURSE PRACTITIONER                 | \$3,759.57            | 21<br>0       | \$179.03<br>\$0.00   | 180             | 8.6<br>0.0  | \$20.89           |
| PODIATRY   | \$0.00<br>\$0.00      | 0             | \$0.00<br>\$0.00     | 0               | 0.0         | \$0.00<br>\$0.00  |
| CRNA SERVICES                                    | \$0.00                | 0             | \$0.00               | 0               | 0.0         | \$0.00            |
| RURAL HEALTH CLINICS                             | \$79.32               | 1             | \$79.32              | 1               | 1.0         | \$79.32           |
| CASE MANAGEMENT                                  | \$0.00                | 0             | \$0.00               | 0               | 0.0         | \$0.00            |
| FED QUALIFIED HEALTH CARE PSYCHOLOGIST SERVICES  | \$13,840.06<br>\$0.00 | 66<br>0       | \$209.70<br>\$0.00   | 216<br>0        | 3.3         | \$64.07<br>\$0.00 |
| F310H0L0GI31 SERVICES                            | \$0.00                | U             | φυ.00                | 0               | 0.0         | φυ.00             |
| IN-HOME SERVICES                                 | \$0.00                | 0 *           | \$0.00               | 0               | 0.0         | \$0.00            |
| HOME HEALTH SERVICES                             | \$0.00                | 0             | \$0.00               | 0               | 0.0         | \$0.00            |
| ADULT DAY HEALTH CARE                            | \$0.00                | 0             | \$0.00               | 0               | 0.0         | \$0.00            |
| AGED AND DISABLED WAIVER                         | \$0.00                | 0             | \$0.00               | 0               | 0.0         | \$0.00            |
| PERSONAL CARE AIDS WAIVER                        | \$0.00<br>\$0.00      | 0             | \$0.00<br>\$0.00     | 0               | 0.0         | \$0.00<br>\$0.00  |
| PHYSICAL DISABLED WAIVER                         | \$0.00                | 0             | \$0.00               | 0               | 0.0         | \$0.00            |
| INDEPENDENT LIVING WAIVER                        | \$0.00                | 0             | \$0.00               | 0               | 0.0         | \$0.00            |
|  |                       |               |                      |                 |             |                   |
| REHAB AND SPECIALTY SERVICES                     | \$187.37              | 313 *         | \$0.60               | 522<br>0        | 1.7         | \$0.36            |
| AUDIOLOGY SERVICES  OPTOMETRIC SERVICES          | \$0.00<br>\$97.64     | 0 2           | \$0.00<br>\$48.82    | 4               | 0.0<br>2.0  | \$0.00<br>\$24.41 |
| DURABLE MEDICAL EQUIPMENT                        | \$0.00                | 0             | \$0.00               | 0               | 0.0         | \$0.00            |
| AMBULANCE SERVICES                               | \$0.00                | 0             | \$0.00               | 0               | 0.0         | \$0.00            |
| REHABILITATION CENTER                            | \$0.00                | 0             | \$0.00               | 0               | 0.0         | \$0.00            |
| HOSPICE  | \$0.00                | 0             | \$0.00<br>\$0.29     | <u>0</u><br>518 | 0.0<br>1.6  | \$0.00            |
| NON-EMERGENCY TRANS NON-PARTICIPATING PROV       | \$89.73<br>\$0.00     | 313<br>0      | \$0.29<br>\$0.00     | 0               | 0.0         | \$0.17<br>\$0.00  |
| COMPREHENSIVE DAY REHAB                          | \$0.00                | 0             | \$0.00               | 0               | 0.0         | \$0.00            |
| DISEASE MANAGEMENT                               | \$0.00                | 0             | \$0.00               | 0               | 0.0         | \$0.00            |
|  | 00.00                 | 0 **          | Φ0.00                |                 |             |                   |
| BUY-IN PREMIUMS PART-A                           | \$0.00<br>\$0.00      | 0 **<br>0     | \$0.00<br>\$0.00     |                 |             |                   |
| PART-B   | \$0.00                | 0             | \$0.00               |                 |             |                   |
| .,,,,,   | ψ0.00                 |               | ψ0.00                |                 |             |                   |
| MENTAL HEALTH SERVICES                           | \$4,015.87            | 2 *           | \$2,007.94           |                 |             |                   |
| PRIVATE HOME ICF/ID                              | \$0.00                | 0             | \$0.00               | 0               | 0.0         | *                 |
| ID/DD WAIVER PSYCH REHAB-PRIVATE                 | \$0.00<br>\$4,015.87  | 0<br>2        | \$0.00<br>\$2,007.94 | 0<br>134        | 0.0<br>67.0 | \$0.00<br>\$29.97 |
| CSTAR - PRIVATE                                  | \$0.00                | 0             | \$0.00               | 0               | 0.0         |                   |
| TARGETED CASE MANAGEMENT                         | \$0.00                | 0             | \$0.00               | 0               | 0.0         | \$0.00            |
| COMMUNITY SUPPORT WAIVER                         | \$0.00                | 0             | \$0.00               | 0               | 0.0         | \$0.00            |
| STATE INSTITUTIONS                               | ¢0.00                 | 0 *           | <b>\$0.00</b>        |                 | 0.0         | <b>#0.00</b>      |
| STATE INSTITUTIONS ICF/INTELLECTUAL DISABILITIES | \$0.00<br>\$0.00      | 0 *           | \$0.00<br>\$0.00     | 0               | 0.0         | \$0.00<br>\$0.00  |
| MENTAL HOSPITAL                                  | \$0.00                | 0             | \$0.00               | 0               | 0.0         |                   |
| PSYCH CARE UNDER AGE 22                          | \$0.00                | 0             | \$0.00               | 0               |             | \$0.00            |
| PSYCH REHAB-PUBLIC                               | \$0.00                | 0             | \$0.00               | 0               | 0.0         |                   |
| CSTAR - PUBLIC TARGETED CASE MANAGEMENT          | \$0.00<br>\$0.00      | 0             | \$0.00<br>\$0.00     | 0               | 0.0         |                   |
| FSD CASE MANAGEMENT                              | \$0.00                | 0             | \$0.00               | 0               | 0.0         |                   |
|  | ψ5.53                 |               | <del>\$3.00</del>    |                 | 0.0         | \$3.00            |
| EPSDT SERVICES                                   | \$76.56               | 3 *           | \$25.52              | 5               | 1.7         | \$15.31           |
| EPSDT SCREENINGS                                 | \$0.00                | 0             | \$0.00               | 0               |             |                   |
| EPSDT REFERRAL SERVICES EPSDT TARGETED CASE MGMT | \$76.56<br>\$0.00     | <u>3</u><br>0 | \$25.52<br>\$0.00    | <u>5</u>        | 1.7<br>0.0  | \$15.31<br>\$0.00 |
| EL GOT TANGETED GAGE MIGHT                       | φυ.υυ                 | U             | φυ.υυ                | 0               | 0.0         | φυ.υυ             |
| MANAGED CARE PREMIUMS                            | \$65,462.86           | 392 *         | \$167.00             |                 |             |                   |
|  |                       |               | • • • •              |                 |             |                   |
| TOTAL  | \$125,711.46          | 468 *         | \$268.61             |                 |             |                   |

<sup>\*</sup> Unduplicated total.

<sup>\*\*</sup> Recipients are not added to the total.

ELIGIBILITY CATEGORY: MAF CHILDREN IN A VENDOR INSTITUTION NUMBER OF ELIGIBLES ENROLLED ON 08/31/16: 1

|  |                    | DE015::           | COST PER            | UNITS OF     | UNITS PER        | COST PER          |
|--|--------------------|-------------------|---------------------|--------------|------------------|-------------------|
| NURSING FACILITIES                             | \$0.00             | RECIPIENTS<br>0 * | RECIPIENT<br>\$0.00 | SERVICE<br>0 | RECIPIENT<br>0.0 | SERVICE<br>\$0.00 |
| NORSING FACILITIES                             | \$0.00             | U                 | \$0.00              | U            | 0.0              | \$0.00            |
| HOSPITALS                                      | \$50.64            | 1 *               | \$50.64             | 3            | 3.0              | \$16.88           |
| INPATIENT                                      | \$0.00             | 0                 | \$0.00              | 0            | 0.0              | \$0.00            |
| OUTPATIENT                                     | \$50.64            | 1                 | \$50.64             | 3            | 3.0              | \$16.88           |
| DENTAL SERVICES                                | \$0.00             | 0 *               | \$0.00              | 0            | 0.0              | \$0.00            |
| PHARMACY                                       | 0.00               | 0.*               | \$0.00              | 0            | 0.0              | \$0.00            |
| PHARMACT                                       | \$0.00             | 0 *               | \$0.00              | 0            | 0.0              | \$0.00            |
| PART D - COPAYS                                | \$0.00             | 0 *               | \$0.00              | 0            | 0.0              | \$0.00            |
| PHYSICIAN RELATED                              | \$732.10           | 1 *               | \$732.10            | 48           | 48.0             | \$15.25           |
| PHYSICIAN                                      | \$14.55            | 1                 | \$14.55             | 1            | 1.0              | \$14.55           |
| CLINIC   | \$717.55           | 1                 | \$717.55            | 47           | 47.0             | \$15.27           |
| FAMILY PLANNING                                | \$0.00             | 0                 | \$0.00              | 0            | 0.0              | \$0.00            |
| X-RAY AND LAB                                  | \$0.00             | 0                 | \$0.00              | 0            | 0.0              | \$0.00            |
| NURSE PRACTITIONER PODIATRY                    | \$0.00<br>\$0.00   | 0                 | \$0.00<br>\$0.00    | 0            | 0.0              | \$0.00<br>\$0.00  |
| CRNA SERVICES                                  | \$0.00             | 0                 | \$0.00              | 0            | 0.0              | \$0.00            |
| RURAL HEALTH CLINICS                           | \$0.00             | 0                 | \$0.00              | 0            | 0.0              | \$0.00            |
| CASE MANAGEMENT                                | \$0.00             | 0                 | \$0.00              | 0            | 0.0              | \$0.00            |
| FED QUALIFIED HEALTH CARE                      | \$0.00             | 0                 | \$0.00              | 0            | 0.0              | \$0.00            |
| PSYCHOLOGIST SERVICES                          | \$0.00             | 0                 | \$0.00              | 0            | 0.0              | \$0.00            |
| IN-HOME SERVICES                               | \$0.00             | 0 *               | \$0.00              | 0            | 0.0              | \$0.00            |
| HOME HEALTH SERVICES                           | \$0.00             | 0                 | \$0.00              | 0            | 0.0              | \$0.00            |
| ADULT DAY HEALTH CARE                          | \$0.00             | 0                 | \$0.00              | 0            | 0.0              | \$0.00            |
| AGED AND DISABLED WAIVER                       | \$0.00             | 0                 | \$0.00              | 0            | 0.0              | \$0.00            |
| PERSONAL CARE                                  | \$0.00             | 0                 | \$0.00              | 0            | 0.0              | \$0.00            |
| AIDS WAIVER PHYSICAL DISABLED WAIVER           | \$0.00<br>\$0.00   | 0                 | \$0.00<br>\$0.00    | 0            | 0.0              | \$0.00<br>\$0.00  |
| INDEPENDENT LIVING WAIVER                      | \$0.00             | 0                 | \$0.00              | 0            | 0.0              | \$0.00            |
|  |                    |                   |                     |              |                  |                   |
| REHAB AND SPECIALTY SERVICES                   | \$3.85             | 5 *               | \$0.77              | 10           | 2.0              | \$0.39            |
| AUDIOLOGY SERVICES                             | \$0.00             | 0                 | \$0.00              | 0            | 0.0              | \$0.00            |
| OPTOMETRIC SERVICES DURABLE MEDICAL EQUIPMENT  | \$0.00<br>\$0.00   | 0                 | \$0.00<br>\$0.00    | 0            | 0.0              | \$0.00<br>\$0.00  |
| AMBULANCE SERVICES                             | \$0.00             | 0                 | \$0.00              | 0            | 0.0              | \$0.00            |
| REHABILITATION CENTER                          | \$0.00             | 0                 | \$0.00              | 0            | 0.0              | \$0.00            |
| HOSPICE  | \$0.00             | 0                 | \$0.00              | 0            | 0.0              | \$0.00            |
| NON-EMERGENCY TRANS                            | \$3.85             | 5                 | \$0.77              | 10           | 2.0              | \$0.39            |
| NON-PARTICIPATING PROV COMPREHENSIVE DAY REHAB | \$0.00<br>\$0.00   | 0                 | \$0.00<br>\$0.00    | 0            | 0.0              | \$0.00<br>\$0.00  |
| DISEASE MANAGEMENT                             | \$0.00             | 0                 | \$0.00              | 0            | 0.0              | \$0.00            |
|  |                    |                   |                     |              |                  |                   |
| BUY-IN PREMIUMS                                | \$0.00             | 0 **              | \$0.00              |              |                  |                   |
| PART-A   | \$0.00             | 0                 | \$0.00              |              |                  |                   |
| PART-B   | \$0.00             | 0                 | \$0.00              |              |                  |                   |
| MENTAL HEALTH SERVICES                         | \$43.20            | 1 *               | \$43.20             | 5            | 5.0              | \$8.64            |
| PRIVATE HOME ICF/ID                            | \$0.00             | 0                 | \$0.00              | 0            | 0.0              | *                 |
| ID/DD WAIVER                                   | \$0.00             | 0                 | \$0.00              | 0            | 0.0              |                   |
| PSYCH REHAB-PRIVATE CSTAR - PRIVATE            | \$0.00             | 0                 | \$0.00              | 0            | 0.0              |                   |
| TARGETED CASE MANAGEMENT                       | \$0.00<br>\$43.20  | <u> </u>          | \$0.00<br>\$43.20   | 5            | 0.0<br>5.0       |                   |
| COMMUNITY SUPPORT WAIVER                       | \$0.00             | 0                 | \$0.00              |              | 0.0              |                   |
|  |                    |                   |                     |              |                  |                   |
| STATE INSTITUTIONS                             | \$0.00             | 0 *               | \$0.00              | 0            | 0.0              | \$0.00            |
| ICF/INTELLECTUAL DISABILITIES                  | \$0.00             | 0                 | \$0.00              | 0            | 0.0              |                   |
| MENTAL HOSPITAL PSYCH CARE UNDER AGE 22        | \$0.00<br>\$0.00   | 0                 | \$0.00<br>\$0.00    | 0            | 0.0              |                   |
| PSYCH CARE UNDER AGE 22 PSYCH REHAB-PUBLIC     | \$0.00             | 0                 | \$0.00              | 0            | 0.0              | *                 |
| CSTAR - PUBLIC                                 | \$0.00             | 0                 | \$0.00              | 0            | 0.0              |                   |
| TARGETED CASE MANAGEMENT                       | \$0.00             | 0                 | \$0.00              | 0            | 0.0              |                   |
| FSD CASE MANAGEMENT                            | \$0.00             | 0                 | \$0.00              | 0            | 0.0              | \$0.00            |
| EDEDT SEDVICES                                 | £40.4.00           | 4 +               | M404.00             |              | 1.0              | Φ404 00           |
| EPSDT SERVICES EPSDT SCREENINGS                | \$124.20<br>\$0.00 | 1 *               | \$124.20<br>\$0.00  | 1 0          | 1.0<br>0.0       |                   |
| EPSDT SCREENINGS EPSDT REFERRAL SERVICES       | \$0.00<br>\$124.20 | 1                 | \$0.00<br>\$124.20  | 1            | 1.0              |                   |
| EPSDT TARGETED CASE MGMT                       | \$0.00             | 0                 | \$0.00              | 0            | 0.0              |                   |
| MANAGED CARE PREMIUMS                          | \$0.00             | 0 *               | \$0.00              |              |                  |                   |
|  |                    |                   |                     |              |                  |                   |
| TOTAL  | \$953.99           | 5 *               | \$190.80            |              |                  |                   |

<sup>\*</sup> Unduplicated total.

<sup>\*\*</sup> Recipients are not added to the total.

ELIGIBILITY CATEGORY: TITLE XIX - HDN NUMBER OF ELIGIBLES ENROLLED ON 08/31/16: 13,867

|  |                                |                | COST DED              | LINITE OF           | LINITE DED             | COST DED            |
|--|--------------------------------|----------------|-----------------------|---------------------|------------------------|---------------------|
|  | EXPENDITURES                   | RECIPIENTS     | COST PER<br>RECIPIENT | UNITS OF<br>SERVICE | UNITS PER<br>RECIPIENT | COST PER<br>SERVICE |
| NURSING FACILITIES                               | \$0.00                         | 0 *            | \$0.00                | 0                   | 0.0                    | \$0.00              |
|  |                                |                |                       |                     |                        | •                   |
| HOSPITALS  | \$2,278,501.70                 | 1,299 *        | \$1,754.04            | 8,143               | 6.3                    | \$279.81            |
| INPATIENT  | \$1,801,640.12<br>\$476.861.58 | 258            | \$6,983.10            | 3,364               | 13.0                   | \$535.56            |
| OUTPATIENT                                       | \$470,001.30                   | 1,117          | \$426.91              | 4,779               | 4.3                    | \$99.78             |
| DENTAL SERVICES                                  | \$42,704.24                    | 304 *          | \$140.47              | 1,385               | 4.6                    | \$30.83             |
| PHARMACY   | \$1,874,957.02                 | 5,575 *        | \$336.32              | 18,647              | 3.3                    | \$100.55            |
| PART D - COPAYS                                  | \$7.68                         | 2 *            | \$3.84                | 9                   | 4.5                    | \$0.85              |
| PHYSICIAN RELATED                                | \$661,537.90                   | 2,826 *        | \$234.09              | 20,902              | 7.4                    | \$31.65             |
| PHYSICIAN  | \$4,870.80                     | 61             | \$79.85               | 110                 | 1.8                    | \$44.28             |
| CLINIC   | \$244,824.39                   | 1,311          | \$186.75              | 13,029              | 9.9                    | \$18.79             |
| FAMILY PLANNING                                  | \$35,551.13                    | 383            | \$92.82               | 736                 | 1.9                    | \$48.30             |
| X-RAY AND LAB                                    | \$37,030.09                    | 262            | \$141.34              | 896                 | 3.4                    | \$41.33             |
| NURSE PRACTITIONER                               | \$0.00                         | 0              | \$0.00                | 0                   | 0.0                    | \$0.00              |
| PODIATRY   | \$1,244.39                     | 7              | \$177.77              | 16                  | 2.3                    | \$77.77             |
| CRNA SERVICES                                    | \$0.00                         | 0              | \$0.00                | 0                   | 0.0                    | \$0.00              |
| RURAL HEALTH CLINICS                             | \$115,091.20                   | 673            | \$171.01              | 1,121               | 1.7                    | \$102.67            |
| CASE MANAGEMENT                                  | \$60.00                        | 2              | \$30.00               | 2 470               | 1.0                    | \$30.00             |
| FED QUALIFIED HEALTH CARE PSYCHOLOGIST SERVICES  | \$148,683.11<br>\$74,182.79    | 449<br>336     | \$331.14<br>\$220.78  | 2,478<br>2,514      | 5.5<br>7.5             | \$60.00<br>\$29.51  |
| PSTCHOLOGIST SERVICES                            | \$74,162.79                    | 330            | \$220.78              | 2,514               | 7.5                    | \$29.51             |
| IN-HOME SERVICES                                 | \$1,836.09                     | 5 *            | \$367.22              | 402                 | 80.4                   | \$4.57              |
| HOME HEALTH SERVICES                             | \$1,809.39                     | 4              | \$452.35              | 396                 | 99.0                   | \$4.57              |
| ADULT DAY HEALTH CARE                            | \$0.00                         | 0              | \$0.00                | 0                   | 0.0                    | \$0.00              |
| AGED AND DISABLED WAIVER                         | \$0.00                         | 0              | \$0.00                | 0                   | 0.0                    | \$0.00              |
| PERSONAL CARE                                    | \$26.70                        | 1              | \$26.70               | 6                   | 6.0                    | \$4.45              |
| AIDS WAIVER                                      | \$0.00                         | 0              | \$0.00                | 0                   | 0.0                    | \$0.00              |
| PHYSICAL DISABLED WAIVER                         | \$0.00                         | 0              | \$0.00                | 0                   | 0.0                    | \$0.00              |
| INDEPENDENT LIVING WAIVER                        | \$0.00                         | 0              | \$0.00                | 0                   | 0.0                    | \$0.00              |
| REHAB AND SPECIALTY SERVICES                     | \$139,023.68                   | 14,147 *       | \$9.83                | 26,206              | 1.8                    | \$5.31              |
| AUDIOLOGY SERVICES                               | \$218.06                       | 8              | \$27.26               | 18                  | 2.3                    | \$12.11             |
| OPTOMETRIC SERVICES                              | \$14,175.98                    | 191            | \$74.22               | 693                 | 3.6                    | \$20.46             |
| DURABLE MEDICAL EQUIPMENT                        | \$56,944.82                    | 84             | \$677.91              | 777                 | 9.3                    | \$73.29             |
| AMBULANCE SERVICES                               | \$61,819.28                    | 56             | \$1,103.92            | 2,939               | 52.5                   | \$21.03             |
| REHABILITATION CENTER                            | \$1,032.60                     | 4              | \$258.15              | 102                 | 25.5                   | \$10.12             |
| HOSPICE  | \$0.00                         | 0              | \$0.00                | 0                   | 0.0                    | \$0.00              |
| NON-EMERGENCY TRANS                              | \$4,832.94                     | 14,126         | \$0.34                | 21,677              | 1.5                    | \$0.22              |
| NON-PARTICIPATING PROV                           | \$0.00                         | 0              | \$0.00                | 0                   | 0.0                    | \$0.00              |
| COMPREHENSIVE DAY REHAB DISEASE MANAGEMENT       | \$0.00                         | 0              | \$0.00                | 0                   | 0.0                    | \$0.00              |
| DISEASE MANAGEMENT                               | \$0.00                         | 0              | \$0.00                | 0                   | 0.0                    | \$0.00              |
| BUY-IN PREMIUMS                                  | \$0.00                         | 0 **           | \$0.00                |                     |                        |                     |
| PART-A   | \$0.00                         | 0              | \$0.00                |                     |                        |                     |
| PART-B   | \$0.00                         | 0              | \$0.00                |                     |                        |                     |
| MENTAL HEALTH SERVICES                           | \$2,555,888.54                 | 1,306 *        | \$1,957.04            | 70,377              | E2.0                   | \$36.32             |
| PRIVATE HOME ICF/ID                              | \$0.00                         | 0              | \$0.00                | 70,377              | 53.9<br>0.0            | \$0.00              |
| ID/DD WAIVER                                     | \$1,531,729.17                 | 209            | \$7,328.85            | 15,371              | 73.6                   | \$99.65             |
| PSYCH REHAB-PRIVATE                              | \$646,397.81                   | 647            | \$999.07              | 13,904              | 21.5                   | \$46.49             |
| CSTAR - PRIVATE                                  | \$88,262.13                    | 69             | \$1,279.16            | 6,883               | 99.8                   | \$12.82             |
| TARGETED CASE MANAGEMENT                         | \$259,276.55                   | 587            | \$441.70              | 28,367              | 48.3                   | \$9.14              |
| COMMUNITY SUPPORT WAIVER                         | \$30,222.88                    | 15             | \$2,014.86            | 5,852               | 390.1                  | \$5.16              |
|  | A                              |                | A                     |                     |                        | <b>A.</b>           |
| STATE INSTITUTIONS ICF/INTELLECTUAL DISABILITIES | \$4,008,391.96                 | 1,190 *        | \$3,368.40            | 35,603              | 29.9                   | \$112.59            |
| MENTAL HOSPITAL                                  | \$0.00<br>\$0.00               | 0              | \$0.00<br>\$0.00      | 0                   | 0.0                    | \$0.00<br>\$0.00    |
| PSYCH CARE UNDER AGE 22                          | \$69,708.10                    | 5              | \$13,941.62           | 121                 | 0.0<br>24.2            | \$576.10            |
| PSYCH REHAB-PUBLIC                               | \$0.00                         | 0              | \$0.00                | 0                   | 0.0                    | \$0.00              |
| CSTAR - PUBLIC                                   | \$0.00                         | 0              | \$0.00                | 0                   | 0.0                    | \$0.00              |
| TARGETED CASE MANAGEMENT                         | \$46,854.72                    | 168            | \$278.90              | 5,423               | 32.3                   | \$8.64              |
| FSD CASE MANAGEMENT                              | \$3,891,829.14                 | 1,060          | \$3,671.54            | 30,059              | 28.4                   | \$129.47            |
| EDEDT CEDVICES                                   | Ø4 070 400 00                  | F 4 10 ±       | 0000.00               | 115.000             | 60.5                   | <b>**</b>           |
| EPSDT SERVICES EPSDT SCREENINGS                  | \$1,379,122.00<br>\$33,495.76  | 5,146 *<br>372 | \$268.00<br>\$90.04   | 115,668<br>374      | 22.5<br>1.0            | \$11.92<br>\$89.56  |
| EPSDT SCREENINGS EPSDT REFERRAL SERVICES         | \$33,495.76<br>\$1,275,006.24  | 4,703          | \$90.04<br>\$271.10   | 114,652             | 24.4                   | \$89.56<br>\$11.12  |
| EPSDT TARGETED CASE MGMT                         | \$70,620.00                    | 641            | \$110.17              | 642                 | 1.0                    | \$110.00            |
|  | ψ1 0,020.00                    | JT1            | ψ113.17               | 572                 | 1.0                    | ψ110.00             |
| MANAGED CARE PREMIUMS                            | \$1,618,072.35                 | 10,237 *       | \$158.06              |                     |                        |                     |
| TOTAL  | \$14,560,043.16                | 16,320 *       | \$892.16              |                     |                        |                     |
|  | ,                              | . 0,020        | Ţ00Z0                 |                     |                        |                     |

<sup>\*</sup> Unduplicated total.

<sup>\*\*</sup> Recipients are not added to the total.

ELIGIBILITY CATEGORY: QUALIFIED MEDICARE BENEFICIARY (QMB) NUMBER OF ELIGIBLES ENROLLED ON 08/31/16: 14,494

|  | EXPENDITURES               | RECIPIENTS | COST PER<br>RECIPIENT | UNITS OF<br>SERVICE | UNITS PER<br>RECIPIENT | COST PER<br>SERVICE |
|--|----------------------------|------------|-----------------------|---------------------|------------------------|---------------------|
| NURSING FACILITIES   | \$2,194.62                 | 9 *        | \$243.85              | 214                 | 23.8                   | \$10.26             |
| UCODITAL O   | A400 500 50                | 0.45 *     | <b>*</b> 400 40       | 0.077               |                        | <b>*</b> 40.00      |
| HOSPITALS INPATIENT  | \$103,500.50<br>\$0.00     | 845 *<br>0 | \$122.49<br>\$0.00    | 6,377<br>0          | 7.6<br>0.0             | \$16.23<br>\$0.00   |
| OUTPATIENT   | \$103,500.50               | 845        | \$122.49              | 6,377               | 7.6                    | \$16.23             |
| CONTANENT  | Ψ100,000.00                | 0.10       | Ψ122.10               | 0,011               | 7.0                    | ψ10.20              |
| DENTAL SERVICES  | \$0.00                     | 0 *        | \$0.00                | 0                   | 0.0                    | \$0.00              |
| PHARMACY   | \$2,868.24                 | 27 *       | \$106.23              | 1,310               | 48.5                   | \$2.19              |
| PART D - COPAYS  | \$12,568.37                | 1,853 *    | \$6.78                | 10,038              | 5.4                    | \$1.25              |
|  |                            |            |                       | ·                   |                        |                     |
| PHYSICIAN RELATED  | \$124,964.97               | 1,671 *    | \$74.78               | 15,318              | 9.2                    | \$8.16              |
| PHYSICIAN  | \$3,241.75                 | 50         | \$64.84               | 123                 | 2.5                    | \$26.36             |
| CLINIC<br>FAMILY PLANNING  | \$99,214.72<br>\$73.32     | 1,321<br>3 | \$75.11<br>\$24.44    | 14,047              | 10.6<br>0.7            | \$7.06<br>\$36.66   |
| X-RAY AND LAB  | \$2,441.77                 | 121        | \$20.18               | 418                 | 3.5                    | \$5.84              |
| NURSE PRACTITIONER   | \$13.97                    | 1          | \$13.97               | 1                   | 1.0                    | \$13.97             |
| PODIATRY   | \$2,470.81                 | 100        | \$24.71               | 171                 | 1.7                    | \$14.45             |
| CRNA SERVICES  | \$0.00                     | 0          | \$0.00                | 0                   | 0.0                    | \$0.00              |
| RURAL HEALTH CLINICS   | \$15,532.09                | 330        | \$47.07               | 456                 | 1.4                    | \$34.06             |
| CASE MANAGEMENT  | \$0.00                     | 0          | \$0.00                | 0                   | 0.0                    | \$0.00              |
| FED QUALIFIED HEALTH CARE  | \$678.32                   | 21         | \$32.30               | 30                  | 1.4                    | \$22.61             |
| PSYCHOLOGIST SERVICES  | \$1,298.22                 | 24         | \$54.09               | 70                  | 2.9                    | \$18.55             |
| IN-HOME SERVICES   | \$0.00                     | 0 *        | \$0.00                | 0                   | 0.0                    | \$0.00              |
| HOME HEALTH SERVICES   | \$0.00                     | 0          | \$0.00                | 0                   | 0.0                    | \$0.00              |
| ADULT DAY HEALTH CARE  | \$0.00                     | 0          | \$0.00                | 0                   | 0.0                    | \$0.00              |
| AGED AND DISABLED WAIVER   | \$0.00                     | 0          | \$0.00                | 0                   | 0.0                    | \$0.00              |
| PERSONAL CARE  | \$0.00                     | 0          | \$0.00                | 0                   | 0.0                    | \$0.00              |
| AIDS WAIVER  | \$0.00                     | 0          | \$0.00                | 0                   | 0.0                    | \$0.00              |
| PHYSICAL DISABLED WAIVER INDEPENDENT LIVING WAIVER   | \$0.00<br>\$0.00           | 0          | \$0.00<br>\$0.00      | 0                   | 0.0                    | \$0.00<br>\$0.00    |
| Was a subject to the subject tof the subject to the subject to the subject to the subject to the | φ0.00                      | ů          | φ0.00                 | Ü                   | 0.0                    | Ψ0.00               |
| REHAB AND SPECIALTY SERVICES   | \$31,496.60                | 432 *      | \$72.91               | 11,650              | 27.0                   | \$2.70              |
| AUDIOLOGY SERVICES   | \$7.19                     | 1          | \$7.19                | 1                   | 1.0                    | \$7.19              |
| OPTOMETRIC SERVICES  | \$1,795.07                 | 48         | \$37.40               | 72                  | 1.5                    | \$24.93             |
| DURABLE MEDICAL EQUIPMENT AMBULANCE SERVICES   | \$16,000.42<br>\$13,413.74 | 312<br>73  | \$51.28<br>\$183.75   | 10,105<br>1,454     | 32.4<br>19.9           | \$1.58<br>\$9.23    |
| REHABILITATION CENTER  | \$170.79                   | 2          | \$85.40               | 1,454               | 4.0                    | \$21.35             |
| HOSPICE  | \$0.00                     | 0          | \$0.00                | 0                   | 0.0                    | \$0.00              |
| NON-EMERGENCY TRANS  | \$0.00                     | 0          | \$0.00                | 0                   | 0.0                    | \$0.00              |
| NON-PARTICIPATING PROV   | \$109.39                   | 5          | \$21.88               | 10                  | 2.0                    | \$10.94             |
| COMPREHENSIVE DAY REHAB  | \$0.00                     | 0          | \$0.00                | 0                   | 0.0                    | \$0.00              |
| DISEASE MANAGEMENT   | \$0.00                     | 0          | \$0.00                | 0                   | 0.0                    | \$0.00              |
| BUY-IN PREMIUMS  | \$6,812,578.70             | 51,479 **  | \$132.34              |                     |                        |                     |
| PART-A   | \$330,531.00               | 715        | \$462.28              |                     |                        |                     |
| PART-B   | \$6,482,047.70             | 50,764     | \$127.69              |                     |                        |                     |
| MENTAL HEALTH SERVICES   | \$0.00                     | 0 *        | \$0.00                | 0                   | 0.0                    | \$0.00              |
| PRIVATE HOME ICF/ID  | \$0.00                     | 0          | \$0.00                | 0                   | 0.0                    | \$0.00              |
| ID/DD WAIVER   | \$0.00                     | 0          | \$0.00                | 0                   | 0.0                    | \$0.00              |
| PSYCH REHAB-PRIVATE  | \$0.00                     | 0          | \$0.00                | 0                   | 0.0                    | \$0.00              |
| CSTAR - PRIVATE  | \$0.00                     | 0          | \$0.00                | 0                   | 0.0                    | \$0.00              |
| TARGETED CASE MANAGEMENT   | \$0.00                     | 0          | \$0.00                | 0                   | 0.0                    | \$0.00              |
| COMMUNITY SUPPORT WAIVER   | \$0.00                     | 0          | \$0.00                | 0                   | 0.0                    | \$0.00              |
| STATE INSTITUTIONS   | \$0.00                     | 0 *        | \$0.00                | 0                   | 0.0                    | \$0.00              |
| ICF/INTELLECTUAL DISABILITIES  | \$0.00                     | 0          | \$0.00                | 0                   | 0.0                    | \$0.00              |
| MENTAL HOSPITAL  | \$0.00                     | 0          | \$0.00                | 0                   | 0.0                    | \$0.00              |
| PSYCH CARE UNDER AGE 22  | \$0.00                     | 0          | \$0.00                | 0                   | 0.0                    | \$0.00              |
| PSYCH REHAB-PUBLIC   | \$0.00                     | 0          | \$0.00                | 0                   | 0.0                    | \$0.00              |
| CSTAR - PUBLIC   | \$0.00                     | 0          | \$0.00                | 0                   | 0.0                    | \$0.00              |
| TARGETED CASE MANAGEMENT FSD CASE MANAGEMENT   | \$0.00<br>\$0.00           | 0          | \$0.00<br>\$0.00      | 0                   | 0.0                    | \$0.00<br>\$0.00    |
|  |                            |            |                       |                     |                        |                     |
| EPSDT SERVICES   | \$903.78                   | 7 *        | \$129.11              | 116                 | 16.6                   | \$7.79              |
| EPSDT SCREENINGS   | \$0.00                     | 0          | \$0.00                | 0                   | 0.0                    | \$0.00              |
| EPSDT REFERRAL SERVICES  | \$903.78                   | 7          | \$129.11<br>\$0.00    | 116                 | 16.6                   | \$7.79              |
| EPSDT TARGETED CASE MGMT   | \$0.00                     | 0          | \$0.00                | 0                   | 0.0                    | \$0.00              |
| MANAGED CARE PREMIUMS  | \$0.00                     | 0 *        | \$0.00                |                     |                        |                     |
| TOTAL  | \$7,091,075.78             | 3,122 *    | \$2,271.32            |                     |                        |                     |
|  | ψ.,ουι,οιο.ιο              | 0,122      | ΨΖ,Ζ11.0Ζ             |                     |                        |                     |

<sup>\*</sup> Unduplicated total.

<sup>\*\*</sup> Recipients are not added to the total.

ELIGIBILITY CATEGORY: DYS - GENERAL REVENUE NUMBER OF ELIGIBLES ENROLLED ON 08/31/16: 159

|   | EXPENDITURES         | RECIPIENTS    | COST PER<br>RECIPIENT | UNITS OF<br>SERVICE | UNITS PER<br>RECIPIENT | COST PER<br>SERVICE |
|---|----------------------|---------------|-----------------------|---------------------|------------------------|---------------------|
| NURSING FACILITIES                              | \$0.00               | 0 *           | \$0.00                | 0                   | 0.0                    | \$0.00              |
|   |                      |               |                       |                     |                        |                     |
| HOSPITALS                                       | \$18,267.15          | 14 *          | \$1,304.80            | 67                  | 4.8                    | \$272.64            |
| INPATIENT                                       | \$13,444.91          | 2             | \$6,722.46            | 19                  | 9.5                    | \$707.63            |
| OUTPATIENT                                      | \$4,822.24           | 12            | \$401.85              | 48                  | 4.0                    | \$100.46            |
| DENTAL SERVICES                                 | \$937.98             | 3 *           | \$312.66              | 14                  | 4.7                    | \$67.00             |
| PHARMACY  | \$29,839.09          | 111 *         | \$268.82              | 326                 | 2.9                    | \$91.53             |
| PART D - COPAYS                                 | \$0.00               | 0 *           | \$0.00                | 0                   | 0.0                    | \$0.00              |
| PHYSICIAN RELATED                               | \$9.392.95           | 40 *          | \$234.82              | 217                 | 5.4                    | \$43.29             |
| PHYSICIAN                                       | \$0.00               | 0             | \$0.00                | 0                   | 0.0                    | \$0.00              |
| CLINIC  | \$2,006.50           | 14            | \$143.32              | 36                  | 2.6                    | \$55.74             |
| FAMILY PLANNING                                 | \$0.00               | 0             | \$0.00                | 0                   | 0.0                    | \$0.00              |
| X-RAY AND LAB                                   | \$2,102.25           | 15            | \$140.15              | 105                 | 7.0                    | \$20.02             |
| NURSE PRACTITIONER                              | \$0.00               | 0             | \$0.00                | 0                   | 0.0                    | \$0.00              |
| PODIATRY  | \$0.00               | 0             | \$0.00                | 0                   | 0.0                    | \$0.00              |
| CRNA SERVICES                                   | \$0.00               | 0             | \$0.00                | 0                   | 0.0                    | \$0.00              |
| RURAL HEALTH CLINICS                            | \$3,599.76           | 10            | \$359.98              | 34                  | 3.4                    | \$105.88            |
| CASE MANAGEMENT                                 | \$0.00               | 0             | \$0.00                | 0                   | 0.0                    | \$0.00              |
| FED QUALIFIED HEALTH CARE PSYCHOLOGIST SERVICES | \$0.00<br>\$1.684.44 | <u>0</u><br>5 | \$0.00<br>\$336.89    | 0<br>42             | 0.0<br>8.4             | \$0.00<br>\$40.11   |
| . GTGHGEGGIGT GERVICES                          | ψ1,004.44            | J             | φ330.89               | 42                  | 0.4                    | φ40.11              |
| IN-HOME SERVICES                                | \$0.00               | 0 *           | \$0.00                | 0                   | 0.0                    | \$0.00              |
| HOME HEALTH SERVICES                            | \$0.00               | 0             | \$0.00                | 0                   | 0.0                    | \$0.00              |
| ADULT DAY HEALTH CARE                           | \$0.00               | 0             | \$0.00                | 0                   | 0.0                    | \$0.00              |
| AGED AND DISABLED WAIVER                        | \$0.00               | 0             | \$0.00                | 0                   | 0.0                    | \$0.00              |
| PERSONAL CARE                                   | \$0.00               | 0             | \$0.00                | 0                   | 0.0                    | \$0.00              |
| AIDS WAIVER PHYSICAL DISABLED WAIVER            | \$0.00<br>\$0.00     | 0             | \$0.00<br>\$0.00      | 0                   | 0.0                    | \$0.00<br>\$0.00    |
| INDEPENDENT LIVING WAIVER                       | \$0.00               | 0             | \$0.00                | 0                   | 0.0                    | \$0.00              |
| INDET ENDERT EIVING WAVELY                      | φ0.00                |               | ψ0.00                 |                     | 0.0                    | ψ0.00               |
| REHAB AND SPECIALTY SERVICES                    | \$0.00               | 0 *           | \$0.00                | 0                   | 0.0                    | \$0.00              |
| AUDIOLOGY SERVICES                              | \$0.00               | 0             | \$0.00                | 0                   | 0.0                    | \$0.00              |
| OPTOMETRIC SERVICES                             | \$0.00               | 0             | \$0.00                | 0                   | 0.0                    | \$0.00              |
| DURABLE MEDICAL EQUIPMENT                       | \$0.00               | 0             | \$0.00                | 0                   | 0.0                    | \$0.00              |
| AMBULANCE SERVICES                              | \$0.00               | 0             | \$0.00                | 0                   | 0.0                    | \$0.00              |
| REHABILITATION CENTER HOSPICE                   | \$0.00               | 0             | \$0.00                | 0                   | 0.0                    | \$0.00              |
| NON-EMERGENCY TRANS                             | \$0.00<br>\$0.00     | 0             | \$0.00<br>\$0.00      | 0                   | 0.0                    | \$0.00<br>\$0.00    |
| NON-PARTICIPATING PROV                          | \$0.00               | 0             | \$0.00                | 0                   | 0.0                    | \$0.00              |
| COMPREHENSIVE DAY REHAB                         | \$0.00               | 0             | \$0.00                | 0                   | 0.0                    | \$0.00              |
| DISEASE MANAGEMENT                              | \$0.00               | 0             | \$0.00                | 0                   | 0.0                    | \$0.00              |
| BUY-IN PREMIUMS                                 | \$0.00               | 0 **          | \$0.00                |                     |                        |                     |
| PART-A  | \$0.00               | 0             | \$0.00                |                     |                        |                     |
| PART-B  | \$0.00               | 0             | \$0.00                |                     |                        |                     |
|   |                      |               |                       |                     |                        |                     |
| MENTAL HEALTH SERVICES                          | \$0.00               | 0 *           | \$0.00                |                     |                        |                     |
| PRIVATE HOME ICF/ID                             | \$0.00               | 0             | \$0.00                |                     | 0.0                    | \$0.00              |
| ID/DD WAIVER                                    | \$0.00               | 0             | \$0.00                |                     | 0.0                    | \$0.00              |
| PSYCH REHAB-PRIVATE CSTAR - PRIVATE             | \$0.00<br>\$0.00     | 0             | \$0.00<br>\$0.00      |                     | 0.0                    | \$0.00<br>\$0.00    |
| TARGETED CASE MANAGEMENT                        | \$0.00               | 0             | \$0.00                |                     | 0.0                    | \$0.00              |
| COMMUNITY SUPPORT WAIVER                        | \$0.00               | 0             | \$0.00                |                     | 0.0                    | \$0.00              |
|   |                      |               |                       |                     |                        |                     |
| STATE INSTITUTIONS                              | \$0.00               | 0 *           | \$0.00                | 0                   | 0.0                    | \$0.00              |
| ICF/INTELLECTUAL DISABILITIES                   | \$0.00               | 0             | \$0.00                |                     | 0.0                    | \$0.00              |
| MENTAL HOSPITAL                                 | \$0.00               | 0             | \$0.00                |                     | 0.0                    | \$0.00              |
| PSYCH CARE UNDER AGE 22 PSYCH REHAB-PUBLIC      | \$0.00<br>\$0.00     | 0             | \$0.00<br>\$0.00      |                     | 0.0                    | \$0.00<br>\$0.00    |
| CSTAR - PUBLIC                                  | \$0.00               | 0             | \$0.00                |                     | 0.0                    | \$0.00              |
| TARGETED CASE MANAGEMENT                        | \$0.00               | 0             | \$0.00                | 0                   | 0.0                    | \$0.00              |
| FSD CASE MANAGEMENT                             | \$0.00               | 0             | \$0.00                | 0                   | 0.0                    | \$0.00              |
|   |                      |               |                       |                     |                        |                     |
| EPSDT SERVICES                                  | \$5,133.70           | 68 *          | \$75.50               | 146                 | 2.2                    | \$35.16             |
| EPSDT SCREENINGS                                | \$123.62             | 2             | \$61.81               | 2                   | 1.0                    | \$61.81             |
| EPSDT REFERRAL SERVICES                         | \$5,010.08           | 67            | \$74.78               | 144                 | 2.2                    | \$34.79             |
| EPSDT TARGETED CASE MGMT                        | \$0.00               | 0             | \$0.00                | 0                   | 0.0                    | \$0.00              |
| MANAGED CARE PREMIUMS                           | \$19,202.69          | 148 *         | \$129.75              |                     |                        |                     |
| TOTAL   | \$82,773.56          | 198 *         | \$418.05              |                     |                        |                     |
|   |                      |               | ,,                    |                     |                        |                     |

<sup>\*</sup> Unduplicated total.

<sup>\*\*</sup> Recipients are not added to the total.

ELIGIBILITY CATEGORY: MO HEALTHNET FOR PREGNANT WOMEN (POVERTY) NUMBER OF ELIGIBLES ENROLLED ON 08/31/16: 15,055

|   |                             |              | COST PER             | UNITS OF      | UNITS PER   | COST PER             |
|---|-----------------------------|--------------|----------------------|---------------|-------------|----------------------|
|   | EXPENDITURES                | RECIPIENTS   | RECIPIENT            | SERVICE       | RECIPIENT   | SERVICE              |
| NURSING FACILITIES                                | \$0.00                      | 0 *          | \$0.00               | 0             | 0.0         | \$0.00               |
| HOSPITALS   | \$2,556,847.74              | 4,151 *      | \$615.96             | 25,686        | 6.2         | \$99.54              |
| INPATIENT   | \$1,350,152.19              | 585          | \$2,307.95           | 1,764         | 3.0         | \$765.39             |
| OUTPATIENT  | \$1,206,695.55              | 3,879        | \$311.08             | 23,922        | 6.2         | \$50.44              |
|   |                             |              | ·                    |               |             |                      |
| DENTAL SERVICES                                   | \$28,841.80                 | 105 *        | \$274.68             | 527           | 5.0         | \$54.73              |
| PHARMACY  | \$920,246.44                | 5.981 *      | \$153.86             | 12,872        | 2.2         | \$71.49              |
| THANNACI  | ψ920,240.44                 | 3,901        | ψ100.00              | 12,072        | 2.2         | ψ7 1. <del>4</del> 9 |
| PART D - COPAYS                                   | \$162.95                    | 67 *         | \$2.43               | 254           | 3.8         | \$0.64               |
|   |                             |              |                      |               |             |                      |
| PHYSICIAN RELATED                                 | \$1,722,397.12              | 6,059 *      | \$284.27             | 82,636        | 13.6        | \$20.84              |
| PHYSICIAN<br>CLINIC                               | \$61,865.72<br>\$741,759.72 | 167<br>3,743 | \$370.45<br>\$198.17 | 452<br>65,554 | 2.7<br>17.5 | \$136.87<br>\$11.32  |
| FAMILY PLANNING                                   | \$240,188.94                | 1,056        | \$227.45             | 5,544         | 5.3         | \$43.32              |
| X-RAY AND LAB                                     | \$168,212.10                | 1,307        | \$128.70             |               | 4.4         | \$29.21              |
| NURSE PRACTITIONER                                | \$0.00                      | 0            | \$0.00               | 0,700         | 0.0         | \$0.00               |
| PODIATRY  | \$771.05                    | 7            | \$110.15             | 6             | 0.9         | \$128.51             |
| CRNA SERVICES                                     | \$0.00                      | 0            | \$0.00               | 0             | 0.0         | \$0.00               |
| RURAL HEALTH CLINICS                              | \$154,978.23                | 827          | \$187.40             | 1,611         | 2.0         | \$96.20              |
| CASE MANAGEMENT                                   | \$8,114.02                  | 271          | \$29.94              | 304           | 1.1         | \$26.69              |
| FED QUALIFIED HEALTH CARE                         | \$345,735.49                | 945          | \$365.86             | 3,383         | 3.6         | \$102.20             |
| PSYCHOLOGIST SERVICES                             | \$771.85                    | 15           | \$51.46              | 23            | 1.5         | \$33.56              |
| IN-HOME SERVICES                                  | \$21,457.18                 | 20 *         | \$1,072.86           | 4,857         | 242.9       | \$4.42               |
| HOME HEALTH SERVICES                              | \$4,116.27                  | 6            | \$686.05             | 530           | 88.3        | \$7.77               |
| ADULT DAY HEALTH CARE                             | \$0.00                      | 0            | \$0.00               | 0             | 0.0         | \$0.00               |
| AGED AND DISABLED WAIVER                          | \$0.00                      | 0            | \$0.00               | 0             | 0.0         | \$0.00               |
| PERSONAL CARE                                     | \$17,340.91                 | 14           | \$1,238.64           | 4,327         | 309.1       | \$4.01               |
| AIDS WAIVER                                       | \$0.00                      | 0            | \$0.00               | 0             | 0.0         | \$0.00               |
| PHYSICAL DISABLED WAIVER                          | \$0.00                      | 0            | \$0.00               | 0             | 0.0         | \$0.00               |
| INDEPENDENT LIVING WAIVER                         | \$0.00                      | 0            | \$0.00               | 0             | 0.0         | \$0.00               |
| REHAB AND SPECIALTY SERVICES                      | \$82,548.40                 | 17.522 *     | \$4.71               | 41,841        | 2.4         | \$1.97               |
| AUDIOLOGY SERVICES                                | \$40.50                     | 17,322       | \$40.50              | 3             | 3.0         | \$13.50              |
| OPTOMETRIC SERVICES                               | \$6,437.26                  | 88           | \$73.15              | 299           | 3.4         | \$21.53              |
| DURABLE MEDICAL EQUIPMENT                         | \$10,227.40                 | 46           | \$222.33             | 1,146         | 24.9        | \$8.92               |
| AMBULANCE SERVICES                                | \$59,179.80                 | 87           | \$680.23             | 2,163         | 24.9        | \$27.36              |
| REHABILITATION CENTER                             | \$0.00                      | 0            | \$0.00               | 0             | 0.0         | \$0.00               |
| HOSPICE   | \$0.00                      | 0            | \$0.00               | 0             | 0.0         | \$0.00               |
| NON-EMERGENCY TRANS                               | \$6,513.45                  | 17,499       | \$0.37               | 38,222        | 2.2         | \$0.17               |
| NON-PARTICIPATING PROV COMPREHENSIVE DAY REHAB    | \$0.00<br>\$0.00            | 0            | \$0.00<br>\$0.00     | 0             | 0.0         | \$0.00<br>\$0.00     |
| DISEASE MANAGEMENT                                | \$149.99                    | 6            | \$25.00              | 8             | 1.3         | \$18.75              |
| BIOLING WINTER CEMELYT                            | ψ1+3.33                     |              | Ψ20.00               |               | 1.0         | ψ10.70               |
| BUY-IN PREMIUMS                                   | \$0.00                      | 0 **         | \$0.00               |               |             |                      |
| PART-A  | \$0.00                      | 0            | \$0.00               |               |             |                      |
| PART-B  | \$0.00                      | 0            | \$0.00               |               |             |                      |
| MENTAL HEALTH SERVICES                            | PC0 272 0F                  | 400 *        | \$555.87             | 4.500         | 27.4        | ¢14.00               |
| PRIVATE HOME ICF/ID                               | \$68,372.05<br>\$0.00       | 123 *<br>0   | \$0.00               |               | 37.1<br>0.0 | \$14.99<br>\$0.00    |
| ID/DD WAIVER                                      | \$0.00                      | 0            | \$0.00               |               | 0.0         | \$0.00               |
| PSYCH REHAB-PRIVATE                               | \$33,234.48                 | 59           | \$563.30             |               | 23.3        | \$24.15              |
| CSTAR - PRIVATE                                   | \$26,350.33                 | 54           | \$487.97             |               | 40.2        | \$12.13              |
| TARGETED CASE MANAGEMENT                          | \$8,787.24                  | 14           | \$627.66             | 1,013         | 72.4        | \$8.67               |
| COMMUNITY SUPPORT WAIVER                          | \$0.00                      | 0            | \$0.00               | 0             | 0.0         | \$0.00               |
| OTATE MOTITIVE CASE                               | 0-1-15                      | = ,          | <b>****</b>          |               | 16 =        | <b>*</b>             |
| STATE INSTITUTIONS  ICF/INTELLECTUAL DISABILITIES | \$717.12                    | 5 *          | \$143.42             | 83            | 16.6        | \$8.64               |
| MENTAL HOSPITAL                                   | \$0.00<br>\$0.00            | 0            | \$0.00<br>\$0.00     |               | 0.0         | \$0.00<br>\$0.00     |
| PSYCH CARE UNDER AGE 22                           | \$0.00                      | 0            | \$0.00               |               |             | \$0.00               |
| PSYCH REHAB-PUBLIC                                | \$0.00                      | 0            | \$0.00               |               | 0.0         | \$0.00               |
| CSTAR - PUBLIC                                    | \$0.00                      | 0            | \$0.00               |               |             | \$0.00               |
| TARGETED CASE MANAGEMENT                          | \$717.12                    | 5            | \$143.42             |               | 16.6        | \$8.64               |
| FSD CASE MANAGEMENT                               | \$0.00                      | 0            | \$0.00               | 0             | 0.0         | \$0.00               |
| EDODE OF DVICES                                   | #00 440 01                  | 200 ±        | 004.50               | =00           |             | 040.40               |
| EPSDT SERVICES                                    | \$30,446.81<br>\$0.00       | 322 *<br>0   | \$94.56<br>\$0.00    |               | 2.2<br>0.0  | \$43.13<br>\$0.00    |
| EPSDT SCREENINGS EPSDT REFERRAL SERVICES          | \$30,446.81                 | 322          | \$0.00<br>\$94.56    |               | 2.2         | \$0.00<br>\$43.13    |
| EPSDT TARGETED CASE MGMT                          | \$0.00                      | 0            | \$0.00               |               |             |                      |
|   | ψ0.00                       | ŭ            | Ψ0.00                |               | 3.0         | ψ5.50                |
| MANAGED CARE PREMIUMS                             | \$5,359,239.23              | 15,756 *     | \$340.14             |               |             |                      |
|   |                             |              |                      |               |             |                      |
| TOTAL   | \$10,791,276.84             | 23,645 *     | \$456.39             |               |             |                      |

<sup>\*</sup> Unduplicated total.

<sup>\*\*</sup> Recipients are not added to the total.

ELIGIBILITY CATEGORY: MO HEALTHNET FOR CHILDREN NUMBER OF ELIGIBLES ENROLLED ON 08/31/16: 379,596

|   |                                  |                 | COST PER               | UNITS OF         | LIMITE DEDI            | COST PER            |
|---|----------------------------------|-----------------|------------------------|------------------|------------------------|---------------------|
|   | EXPENDITURES                     | RECIPIENTS      | RECIPIENT              | SERVICE          | UNITS PER<br>RECIPIENT | SERVICE             |
| NURSING FACILITIES                              | \$2,387.40                       | 1 *             | \$2,387.40             | 1                | 1.0                    | \$2,387.40          |
| USOPITAL O                                      | A40.004.050.00                   | 40.400 *        | A=00=0                 |                  | 1.0                    | <b>*</b>            |
| HOSPITALS                                       | \$12,901,653.32                  | 16,132 *        | \$799.76               | 77,576           | 4.8                    | \$166.31            |
| INPATIENT OUTPATIENT                            | \$7,947,349.11<br>\$4,954,304.21 | 1,478<br>15,105 | \$5,377.10<br>\$327.99 | 14,595<br>62,981 | 9.9<br>4.2             | \$544.53<br>\$78.66 |
| OUTPATIENT                                      | \$4,954,504.21                   | 15,105          | φ321.99                | 62,961           | 4.2                    | Ψ70.00              |
| DENTAL SERVICES                                 | \$509,961.02                     | 3,472 *         | \$146.88               | 15,267           | 4.4                    | \$33.40             |
| PHARMACY  | \$13,867,944.12                  | 67,834 *        | \$204.44               | 132,575          | 2.0                    | \$104.60            |
| PART D - COPAYS                                 | \$24.78                          | 8 *             | \$3.10                 | 32               | 4.0                    | \$0.77              |
| PHYSICIAN RELATED                               | \$5,262,095,69                   | 29,106 *        | \$180.79               | 181,079          | 6.2                    | \$29.06             |
| PHYSICIAN                                       | \$53,896.07                      | 537             | \$100.73               | 853              | 1.6                    | \$63.18             |
| CLINIC  | \$1,892,471.15                   | 11,727          | \$161.38               | 125,595          | 10.7                   | \$15.07             |
| FAMILY PLANNING                                 | \$279,827.22                     | 4,023           | \$69.56                | 5,261            | 1.3                    | \$53.19             |
| X-RAY AND LAB                                   | \$177,876.02                     | 2,692           | \$66.08                | 7,058            | 2.6                    | \$25.20             |
| NURSE PRACTITIONER                              | \$0.00                           | 0               | \$0.00                 | 0                | 0.0                    | \$0.00              |
| PODIATRY  | \$13,049.59                      | 145             | \$90.00                | 252              | 1.7                    | \$51.78             |
| CRNA SERVICES                                   | \$0.00                           | 0               | \$0.00                 | 0                | 0.0                    | \$0.00              |
| RURAL HEALTH CLINICS                            | \$1,235,711.83                   | 8,678           | \$142.40               | 13,480           | 1.5                    | \$91.67             |
| CASE MANAGEMENT                                 | \$114.92                         | 6               | \$19.15                | 6                | 1.0                    | \$19.15             |
| FED QUALIFIED HEALTH CARE PSYCHOLOGIST SERVICES | \$1,530,869.19<br>\$78,279.70    | 5,373<br>509    | \$284.92<br>\$153.79   | 26,088<br>2,486  | 4.9<br>4.9             | \$58.68<br>\$31.49  |
| PSTCHOLOGIST SERVICES                           | \$76,279.70                      | 509             | \$153.79               | 2,400            | 4.9                    | <b>\$31.49</b>      |
| IN-HOME SERVICES                                | \$9,095.69                       | 22 *            | \$413.44               | 1,865            | 84.8                   | \$4.88              |
| HOME HEALTH SERVICES                            | \$4.516.85                       | 18              | \$250.94               | 640              | 35.6                   | \$7.06              |
| ADULT DAY HEALTH CARE                           | \$521.92                         | 1               | \$521.92               | 224              | 224.0                  | \$2.33              |
| AGED AND DISABLED WAIVER                        | \$0.00                           | 0               | \$0.00                 | 0                | 0.0                    | \$0.00              |
| PERSONAL CARE                                   | \$4,056.92                       | 3               | \$1,352.31             | 1,001            | 333.7                  | \$4.05              |
| AIDS WAIVER                                     | \$0.00                           | 0               | \$0.00                 | 0                | 0.0                    | \$0.00              |
| PHYSICAL DISABLED WAIVER                        | \$0.00                           | 0               | \$0.00                 | 0                | 0.0                    | \$0.00              |
| INDEPENDENT LIVING WAIVER                       | \$0.00                           | 0               | \$0.00                 | 0                | 0.0                    | \$0.00              |
| DELLAD AND ODEOLAL TV OFFICEO                   | <b>#</b> 004 000 07              | 004.044.*       | 00.54                  | 047.745          | 4.0                    | <b>#4.50</b>        |
| REHAB AND SPECIALTY SERVICES AUDIOLOGY SERVICES | \$981,882.27                     | 391,641 *       | \$2.51                 | 617,745          | 1.6                    | \$1.59              |
| OPTOMETRIC SERVICES                             | \$2,396.07<br>\$166,394.89       | 71<br>2,344     | \$33.75<br>\$70.99     | 429<br>7,854     | 6.0<br>3.4             | \$5.59<br>\$21.19   |
| DURABLE MEDICAL EQUIPMENT                       | \$277,978.56                     | 834             | \$333.31               | 5,617            | 6.7                    | \$49.49             |
| AMBULANCE SERVICES                              | \$402,237.79                     | 399             | \$1,008.11             | 17,592           | 44.1                   | \$22.86             |
| REHABILITATION CENTER                           | \$1,775.10                       | 8               | \$221.89               | 173              | 21.6                   | \$10.26             |
| HOSPICE   | \$21,735.41                      | 3               | \$7,245.14             | 125              | 41.7                   | \$173.88            |
| NON-EMERGENCY TRANS                             | \$109,364.45                     | 391,560         | \$0.28                 | 585,955          | 1.5                    | \$0.19              |
| NON-PARTICIPATING PROV                          | \$0.00                           | 0               | \$0.00                 | 0                | 0.0                    | \$0.00              |
| COMPREHENSIVE DAY REHAB                         | \$0.00                           | 0               | \$0.00                 | 0                | 0.0                    | \$0.00              |
| DISEASE MANAGEMENT                              | \$0.00                           | 0               | \$0.00                 | 0                | 0.0                    | \$0.00              |
| BUY-IN PREMIUMS                                 | \$0.00                           | 0 **            | \$0.00                 |                  |                        |                     |
| PART-A  | \$0.00                           | 0               | \$0.00                 |                  |                        |                     |
| PART-B  | \$0.00                           | 0               | \$0.00                 |                  |                        |                     |
| MENTAL LIEALTH CERVICES                         | ₽0 007 F0F 7F                    | 4.400 *         | ФСОО ОО                | 405.000          | 20.4                   | <b>#47.00</b>       |
| PRIVATE HOME ICF/ID                             | \$2,907,505.75<br>\$0.00         | 4,190 *<br>0    | \$693.92<br>\$0.00     | 165,226<br>0     | 39.4<br>0.0            | \$17.60<br>\$0.00   |
| ID/DD WAIVER                                    | \$234,770.73                     | 165             | \$1.422.85             | 25,105           | 152.2                  | \$9.35              |
| PSYCH REHAB-PRIVATE                             | \$1,887,400.14                   | 2,547           | \$741.03               | 51,800           | 20.3                   | \$36.44             |
| CSTAR - PRIVATE                                 | \$274,929.44                     | 244             | \$1,126.76             | 20,113           | 82.4                   | \$13.67             |
| TARGETED CASE MANAGEMENT                        | \$377.572.73                     | 1,472           | \$256.50               | 42,985           | 29.2                   | \$8.78              |
| COMMUNITY SUPPORT WAIVER                        | \$132,832.71                     | 61              | \$2,177.59             | 25,223           | 413.5                  | \$5.27              |
|   |                                  |                 |                        |                  |                        | ·                   |
| STATE INSTITUTIONS                              | \$292,947.83                     | 454 *           | \$645.26               | 11,866           | 26.1                   | \$24.69             |
| ICF/INTELLECTUAL DISABILITIES                   | \$0.00                           | 0               | \$0.00                 | 0                | 0.0                    | \$0.00              |
| MENTAL HOSPITAL                                 | \$0.00                           | 0               | \$0.00                 | 0                | 0.0                    | \$0.00              |
| PSYCH CARE UNDER AGE 22                         | \$183,775.90                     | 15              | \$12,251.73            | 319              | 21.3                   | \$576.10            |
| PSYCH REHAB-PUBLIC                              | \$0.00                           | 0               | \$0.00                 | 0                | 0.0                    | \$0.00              |
| CSTAR - PUBLIC TARGETED CASE MANAGEMENT         | \$0.00<br>\$98,668.80            | 434             | \$0.00<br>\$227.35     | 11,420           | 0.0<br>26.3            | \$0.00<br>\$8.64    |
| FSD CASE MANAGEMENT                             | \$10,503.13                      | 6               | \$227.35<br>\$1,750.52 | 11,420           | 21.2                   | \$8.64<br>\$82.70   |
| EPSDT SERVICES                                  | \$4,450,090.78                   | 27,522 *        | \$161.69               | 396,999          | 14.4                   | \$11.21             |
| EPSDT SERVICES  EPSDT SCREENINGS                | \$4,450,090.78<br>\$532,065.83   | 5,936           | \$89.63                | 6,241            | 14.4                   | \$11.21<br>\$85.25  |
| EPSDT SCREENINGS EPSDT REFERRAL SERVICES        | \$3,918,024.95                   | 25,455          | \$153.92               | 390,758          | 15.4                   | \$10.03             |
| EPSDT TARGETED CASE MGMT                        | \$0.00                           | 25,455          | \$0.00                 | 390,738          | 0.0                    | \$0.00              |
|   |                                  |                 |                        | Ŭ                | 0.0                    | Ψ0.00               |
| MANAGED CARE PREMIUMS                           | \$54,463,375.21                  | 267,988 *       | \$203.23               |                  |                        |                     |
| TOTAL   | \$95,648,963.86                  | 403,369 *       | \$237.13               |                  |                        |                     |
|   |                                  |                 |                        |                  |                        |                     |

<sup>\*</sup> Unduplicated total.

<sup>\*\*</sup> Recipients are not added to the total.

ELIGIBILITY CATEGORY: PRESUMPTIVE ELIGIBILITY NUMBER OF ELIGIBLES ENROLLED ON 08/31/16: 517

|  |                           |            | COST PER            | UNITS OF   | UNITS PER  | COST PER            |
|--|---------------------------|------------|---------------------|------------|------------|---------------------|
|  | EXPENDITURES              | RECIPIENTS | RECIPIENT           | SERVICE    | RECIPIENT  | SERVICE             |
| NURSING FACILITIES                                 | \$0.00                    | 0 *        | \$0.00              | 0          | 0.0        | \$0.00              |
| HOSPITALS  | \$125,189.97              | 468 *      | \$267.50            | 2,885      | 6.2        | \$43.39             |
| INPATIENT  | \$0.00                    | 0          | \$207.50            | 2,000      | 0.0        | \$0.00              |
| OUTPATIENT   | \$125,189.97              | 468        | \$267.50            | 2,885      | 6.2        | \$43.39             |
|  |                           |            |                     |            |            |                     |
| DENTAL SERVICES                                    | \$0.00                    | 0 *        | \$0.00              | 0          | 0.0        | \$0.00              |
| PHARMACY   | \$29.530.84               | 318 *      | \$92.86             | 563        | 1.8        | \$52.45             |
|  |                           |            | ·                   |            |            |                     |
| PART D - COPAYS                                    | \$3.10                    | 2 *        | \$1.55              | 10         | 5.0        | \$0.31              |
| PHYSICIAN RELATED                                  | \$194,200.63              | 947 *      | \$205.07            | 4.407      | 4.7        | \$44.07             |
| PHYSICIAN  | \$366.70                  | 7          | \$52.39             | 7          | 1.0        | \$52.39             |
| CLINIC   | \$31,539.51               | 478        | \$65.98             | 1,596      | 3.3        | \$19.76             |
| FAMILY PLANNING                                    | \$229.51                  | 7          | \$32.79             | 7          | 1.0        | \$32.79             |
| X-RAY AND LAB                                      | \$39,685.07               | 260        | \$152.63            | 1,607      | 6.2        | \$24.70             |
| NURSE PRACTITIONER                                 | \$0.00                    | 0          | \$0.00              | 0          | 0.0        | \$0.00              |
| PODIATRY   | \$0.00                    | 0          | \$0.00              | 0          | 0.0        | \$0.00              |
| CRNA SERVICES                                      | \$0.00                    | 0          | \$0.00              | 0          | 0.0        | \$0.00              |
| RURAL HEALTH CLINICS CASE MANAGEMENT               | \$21,432.76<br>\$7,055.82 | 88<br>209  | \$243.55<br>\$33.76 | 155<br>208 | 1.8<br>1.0 | \$138.28<br>\$33.92 |
| FED QUALIFIED HEALTH CARE                          | \$7,055.82<br>\$93.891.26 | 209<br>267 | \$33.76<br>\$351.65 | 208<br>827 | 1.0<br>3.1 | \$33.92<br>\$113.53 |
| PSYCHOLOGIST SERVICES                              | \$0.00                    | 0          | \$0.00              | 027        | 0.0        | \$0.00              |
|  | ψ0.00                     |            | Ψ0.00               |            | 5.0        | Ψ0.00               |
| IN-HOME SERVICES                                   | \$0.00                    | 0 *        | \$0.00              | 0          | 0.0        | \$0.00              |
| HOME HEALTH SERVICES                               | \$0.00                    | 0          | \$0.00              | 0          | 0.0        | \$0.00              |
| ADULT DAY HEALTH CARE                              | \$0.00                    | 0          | \$0.00              | 0          | 0.0        | \$0.00              |
| AGED AND DISABLED WAIVER                           | \$0.00                    | 0          | \$0.00              | 0          | 0.0        | \$0.00              |
| PERSONAL CARE                                      | \$0.00                    | 0          | \$0.00              | 0          | 0.0        | \$0.00              |
| AIDS WAIVER  | \$0.00                    | 0          | \$0.00              | 0          | 0.0        | \$0.00              |
| PHYSICAL DISABLED WAIVER INDEPENDENT LIVING WAIVER | \$0.00<br>\$0.00          | 0          | \$0.00<br>\$0.00    | 0          | 0.0        | \$0.00              |
| INDEPENDENT LIVING WAIVER                          | \$0.00                    | U          | \$0.00              | U          | 0.0        | \$0.00              |
| REHAB AND SPECIALTY SERVICES                       | \$970.17                  | 828 *      | \$1.17              | 3.049      | 3.7        | \$0.32              |
| AUDIOLOGY SERVICES                                 | \$0.00                    | 0          | \$0.00              | 0,043      | 0.0        | \$0.00              |
| OPTOMETRIC SERVICES                                | \$0.00                    | 0          | \$0.00              | 0          | 0.0        | \$0.00              |
| DURABLE MEDICAL EQUIPMENT                          | \$0.00                    | 0          | \$0.00              | 0          | 0.0        | \$0.00              |
| AMBULANCE SERVICES                                 | \$652.00                  | 2          | \$326.00            | 17         | 8.5        | \$38.35             |
| REHABILITATION CENTER                              | \$0.00                    | 0          | \$0.00              | 0          | 0.0        | \$0.00              |
| HOSPICE  | \$0.00                    | 0          | \$0.00              | 0          | 0.0        | \$0.00              |
| NON-EMERGENCY TRANS                                | \$318.17                  | 826        | \$0.39              | 3,032      | 3.7        | \$0.10              |
| NON-PARTICIPATING PROV                             | \$0.00                    | 0          | \$0.00              | 0          | 0.0        | \$0.00              |
| COMPREHENSIVE DAY REHAB DISEASE MANAGEMENT         | \$0.00<br>\$0.00          | 0          | \$0.00<br>\$0.00    | 0          | 0.0        | \$0.00<br>\$0.00    |
| DISEASE MANAGEMENT                                 | φ0.00                     | U          | φ0.00               | U          | 0.0        | φ0.00               |
| BUY-IN PREMIUMS                                    | \$0.00                    | 0 **       | \$0.00              |            |            |                     |
| PART-A   | \$0.00                    | 0          | \$0.00              |            |            |                     |
| PART-B   | \$0.00                    | 0          | \$0.00              |            |            |                     |
| MENTAL LIE AL TIL GERVIGEO                         | <b>#0.00</b>              | 2 *        | <b>#</b> 0.00       |            | 2.2        | <b>#0.00</b>        |
| PRIVATE HOME ICF/ID                                | \$0.00<br>\$0.00          | 0 *<br>0   | \$0.00<br>\$0.00    |            |            | \$0.00<br>\$0.00    |
| ID/DD WAIVER                                       | \$0.00                    | 0          | \$0.00              |            | 0.0        | \$0.00              |
| PSYCH REHAB-PRIVATE                                | \$0.00                    | 0          | \$0.00              |            |            | \$0.00              |
| CSTAR - PRIVATE                                    | \$0.00                    | 0          | \$0.00              |            |            | \$0.00              |
| TARGETED CASE MANAGEMENT                           | \$0.00                    | 0          | \$0.00              |            | 0.0        | \$0.00              |
| COMMUNITY SUPPORT WAIVER                           | \$0.00                    | 0          | \$0.00              |            |            | \$0.00              |
|  |                           |            |                     |            |            |                     |
| STATE INSTITUTIONS                                 | \$0.00                    | 0 *        | \$0.00              |            | 0.0        | \$0.00              |
| ICF/INTELLECTUAL DISABILITIES                      | \$0.00                    | 0          | \$0.00              |            | 0.0        | \$0.00              |
| MENTAL HOSPITAL                                    | \$0.00                    | 0          | \$0.00              |            | 0.0        | \$0.00              |
| PSYCH CARE UNDER AGE 22 PSYCH REHAB-PUBLIC         | \$0.00<br>\$0.00          | 0          | \$0.00<br>\$0.00    |            | 0.0        | \$0.00<br>\$0.00    |
| CSTAR - PUBLIC                                     | \$0.00                    | 0          | \$0.00              |            |            | \$0.00              |
| TARGETED CASE MANAGEMENT                           | \$0.00                    | 0          | \$0.00              |            | 0.0        | \$0.00              |
| FSD CASE MANAGEMENT                                | \$0.00                    | 0          | \$0.00              |            | 0.0        | \$0.00              |
|  |                           |            |                     |            |            |                     |
| EPSDT SERVICES                                     | \$8,682.72                | 78 *       | \$111.32            | 120        | 1.5        | \$72.36             |
| EPSDT SCREENINGS                                   | \$0.00                    | 0          | \$0.00              |            |            |                     |
| EPSDT REFERRAL SERVICES                            | \$8,682.72                | 78         | \$111.32            | 120        | 1.5        | \$72.36             |
| EPSDT TARGETED CASE MGMT                           | \$0.00                    | 0          | \$0.00              | 0          | 0.0        | \$0.00              |
| MANAGED CARE PREMIUMS                              | \$0.00                    | 0 *        | \$0.00              |            |            |                     |
|  |                           |            | ·                   |            |            |                     |
| TOTAL  | \$358,577.43              | 1,579 *    | \$227.09            |            |            |                     |

<sup>\*</sup> Unduplicated total.

<sup>\*\*</sup> Recipients are not added to the total.

**ELIGIBILITY CATEGORY: MOCDD** 

NUMBER OF ELIGIBLES ENROLLED ON 08/31/16: 328

| NUMBRIG FACILITIES   |                                |                |            | COST PER        | UNITS OF | UNITS PER | COST PER       |
|--|--------------------------------|----------------|------------|-----------------|----------|-----------|----------------|
| HOSPITALS   \$8.04.4.6   27   \$331.28   104   3.0   \$80.00   105   |                                | EXPENDITURES   | RECIPIENTS |                 |          |           | SERVICE        |
| INPATENT   \$9,04.46   | NURSING FACILITIES             | \$0.00         | 0 *        | \$0.00          | 0        | 0.0       | \$0.00         |
| INPATENT   \$9,04.46   | HOSPITALS                      | \$8 944 46     | 27 *       | \$331.28        | 104      | 3.0       | 988 00         |
| DENTAL SERVICES \$130.00 2   |                                |                |            | 7               |          |           |                |
| PARMACY  \$44,294.45  215  \$50.00  0 \$50.00  0 \$50.00  0 \$50.00  0 \$50.00  PHYSICAR RELATED  \$3,198.50  23 \$138.93  367  16.00  \$877  PHYSICAR RELATED  \$1,433.60  12 \$119.47  344  247  \$41  10 \$58.77  \$41  10 \$58.77  \$41  10 \$58.77  \$41  10 \$58.77  \$41  10 \$58.77  \$41  11 \$58.77  11 \$10 \$58.77  \$41  11 \$58.77  11 \$10 \$58.77  \$41  11 \$58.77  11 \$10 \$58.77  \$41  11 \$10 \$58.77  \$41  11 \$10 \$58.77  \$41  11 \$10 \$58.77  \$41  11 \$10 \$58.77  \$41  11 \$10 \$58.77  \$41  11 \$10 \$58.77  \$41  11 \$10 \$58.77  \$41  11 \$10 \$10 \$10 \$10 \$10 \$10 \$10 \$10 \$10 \$  |                                |                | -          |                 |          | ***       | \$86.00        |
| PARMACY  \$44,294.45  215  \$50.00  0 \$50.00  0 \$50.00  0 \$50.00  0 \$50.00  PHYSICAR RELATED  \$3,198.50  23 \$138.93  367  16.00  \$877  PHYSICAR RELATED  \$1,433.60  12 \$119.47  344  247  \$41  10 \$58.77  \$41  10 \$58.77  \$41  10 \$58.77  \$41  10 \$58.77  \$41  10 \$58.77  \$41  11 \$58.77  11 \$10 \$58.77  \$41  11 \$58.77  11 \$10 \$58.77  \$41  11 \$58.77  11 \$10 \$58.77  \$41  11 \$10 \$58.77  \$41  11 \$10 \$58.77  \$41  11 \$10 \$58.77  \$41  11 \$10 \$58.77  \$41  11 \$10 \$58.77  \$41  11 \$10 \$58.77  \$41  11 \$10 \$58.77  \$41  11 \$10 \$10 \$10 \$10 \$10 \$10 \$10 \$10 \$10 \$  |                                |                |            |                 |          |           |                |
| ART D - COPAYS  \$0.00  0   \$0.00  \$0.   | DENTAL SERVICES                | \$130.66       | 2 *        | \$65.33         | 11       | 5.5       | \$11.88        |
| ##YSKCAN RELATED \$3.195.50 23 \$138.93 307 10.0 \$5.77 PHYSICIAN \$5.67.1 1 \$66.77.1 1 10 \$65.77 PHYSICIAN \$5.67.1 1 \$66.77.1 1 10 \$66.77 PHYSICIAN \$5.67.1 1 \$66.77 PHYSICIAN \$67.1 1 \$66.77 PHYSICIAN \$6  | PHARMACY                       | \$44,254.45    | 215 *      | \$205.83        | 838      | 3.9       | \$52.81        |
| PHYSICIAN  | PART D - COPAYS                | \$0.00         | 0 *        | \$0.00          | 0        | 0.0       | \$0.00         |
| PHYSICIAN  | PHYSICIAN RELATED              | \$3,195,50     | 23 *       | \$138.93        | 367      | 16.0      | \$8.71         |
| CLINC FARIL TPLANNING S79.24 4 519.96 5 1-3) S15.97 52.4 4 519.96 5 5 1-3) S15.97 52.5 5 5 1-3) S15.97 52.5 5 52.5 52.5 52.5 52.5 5 1-3) S15.97 52.5 52.5 52.5 52.5 52.5 5 1-3) S15.97 52.5 52.5 52.5 52.5 52.5 52.5 5 1-30 52.5 52.5 52.5 52.5 52.5 52.5 52.5 52.  |                                |                |            |                 |          |           | \$58.71        |
| XRAY AND LAB   | CLINIC                         |                | 12         |                 | 344      | 28.7      | \$4.17         |
| NURSE PRACTITIONER  DODATEY  \$0.00  0  \$0.00  0  \$0.00  0  \$0.00  0  \$0.00  0  \$0.00  0  \$0.00  0  \$0.00  0  \$0.00  0  \$0.00  0  \$0.00  CRNA SERVICES  \$0.00  0  \$0.00  0  \$0.00  0  \$0.00  0  \$0.00  CRNA SERVICES  \$0.00  0  \$0.00  0  \$0.00  0  \$0.00  0  \$0.00  0  \$0.00  0  \$0.00  CRNA SERVICES  \$0.00  0  \$0.00  0  \$0.00  0  \$0.00  0  \$0.00  0  \$0.00  0  \$0.00  0  \$0.00  0  \$0.00  0  \$0.00  0  \$0.00  0  \$0.00  0  \$0.00  0  \$0.00  0  \$0.00  0  \$0.00  0  \$0.00  0  \$0.00  NHOWE HEALTH CARE  \$0.00  0  \$0.00  0  0  0  0  0  0  0  0  0  0  0  0  | FAMILY PLANNING                | \$79.84        |            |                 |          |           | \$15.97        |
| PODIATRY   |                                |                |            |                 |          |           | \$198.10       |
| GRNA SERVICES \$0.00 0 \$0.00 0 0.0 \$0.00 C 0.0 \$0.00 RURA HEALTH CLRINGS \$131.89 2 \$86.96 2 1.0 \$60.99 C ASE MANAGEMENT \$0.00 0 \$0.00 0 0.0 \$0.00 0 0.0 \$0.00 0 0.0 \$0.00 0 0.0 \$0.00 0 0.0 \$0.00 0 0.0 \$0.00 0 0 0.0 \$0.00 0 0 0.0 \$0.00 0 0 0.0 \$0.00 0 0 0.0 \$0.00 0 0 0  |                                |                |            |                 |          |           | \$0.00         |
| RURAL HEALTH CLINICS CASE MANAGEMENT SO.00 0 0 0 0 0 0 0 0 0 0 0 0 0 0 0 0 0 0   |                                |                |            |                 |          |           |                |
| CASE MANAGEMENT \$0.00 0 \$0.00 0 0.0 \$0.00 PSOCO FEO CALAIPED HEACTHO CARE \$0.00 0 0 \$0.00 0 0 0.0 \$0.00 PSOCO FEO CALAIPED HEACTHO CARE \$0.00 0 0 \$0.00 0 0 0 0 0 0 \$0.00 PSOCO PSOC  |                                | *              |            |                 |          |           |                |
| FED QUALIFIED HEALTH CARE  |                                |                |            |                 |          |           |                |
| PSYCHOLOGIST SERVICES  |                                |                |            | *               |          |           |                |
| NHOME SERVICES   |                                |                |            |                 |          |           |                |
| HOME HEALTH SERVICES   | TOTORIOEGGIOT GERVIGEG         | ψ500.91        | 2          | Ψ230.49         | 10       | 3.0       | ψ30.10         |
| HOME HEALTH SERVICES   | IN-HOME SERVICES               | \$0.00         | 0 *        | \$0.00          | 0        | 0.0       | \$0.00         |
| AGED AND DISABLED WAIVER \$0.00 0 \$0.00 0 0.0 \$0.00 PERSONAL CARE \$0.00 0 \$0.00 0 \$0.00 0 \$0.00 0 \$0.00         | HOME HEALTH SERVICES           |                | 0          |                 | 0        | 0.0       | \$0.00         |
| PERSONAL CARE  | ADULT DAY HEALTH CARE          | \$0.00         | 0          | \$0.00          | 0        | 0.0       | \$0.00         |
| AIDS WAIVER  | AGED AND DISABLED WAIVER       | \$0.00         | 0          | \$0.00          | 0        | 0.0       | \$0.00         |
| PHYSICAL DISABLED WAIVER \$0.00 0 \$0.00 0 \$0.00 0 \$0.00     | PERSONAL CARE                  | \$0.00         | 0          | \$0.00          |          | 0.0       | \$0.00         |
| RIDEPENDENT LIVING WAIVER   \$0.00   0   \$0.00   0   0.0   \$0.00   | AIDS WAIVER                    |                |            |                 |          |           | \$0.00         |
| REHAB AND SPECIALTY SERVICES AUDIOLOGY SERVICES S30.48.2 3 \$101.61 43 14.3 57.0   |                                |                |            | *               |          |           | \$0.00         |
| AUDIOLOGY SERVICES \$304.82 3 \$101.61 43 14.3 57.05 OPTOMETRIC SERVICES \$0.00 0 0 \$0.00 0 0.00 DURABLE MEDICAL EQUIPMENT \$31.040.15 20 \$1.582.01 110 5.5 \$282.15 AMBULANCE SERVICES \$535.82 2 \$2.8267.91 20 10.0 \$26.75 REHABILITATION CENTER \$476.00 1 \$476.00 11 11.0 11.0 \$32.27 HOSPICE \$9.00 0 0 \$0.00 0 0.0 \$0.00 NON-EMERGENCY TRANS \$4482.45 335 \$13.38 677 2.0 \$6.65 NON-PARTICIPATING PROV \$0.00 0 \$0.00 0 0.0 \$0.00 DISEASE MANAGEMENT \$0.00 0 \$0.00 0 0.0 \$0.00 DISEASE MANAGEMENT \$0.00 0 \$0.00 0 0.0 \$0.00 DISEASE MANAGEMENT \$0.00 0 \$0.00 0 0 0.0 \$0.00 BUY-IN PREMIUMS \$0.00 0 \$0.00 0 \$0.00 0 \$0.00 BUY-IN PREMIUMS \$0.00 0 \$0.00 0 \$0.00 0 \$0.00 BUY-IN PREMIUMS \$0.00 0 \$0.00 0 \$0.00 0 \$0.00 BUY-IN PREMIUMS \$0.00 0 \$0.00 0 \$0.00 0 \$0.00 BUY-IN PREMIUMS \$0.00 0 \$0.00 0 \$0.00 0 \$0.00 BUY-IN PREMIUMS \$0.00 0 \$0.00 0 \$0.00 0 \$0.00 BUY-IN PREMIUMS \$0.00 0 \$0.00 0 \$0.00 0 \$0.00 BUY-IN PREMIUMS \$0.00 0 \$0.00 0 \$0.00 0 \$0.00 BUY-IN PREMIUMS \$0.00 0 \$0.00 0 \$0.00 0 \$0.00 BUY-IN PREMIUMS \$   | INDEPENDENT LIVING WAIVER      | \$0.00         | 0          | \$0.00          | 0        | 0.0       | \$0.00         |
| AUDIOLOGY SERVICES \$304.82 3 \$101.61 43 14.3 57.05 OPTOMETRIC SERVICES \$0.00 0 0 \$0.00 0 0.00 DURABLE MEDICAL EQUIPMENT \$31.040.15 20 \$1.582.01 110 5.5 \$282.15 AMBULANCE SERVICES \$535.82 2 \$2.8267.91 20 10.0 \$26.75 REHABILITATION CENTER \$476.00 1 \$476.00 11 11.0 11.0 \$32.27 HOSPICE \$9.00 0 0 \$0.00 0 0.0 \$0.00 NON-EMERGENCY TRANS \$4482.45 335 \$13.38 677 2.0 \$6.65 NON-PARTICIPATING PROV \$0.00 0 \$0.00 0 0.0 \$0.00 DISEASE MANAGEMENT \$0.00 0 \$0.00 0 0.0 \$0.00 DISEASE MANAGEMENT \$0.00 0 \$0.00 0 0.0 \$0.00 DISEASE MANAGEMENT \$0.00 0 \$0.00 0 0 0.0 \$0.00 BUY-IN PREMIUMS \$0.00 0 \$0.00 0 \$0.00 0 \$0.00 BUY-IN PREMIUMS \$0.00 0 \$0.00 0 \$0.00 0 \$0.00 BUY-IN PREMIUMS \$0.00 0 \$0.00 0 \$0.00 0 \$0.00 BUY-IN PREMIUMS \$0.00 0 \$0.00 0 \$0.00 0 \$0.00 BUY-IN PREMIUMS \$0.00 0 \$0.00 0 \$0.00 0 \$0.00 BUY-IN PREMIUMS \$0.00 0 \$0.00 0 \$0.00 0 \$0.00 BUY-IN PREMIUMS \$0.00 0 \$0.00 0 \$0.00 0 \$0.00 BUY-IN PREMIUMS \$0.00 0 \$0.00 0 \$0.00 0 \$0.00 BUY-IN PREMIUMS \$0.00 0 \$0.00 0 \$0.00 0 \$0.00 BUY-IN PREMIUMS \$   | DELLAD AND ODEOLAL TV OFDVIOES | #00 000 04     | 200 *      | <b>#</b> 400.04 | 204      | 0.0       | <b>#</b> 40.70 |
| OPTOMETRIC SERVICES  |                                |                |            |                 |          |           |                |
| DURABLE MEDICAL EQUIPMENT   \$31,040.15   20   \$1,552.01   110   5.5   \$282.15   |                                |                |            |                 |          |           |                |
| AMBULANCE SERVICES \$535.82 2 \$267.91 20 10.0 \$26.75 REHABILITATION CENTER \$476.00 1 \$476.00 11 110 \$432.25 HOSPICE \$0.00 0 \$0.00 0 \$0.00 0 \$0.00              |                                |                |            |                 |          |           |                |
| REHABILITATION CENTER \$476.00 1 1 \$476.00 1 1 1 11.0 \$432.21   HOSPICE \$0.00 0 \$0.00 0 0.0 \$0.00   NON-EMERGENCY TRANS \$4.482.45 335 \$13.38 677 2.0 \$6.65   NON-PARTICIPATING PROV \$0.00 0 \$0.00 0 0.0 \$0.00   COMPREHENSIVE DAY REHAB \$0.00 0 \$0.00 0 0.0 \$0.00   DISEASE MANAGEMENT \$0.00 0 \$0.00 0 0.0 \$0.00   DISEASE MANAGEMENT \$0.00 0 \$0.00 0 0.0 \$0.00   DISEASE MANAGEMENT \$0.00 0 \$0.00 0 0 0.0 \$0.00   DISEASE MANAGEMENT \$0.00 0 \$0.00 0 0 0.0 \$0.00   DISEASE MANAGEMENT \$0.00 0 \$0.00 0 0 0.0 \$0.00   DISEASE MANAGEMENT \$0.00 0 \$0.00 0 0 0.0 \$0.00   DISEASE MANAGEMENT \$0.00 0 \$0.00 0 0 0 0.0 \$0.00   DISEASE MANAGEMENT \$0.00 0 \$0.00 0 0 0 0.0 \$0.00   DISEASE MANAGEMENT \$0.00 0 \$0.00 0 0 0 0 0.0 \$0.00   DISEASE MANAGEMENT \$0.00 0 \$0.00 0 0 0 0 0 0 0 0 0 0 0 0 0   |                                |                |            |                 |          |           |                |
| HOSPICE  |                                |                |            |                 |          |           |                |
| NON-EMERGENCY TRANS  |                                |                |            |                 |          |           | \$0.00         |
| NON-PARTICIPATING PROV   \$0.00   0   \$0.00   0   0.0   \$0.00  |                                |                |            |                 | 677      |           | \$6.62         |
| DISEASE MANAGEMENT   \$0.00   0   \$0.00   0   \$0.00  | NON-PARTICIPATING PROV         | \$0.00         | 0          | \$0.00          | 0        | 0.0       | \$0.00         |
| BUY-IN PREMIUMS  PART-A  \$0.00  \$0.00  \$0.00  \$0.00  BENTAL HEALTH SERVICES  \$448,795.84  PRIVATE HOME ICF/ID  \$0.00  \$0.   | COMPREHENSIVE DAY REHAB        | \$0.00         | 0          | \$0.00          | 0        | 0.0       | \$0.00         |
| PART-A \$0.00 0 \$0.00 \$0. | DISEASE MANAGEMENT             | \$0.00         | 0          | \$0.00          | 0        | 0.0       | \$0.00         |
| PART-B   \$0.00   0 \$0.00   | BUY-IN PREMIUMS                | \$0.00         | 0 **       | \$0.00          |          |           |                |
| MENTAL HEALTH SERVICES   | PART-A                         |                | 0          |                 |          |           |                |
| PRIVATE HOME ICF/ID \$0.00 0 \$0.00 0 \$0.00 0.0 \$0.00   ID/DD WAIVER \$373,848.76 238 \$1,570.79 70,738 297.2 \$5.26   | PART-B                         | \$0.00         | 0          | \$0.00          |          |           |                |
| PRIVATE HOME ICF/ID \$0.00 0 \$0.00 0 \$0.00 0.0 \$0.00   ID/DD WAIVER \$373,848.76 238 \$1,570.79 70,738 297.2 \$5.26   | MENTAL LIENTIL CERVICES        | £440.70F.04    | 004 *      | ¢4 507 44       | 70.040   | 202.2     | ФE С.4         |
| IDI/DD WAIVER  |                                |                |            |                 |          |           |                |
| PSYCH REHAB-PRIVATE   \$2,616.69   2   \$1,308.35   38   19.0   \$68.86  |                                |                |            |                 | -        |           |                |
| CSTAR - PRIVATE         \$0.00         0         \$0.00         \$0.00           TARGETED CASE MANAGEMENT         \$69,534.72         176         \$395.08         8,048         45.7         \$8.6           COMMUNITY SUPPORT WAIVER         \$2,795.67         3         \$931.89         794         264.7         \$3.52           STATE INSTITUTIONS         \$35,259.84         104 *         \$339.04         4,081         39.2         \$8.64           ICF/INTELLECTUAL DISABILITIES         \$0.00         0         \$0.00         0         0.0         \$0.00           MENTAL HOSPITAL         \$0.00         0         \$0.00         0         0.0         \$0.00           PSYCH CARE UNDER AGE 22         \$0.00         0         \$0.00         0         0.0         \$0.00           PSYCH REHAB-PUBLIC         \$0.00         0         \$0.00         0         0.0         \$0.00           CSTAR - PUBLIC         \$0.00         0         \$0.00         0         0         0         0         0         0           TARGETED CASE MANAGEMENT         \$35,259.84         104         \$339.04         4,081         39.2         \$8.64         FSD CASE MANAGEMENT         \$0.00         0         0         0   |                                |                |            |                 |          |           |                |
| TARGETED CASE MANAGEMENT         \$69,534.72         176         \$395.08         8,048         45.7         \$8.64           COMMUNITY SUPPORT WAIVER         \$2,795.67         3         \$931.89         794         264.7         \$3.52           STATE INSTITUTIONS         \$35,259.84         104 *         \$339.04         4,081         39.2         \$8.64           ICF/INTELLECTUAL DISABILITIES         \$0.00         0         \$0.00         0         0.0         \$0.00           MENTAL HOSPITAL         \$0.00         0         \$0.00         0         0.0         \$0.00           PSYCH CARE UNDER AGE 22         \$0.00         0         \$0.00         0         0.0         \$0.00           PSYCH REHAB-PUBLIC         \$0.00         0         \$0.00         0         0.0         \$0.00           CSTAR - PUBLIC         \$0.00         0         \$0.00         0         0.0         \$0.00           TARGETED CASE MANAGEMENT         \$35,259.84         104         \$339.04         4,081         39.2         \$8.64           FSD CASE MANAGEMENT         \$0.00         0         \$0.00         0         0         0         0         0         0         0         0         0         0         0 </td <td></td> <td></td> <td></td> <td></td> <td></td> <td></td> <td></td>  |                                |                |            |                 |          |           |                |
| COMMUNITY SUPPORT WAIVER \$2,795.67 3 \$931.89 794 264.7 \$3.5.25  STATE INSTITUTIONS \$35,259.84 104 * \$339.04 4,081 39.2 \$8.64  ICF/INTELLECTUAL DISABILITIES \$0.00 0 \$0.00 0 0.0 \$0.00  MENTAL HOSPITAL \$0.00 0 \$0.00 0 0 0.0 \$0.00  PSYCH CARE UNDER AGE 22 \$0.00 0 \$0.00 0 0 0.0 \$0.00  PSYCH REHAB-PUBLIC \$0.00 0 \$0.00 0 0.0 \$0.00  CSTAR - PUBLIC \$0.00 0 \$0.00 0 0 0.0 \$0.00  TARGETED CASE MANAGEMENT \$35,259.84 104 \$339.04 4,081 39.2 \$8.64  FSD CASE MANAGEMENT \$0.00 0 \$0.00 0 0 0.0 \$0.00  EPSDT SERVICES \$744,757.61 212 * \$3,513.01 131,808 621.7 \$5.65  EPSDT SCREENINGS \$51.81 1 \$61.81 1 1.0 \$61.81  EPSDT REFERRAL SERVICES \$744,695.80 212 \$3,512.72 131,807 621.7 \$5.65  EPSDT TARGETED CASE MGMT \$0.00 0 \$0.00  MANAGED CARE PREMIUMS \$0.00   |                                |                |            |                 |          |           | \$8.64         |
| ICF/INTELLECTUAL DISABILITIES   \$0.00   0   \$0.00   0   0.0   \$0.00     MENTAL HOSPITAL   \$0.00   0   \$0.00   0   0.0   \$0.00     PSYCH CARE UNDER AGE 22   \$0.00   0   \$0.00   0   0.0   \$0.00     PSYCH REHAB-PUBLIC   \$0.00   0   \$0.00   0   0.0   \$0.00     PSYCH REHAB-PUBLIC   \$0.00   0   \$0.00   0   0.0   \$0.00     CSTAR - PUBLIC   \$0.00   0   \$0.00   0   0.0   \$0.00     TARGETED CASE MANAGEMENT   \$35,259.84   104   \$339.04   4,081   39.2   \$8.65     FSD CASE MANAGEMENT   \$0.00   0   \$0.00   0   0.0   \$0.00     FSYCH REHAB-PUBLIC   \$0.00   0   \$0.00   0   0.0     EPSDT SERVICES   \$744,757.61   212 * \$3,513.01   131,808   621.7   \$5.65     EPSDT SERVICES   \$744,757.61   212 * \$3,513.01   131,808   621.7   \$5.65     EPSDT SCREENINGS   \$61.81   1   \$61.81   1   1.0   \$61.81     EPSDT REFERRAL SERVICES   \$744,695.80   212   \$3,512.72   131,807   621.7   \$5.65     EPSDT TARGETED CASE MGMT   \$0.00   0   \$0.00   0   0.0    MANAGED CARE PREMIUMS   \$0.00   0 * \$0.00   0   \$0.00    MANAGED CARE PREMIUMS   \$0.00   0 * \$0.00   0   \$0.00      MANAGED CARE PREMIUMS   \$0.00   0 * \$0.00   0   \$0.00      SOURCE   \$0.00   0   \$0.00   0   \$0.00   0     SOURCE   \$0.00   0   \$0.00   0   \$0.00   0     MANAGED CARE PREMIUMS   \$0.00   0 * \$0.00   0   \$0.00   0      SOURCE   \$0.00   \$0.00   0   \$0.00   0     SOURCE   \$0.00   0   \$0.00   0   0.00   \$0.00   0      MANAGED CARE PREMIUMS   \$0.00   0 * \$0.00   0   0.00   0     SOURCE   \$0.00   0   \$0.00   0   0   0     SOURCE   \$0.00   0   \$0.00   0   0     SOURCE   \$0.00   0   \$0.00   0   0     SOURCE   \$0.00   0   0   0     SOURCE   \$0.00   0   0   0   0     SOURCE   \$0.00   0   0   0     SOURCE   \$0.00   0   0   0     SOURCE   \$0.00   0   0     SOURCE   \$0.00   0   0     SOURCE   \$0.00   0   0     SOURCE   \$0.   | COMMUNITY SUPPORT WAIVER       | \$2,795.67     | 3          | \$931.89        | 794      | 264.7     | \$3.52         |
| ICF/INTELLECTUAL DISABILITIES   \$0.00   0   \$0.00   0   0.0   \$0.00     MENTAL HOSPITAL   \$0.00   0   \$0.00   0   0.0   \$0.00     PSYCH CARE UNDER AGE 22   \$0.00   0   \$0.00   0   0.0   \$0.00     PSYCH REHAB-PUBLIC   \$0.00   0   \$0.00   0   0.0   \$0.00     PSYCH REHAB-PUBLIC   \$0.00   0   \$0.00   0   0.0   \$0.00     CSTAR - PUBLIC   \$0.00   0   \$0.00   0   0.0   \$0.00     TARGETED CASE MANAGEMENT   \$35,259.84   104   \$339.04   4,081   39.2   \$8.65     FSD CASE MANAGEMENT   \$0.00   0   \$0.00   0   0.0   \$0.00     FSYCH REHAB-PUBLIC   \$0.00   0   \$0.00   0   0.0     EPSDT SERVICES   \$744,757.61   212 * \$3,513.01   131,808   621.7   \$5.65     EPSDT SERVICES   \$744,757.61   212 * \$3,513.01   131,808   621.7   \$5.65     EPSDT SCREENINGS   \$61.81   1   \$61.81   1   1.0   \$61.81     EPSDT REFERRAL SERVICES   \$744,695.80   212   \$3,512.72   131,807   621.7   \$5.65     EPSDT TARGETED CASE MGMT   \$0.00   0   \$0.00   0   0.0    MANAGED CARE PREMIUMS   \$0.00   0 * \$0.00   0   \$0.00    MANAGED CARE PREMIUMS   \$0.00   0 * \$0.00   0   \$0.00      MANAGED CARE PREMIUMS   \$0.00   0 * \$0.00   0   \$0.00      SOURCE   \$0.00   0   \$0.00   0   \$0.00   0     SOURCE   \$0.00   0   \$0.00   0   \$0.00   0     MANAGED CARE PREMIUMS   \$0.00   0 * \$0.00   0   \$0.00   0      SOURCE   \$0.00   \$0.00   0   \$0.00   0     SOURCE   \$0.00   0   \$0.00   0   0.00   \$0.00   0      MANAGED CARE PREMIUMS   \$0.00   0 * \$0.00   0   0.00   0     SOURCE   \$0.00   0   \$0.00   0   0   0     SOURCE   \$0.00   0   \$0.00   0   0     SOURCE   \$0.00   0   \$0.00   0   0     SOURCE   \$0.00   0   0   0     SOURCE   \$0.00   0   0   0   0     SOURCE   \$0.00   0   0   0     SOURCE   \$0.00   0   0   0     SOURCE   \$0.00   0   0     SOURCE   \$0.00   0   0     SOURCE   \$0.00   0   0     SOURCE   \$0.   |                                |                |            |                 |          |           |                |
| MENTAL HOSPITAL         \$0.00         0         \$0.00         0         \$0.00           PSYCH CARE UNDER AGE 22         \$0.00         0         \$0.00         0         \$0.00           PSYCH REHAB-PUBLIC         \$0.00         0         \$0.00         0         0.00         \$0.00           CSTAR - PUBLIC         \$0.00         0         \$0.00         0         0.0         \$0.00           CSTAR - PUBLIC         \$0.00         0         \$0.00         0         0.0         \$0.00           TARGETED CASE MANAGEMENT         \$35,259.84         104         \$339.04         4,081         39.2         \$8.64           FSD CASE MANAGEMENT         \$0.00         0         \$0.00         0         0.0         \$0.00           EPSDT SERVICES         \$744,757.61         212 *         \$3,513.01         131,808         621.7         \$5.65           EPSDT SCREENINGS         \$61.81         1         \$61.81         1         1.0         \$61.81           EPSDT REFERRAL SERVICES         \$744,695.80         212         \$3,512.72         131,807         621.7         \$5.65           EPSDT TARGETED CASE MGMT         \$0.00         0         \$0.00         0         0.0         \$0.00 <td>STATE INSTITUTIONS</td> <td></td> <td></td> <td></td> <td></td> <td></td> <td>\$8.64</td>  | STATE INSTITUTIONS             |                |            |                 |          |           | \$8.64         |
| PSYCH CARE UNDER AGE 22 \$0.00 0 \$0.00 0 \$0.00 \$0    |                                |                |            |                 |          |           | \$0.00         |
| PSYCH REHAB-PUBLIC \$0.00 0 \$0.00 0 0.0 \$0.00 CSTAR - PUBLIC \$0.00 0 \$0.0       |                                |                |            |                 |          |           | \$0.00         |
| CSTAR - PUBLIC         \$0.00         \$0.00         \$0.00         \$0.00           TARGETED CASE MANAGEMENT         \$35,259.84         104         \$339.04         4,081         39.2         \$8.64           FSD CASE MANAGEMENT         \$0.00         0         \$0.00         0         0.0         \$0.00           EPSDT SERVICES         \$744,757.61         212 *         \$3,513.01         131,808         621.7         \$5.65           EPSDT SCREENINGS         \$61.81         1         \$61.81         1         1.0         \$61.81           EPSDT REFERRAL SERVICES         \$744,695.80         212         \$3,512.72         131,807         621.7         \$5.65           EPSDT TARGETED CASE MGMT         \$0.00         0         \$0.00         0         0.0         \$0.00           MANAGED CARE PREMIUMS         \$0.00         0 *         \$0.00         0         \$0.00         0         \$0.00  |                                |                |            |                 |          |           |                |
| TARGETED CASE MANAGEMENT         \$35,259.84         104         \$339.04         4,081         39.2         \$8.64           FSD CASE MANAGEMENT         \$0.00         0         \$0.00         0         0         0.00         \$0.00           EPSDT SERVICES         \$744,757.61         212 *         \$3,513.01         131,808         621.7         \$5.65           EPSDT SCREENINGS         \$61.81         1         \$61.81         1         1.0         \$61.81           EPSDT REFERRAL SERVICES         \$744,695.80         212         \$3,512.72         131,807         621.7         \$5.65           EPSDT TARGETED CASE MGMT         \$0.00         0         \$0.00         0         0.0         \$0.00           MANAGED CARE PREMIUMS         \$0.00         0 *         \$0.00         \$0.00         0         \$0.00  |                                |                |            |                 |          |           |                |
| FSD CASE MANAGEMENT         \$0.00         0         \$0.00         0         0.0         \$0.00           EPSDT SERVICES         \$744,757.61         212 *         \$3,513.01         131,808         621.7         \$5.66           EPSDT SCREENINGS         \$61.81         1         \$61.81         1         1.0         \$61.81           EPSDT REFERRAL SERVICES         \$744,695.80         212         \$3,512.72         131,807         621.7         \$5.65           EPSDT TARGETED CASE MGMT         \$0.00         0         \$0.00         0         0.00           MANAGED CARE PREMIUMS         \$0.00         0 *         \$0.00   |                                |                |            |                 |          |           |                |
| EPSDT SCREENINGS         \$61.81         1         \$61.81         1         1.0         \$61.81           EPSDT REFERRAL SERVICES         \$744,695.80         212         \$3,512.72         131,807         621.7         \$5.65           EPSDT TARGETED CASE MGMT         \$0.00         0         \$0.00         0         0.0         \$0.00           MANAGED CARE PREMIUMS         \$0.00         0 *         \$0.00         \$0.00         0         \$0.00<   |                                |                |            |                 |          |           | \$0.00         |
| EPSDT SCREENINGS         \$61.81         1         \$61.81         1         1.0         \$61.81           EPSDT REFERRAL SERVICES         \$744,695.80         212         \$3,512.72         131,807         621.7         \$5.65           EPSDT TARGETED CASE MGMT         \$0.00         0         \$0.00         0         0.0         \$0.00           MANAGED CARE PREMIUMS         \$0.00         0 *         \$0.00         \$0.00         0         \$0.00<   | EDENT SERVICES                 | \$711 7E7 G1   | 212 *      | ¢2 £42 04       | 121 000  | 604.7     | ¢E €E          |
| EPSDT REFERRAL SERVICES         \$744,695.80         212         \$3,512.72         131,807         621.7         \$5.65           EPSDT TARGETED CASE MGMT         \$0.00         0         \$0.00         0         0.00         \$0.00           MANAGED CARE PREMIUMS         \$0.00         0 *         \$0.00         \$0.00           |                                |                |            |                 |          |           |                |
| EPSDT TARGETED CASE MGMT         \$0.00         0         \$0.00         \$0.00           MANAGED CARE PREMIUMS         \$0.00         0 *         \$0.00         \$0.00   |                                |                |            |                 |          |           |                |
| MANAGED CARE PREMIUMS \$0.00 0 * \$0.00  |                                |                |            |                 |          |           | \$0.00         |
|  |                                |                |            | ·               |          | 3.0       | ψ0.00          |
| TOTAL \$1,322,177.60 341 * \$3,877.35  | MANAGED CARE PREMIUMS          | \$0.00         | 0 *        | \$0.00          |          |           |                |
|  | TOTAL                          | \$1,322,177.60 | 341 *      | \$3,877.35      |          |           |                |

<sup>\*</sup> Unduplicated total.

<sup>\*\*</sup> Recipients are not added to the total.

ELIGIBILITY CATEGORY: MO HEALTHNET FOR KIDS (SCHIP) NUMBER OF ELIGIBLES ENROLLED ON 08/31/16: 25,400

|  |                            |            | COST PER             | UNITS OF     | UNITS PER    | COST PER           |
|--|----------------------------|------------|----------------------|--------------|--------------|--------------------|
|  | EXPENDITURES               | RECIPIENTS | RECIPIENT            | SERVICE      | RECIPIENT    | SERVICE            |
| NURSING FACILITIES                                 | \$0.00                     | 0 *        | \$0.00               | 0            | 0.0          | \$0.00             |
| HOSPITALS  | \$443,246.54               | 965 *      | \$459.32             | 4,385        | 4.5          | \$101.08           |
| INPATIENT  | \$44,840.82                | 12         | \$3,736.74           | 46           | 3.8          | \$974.80           |
| OUTPATIENT   | \$398,405.72               | 961        | \$414.57             | 4,339        | 4.5          | \$91.82            |
| DENTAL CERVICES                                    | \$55,974.24                | 388 *      | \$144.26             | 1.757        | 4.5          | \$31.86            |
| DENTAL SERVICES                                    | \$55,974.24                | 300        | \$144.20             | 1,757        | 4.5          | <b>Ф</b> 31.00     |
| PHARMACY   | \$1,350,932.75             | 5,448 *    | \$247.97             | 10,753       | 2.0          | \$125.63           |
| PART D - COPAYS                                    | \$0.00                     | 0 *        | \$0.00               | 0            | 0.0          | \$0.00             |
|  | •                          |            |                      |              |              | •                  |
| PHYSICIAN RELATED PHYSICIAN                        | \$386,205.89               | 2,233 *    | \$172.95<br>\$138.90 | 13,683<br>96 | 6.1<br>1.7   | \$28.23            |
| CLINIC   | \$8,056.28<br>\$75,581.61  | 58<br>751  | \$100.64             | 8,771        | 11.7         | \$83.92<br>\$8.62  |
| FAMILY PLANNING                                    | \$33,209.53                | 502        | \$66.15              | 852          | 1.7          | \$38.98            |
| X-RAY AND LAB                                      | \$13,974.87                | 155        | \$90.16              | 390          | 2.5          | \$35.83            |
| NURSE PRACTITIONER                                 | \$0.00                     | 0          | \$0.00               | 0            | 0.0          | \$0.00             |
| PODIATRY   | \$1,576.36                 | 24         | \$65.68              | 39           | 1.6          | \$40.42            |
| CRNA SERVICES                                      | \$0.00                     | 0          | \$0.00               | 0            | 0.0          | \$0.00             |
| RURAL HEALTH CLINICS CASE MANAGEMENT               | \$84,566.10<br>\$0.00      | 602<br>0   | \$140.48<br>\$0.00   | 923          | 1.5<br>0.0   | \$91.62<br>\$0.00  |
| FED QUALIFIED HEALTH CARE                          | \$165,320.79               | 503        | \$328.67             | 2,510        | 5.0          | \$65.86            |
| PSYCHOLOGIST SERVICES                              | \$3,920.35                 | 27         | \$145.20             | 102          | 3.8          | \$38.43            |
| IN HOME SERVICES                                   | 00.00                      | 0.*        | \$0.00               | 0            | 0.0          | <b>\$0.00</b>      |
| HOME HEALTH SERVICES                               | \$0.00<br>\$0.00           | 0 *<br>0   | \$0.00<br>\$0.00     | 0            | 0.0          | \$0.00<br>\$0.00   |
| ADULT DAY HEALTH CARE                              | \$0.00                     | 0          | \$0.00               | 0            | 0.0          | \$0.00             |
| AGED AND DISABLED WAIVER                           | \$0.00                     | 0          | \$0.00               | 0            | 0.0          | \$0.00             |
| PERSONAL CARE                                      | \$0.00                     | 0          | \$0.00               | 0            | 0.0          | \$0.00             |
| AIDS WAIVER  | \$0.00                     | 0          | \$0.00               | 0            | 0.0          | \$0.00             |
| PHYSICAL DISABLED WAIVER INDEPENDENT LIVING WAIVER | \$0.00                     | 0          | \$0.00               | 0            | 0.0          | \$0.00             |
| INDEPENDENT LIVING WAIVER                          | \$0.00                     | 0          | \$0.00               | 0            | 0.0          | \$0.00             |
| REHAB AND SPECIALTY SERVICES                       | \$48,210.55                | 1.672 *    | \$28.83              | 4.707        | 2.8          | \$10.24            |
| AUDIOLOGY SERVICES                                 | \$163.33                   | 6          | \$27.22              | 12           | 2.0          | \$13.61            |
| OPTOMETRIC SERVICES                                | \$19,791.73                | 278        | \$71.19              | 910          | 3.3          | \$21.75            |
| DURABLE MEDICAL EQUIPMENT                          | \$12,439.95                | 69         | \$180.29             | 708          | 10.3         | \$17.57            |
| AMBULANCE SERVICES REHABILITATION CENTER           | \$15,302.87<br>\$0.00      | 16<br>0    | \$956.43<br>\$0.00   | 618<br>0     | 38.6<br>0.0  | \$24.76<br>\$0.00  |
| HOSPICE  | \$0.00                     | 0          | \$0.00               | 0            | 0.0          | \$0.00             |
| NON-EMERGENCY TRANS                                | \$493.09                   | 1,324      | \$0.37               | 2,458        | 1.9          | \$0.20             |
| NON-PARTICIPATING PROV                             | \$0.00                     | 0          | \$0.00               | 0            | 0.0          | \$0.00             |
| COMPREHENSIVE DAY REHAB                            | \$0.00                     | 0          | \$0.00               | 0            | 0.0          | \$0.00             |
| DISEASE MANAGEMENT                                 | \$19.58                    | 1          | \$19.58              | 1            | 1.0          | \$19.58            |
| BUY-IN PREMIUMS                                    | \$0.00                     | 0 **       | \$0.00               |              |              |                    |
| PART-A   | \$0.00                     | 0          | \$0.00               |              |              |                    |
| PART-B   | \$0.00                     | 0          | \$0.00               |              |              |                    |
| MENTAL HEALTH SERVICES                             | \$147,016.80               | 268 *      | \$548.57             | 12,513       | 46.7         | \$11.75            |
| PRIVATE HOME ICF/ID                                | \$0.00                     | 0          | \$0.00               |              | 0.0          | \$0.00             |
| ID/DD WAIVER                                       | \$19,964.20                | 24         | \$831.84             | 4,791        | 199.6        | \$4.17             |
| PSYCH REHAB-PRIVATE CSTAR - PRIVATE                | \$79,368.81<br>\$10,948.86 | 112<br>15  | \$708.65<br>\$729.92 | 2,231<br>878 | 19.9<br>58.5 | \$35.58<br>\$12.47 |
| TARGETED CASE MANAGEMENT                           | \$31,344.96                | 135        | \$232.18             |              | 26.8         | \$8.68             |
| COMMUNITY SUPPORT WAIVER                           | \$5,389.97                 | 3          | \$1,796.66           |              | 333.3        | \$5.39             |
|  | 4=                         | 12.1       | A 122 2 =            |              |              | ***                |
| STATE INSTITUTIONS  ICF/INTELLECTUAL DISABILITIES  | \$7,585.92                 | 40 *       | \$189.65             | 878          | 22.0         | \$8.64             |
| MENTAL HOSPITAL                                    | \$0.00<br>\$0.00           | 0          | \$0.00<br>\$0.00     |              | 0.0          | \$0.00<br>\$0.00   |
| PSYCH CARE UNDER AGE 22                            | \$0.00                     | 0          | \$0.00               |              | 0.0          |                    |
| PSYCH REHAB-PUBLIC                                 | \$0.00                     | 0          | \$0.00               | 0            | 0.0          | \$0.00             |
| CSTAR - PUBLIC                                     | \$0.00                     | 0          | \$0.00               |              | 0.0          | \$0.00             |
| TARGETED CASE MANAGEMENT FSD CASE MANAGEMENT       | \$7,585.92<br>\$0.00       | 40<br>0    | \$189.65<br>\$0.00   | 878<br>0     | 22.0<br>0.0  | \$8.64<br>\$0.00   |
| . OD ONGE IN HANGEMENT                             | ψυ.υυ                      | J          | Ψ0.00                | 0            | 0.0          | ψ0.00              |
| EPSDT SERVICES                                     | \$239,149.99               | 1,880 *    | \$127.21             | 18,217       | 9.7          | \$13.13            |
| EPSDT SCREENINGS                                   | \$26,630.17                | 315        | \$84.54              | 316          | 1.0          |                    |
| EPSDT REFERRAL SERVICES                            | \$212,519.82               | 1,763      | \$120.54             | 17,901       | 10.2         | \$11.87            |
| EPSDT TARGETED CASE MGMT                           | \$0.00                     | 0          | \$0.00               | 0            | 0.0          | \$0.00             |
| MANAGED CARE PREMIUMS                              | \$3,331,871.80             | 18,673 *   | \$178.43             |              |              |                    |
|  |                            |            |                      |              |              |                    |
| TOTAL  | \$6,010,194.48             | 23,118 *   | \$259.98             |              |              |                    |

<sup>\*</sup> Unduplicated total.

<sup>\*\*</sup> Recipients are not added to the total.

ELIGIBILITY CATEGORY: TICKET TO WORK HEALTH ASSURANCE (TWHA) PROGRAM - PREMIUM NUMBER OF ELIGIBLES ENROLLED ON 08/31/16: 1,164

|  |                       |            | COST PER           | UNITS OF   | UNITS PER   | COST PER           |
|--|-----------------------|------------|--------------------|------------|-------------|--------------------|
|  | EXPENDITURES          | RECIPIENTS | RECIPIENT          | SERVICE    | RECIPIENT   | SERVICE            |
| NURSING FACILITIES                           | \$0.00                | 0 *        | \$0.00             | 0          | 0.0         | \$0.00             |
| HOSPITALS                                    | \$297,531.05          | 343 *      | \$867.44           | 3.283      | 9.6         | \$90.63            |
| INPATIENT                                    | \$82,400.56           | 15         | \$5,493.37         | 164        | 10.9        | \$502.44           |
| OUTPATIENT                                   | \$215,130.49          | 337        | \$638.37           | 3,119      | 9.3         | \$68.97            |
|  | 0.450.00              | 0.4        | Φ=0.00             |            |             | A=0.00             |
| DENTAL SERVICES                              | \$158.89              | 3 *        | \$52.96            | 3          | 1.0         | \$52.96            |
| PHARMACY                                     | \$249,101.18          | 496 *      | \$502.22           | 2,331      | 4.7         | \$106.86           |
| PART D - COPAYS                              | \$1,934.58            | 384 *      | \$5.04             | 2,170      | 5.7         | \$0.89             |
| TAKT B-GOTATO                                | ψ1,954.56             | 304        | Ψ3.04              | 2,170      | 5.1         | ψ0.09              |
| PHYSICIAN RELATED                            | \$140,309.68          | 710 *      | \$197.62           | 7,131      | 10.0        | \$19.68            |
| PHYSICIAN                                    | \$788.00              | 17         | \$46.35            | 31         | 1.8         | \$25.42            |
| CLINIC FAMILY DI ANIMING                     | \$109,340.41          | 568        | \$192.50           | 6,383      | 11.2        | \$17.13            |
| FAMILY PLANNING X-RAY AND LAB                | \$93.75<br>\$7,596.55 | 11<br>77   | \$8.52<br>\$98.66  | 10<br>274  | 0.9<br>3.6  | \$9.38<br>\$27.72  |
| NURSE PRACTITIONER                           | \$42.48               | 1          | \$42.48            | 2/4        | 2.0         | \$21.72<br>\$21.24 |
| PODIATRY                                     | \$1,139.15            | 40         | \$28.48            | 60         | 1.5         | \$18.99            |
| CRNA SERVICES                                | \$0.00                | 0          | \$0.00             | 0          | 0.0         | \$0.00             |
| RURAL HEALTH CLINICS                         | \$9.939.48            | 96         | \$103.54           | 146        | 1.5         | \$68.08            |
| CASE MANAGEMENT                              | \$0.00                | 0          | \$0.00             | 0          | 0.0         | \$0.00             |
| FED QUALIFIED HEALTH CARE                    | \$8,404.98            | 33         | \$254.70           | 100        | 3.0         | \$84.05            |
| PSYCHOLOGIST SERVICES                        | \$2,964.88            | 48         | \$61.77            | 125        | 2.6         | \$23.72            |
| IN-HOME SERVICES                             | \$123.094.10          | 99 *       | \$1,243,37         | 29,155     | 294.5       | \$4.22             |
| HOME HEALTH SERVICES                         | \$0.00                | 0          | \$1,243.37         | 29,133     | 0.0         | \$0.00             |
| ADULT DAY HEALTH CARE                        | \$0.00                | 0          | \$0.00             | 0          | 0.0         | \$0.00             |
| AGED AND DISABLED WAIVER                     | \$0.00                | 0          | \$0.00             | 0          | 0.0         | \$0.00             |
| PERSONAL CARE                                | \$123,094.10          | 97         | \$1,269.01         | 29,155     | 300.6       | \$4.22             |
| AIDS WAIVER                                  | \$0.00                | 0          | \$0.00             | 0          | 0.0         | \$0.00             |
| PHYSICAL DISABLED WAIVER                     | \$0.00                | 0          | \$0.00             | 0          | 0.0         | \$0.00             |
| INDEPENDENT LIVING WAIVER                    | \$0.00                | 0          | \$0.00             | 0          | 0.0         | \$0.00             |
| REHAB AND SPECIALTY SERVICES                 | \$56.625.24           | 1.906 *    | \$29.71            | 13.737     | 7.2         | ¢4.40              |
| AUDIOLOGY SERVICES                           | \$0.00                | 1,906      | \$0.00             | 13,737     | 0.0         | \$4.12<br>\$0.00   |
| OPTOMETRIC SERVICES                          | \$2.011.41            | 35         | \$57.47            | 84         | 2.4         | \$23.95            |
| DURABLE MEDICAL EQUIPMENT                    | \$21,836.61           | 134        | \$162.96           | 9,354      | 69.8        | \$2.33             |
| AMBULANCE SERVICES                           | \$5,485.02            | 13         | \$421.92           | 165        | 12.7        | \$33.24            |
| REHABILITATION CENTER                        | \$0.00                | 0          | \$0.00             | 0          | 0.0         | \$0.00             |
| HOSPICE                                      | \$315.36              | 1          | \$315.36           | 0          | 0.0         | \$0.00             |
| NON-EMERGENCY TRANS                          | \$26,976.84           | 1,887      | \$14.30            | 4,134      | 2.2         | \$6.53             |
| NON-PARTICIPATING PROV                       | \$0.00                | 0          | \$0.00             | 0          | 0.0         | \$0.00             |
| COMPREHENSIVE DAY REHAB DISEASE MANAGEMENT   | \$0.00<br>\$0.00      | 0          | \$0.00<br>\$0.00   | 0          | 0.0         | \$0.00             |
| DISEASE MANAGEMENT                           | \$0.00                | U          | \$0.00             | U          | 0.0         | \$0.00             |
| BUY-IN PREMIUMS                              | \$0.00                | 0 **       | \$0.00             |            |             |                    |
| PART-A                                       | \$0.00                | 0          | \$0.00             |            |             |                    |
| PART-B                                       | \$0.00                | 0          | \$0.00             |            |             |                    |
| MENTAL HEALTH SERVICES                       | \$1,167,221.87        | 392 *      | \$2,977.61         | 47,707     | 121.7       | \$24.47            |
| PRIVATE HOME ICF/ID                          | \$0.00                | 0          | \$0.00             | 0          | 0.0         |                    |
| ID/DD WAIVER                                 | \$945,739.02          | 177        | \$5,343.16         | 26,015     | 147.0       | \$36.35            |
| PSYCH REHAB-PRIVATE                          | \$104,251.30          | 131        | \$795.81           | 4,154      | 31.7        | \$25.10            |
| CSTAR - PRIVATE                              | \$608.11              | 5          | \$121.62           | 74         | 14.8        | \$8.22             |
| TARGETED CASE MANAGEMENT                     | \$87,860.16           | 220        | \$399.36           | 10,169     | 46.2        | \$8.64             |
| COMMUNITY SUPPORT WAIVER                     | \$28,763.28           | 20         | \$1,438.16         | 7,295      | 364.8       | \$3.94             |
| STATE INSTITUTIONS                           | \$10,964.16           | 53 *       | \$206.87           | 1,269      | 23.9        | \$8.64             |
| ICF/INTELLECTUAL DISABILITIES                | \$0.00                | 0          | \$0.00             | 0          | 0.0         |                    |
| MENTAL HOSPITAL                              | \$0.00                | 0          | \$0.00             | 0          | 0.0         |                    |
| PSYCH CARE UNDER AGE 22                      | \$0.00                | 0          | \$0.00             | 0          | 0.0         | *                  |
| PSYCH REHAB-PUBLIC                           | \$0.00                | 0          | \$0.00             | 0          | 0.0         |                    |
| CSTAR - PUBLIC                               | \$0.00                | 0          | \$0.00             | 0          | 0.0         |                    |
| TARGETED CASE MANAGEMENT FSD CASE MANAGEMENT | \$10,964.16<br>\$0.00 | 53<br>0    | \$206.87<br>\$0.00 | 1,269<br>0 | 23.9<br>0.0 |                    |
| . OD ONCE IN AVAILABLE VI                    | ψ0.00                 | 0          | Ψ0.00              |            | 0.0         | ψ0.00              |
| EPSDT SERVICES                               | \$681.29              | 3 *        | \$227.10           | 75         | 25.0        | \$9.08             |
| EPSDT SCREENINGS                             | \$0.00                | 0          | \$0.00             | 0          | 0.0         |                    |
| EPSDT REFERRAL SERVICES                      | \$681.29              | 3          | \$227.10           | 75         | 25.0        |                    |
| EPSDT TARGETED CASE MGMT                     | \$0.00                | 0          | \$0.00             | 0          | 0.0         | \$0.00             |
| MANAGED CARE PREMIUMS                        | \$0.00                | 0 *        | \$0.00             |            |             |                    |
|  |                       |            | ·                  |            |             |                    |
| TOTAL  | \$2,047,622.04        | 2,019 *    | \$1,014.18         |            |             |                    |

<sup>\*</sup> Unduplicated total.

<sup>\*\*</sup> Recipients are not added to the total.

ELIGIBILITY CATEGORY: TICKET TO WORK HEALTH ASSURANCE (TWHA) PROGRAM - NON-PREMIUM NUMBER OF ELIGIBLES ENROLLED ON 08/31/16: 231

|   |                         |               | COST PER             | UNITS OF | UNITS PER    | COST PER           |
|---|-------------------------|---------------|----------------------|----------|--------------|--------------------|
|   | EXPENDITURES            | RECIPIENTS    | RECIPIENT            | SERVICE  | RECIPIENT    | SERVICE            |
| NURSING FACILITIES                              | \$0.00                  | 0 *           | \$0.00               | 0        | 0.0          | \$0.00             |
| HOSPITALS                                       | \$75,282.30             | 72 *          | \$1,045.59           | 1,540    | 21.4         | \$48.88            |
| INPATIENT                                       | \$21,500.33             | 3             | \$7,166.78           | 35       | 11.7         | \$614.30           |
| OUTPATIENT                                      | \$53,781.97             | 72            | \$746.97             | 1,505    | 20.9         | \$35.74            |
| DENTAL SERVICES                                 | \$0.00                  | 0 *           | \$0.00               | 0        | 0.0          | \$0.00             |
| DENTAL SERVICES                                 | φυ.υυ                   | U             | \$0.00               | U        | 0.0          | φ0.00              |
| PHARMACY  | \$52,582.54             | 98 *          | \$536.56             | 330      | 3.4          | \$159.34           |
| PART D - COPAYS                                 | \$191.26                | 67 *          | \$2.85               | 389      | 5.8          | \$0.49             |
|   |                         |               | ·                    |          |              |                    |
| PHYSICIAN RELATED                               | \$24,191.95             | 139 *         | \$174.04             | 944      | 6.8          | \$25.63            |
| PHYSICIAN<br>CLINIC                             | \$183.45<br>\$18,670.34 | 5<br>102      | \$36.69              | 7<br>796 | 1.4<br>7.8   | \$26.21<br>\$23.46 |
| FAMILY PLANNING                                 | \$17.82                 | 102           | \$183.04<br>\$17.82  | 1        | 1.0          | \$17.82            |
| X-RAY AND LAB                                   | \$2,210.42              | 18            | \$122.80             | 65       | 3.6          | \$34.01            |
| NURSE PRACTITIONER                              | \$12.22                 | 1             | \$12.22              | 1        | 1.0          | \$12.22            |
| PODIATRY  | \$325.41                | 11            | \$29.58              | 18       | 1.6          | \$18.08            |
| CRNA SERVICES                                   | \$0.00                  | 0             | \$0.00               | 0        | 0.0          | \$0.00             |
| RURAL HEALTH CLINICS                            | \$1,333.12<br>\$0.00    | 24            | \$55.55              | 29       | 1.2          | \$45.97            |
| CASE MANAGEMENT FED QUALIFIED HEALTH CARE       | \$0.00<br>\$1,263.41    | <u>0</u><br>9 | \$0.00<br>\$140.38   | 0<br>14  | 0.0<br>1.6   | \$0.00<br>\$90.24  |
| PSYCHOLOGIST SERVICES                           | \$175.76                | 8             | \$21.97              | 13       | 1.6          | \$13.52            |
|   |                         |               |                      |          |              |                    |
| IN-HOME SERVICES                                | \$13,334.68             | 12 *          | \$1,111.22           | 2,802    | 233.5        | \$4.76             |
| HOME HEALTH SERVICES                            | \$623.44                | 1             | \$623.44             | 8        | 8.0          | \$77.93            |
| ADULT DAY HEALTH CARE AGED AND DISABLED WAIVER  | \$0.00<br>\$0.00        | 0             | \$0.00<br>\$0.00     | 0        | 0.0          | \$0.00<br>\$0.00   |
| PERSONAL CARE                                   | \$12.711.24             | 11            | \$1.155.57           | 2.794    | 254.0        | \$4.55             |
| AIDS WAIVER                                     | \$0.00                  | 0             | \$0.00               | 2,734    | 0.0          | \$0.00             |
| PHYSICAL DISABLED WAIVER                        | \$0.00                  | 0             | \$0.00               | 0        | 0.0          | \$0.00             |
| INDEPENDENT LIVING WAIVER                       | \$0.00                  | 0             | \$0.00               | 0        | 0.0          | \$0.00             |
| DELLAR AND OREGINETY OF DATES                   | A40.077.00              | 40.*          | A=== =0              | 0.074    | 101.0        | A0.57              |
| REHAB AND SPECIALTY SERVICES AUDIOLOGY SERVICES | \$10,977.88<br>\$0.00   | 19 *<br>0     | \$577.78<br>\$0.00   | 3,071    | 161.6<br>0.0 | \$3.57<br>\$0.00   |
| OPTOMETRIC SERVICES                             | \$132.69                | 5             | \$26.54              | 8        | 1.6          | \$16.59            |
| DURABLE MEDICAL EQUIPMENT                       | \$3,210.68              | 12            | \$267.56             | 2,884    | 240.3        | \$1.11             |
| AMBULANCE SERVICES                              | \$421.55                | 2             | \$210.78             | 137      | 68.5         | \$3.08             |
| REHABILITATION CENTER                           | \$0.00                  | 0             | \$0.00               | 0        | 0.0          | \$0.00             |
| HOSPICE   | \$7,184.40              | 1<br>0        | \$7,184.40<br>\$0.00 | 40       | 40.0         | \$179.61           |
| NON-EMERGENCY TRANS NON-PARTICIPATING PROV      | \$0.00<br>\$0.00        | 0             | \$0.00               | 0        | 0.0          | \$0.00<br>\$0.00   |
| COMPREHENSIVE DAY REHAB                         | \$0.00                  | 0             | \$0.00               | 0        | 0.0          | \$0.00             |
| DISEASE MANAGEMENT                              | \$28.56                 | 1             | \$28.56              | 2        | 2.0          | \$14.28            |
|   |                         |               |                      |          |              |                    |
| BUY-IN PREMIUMS                                 | \$0.00                  | 0 **          | \$0.00               |          |              |                    |
| PART-A<br>PART-B                                | \$0.00<br>\$0.00        | 0             | \$0.00<br>\$0.00     |          |              |                    |
| FART-B  | φ0.00                   | U             | \$0.00               |          |              |                    |
| MENTAL HEALTH SERVICES                          | \$373,349.98            | 126 *         | \$2,963.10           | 15,498   | 123.0        | \$24.09            |
| PRIVATE HOME ICF/ID                             | \$0.00                  | 0             | \$0.00               |          | 0.0          | \$0.00             |
| ID/DD WAIVER                                    | \$319,518.26            | 81            | \$3,944.67           |          | 126.7        | \$31.14            |
| PSYCH REHAB-PRIVATE CSTAR - PRIVATE             | \$10,778.62<br>\$29.94  | 14<br>1       | \$769.90<br>\$29.94  |          | 27.7<br>2.0  | \$27.78<br>\$14.97 |
| TARGETED CASE MANAGEMENT                        | \$32,615.13             | 92            | \$354.51             | 3,775    | 41.0         |                    |
| COMMUNITY SUPPORT WAIVER                        | \$10,408.03             | 9             | \$1,156.45           |          | 119.0        | \$9.72             |
|   |                         |               |                      |          |              |                    |
| STATE INSTITUTIONS                              | \$2,177.28              | 11 *          | \$197.93             |          | 22.9         | \$8.64             |
| ICF/INTELLECTUAL DISABILITIES MENTAL HOSPITAL   | \$0.00<br>\$0.00        | 0             | \$0.00<br>\$0.00     |          | 0.0          | \$0.00<br>\$0.00   |
| PSYCH CARE UNDER AGE 22                         | \$0.00                  | 0             | \$0.00               |          |              |                    |
| PSYCH REHAB-PUBLIC                              | \$0.00                  | 0             | \$0.00               |          | 0.0          | \$0.00             |
| CSTAR - PUBLIC                                  | \$0.00                  | 0             | \$0.00               | 0        | 0.0          | \$0.00             |
| TARGETED CASE MANAGEMENT                        | \$2,177.28              | 11            | \$197.93             |          | 22.9         | \$8.64             |
| FSD CASE MANAGEMENT                             | \$0.00                  | 0             | \$0.00               | 0        | 0.0          | \$0.00             |
| EPSDT SERVICES                                  | \$409.96                | 3 *           | \$136.65             | 40       | 13.3         | \$10.25            |
| EPSDT SCREENINGS                                | \$0.00                  | 0             | \$0.00               |          |              |                    |
| EPSDT REFERRAL SERVICES                         | \$409.96                | 3             | \$136.65             | 40       | 13.3         | \$10.25            |
| EPSDT TARGETED CASE MGMT                        | \$0.00                  | 0             | \$0.00               | 0        | 0.0          | \$0.00             |
| MANAGED CARE PREMIUMS                           | \$0.00                  | 0 *           | \$0.00               |          |              |                    |
| MANAGED GAILE FREIWIONIO                        | φυ.υυ                   | U "           | φυ.00                |          |              |                    |
| TOTAL   | \$552,497.83            | 237 *         | \$2,331.21           |          |              |                    |
|   |                         |               |                      |          |              |                    |

<sup>\*</sup> Unduplicated total.

<sup>\*\*</sup> Recipients are not added to the total.

ELIGIBILITY CATEGORY: WOMEN WITH BREAST OR CERVICAL CANCER (BCCT)

NUMBER OF ELIGIBLES ENROLLED ON 08/31/16: 1,598

|  |                                |             | COST PER                 | UNITS OF      | UNITS PER          | COST PER            |
|--|--------------------------------|-------------|--------------------------|---------------|--------------------|---------------------|
|  | EXPENDITURES                   | RECIPIENTS  | RECIPIENT                | SERVICE       | RECIPIENT          | SERVICE             |
| NURSING FACILITIES                               | \$0.00                         | 0 *         | \$0.00                   | 0             | 0.0                | \$0.00              |
| HOSBITALS  | ¢4 426 622 04                  | 600 *       | \$2.402.40               | 47.070        | 25.0               | ¢04.45              |
| INPATIENT  | \$1,436,623.01<br>\$164,438.74 | 683 *<br>39 | \$2,103.40<br>\$4,216.38 | 17,072<br>181 | 25.0<br>4.6        | \$84.15<br>\$908.50 |
| OUTPATIENT                                       | \$1,272,184.27                 | 675         | \$1,884.72               | 16,891        | 25.0               | \$75.32             |
| OOTI ATIENT                                      | ψ1,E72,101.E7                  | 010         | ψ1,001.72                | 10,001        | 20.0               | ψ10.02              |
| DENTAL SERVICES                                  | \$1,628.45                     | 9 *         | \$180.94                 | 32            | 3.6                | \$50.89             |
| PHARMACY   | \$582,004.60                   | 932 *       | \$624.47                 | 4,364         | 4.7                | \$133.36            |
| FHARWACT   | \$362,004.60                   | 932         | <b>Φ024.4</b> 1          | 4,304         | 4.7                | φ133.30             |
| PART D - COPAYS                                  | \$326.02                       | 71 *        | \$4.59                   | 476           | 6.7                | \$0.68              |
| DUVERGIANI DEL ATED                              | #204 000 00                    | 040 *       | \$417.01                 | 40.004        | 04.4               | ¢40.70              |
| PHYSICIAN RELATED PHYSICIAN                      | \$381,980.20<br>\$634.48       | 916 *       | \$417.01<br>\$57.68      | 19,361<br>16  | <u>21.1</u><br>1.5 | \$19.73<br>\$39.66  |
| CLINIC   | \$291,223.92                   | 797         | \$365.40                 | 18,118        | 22.7               | \$16.07             |
| FAMILY PLANNING                                  | \$265.80                       | 6           | \$44.30                  | 73            | 12.2               | \$3.64              |
| X-RAY AND LAB                                    | \$38.644.33                    | 190         | \$203.39                 | 628           | 3.3                | \$61.54             |
| NURSE PRACTITIONER                               | \$36.48                        | 1           | \$36.48                  | 1             | 1.0                | \$36.48             |
| PODIATRY   | \$622.41                       | 5           | \$124.48                 | 10            | 2.0                | \$62.24             |
| CRNA SERVICES                                    | \$0.00                         | 0           | \$0.00                   | 0             | 0.0                | \$0.00              |
| RURAL HEALTH CLINICS                             | \$14,011.00                    | 85          | \$164.84                 | 130           | 1.5                | \$107.78            |
| CASE MANAGEMENT                                  | \$0.00                         | 0           | \$0.00                   | 0             | 0.0                | \$0.00              |
| FED QUALIFIED HEALTH CARE PSYCHOLOGIST SERVICES  | \$35,947.33                    | 118         | \$304.64                 | 368<br>17     | 3.1                | \$97.68             |
| PSYCHOLOGIST SERVICES                            | \$594.45                       | /           | \$84.92                  | 17            | 2.4                | \$34.97             |
| IN-HOME SERVICES                                 | \$129,109.29                   | 101 *       | \$1,278.31               | 31,908        | 315.9              | \$4.05              |
| HOME HEALTH SERVICES                             | \$4,270.22                     | 10          | \$427.02                 | 1,514         | 151.4              | \$2.82              |
| ADULT DAY HEALTH CARE                            | \$0.00                         | 0           | \$0.00                   | 0             | 0.0                | \$0.00              |
| AGED AND DISABLED WAIVER                         | \$730.80                       | 1           | \$730.80                 | 168           | 168.0              | \$4.35              |
| PERSONAL CARE                                    | \$124,108.27                   | 90          | \$1,378.98               | 30,226        | 335.8              | \$4.11              |
| AIDS WAIVER                                      | \$0.00                         | 0           | \$0.00                   | 0             | 0.0                | \$0.00              |
| PHYSICAL DISABLED WAIVER                         | \$0.00                         | 0           | \$0.00                   | 0             | 0.0                | \$0.00              |
| INDEPENDENT LIVING WAIVER                        | \$0.00                         | 0           | \$0.00                   | 0             | 0.0                | \$0.00              |
| REHAB AND SPECIALTY SERVICES                     | \$39,272.03                    | 1.670 *     | \$23.52                  | 5,144         | 3.1                | \$7.63              |
| AUDIOLOGY SERVICES                               | \$19.20                        | 1,070       | \$19.20                  | 1             | 1.0                | \$19.20             |
| OPTOMETRIC SERVICES                              | \$1,380.34                     | 18          | \$76.69                  | 55            | 3.1                | \$25.10             |
| DURABLE MEDICAL EQUIPMENT                        | \$9,826.84                     | 66          | \$148.89                 | 1,158         | 17.5               | \$8.49              |
| AMBULANCE SERVICES                               | \$9,903.04                     | 20          | \$495.15                 | 322           | 16.1               | \$30.75             |
| REHABILITATION CENTER                            | \$0.00                         | 0           | \$0.00                   | 0             | 0.0                | \$0.00              |
| HOSPICE  | \$16,835.07                    | 5           | \$3,367.01               | 95            | 19.0               | \$177.21            |
| NON-EMERGENCY TRANS                              | \$1,307.54                     | 1,663       | \$0.79                   | 3,513         | 2.1                | \$0.37              |
| NON-PARTICIPATING PROV COMPREHENSIVE DAY REHAB   | \$0.00<br>\$0.00               | 0           | \$0.00<br>\$0.00         | 0             | 0.0                | \$0.00<br>\$0.00    |
| DISEASE MANAGEMENT                               | \$0.00                         | 0           | \$0.00                   | 0             | 0.0                | \$0.00              |
| DICEAGE WAINAGEWEINT                             | ψ0.00                          | U           | Ψ0.00                    | O             | 0.0                | Ψ0.00               |
| BUY-IN PREMIUMS                                  | \$0.00                         | 0 **        | \$0.00                   |               |                    |                     |
| PART-A   | \$0.00                         | 0           | \$0.00                   |               |                    |                     |
| PART-B   | \$0.00                         | 0           | \$0.00                   |               |                    |                     |
| MENTAL LIEALTH CERVICES                          | <b>#0.507.00</b>               | 40.*        | <b>074.45</b>            | 400           | 40.0               | <b>#07.00</b>       |
| PRIVATE HOME ICF/ID                              | \$3,567.86<br>\$0.00           | 13 *        | \$274.45<br>\$0.00       |               | 10.2<br>0.0        | \$27.03<br>\$0.00   |
| ID/DD WAIVER                                     | \$0.00                         | 0           | \$0.00                   | 0             | 0.0                | \$0.00              |
| PSYCH REHAB-PRIVATE                              | \$2,538.06                     | 8           | \$317.26                 | 88            | 11.0               | \$28.84             |
| CSTAR - PRIVATE                                  | \$960.32                       | 4           | \$240.08                 | 40            | 10.0               | \$24.01             |
| TARGETED CASE MANAGEMENT                         | \$69.48                        | 1           | \$69.48                  | 4             | 4.0                | \$17.37             |
| COMMUNITY SUPPORT WAIVER                         | \$0.00                         | 0           | \$0.00                   | 0             | 0.0                | \$0.00              |
|  |                                |             |                          |               |                    |                     |
| STATE INSTITUTIONS                               | \$0.00                         | 0 *         | \$0.00                   | 0             | 0.0                | \$0.00              |
| ICF/INTELLECTUAL DISABILITIES                    | \$0.00                         | 0           | \$0.00                   | 0             | 0.0                | \$0.00              |
| MENTAL HOSPITAL PSYCH CARE UNDER AGE 22          | \$0.00<br>\$0.00               | 0           | \$0.00<br>\$0.00         | 0             | 0.0                | \$0.00<br>\$0.00    |
| PSYCH CARE UNDER AGE 22 PSYCH REHAB-PUBLIC       | \$0.00                         | 0           | \$0.00<br>\$0.00         | 0             | 0.0                | \$0.00              |
| CSTAR - PUBLIC                                   | \$0.00                         | 0           | \$0.00                   | 0             | 0.0                |                     |
| TARGETED CASE MANAGEMENT                         | \$0.00                         | 0           | \$0.00                   | 0             | 0.0                | \$0.00              |
| FSD CASE MANAGEMENT                              | \$0.00                         | 0           | \$0.00                   | 0             | 0.0                | \$0.00              |
|  |                                |             |                          |               |                    |                     |
| EPSDT SERVICES                                   | \$132.00                       | 1 *         | \$132.00                 | 186           | 186.0              | \$0.71              |
| EPSDT SCREENINGS                                 | \$0.00                         | 0           | \$0.00                   | 0             | 0.0                | \$0.00              |
| EPSDT REFERRAL SERVICES EPSDT TARGETED CASE MGMT | \$132.00<br>\$0.00             | 1 0         | \$132.00<br>\$0.00       | 186<br>0      | 186.0<br>0.0       | \$0.71<br>\$0.00    |
| LI 3DT TANGETED CASE MIGINIT                     | φυ.υυ                          | U           | φυ.υυ                    | 0             | 0.0                | φυ.υυ               |
| MANAGED CARE PREMIUMS                            | \$0.00                         | 0 *         | \$0.00                   |               |                    |                     |
|  |                                |             |                          |               |                    |                     |
| TOTAL  | \$2,574,643.46                 | 1,733 *     | \$1,485.66               |               |                    |                     |

<sup>\*</sup> Unduplicated total.

<sup>\*\*</sup> Recipients are not added to the total.

ELIGIBILITY CATEGORY: PRESUMPTIVE ELIGIBILITY FOR KIDS NUMBER OF ELIGIBLES ENROLLED ON 08/31/16: 175

|   |                            |            | COST PER             | UNITS OF | UNITS PER | COST PER            |
|---|----------------------------|------------|----------------------|----------|-----------|---------------------|
|   | EXPENDITURES               | RECIPIENTS | RECIPIENT            | SERVICE  | RECIPIENT | SERVICE             |
| NURSING FACILITIES                      | \$0.00                     | 0 *        | \$0.00               | 0        | 0.0       | \$0.00              |
| HOSPITALS                               | \$301,891.12               | 68 *       | \$4,439.58           | 1,082    | 15.9      | \$279.01            |
| INPATIENT                               | \$238,942.65               | 26         | \$9,190.10           | 267      | 10.3      | \$894.92            |
| OUTPATIENT                              | \$62,948.47                | 53         | \$1,187.71           | 815      | 15.4      | \$77.24             |
|   |                            |            | . ,                  |          |           | ·                   |
| DENTAL SERVICES                         | \$501.33                   | 5 *        | \$100.27             | 21       | 4.2       | \$23.87             |
| PHARMACY                                | \$15,466.00                | 47 *       | \$329.06             | 103      | 2.2       | \$150.16            |
|   |                            |            |                      |          |           |                     |
| PART D - COPAYS                         | \$0.00                     | 0 *        | \$0.00               | 0        | 0.0       | \$0.00              |
| PHYSICIAN RELATED                       | \$124,319.93               | 165 *      | \$753.45             | 2.154    | 13.1      | \$57.72             |
| PHYSICIAN                               | \$243.13                   | 2          | \$121.57             | 4        | 2.0       | \$60.78             |
| CLINIC                                  | \$100,368.39               | 71         | \$1,413.64           | 1,782    | 25.1      | \$56.32             |
| FAMILY PLANNING                         | \$0.00                     | 0          | \$0.00               | 0        | 0.0       | \$0.00              |
| X-RAY AND LAB                           | \$1,366.46                 | 22         | \$62.11              | 67       | 3.1       | \$20.39             |
| NURSE PRACTITIONER PODIATRY             | \$0.00                     | 0          | \$0.00               | 0        | 0.0       | \$0.00              |
| CRNA SERVICES                           | \$0.00<br>\$0.00           | 0          | \$0.00<br>\$0.00     | 0        | 0.0       | \$0.00<br>\$0.00    |
| RURAL HEALTH CLINICS                    | \$0.00                     | 0          | \$0.00               | 0        | 0.0       | \$0.00              |
| CASE MANAGEMENT                         | \$23.00                    | 1          | \$23.00              | 1        | 1.0       | \$23.00             |
| FED QUALIFIED HEALTH CARE               | \$22,293.69                | 79         | \$282.20             | 298      | 3.8       | \$74.81             |
| PSYCHOLOGIST SERVICES                   | \$25.26                    | 1          | \$25.26              | 2        | 2.0       | \$12.63             |
| IN-HOME SERVICES                        | \$0.00                     | 0 *        | \$0.00               | 0        | 0.0       | \$0.00              |
| HOME HEALTH SERVICES                    | \$0.00                     | 0 "        | \$0.00               | 0        | 0.0       | \$0.00<br>\$0.00    |
| ADULT DAY HEALTH CARE                   | \$0.00                     | 0          | \$0.00               | 0        | 0.0       | \$0.00              |
| AGED AND DISABLED WAIVER                | \$0.00                     | 0          | \$0.00               | 0        | 0.0       | \$0.00              |
| PERSONAL CARE                           | \$0.00                     | 0          | \$0.00               | 0        | 0.0       | \$0.00              |
| AIDS WAIVER                             | \$0.00                     | 0          | \$0.00               | 0        | 0.0       | \$0.00              |
| PHYSICAL DISABLED WAIVER                | \$0.00                     | 0          | \$0.00               | 0        | 0.0       | \$0.00              |
| INDEPENDENT LIVING WAIVER               | \$0.00                     | 0          | \$0.00               | 0        | 0.0       | \$0.00              |
| REHAB AND SPECIALTY SERVICES            | \$2,294.33                 | 253 *      | \$9.07               | 718      | 2.8       | \$3.20              |
| AUDIOLOGY SERVICES                      | \$0.00                     | 0          | \$0.00               | 0        | 0.0       | \$0.00              |
| OPTOMETRIC SERVICES                     | \$232.83                   | 5          | \$46.57              | 11       | 2.2       | \$21.17             |
| DURABLE MEDICAL EQUIPMENT               | \$15.72                    | 1          | \$15.72              | 0        | 0.0       | \$0.00              |
| AMBULANCE SERVICES                      | \$1,861.36                 | 5          | \$372.27             | 50       | 10.0      | \$37.23             |
| REHABILITATION CENTER HOSPICE           | \$0.00                     | 0          | \$0.00               | 0        | 0.0       | \$0.00<br>\$0.00    |
| NON-EMERGENCY TRANS                     | \$0.00<br>\$184.42         | 248        | \$0.00<br>\$0.74     | 657      | 2.7       | \$0.00<br>\$0.28    |
| NON-PARTICIPATING PROV                  | \$0.00                     | 0          | \$0.00               | 037      | 0.0       | \$0.00              |
| COMPREHENSIVE DAY REHAB                 | \$0.00                     | 0          | \$0.00               | 0        | 0.0       | \$0.00              |
| DISEASE MANAGEMENT                      | \$0.00                     | 0          | \$0.00               | 0        | 0.0       | \$0.00              |
| DLIV IN DDEMILING                       | <b>#0.00</b>               | 0 **       | <b>#0.00</b>         |          |           |                     |
| BUY-IN PREMIUMS PART-A                  | \$0.00<br>\$0.00           | 0 **       | \$0.00<br>\$0.00     |          |           |                     |
| PART-B                                  | \$0.00                     | 0          | \$0.00               |          |           |                     |
|   |                            |            |                      |          |           |                     |
| MENTAL HEALTH SERVICES                  | \$0.00                     | 0 *        | \$0.00               |          |           |                     |
| PRIVATE HOME ICF/ID                     | \$0.00                     | 0          | \$0.00               |          |           | \$0.00              |
| ID/DD WAIVER                            | \$0.00<br>\$0.00           | 0          | \$0.00<br>\$0.00     |          | 0.0       | \$0.00              |
| PSYCH REHAB-PRIVATE CSTAR - PRIVATE     | \$0.00                     | 0          | \$0.00               |          |           | \$0.00<br>\$0.00    |
| TARGETED CASE MANAGEMENT                | \$0.00                     | 0          | \$0.00               |          | 0.0       | \$0.00              |
| COMMUNITY SUPPORT WAIVER                | \$0.00                     | 0          | \$0.00               |          |           | \$0.00              |
|   |                            |            |                      |          |           |                     |
| STATE INSTITUTIONS                      | \$0.00                     | 0 *        | \$0.00               |          | 0.0       | \$0.00              |
| ICF/INTELLECTUAL DISABILITIES           | \$0.00                     | 0          | \$0.00               |          | 0.0       | \$0.00              |
| MENTAL HOSPITAL PSYCH CARE UNDER AGE 22 | \$0.00<br>\$0.00           | 0          | \$0.00<br>\$0.00     |          | 0.0       | \$0.00<br>\$0.00    |
| PSYCH REHAB-PUBLIC                      | \$0.00                     | 0          | \$0.00               |          | 0.0       | \$0.00              |
| CSTAR - PUBLIC                          | \$0.00                     | 0          | \$0.00               |          |           | \$0.00              |
| TARGETED CASE MANAGEMENT                | \$0.00                     | 0          | \$0.00               |          | 0.0       | \$0.00              |
| FSD CASE MANAGEMENT                     | \$0.00                     | 0          | \$0.00               | 0        | 0.0       | \$0.00              |
| EPSDT SERVICES                          | \$32,435.41                | 182 *      | \$178.22             | 394      | 2.2       | \$82.32             |
| EPSDT SCREENINGS                        | \$32,435.41<br>\$15,739.50 | 93         | \$178.22<br>\$169.24 |          | 1.1       | \$82.32<br>\$151.34 |
| EPSDT REFERRAL SERVICES                 | \$16,695.91                | 125        | \$133.57             | 290      | 2.3       | \$57.57             |
| EPSDT TARGETED CASE MGMT                | \$0.00                     | 0          | \$0.00               |          |           | \$0.00              |
|   |                            |            |                      |          |           |                     |
| MANAGED CARE PREMIUMS                   | \$0.00                     | 0 *        | \$0.00               |          |           |                     |
| TOTAL                                   | \$476,908.12               | 419 *      | \$1,138.21           |          |           |                     |
| IOIAL                                   | Φ410,9U6.12                | 419 "      | φ1,130.ZT            |          |           |                     |

<sup>\*</sup> Unduplicated total.

<sup>\*\*</sup> Recipients are not added to the total.

ELIGIBILITY CATEGORY: VOLUNTARY PLACEMENTS NUMBER OF ELIGIBLES ENROLLED ON 08/31/16: 0

|  |                  |            | COST PER         | UNITS OF | UNITS PER  | COST PER         |
|--|------------------|------------|------------------|----------|------------|------------------|
|  | EXPENDITURES     | RECIPIENTS | RECIPIENT        | SERVICE  | RECIPIENT  | SERVICE          |
| NURSING FACILITIES                         | \$0.00           | 0 *        | \$0.00           | 0        | 0.0        | \$0.00           |
| HOSPITALS                                  | \$0.00           | 0 *        | \$0.00           | 0        | 0.0        | \$0.00           |
| INPATIENT                                  | \$0.00           | 0          | \$0.00           | 0        | 0.0        | \$0.00           |
| OUTPATIENT                                 | \$0.00           | 0          | \$0.00           | 0        | 0.0        | \$0.00           |
|  |                  |            |                  |          |            |                  |
| DENTAL SERVICES                            | \$0.00           | 0 *        | \$0.00           | 0        | 0.0        | \$0.00           |
| PHARMACY                                   | \$0.00           | 0 *        | \$0.00           | 0        | 0.0        | \$0.00           |
| PART D - COPAYS                            | \$0.00           | 0 *        | \$0.00           | 0        | 0.0        | \$0.00           |
| PHYSICIAN RELATED                          | \$0.00           | 0 *        | \$0.00           | 0        | 0.0        | \$0.00           |
| PHYSICIAN                                  | \$0.00           | 0          | \$0.00           | 0        | 0.0        | \$0.00           |
| CLINIC                                     | \$0.00           | 0          | \$0.00           | 0        | 0.0        | \$0.00           |
| FAMILY PLANNING                            | \$0.00           | 0          | \$0.00           | 0        | 0.0        | \$0.00           |
| X-RAY AND LAB                              | \$0.00           | 0          | \$0.00           | 0        | 0.0        | \$0.00           |
| NURSE PRACTITIONER                         | \$0.00           | 0          | \$0.00           | 0        | 0.0        | \$0.00           |
| PODIATRY                                   | \$0.00           | 0          | \$0.00           | 0        | 0.0        | \$0.00           |
| CRNA SERVICES                              | \$0.00           | 0          | \$0.00           | 0        | 0.0        | \$0.00           |
| RURAL HEALTH CLINICS CASE MANAGEMENT       | \$0.00<br>\$0.00 | 0          | \$0.00<br>\$0.00 | 0        | 0.0<br>0.0 | \$0.00<br>\$0.00 |
| FED QUALIFIED HEALTH CARE                  | \$0.00           | 0          | \$0.00           | 0        | 0.0        | \$0.00           |
| PSYCHOLOGIST SERVICES                      | \$0.00           | 0          | \$0.00           | 0        | 0.0        | \$0.00           |
| TOTORIOZOGIOT GERVIOZO                     | Ψ0.00            | U          | ψ0.00            |          | 0.0        | Ψ0.00            |
| IN-HOME SERVICES                           | \$0.00           | 0 *        | \$0.00           | 0        | 0.0        | \$0.00           |
| HOME HEALTH SERVICES                       | \$0.00           | 0          | \$0.00           | 0        | 0.0        | \$0.00           |
| ADULT DAY HEALTH CARE                      | \$0.00           | 0          | \$0.00           | 0        | 0.0        | \$0.00           |
| AGED AND DISABLED WAIVER                   | \$0.00           | 0          | \$0.00           | 0        | 0.0        | \$0.00           |
| PERSONAL CARE                              | \$0.00           | 0          | \$0.00           | 0        | 0.0        | \$0.00           |
| AIDS WAIVER                                | \$0.00           | 0          | \$0.00           | 0        | 0.0        | \$0.00           |
| PHYSICAL DISABLED WAIVER                   | \$0.00           | 0          | \$0.00           | 0        | 0.0        | \$0.00           |
| INDEPENDENT LIVING WAIVER                  | \$0.00           | 0          | \$0.00           | 0        | 0.0        | \$0.00           |
| REHAB AND SPECIALTY SERVICES               | \$0.00           | 0 *        | \$0.00           | 0        | 0.0        | \$0.00           |
| AUDIOLOGY SERVICES                         | \$0.00           | 0          | \$0.00           | 0        | 0.0        | \$0.00           |
| OPTOMETRIC SERVICES                        | \$0.00           | 0          | \$0.00           | 0        | 0.0        | \$0.00           |
| DURABLE MEDICAL EQUIPMENT                  | \$0.00           | 0          | \$0.00           | 0        | 0.0        | \$0.00           |
| AMBULANCE SERVICES                         | \$0.00           | 0          | \$0.00           | 0        | 0.0        | \$0.00           |
| REHABILITATION CENTER                      | \$0.00           | 0          | \$0.00           | 0        | 0.0        | \$0.00           |
| HOSPICE                                    | \$0.00           | 0          | \$0.00           | 0        | 0.0        | \$0.00           |
| NON-EMERGENCY TRANS                        | \$0.00           | 0          | \$0.00           | 0        | 0.0        | \$0.00           |
| NON-PARTICIPATING PROV                     | \$0.00           | 0          | \$0.00           | 0        | 0.0        | \$0.00           |
| COMPREHENSIVE DAY REHAB                    | \$0.00           | 0          | \$0.00           | 0        | 0.0        | \$0.00           |
| DISEASE MANAGEMENT                         | \$0.00           | 0          | \$0.00           | 0        | 0.0        | \$0.00           |
| BUY-IN PREMIUMS                            | \$0.00           | 0 **       | \$0.00           |          |            |                  |
| PART-A                                     | \$0.00           | 0          | \$0.00           |          |            |                  |
| PART-B                                     | \$0.00           | 0          | \$0.00           |          |            |                  |
| MENTAL HEALTH SERVICES                     | \$0.00           | 0 *        | \$0.00           | 0        | 0.0        | \$0.00           |
| PRIVATE HOME ICF/ID                        | \$0.00           | 0          | \$0.00           | 0        | 0.0        | \$0.00           |
| ID/DD WAIVER                               | \$0.00           | 0          | \$0.00           | 0        | 0.0        | \$0.00           |
| PSYCH REHAB-PRIVATE                        | \$0.00           | 0          | \$0.00           | 0        | 0.0        | \$0.00           |
| CSTAR - PRIVATE                            | \$0.00           | 0          | \$0.00           | 0        | 0.0        | \$0.00           |
| TARGETED CASE MANAGEMENT                   | \$0.00           | 0          | \$0.00           | 0        | 0.0        | \$0.00           |
| COMMUNITY SUPPORT WAIVER                   | \$0.00           | 0          | \$0.00           | 0        | 0.0        | \$0.00           |
|  |                  |            |                  |          |            |                  |
| STATE INSTITUTIONS                         | \$0.00           | 0 *        | \$0.00           | 0        | 0.0        | \$0.00           |
| ICF/INTELLECTUAL DISABILITIES              | \$0.00           | 0          | \$0.00           | 0        | 0.0        | \$0.00           |
| MENTAL HOSPITAL PSYCH CARE UNDER AGE 22    | \$0.00<br>\$0.00 | 0          | \$0.00<br>\$0.00 | 0        | 0.0        | \$0.00<br>\$0.00 |
| PSYCH CARE UNDER AGE 22 PSYCH REHAB-PUBLIC | \$0.00           | 0          | \$0.00           | 0        | 0.0        | \$0.00           |
| CSTAR - PUBLIC                             | \$0.00           | 0          | \$0.00           | 0        | 0.0        | \$0.00           |
| TARGETED CASE MANAGEMENT                   | \$0.00           | 0          | \$0.00           | 0        | 0.0        | \$0.00           |
| FSD CASE MANAGEMENT                        | \$0.00           | 0          | \$0.00           | 0        | 0.0        | \$0.00           |
| EPSDT SERVICES                             | \$0.00           | 0 *        | \$0.00           | 0        | 0.0        | \$0.00           |
| EPSDT SCREENINGS                           | \$0.00           | 0          | \$0.00           | 0        | 0.0        | \$0.00           |
| EPSDT REFERRAL SERVICES                    | \$0.00           | 0          | \$0.00           | 0        | 0.0        | \$0.00           |
| EPSDT TARGETED CASE MGMT                   | \$0.00           | 0          | \$0.00           | 0        | 0.0        | \$0.00           |
| MANAGED CARE PREMIUMS                      | \$0.00           | 0 *        | \$0.00           |          |            |                  |
|  |                  |            |                  |          |            |                  |
| TOTAL                                      | \$0.00           | 0 *        | \$0.00           |          |            |                  |

<sup>\*</sup> Unduplicated total.

<sup>\*\*</sup> Recipients are not added to the total.

ELIGIBILITY CATEGORY: INDEPENDENT FOSTER CARE CHILDREN AGE 18-26

NUMBER OF ELIGIBLES ENROLLED ON 08/31/16: 3,239

|   |                        |            | COST PER                                | UNITS OF   | UNITS PER  | COST PER           |
|---|------------------------|------------|---|------------|------------|--------------------|
|   | EXPENDITURES           | RECIPIENTS | RECIPIENT                               | SERVICE    | RECIPIENT  | SERVICE            |
| NURSING FACILITIES                              | \$0.00                 | 0 *        | \$0.00                                  | 0          | 0.0        | \$0.00             |
| HOSPITALS                                       | \$381,435.83           | 426 *      | \$895.39                                | 3.464      | 8.1        | \$110.11           |
| INPATIENT                                       | \$176,771.72           | 426        | \$3,928.26                              | 226        | 5.0        | \$782.18           |
| OUTPATIENT                                      | \$204,664.11           | 411        | \$497.97                                | 3,238      | 7.9        | \$63.21            |
|   | <b>4</b> -0 1,00 1111  |            | *************************************** | 3,233      |            | 733                |
| DENTAL SERVICES                                 | \$1,814.92             | 14 *       | \$129.64                                | 42         | 3.0        | \$43.21            |
|   | A                      |            | A                                       |            |            | ***                |
| PHARMACY  | \$215,719.19           | 639 *      | \$337.59                                | 2,191      | 3.4        | \$98.46            |
| PART D - COPAYS                                 | \$55.95                | 26 *       | \$2.15                                  | 185        | 7.1        | \$0.30             |
| TAKT D-001 ATO                                  | ψ55.95                 | 20         | Ψ2.13                                   | 100        | 7.1        | ψ0.50              |
| PHYSICIAN RELATED                               | \$126,809.87           | 641 *      | \$197.83                                | 5,584      | 8.7        | \$22.71            |
| PHYSICIAN                                       | \$266.54               | 4          | \$66.64                                 | 13         | 3.3        | \$20.50            |
| CLINIC  | \$69,943.80            | 405        | \$172.70                                | 4,439      | 11.0       | \$15.76            |
| FAMILY PLANNING                                 | \$11,403.10            | 113        | \$100.91                                | 295        | 2.6        | \$38.65            |
| X-RAY AND LAB                                   | \$9,301.95             | 120        | \$77.52                                 | 346        | 2.9        | \$26.88            |
| NURSE PRACTITIONER                              | \$0.00                 | 0          | \$0.00                                  | 0          | 0.0        | \$0.00             |
| PODIATRY  | \$507.39               | 5          | \$101.48                                | 9          | 1.8        | \$56.38            |
| CRNA SERVICES                                   | \$0.00                 | 0          | \$0.00                                  | 0          | 0.0        | \$0.00             |
| RURAL HEALTH CLINICS CASE MANAGEMENT            | \$12,435.80<br>\$98.08 | 85<br>4    | \$146.30<br>\$24.52                     | 133        | 1.6<br>1.0 | \$93.50<br>\$24.52 |
| FED QUALIFIED HEALTH CARE                       | \$21,116.90            | 78         | \$270.73                                | 299        | 3.8        | \$24.52<br>\$70.63 |
| PSYCHOLOGIST SERVICES                           | \$1,736.31             | 23         | \$270.73<br>\$75.49                     | 299<br>46  | 2.0        | \$37.75            |
| TOTOTIOEGGIOT CERTICES                          | ψ1,700.01              | 20         | ψ10.43                                  | 40         | 2.0        | ψ01.10             |
| IN-HOME SERVICES                                | \$5,295.67             | 5 *        | \$1,059.13                              | 1,220      | 244.0      | \$4.34             |
| HOME HEALTH SERVICES                            | \$813.87               | 3          | \$271.29                                | 84         | 28.0       | \$9.69             |
| ADULT DAY HEALTH CARE                           | \$0.00                 | 0          | \$0.00                                  | 0          | 0.0        | \$0.00             |
| AGED AND DISABLED WAIVER                        | \$0.00                 | 0          | \$0.00                                  | 0          | 0.0        | \$0.00             |
| PERSONAL CARE                                   | \$4,481.80             | 2          | \$2,240.90                              | 1,136      | 568.0      | \$3.95             |
| AIDS WAIVER                                     | \$0.00                 | 0          | \$0.00                                  | 0          | 0.0        | \$0.00             |
| PHYSICAL DISABLED WAIVER                        | \$0.00                 | 0          | \$0.00                                  | 0          | 0.0        | \$0.00             |
| INDEPENDENT LIVING WAIVER                       | \$0.00                 | 0          | \$0.00                                  | 0          | 0.0        | \$0.00             |
| DELLAD AND ODECLAL TV OF DVICES                 | <b>#00.007.74</b>      | 4.005 *    | C40.40                                  | 0.507      | 4.0        | <b>#</b> C CO      |
| REHAB AND SPECIALTY SERVICES AUDIOLOGY SERVICES | \$23,667.71            | 1,905 *    | \$12.42                                 | 3,587<br>0 | 1.9        | \$6.60<br>\$0.00   |
| OPTOMETRIC SERVICES                             | \$0.00<br>\$1,825.73   | 0<br>26    | \$0.00<br>\$70.22                       | 94         | 0.0<br>3.6 | \$0.00<br>\$19.42  |
| DURABLE MEDICAL EQUIPMENT                       | \$648.37               | 6          | \$108.06                                | 11         | 1.8        | \$58.94            |
| AMBULANCE SERVICES                              | \$20,449.64            | 50         | \$408.99                                | 524        | 10.5       | \$39.03            |
| REHABILITATION CENTER                           | \$0.00                 | 0          | \$0.00                                  | 0          | 0.0        | \$0.00             |
| HOSPICE   | \$0.00                 | 0          | \$0.00                                  | 0          | 0.0        | \$0.00             |
| NON-EMERGENCY TRANS                             | \$743.97               | 1,850      | \$0.40                                  | 2,958      | 1.6        | \$0.25             |
| NON-PARTICIPATING PROV                          | \$0.00                 | 0          | \$0.00                                  | 0          | 0.0        | \$0.00             |
| COMPREHENSIVE DAY REHAB                         | \$0.00                 | 0          | \$0.00                                  | 0          | 0.0        | \$0.00             |
| DISEASE MANAGEMENT                              | \$0.00                 | 0          | \$0.00                                  | 0          | 0.0        | \$0.00             |
|   | 20.00                  | 2 **       | <b>A</b> 2.22                           |            |            |                    |
| BUY-IN PREMIUMS                                 | \$0.00                 | 0 **       | \$0.00                                  |            |            |                    |
| PART-A<br>PART-B                                | \$0.00<br>\$0.00       | 0          | \$0.00<br>\$0.00                        |            |            |                    |
| PART-B  | \$0.00                 | U          | \$0.00                                  |            |            |                    |
| MENTAL HEALTH SERVICES                          | \$1,398,201.85         | 265 *      | \$5,276.23                              | 36,274     | 136.9      | \$38.55            |
| PRIVATE HOME ICF/ID                             | \$0.00                 | 0          | \$0.00                                  | 00,274     | 0.0        | \$0.00             |
| ID/DD WAIVER                                    | \$1,204,566.79         | 148        | \$8,138.96                              | 24,584     | 166.1      | \$49.00            |
| PSYCH REHAB-PRIVATE                             | \$115,034.92           | 79         | \$1,456.14                              | 2,402      | 30.4       |                    |
| CSTAR - PRIVATE                                 | \$10,660.07            | 23         | \$463.48                                | 688        | 29.9       | \$15.49            |
| TARGETED CASE MANAGEMENT                        | \$62,164.30            | 125        | \$497.31                                | 7,180      | 57.4       | \$8.66             |
| COMMUNITY SUPPORT WAIVER                        | \$5,775.77             | 5          | \$1,155.15                              | 1,420      | 284.0      | \$4.07             |
|   |                        |            |   |            |            |                    |
| STATE INSTITUTIONS                              | \$12,320.64            | 59 *       | \$208.82                                | 1,426      | 24.2       | \$8.64             |
| ICF/INTELLECTUAL DISABILITIES                   | \$0.00                 | 0          | \$0.00                                  | 0          | 0.0        |                    |
| MENTAL HOSPITAL                                 | \$0.00                 | 0          | \$0.00                                  | 0          | 0.0        |                    |
| PSYCH CARE UNDER AGE 22 PSYCH REHAB-PUBLIC      | \$0.00                 | 0          | \$0.00                                  | 0          | 0.0        |                    |
| CSTAR - PUBLIC                                  | \$0.00<br>\$0.00       | 0          | \$0.00<br>\$0.00                        | 0          | 0.0        |                    |
| TARGETED CASE MANAGEMENT                        | \$12,320.64            | 59         | \$0.00<br>\$208.82                      | 1,426      | 24.2       | \$0.00             |
| FSD CASE MANAGEMENT                             | \$0.00                 | 0          | \$0.00                                  | 0          | 0.0        | \$0.00             |
|   | ψ0.00                  | Ü          | Ψ0.00                                   | O O        | 5.0        | Ψ0.00              |
| EPSDT SERVICES                                  | \$8,834.93             | 84 *       | \$105.18                                | 395        | 4.7        | \$22.37            |
| EPSDT SCREENINGS                                | \$0.00                 | 0          | \$0.00                                  | 0          | 0.0        | \$0.00             |
| EPSDT REFERRAL SERVICES                         | \$8,834.93             | 84         | \$105.18                                | 395        | 4.7        |                    |
| EPSDT TARGETED CASE MGMT                        | \$0.00                 | 0          | \$0.00                                  | 0          | 0.0        | \$0.00             |
|   |                        |            |   |            |            |                    |
| MANAGED CARE PREMIUMS                           | \$192,708.54           | 1,134 *    | \$169.94                                |            |            |                    |
| TOTAL   | fo 202 205 42          | 0.450.4    | #000 T1                                 |            |            |                    |
| TOTAL   | \$2,366,865.10         | 2,456 *    | \$963.71                                |            |            | 1                  |

<sup>\*</sup> Unduplicated total.

<sup>\*\*</sup> Recipients are not added to the total.

ELIGIBILITY CATEGORY: SHOW ME HEALTHY BABIES NUMBER OF ELIGIBLES ENROLLED ON 08/31/16: 1,039

|   |                             |             | COST PER               | UNITS OF      | UNITS PER  | COST PER             |
|---|-----------------------------|-------------|------------------------|---------------|------------|----------------------|
|   | EXPENDITURES                | RECIPIENTS  | RECIPIENT              | SERVICE       | RECIPIENT  | SERVICE              |
| NURSING FACILITIES                                | \$0.00                      | 0 *         | \$0.00                 | 0             | 0.0        | \$0.00               |
| UCODITAL O  | <b>#</b> 400.040.00         | 444 *       | <b>#</b> 000 07        | 000           | 5.0        | 0404.54              |
| HOSPITALS INPATIENT                               | \$133,916.23<br>\$89.810.14 | 144 *<br>26 | \$929.97<br>\$3.454.24 | 829<br>127    | 5.8<br>4.9 | \$161.54<br>\$707.17 |
| OUTPATIENT  | \$44,106.09                 | 132         | \$3,454.24<br>\$334.14 | 702           | 5.3        | \$62.83              |
| OOT! ATIENT                                       | ψ++,100.00                  | 102         | Ψ004.14                | 702           | 0.0        | ψ02.00               |
| DENTAL SERVICES                                   | \$0.00                      | 0 *         | \$0.00                 | 0             | 0.0        | \$0.00               |
| PHARMACY  | \$26,585.99                 | 161 *       | \$165.13               | 380           | 2.4        | \$69.96              |
|   |                             |             |                        |               |            |                      |
| PART D - COPAYS                                   | \$0.00                      | 0 *         | \$0.00                 | 0             | 0.0        | \$0.00               |
| PHYSICIAN RELATED                                 | \$84,972.68                 | 251 *       | \$338.54               | 1,864         | 7.4        | \$45.59              |
| PHYSICIAN   | \$1,539.55                  | 4           | \$384.89               | 4             | 1.0        | \$384.89             |
| CLINIC  | \$33,545.31                 | 102         | \$328.88               | 1,159         | 11.4       | \$28.94              |
| FAMILY PLANNING                                   | \$309.14                    | 8           | \$38.64                | 6             | 0.8        | \$51.52              |
| X-RAY AND LAB                                     | \$12,286.70                 | 77          | \$159.57               | 291           | 3.8        | \$42.22              |
| NURSE PRACTITIONER PODIATRY                       | \$0.00                      | 0           | \$0.00                 | 0             | 0.0        | \$0.00               |
| CRNA SERVICES                                     | \$0.00<br>\$0.00            | 0           | \$0.00<br>\$0.00       | 0             | 0.0        | \$0.00<br>\$0.00     |
| RURAL HEALTH CLINICS                              | \$3,229.90                  | 17          | \$189.99               | 23            | 1.3        | \$140.43             |
| CASE MANAGEMENT                                   | \$273.80                    | 8           | \$34.23                | 8             | 1.0        | \$34.23              |
| FED QUALIFIED HEALTH CARE                         | \$33,788.28                 | 139         | \$243.08               | 373           | 2.7        | \$90.59              |
| PSYCHOLOGIST SERVICES                             | \$0.00                      | 0           | \$0.00                 | 0             | 0.0        | \$0.00               |
| IN HOME SERVICES                                  | <b>#0.00</b>                | 0.*         | <b>#0.00</b>           | 0             | 0.0        | <b>#0.00</b>         |
| IN-HOME SERVICES HOME HEALTH SERVICES             | \$0.00<br>\$0.00            | 0 *<br>0    | \$0.00<br>\$0.00       | 0             | 0.0        | \$0.00<br>\$0.00     |
| ADULT DAY HEALTH CARE                             | \$0.00                      | 0           | \$0.00                 | 0             | 0.0        | \$0.00               |
| AGED AND DISABLED WAIVER                          | \$0.00                      | 0           | \$0.00                 | 0             | 0.0        | \$0.00               |
| PERSONAL CARE                                     | \$0.00                      | 0           | \$0.00                 | 0             | 0.0        | \$0.00               |
| AIDS WAIVER                                       | \$0.00                      | 0           | \$0.00                 | 0             | 0.0        | \$0.00               |
| PHYSICAL DISABLED WAIVER                          | \$0.00                      | 0           | \$0.00                 | 0             | 0.0        | \$0.00               |
| INDEPENDENT LIVING WAIVER                         | \$0.00                      | 0           | \$0.00                 | 0             | 0.0        | \$0.00               |
|   | A4 500 40                   | 400 #       | <b>A</b> 2.24          | 4.470         | 2.1        | <b>*</b> 4 . 0 0     |
| REHAB AND SPECIALTY SERVICES                      | \$1,562.46                  | 486 *       | \$3.21                 | 1,173         | 2.4        | \$1.33               |
| AUDIOLOGY SERVICES OPTOMETRIC SERVICES            | \$0.00<br>\$63.86           | 0 2         | \$0.00<br>\$31.93      | <u>0</u><br>4 | 0.0<br>2.0 | \$0.00<br>\$15.97    |
| DURABLE MEDICAL EQUIPMENT                         | \$0.00                      | 0           | \$0.00                 | 0             | 0.0        | \$0.00               |
| AMBULANCE SERVICES                                | \$1,199.72                  | 1           | \$1,199.72             | 53            | 53.0       | \$22.64              |
| REHABILITATION CENTER                             | \$0.00                      | 0           | \$0.00                 | 0             | 0.0        | \$0.00               |
| HOSPICE   | \$0.00                      | 0           | \$0.00                 | 0             | 0.0        | \$0.00               |
| NON-EMERGENCY TRANS                               | \$240.14                    | 485         | \$0.50                 | 1,113         | 2.3        | \$0.22               |
| NON-PARTICIPATING PROV                            | \$0.00                      | 0           | \$0.00                 | 0             | 0.0        | \$0.00               |
| COMPREHENSIVE DAY REHAB                           | \$0.00                      | 0           | \$0.00                 | 0             | 0.0        | \$0.00               |
| DISEASE MANAGEMENT                                | \$58.74                     | 2           | \$29.37                | 3             | 1.5        | \$19.58              |
| BUY-IN PREMIUMS                                   | \$0.00                      | 0 **        | \$0.00                 |               |            |                      |
| PART-A  | \$0.00                      | 0           | \$0.00                 |               |            |                      |
| PART-B  | \$0.00                      | 0           | \$0.00                 |               |            |                      |
| MENTAL HEALTH SERVICES                            | \$0.00                      | 0 *         | \$0.00                 | 0             | 0.0        | \$0.00               |
| PRIVATE HOME ICF/ID                               | \$0.00                      | 0           | \$0.00                 | 0             | 0.0        | \$0.00               |
| ID/DD WAIVER                                      | \$0.00                      | 0           | \$0.00                 | 0             | 0.0        | \$0.00               |
| PSYCH REHAB-PRIVATE                               | \$0.00                      | 0           | \$0.00                 | 0             | 0.0        | \$0.00               |
| CSTAR - PRIVATE                                   | \$0.00                      | 0           | \$0.00                 | 0             | 0.0        | \$0.00               |
| TARGETED CASE MANAGEMENT COMMUNITY SUPPORT WAIVER | \$0.00<br>\$0.00            | 0           | \$0.00<br>\$0.00       | 0             | 0.0        | \$0.00               |
| COMMUNITY SUPPORT WAIVER                          | \$0.00                      | U           | \$0.00                 | U             | 0.0        | \$0.00               |
| STATE INSTITUTIONS                                | \$0.00                      | 0 *         | \$0.00                 | 0             | 0.0        | \$0.00               |
| ICF/INTELLECTUAL DISABILITIES                     | \$0.00                      | 0           | \$0.00                 | 0             | 0.0        | \$0.00               |
| MENTAL HOSPITAL                                   | \$0.00                      | 0           | \$0.00                 | 0             | 0.0        | \$0.00               |
| PSYCH CARE UNDER AGE 22                           | \$0.00                      | 0           | \$0.00                 | 0             | 0.0        | \$0.00               |
| PSYCH REHAB-PUBLIC                                | \$0.00                      | 0           | \$0.00                 | 0             | 0.0        | \$0.00               |
| CSTAR - PUBLIC                                    | \$0.00                      | 0           | \$0.00                 | 0             | 0.0        | \$0.00               |
| TARGETED CASE MANAGEMENT FSD CASE MANAGEMENT      | \$0.00<br>\$0.00            | 0           | \$0.00<br>\$0.00       | 0             | 0.0        | \$0.00<br>\$0.00     |
| 1 3D CASE IVIAINAGEIVIEIVI                        | φυ.υυ                       | U           | φυ.υυ                  | 0             | 0.0        | φυ.υυ                |
| EPSDT SERVICES                                    | \$1,931.94                  | 11 *        | \$175.63               | 23            | 2.1        | \$84.00              |
| EPSDT SCREENINGS                                  | \$121.44                    | 1           | \$121.44               | 1             | 1.0        | \$121.44             |
| EPSDT REFERRAL SERVICES                           | \$1,810.50                  | 10          | \$181.05               | 22            | 2.2        | \$82.30              |
| EPSDT TARGETED CASE MGMT                          | \$0.00                      | 0           | \$0.00                 | 0             | 0.0        | \$0.00               |
| MANAGED CARE PREMIUMS                             | \$155,396.29                | 371 *       | \$418.86               |               |            |                      |
|   |                             |             |                        |               |            |                      |
| TOTAL   | \$404,365.59                | 565 *       | \$715.69               |               |            |                      |

<sup>\*</sup> Unduplicated total.

<sup>\*\*</sup> Recipients are not added to the total.

#### TABLE 24 WOMEN'S HEALTH SERVICES RECIPIENTS AND PAYMENTS THROUGH MO HEALTHNET AUGUST 2016

ELIGIBILITY CATEGORY: WOMENS HEALTH SERVICES NUMBER OF ELIGIBLES ENROLLED ON 08/31/16: 67,938

|   |                          |                | COST PER            | UNITS OF     | UNITS PER        | COST PER           |
|---|--------------------------|----------------|---------------------|--------------|------------------|--------------------|
| NURSING FACILITIES                      | \$0.00                   | RECIPIENTS 0 * | RECIPIENT<br>\$0.00 | SERVICE<br>0 | RECIPIENT<br>0.0 | SERVICE<br>\$0.00  |
| NORSING FACILITIES                      | φυ.υυ                    | U              | φ0.00               | 0            | 0.0              | \$0.00             |
| HOSPITALS                               | \$40,853.35              | 298 *          | \$137.09            | 1,073        | 3.6              | \$38.07            |
| INPATIENT<br>OUTPATIENT                 | \$0.00<br>\$40,853.35    | 0<br>298       | \$0.00<br>\$137.09  | 0<br>1,073   | 0.0<br>3.6       | \$0.00<br>\$38.07  |
| OUTPATIENT                              | \$40,853.35              | 296            | \$137.09            | 1,073        | 3.0              | \$38.07            |
| DENTAL SERVICES                         | \$0.00                   | 0 *            | \$0.00              | 0            | 0.0              | \$0.00             |
| PHARMACY                                | \$71,524.84              | 1,846 *        | \$38.75             | 2,057        | 1.1              | \$34.77            |
| PART D - COPAYS                         | \$12.46                  | 14 *           | \$0.89              | 22           | 1.6              | \$0.57             |
| DUVEICIAN DEL ATED                      |                          | 4.070 *        | <b>CO7.44</b>       | 40.745       | 0.7              | COO 40             |
| PHYSICIAN RELATED PHYSICIAN             | \$408,359.02<br>\$420.87 | 4,672 *<br>9   | \$87.41<br>\$46.76  | 12,715<br>22 | 2.7<br>2.4       | \$32.12<br>\$19.13 |
| CLINIC                                  | \$8,769.05               | 193            | \$45.44             | 812          | 4.2              | \$10.80            |
| FAMILY PLANNING                         | \$361,171.15             | 4,208          | \$85.83             | 10,989       | 2.6              |                    |
| X-RAY AND LAB                           | \$23,077.18              | 264            | \$87.41             | 672          | 2.6              |                    |
| NURSE PRACTITIONER                      | \$0.00                   | 0              | \$0.00              | 0            | 0.0              | \$0.00             |
| PODIATRY CRNA SERVICES                  | \$0.00<br>\$0.00         | 0              | \$0.00<br>\$0.00    | 0            | 0.0              | \$0.00<br>\$0.00   |
| RURAL HEALTH CLINICS                    | \$2.476.26               | 32             | \$77.38             | 34           | 1.1              | \$72.83            |
| CASE MANAGEMENT                         | \$0.00                   | 0              | \$0.00              | 0            | 0.0              | \$0.00             |
| FED QUALIFIED HEALTH CARE               | \$12,444.51              | 139            | \$89.53             | 186          | 1.3              | \$66.91            |
| PSYCHOLOGIST SERVICES                   | \$0.00                   | 0              | \$0.00              | 0            | 0.0              | \$0.00             |
| IN-HOME SERVICES                        | \$0.00                   | 0 *            | \$0.00              | 0            | 0.0              | \$0.00             |
| HOME HEALTH SERVICES                    | \$0.00                   | 0              | \$0.00              | 0            | 0.0              | \$0.00             |
| ADULT DAY HEALTH CARE                   | \$0.00                   | 0              | \$0.00              | 0            | 0.0              | \$0.00             |
| AGED AND DISABLED WAIVER                | \$0.00                   | 0              | \$0.00              | 0            | 0.0              | \$0.00             |
| PERSONAL CARE AIDS WAIVER               | \$0.00<br>\$0.00         | 0              | \$0.00<br>\$0.00    | 0            | 0.0              | \$0.00<br>\$0.00   |
| PHYSICAL DISABLED WAIVER                | \$0.00                   | 0              | \$0.00              | 0            | 0.0              | \$0.00             |
| INDEPENDENT LIVING WAIVER               | \$0.00                   | 0              | \$0.00              | 0            | 0.0              |                    |
| REHAB AND SPECIALTY SERVICES            | \$0.00                   | 0 *            | \$0.00              | 0            | 0.0              | \$0.00             |
| AUDIOLOGY SERVICES                      | \$0.00                   | 0              | \$0.00              | 0            | 0.0              | \$0.00             |
| OPTOMETRIC SERVICES                     | \$0.00                   | 0              | \$0.00              | 0            | 0.0              |                    |
| DURABLE MEDICAL EQUIPMENT               | \$0.00                   | 0              | \$0.00              | 0            | 0.0              |                    |
| AMBULANCE SERVICES                      | \$0.00                   | 0              | \$0.00              | 0            | 0.0              | \$0.00             |
| REHABILITATION CENTER HOSPICE           | \$0.00<br>\$0.00         | 0              | \$0.00<br>\$0.00    | 0            | 0.0              | \$0.00<br>\$0.00   |
| NON-EMERGENCY TRANS                     | \$0.00                   | 0              | \$0.00              | 0            | 0.0              |                    |
| NON-PARTICIPATING PROV                  | \$0.00                   | 0              | \$0.00              | 0            | 0.0              |                    |
| COMPREHENSIVE DAY REHAB                 | \$0.00                   | 0              | \$0.00              | 0            | 0.0              | \$0.00             |
| DISEASE MANAGEMENT                      | \$0.00                   | 0              | \$0.00              | 0            | 0.0              | \$0.00             |
| BUY-IN PREMIUMS                         | \$0.00                   | 0 **           | \$0.00              |              |                  |                    |
| PART-A<br>PART-B                        | \$0.00                   | 0              | \$0.00              |              |                  |                    |
| PARI-B                                  | \$0.00                   | 0              | \$0.00              |              |                  |                    |
| MENTAL HEALTH SERVICES                  | \$0.00                   | 0 *            | \$0.00              | 0            | 0.0              | \$0.00             |
| PRIVATE HOME ICF/ID                     | \$0.00                   | 0              | \$0.00              |              | 0.0              |                    |
| ID/DD WAIVER                            | \$0.00                   | 0              | \$0.00              | 0            | 0.0              |                    |
| PSYCH REHAB-PRIVATE CSTAR - PRIVATE     | \$0.00<br>\$0.00         | 0              | \$0.00<br>\$0.00    |              | 0.0              |                    |
| TARGETED CASE MANAGEMENT                | \$0.00                   | 0              | \$0.00              |              | 0.0              |                    |
| COMMUNITY SUPPORT WAIVER                | \$0.00                   | 0              | \$0.00              |              | 0.0              |                    |
| STATE INSTITUTIONS                      | \$0.00                   | 0 *            | \$0.00              | 0            | 0.0              | \$0.00             |
| ICF/INTELLECTUAL DISABILITIES           | \$0.00                   | 0              | \$0.00              |              | 0.0              |                    |
| MENTAL HOSPITAL                         | \$0.00                   | 0              | \$0.00              |              | 0.0              |                    |
| PSYCH CARE UNDER AGE 22                 | \$0.00                   | 0              | \$0.00              |              | 0.0              |                    |
| PSYCH REHAB-PUBLIC                      | \$0.00                   | 0              | \$0.00              |              | 0.0              |                    |
| CSTAR - PUBLIC TARGETED CASE MANAGEMENT | \$0.00<br>\$0.00         | 0              | \$0.00<br>\$0.00    |              | 0.0              |                    |
| FSD CASE MANAGEMENT                     | \$0.00                   | 0              | \$0.00              | 0            | 0.0              |                    |
| EPSDT SERVICES                          | \$286.39                 | 3 *            | \$95.46             | 4            | 1.3              | \$71.60            |
| EPSDT SCREENINGS                        | \$286.39                 | 0              | \$95.46             |              | 0.0              |                    |
| EPSDT REFERRAL SERVICES                 | \$286.39                 | 3              | \$95.46             | 4            | 1.3              |                    |
| EPSDT TARGETED CASE MGMT                | \$0.00                   | 0              | \$0.00              |              | 0.0              |                    |
| MANAGED CARE PREMIUMS                   | \$0.00                   | 0 *            | \$0.00              |              |                  |                    |
|   |                          |                |                     |              |                  |                    |
| TOTAL                                   | \$521,036.06             | 6,284 *        | \$82.91             |              |                  |                    |

<sup>\*</sup> Unduplicated total. \*\* Recipients are not added to the total.

Note: 1) The number of eligibles enrolled on the last day of the month is a point in time count of eligibles active on that date. 2) Women's Health Services was removed from grand total in July 2009. 3) Beginning August 2012, coding changes were made to allow for more timely reporting of MO HealthNet eligibles. August numbers reflect the coding change while July numbers reflect the prior method of waiting two months for data.



#### FOOD STAMPS

Figure 6
Food Stamp Households
60-Month Trend through August 2016

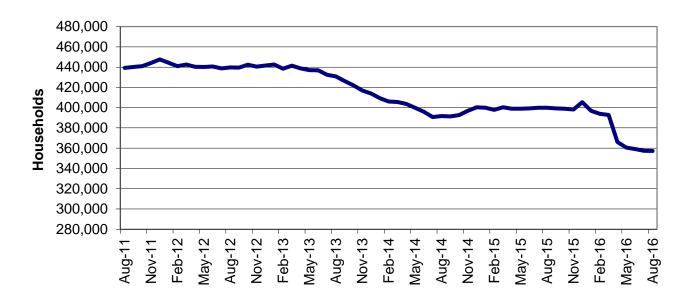


Figure 7
Food Stamp Benefits
60-Month Trend through August 2016



# TABLE 25 FOOD STAMP PROGRAM PARTICIPATION AUGUST 2016

|                           | NUMBER       | NUMBER       | NUMBER       | NUMBER        | CHANGE     | CHANGE       | CHANGE    |
|---------------------------|--------------|--------------|--------------|---------------|------------|--------------|-----------|
|                           | _            | _            | _            | _             |            |              |           |
|                           | OR AMOUNT    | OR AMOUNT    | OR AMOUNT    | OR AMOUNT     | FROM       | FROM         | FROM      |
|                           | AUG-2016     | JUL-2016     | JUN-2016     | AUG-2015      | LAST MONTH | 2 MONTHS AGO | LAST YEAR |
|                           |              |              |              |               |            |              |           |
| APPLICATIONS RECEIVED     | 54,727       | 49,755       | 51,288       | 56,117        | 10.0%      | 6.7%         | -2.5%     |
| APPLICATIONS APPROVED     | 40,298       | 35,825       | 36,891       | 39,445        | 12.5%      | 9.2%         | 2.2%      |
| APPLICATIONS REJECTED     | 12,085       | 8,603        | 9,738        | 9,353         | 40.5%      | 24.1%        | 29.2%     |
| APPLICATIONS EXPEDITED    | 11,764       | 10,641       | 10,841       | 12,060        | 10.6%      | 8.5%         | -2.5%     |
|                           |              |              |              |               |            |              |           |
| HOUSEHOLDS RECEIVING      | 357,197      | 357,487      | 359,186      | 399,843       | -0.1%      | -0.6%        | -10.7%    |
| PUBLIC ASSISTANCE         | 89,066       | 89,008       | 89,587       | 98,704        | 0.1%       | -0.6%        | -9.8%     |
| NON-PUBLIC ASSISTANCE     | 268,131      | 268,479      | 269,599      | 301,139       | -0.1%      | -0.5%        | -11.0%    |
|                           |              |              |              |               |            |              |           |
| PERSONS RECEIVING         | 778,847      | 778,698      | 782,374      | 846,970       | 0.0%       | -0.5%        | -8.0%     |
| PUBLIC ASSISTANCE         | 192,374      | 191,957      | 194,130      | 225,441       | 0.2%       | -0.9%        | -14.7%    |
| NON-PUBLIC ASSISTANCE     | 586,473      | 586,741      | 588,244      | 621,529       | 0.0%       | -0.3%        | -5.6%     |
|                           |              |              |              |               |            |              |           |
| TOTAL BENEFITS ISSUED     | \$93,874,277 | \$94,095,465 | \$94,162,303 | \$104,381,470 | -0.2%      | -0.3%        | -10.1%    |
|                           |              |              |              |               |            |              |           |
| AVERAGE VALUE OF BENEFITS |              |              |              |               |            |              |           |
| PER HOUSEHOLD             | \$262.81     | \$263.21     | \$262.15     | \$261.06      | -0.2%      | 0.2%         | 0.7%      |
| PER PERSON                | \$120.53     | \$120.84     | \$120.35     | \$123.24      | -0.3%      | 0.1%         | -2.2%     |

#### TABLE 26 FOOD STAMP APPLICATIONS AUGUST 2016

|           |                    |                    |                   | A0000          |                |                 |                |                 |                |                 |
|-----------|--------------------|--------------------|-------------------|----------------|----------------|-----------------|----------------|-----------------|----------------|-----------------|
|           |                    | # APPS<br>RECEIVED | TOTAL<br>RESOLVED | #<br>APPROVALS | %<br>APPROVED  | #<br>REJECTIONS | %<br>REJECTED  | #<br>DELINQUENT | %<br>CURRENT   | AVERAGE<br>DAYS |
| NW REGION | ATCHISON           | 24                 | 23                | 20             | 87.0%          | 3               | 13.0%          |                 | 100.0%         | 12              |
|           | CALDWELL           | 55                 | 52                | 42             | 80.8%          | 10              | 19.2%          | 2               | 96.2%          | 13              |
|           | CARROLL            | 72                 | 92                | 68             | 73.9%          | 24              | 26.1%          | 0               | 100.0%         | 14              |
|           | CASS               | 689                | 676               | 503            | 74.4%          | 173             | 25.6%          | 8               | 98.8%          | 11              |
|           | CHARITON           | 60                 | 53                | 44             | 83.0%          | 9               | 17.0%          | 0               | 100.0%         | 9               |
|           | CLINTON            | 117                | 102               | 74             | 72.5%          | 28              | 27.5%          | 0               | 100.0%         | 13              |
|           | COOPER             | 144                | 134               | 109            | 81.3%          | 25              | 18.7%          | 0               | 100.0%         | 10              |
|           | DAVIESS            | 64                 | 59                | 41             | 69.5%          | 18              | 30.5%          | 0               | 100.0%         | 11              |
|           | GENTRY             | 45                 | 42                | 31             | 73.8%          | 11              | 26.2%          | 0               | 100.0%         | 8               |
|           | GRUNDY             | 82                 | 79                | 63             | 79.7%          | 16              | 20.3%          | 2               | 97.5%          | 12              |
|           | HARRISON           | 96                 | 92                | 71             | 77.2%          | 21              | 22.8%          | 0               | 100.0%         | 11              |
|           | HOLT               | 16                 | 15                | 12             | 80.0%          | 3               | 20.0%          | 0               | 100.0%         | 16              |
|           | JOHNSON            | 324                | 303               | 221            | 72.9%          | 82              | 27.1%          | 4               | 98.7%          | 13              |
|           | LAFAYETTE          | 265                | 249               | 197            | 79.1%          | 52              | 20.9%          | 2               | 99.2%          | 12              |
|           | LINN               | 120                | 109               | 87             | 79.8%          | 22              | 20.2%          | 1               | 99.1%          | 13              |
|           | LIVINGSTON         | 137                | 132               | 108            | 81.8%          | 24              | 18.2%          | 0               | 100.0%         | 11              |
|           | MERCER             | 27                 | 24                | 22             | 91.7%          | 2               | 8.3%           | 0               | 100.0%         | 9               |
|           | NODAWAY            | 120                | 106               | 84             | 79.2%          | 22              | 20.8%          | 1               | 99.1%          | 9               |
|           | PETTIS             | 468                | 442               | 318            | 71.9%          | 124             | 28.1%          | 3               | 99.3%          | 13              |
|           | PUTNAM             | 40                 | 34                | 28             | 82.4%          | 6               | 17.6%          | 0               | 100.0%         | 7               |
|           | RAY                | 155                | 160               | 119            | 74.4%          | 41              | 25.6%          |                 | 98.8%          |                 |
|           | SALINE             | 216                | 196               | 145            | 74.0%          | 51              | 26.0%          |                 | 99.0%          | 11              |
|           | SULLIVAN           | 58                 | 60                | 42             | 70.0%          | 18              | 30.0%          |                 | 98.3%          | 12              |
|           | WORTH              | 14                 | 13                | 10             | 76.9%          | 3               | 23.1%          | 0               | 100.0%         | 12              |
|           | NW TOTAL           | 3,408              | 3,247             | 2,459          | 75.7%          | 788             | 24.3%          | 28              | 99.1%          | 12              |
| NE REGION | ADAIR              | 226                | 232               | 182            | 78.4%          | 50              | 21.6%          |                 | 98.7%          | 13              |
|           | AUDRAIN            | 253                | 229               | 175            | 76.4%          | 54              | 23.6%          | 1               | 99.6%          | 13              |
|           | BOONE              | 1,251              | 1,230             | 920            | 74.8%          | 310             | 25.2%          |                 | 99.5%          |                 |
|           | CALLAWAY           | 325                | 308               | 236            | 76.6%          | 72              | 23.4%          |                 | 100.0%         | 11              |
|           | CLARK              | 51                 | 50                | 39             | 78.0%          | 11              | 22.0%          | 1               | 98.0%          | 15              |
|           | COLE               | 612                | 577               | 446            | 77.3%          | 131             | 22.7%          | 3               | 99.5%          | 12              |
|           | GASCONADE          | 114                | 92                | 71             | 77.2%          | 21              | 22.8%          | 1               | 98.9%          | 10              |
|           | HOWARD             | 86                 | 72                | 54             | 75.0%          | 18              | 25.0%          | 2               | 97.2%          | 11              |
|           | KNOX               | 19                 | 15                | 11             | 73.3%          | 4               | 26.7%          | 1               | 93.3%          | 18              |
|           | LEWIS              | 67                 | 52                | 41             | 78.8%          | 11              | 21.2%          |                 | 100.0%         |                 |
|           | LINCOLN            | 392                | 351               | 253            | 72.1%          | 98              | 27.9%          | 5               | 98.6%          | 13              |
|           | MACON<br>MARION    | 141                | 125<br>278        | 96<br>224      | 76.8%<br>80.6% | 29<br>54        | 23.2%<br>19.4% |                 | 99.2%<br>99.3% |                 |
|           |                    | 309                | 77                | 59             |                | 18              |                |                 | 100.0%         |                 |
|           | MONITEAU<br>MONROE | 89                 |                   |                | 76.6%<br>78.6% | 12              | 23.4%          |                 | 98.2%          |                 |
|           | MONTGOMERY         | 66<br>76           | 56<br>88          | 44<br>66       | 75.0%          | 22              | 21.4%<br>25.0% |                 | 100.0%         |                 |
|           | OSAGE              | 50                 | 49                | 36             | 73.5%          |                 | 26.5%          |                 | 100.0%         |                 |
|           | PIKE               | 165                | 148               | 109            | 73.5%          | 39              | 26.4%          |                 | 100.0%         |                 |
|           | RALLS              | 55                 | 55                | 42             | 76.4%          | 13              | 23.6%          |                 | 100.0%         |                 |
|           | RANDOLPH           | 309                | 280               | 210            | 75.0%          | 70              | 25.0%          |                 | 99.3%          |                 |
|           | SCHUYLER           | 31                 | 33                | 210            | 73.0%          | 9               | 27.3%          |                 | 100.0%         |                 |
|           | SCOTLAND           | 34                 | 25                | 18             | 72.7%          | 7               | 28.0%          |                 | 96.0%          |                 |
|           | SHELBY             | 40                 | 35                | 25             | 71.4%          | 10              | 28.6%          |                 | 97.1%          |                 |
|           | WARREN             | 272                | 254               | 203            | 79.9%          | 51              | 20.1%          |                 | 99.6%          |                 |
|           | NE TOTAL           | 5,033              | 4,711             | 3,584          | 76.1%          | 1,127           | 23.9%          |                 | 99.3%          |                 |
| SE REGION | BOLLINGER          | 133                | 120               | 97             | 80.8%          | 23              | 19.2%          |                 | 98.3%          |                 |
|           | BUTLER             | 663                | 602               | 487            | 80.9%          | 115             | 19.1%          |                 | 100.0%         |                 |
|           | CAPE GIRARDEAU     | 712                | 697               | 527            | 75.6%          | 170             | 24.4%          |                 | 99.1%          |                 |
|           | CARTER             | 81                 | 85                | 66             | 77.6%          | 19              | 22.4%          |                 | 98.8%          |                 |
|           | CRAWFORD           | 294                | 272               | 208            | 76.5%          | 64              | 23.5%          |                 | 100.0%         |                 |
|           | DENT               | 196                | 184               | 139            | 75.5%          | 45              | 24.5%          | _               | 100.0%         |                 |
|           | DUNKLIN            | 604                | 591               | 455            | 77.0%          |                 | 23.0%          |                 | 99.2%          |                 |
|           | HOWELL             | 560                | 484               | 386            | 79.8%          | 98              | 20.2%          |                 | 98.8%          |                 |
|           | IRON               | 132                | 129               | 93             | 72.1%          | 36              | 27.9%          |                 | 98.4%          |                 |
|           | MADISON            | 152                | 135               | 102            | 75.6%          | 33              | 24.4%          |                 | 99.3%          |                 |
|           | MARIES             | 55                 | 61                | 44             | 72.1%          | 17              | 27.9%          | 1               | 98.4%          |                 |
|           |                    |                    |                   |                |                |                 |                |                 |                |                 |

#### TABLE 26 FOOD STAMP APPLICATIONS AUGUST 2016

| NEW ORE ORE PEMI PEMI PHEL PULA REYI RIPL ST FI STE STOI TEXA WAS WAY WRIG SE TI SW REGION BARI BATE BENT CAMI CED CHRI DADI DALL DOU GREI HENI HICK JASP LACL LAW MCD MILL MOR NEW OZAI                  | ELPS LASKI YNOLDS PLEY FRANCOIS E GENEVIEVE OTT ANNON ODDARD XAS ASHINGTON AYNE RIGHT TOTAL RRY RTON TES NTON MDEN DAR RISTIAN DE  | RECEIVED  265  284  155  376  153  413  409  69  221  853  107  664  136  357  281  435  173  268  9,201  398  107  138  197  321  133  503  74                       | RESOLVED  257  277  135  347  138  413  399  78  208  800  109  618  129  325  238  412  167  230  8,640  375  100  122  191  294  156  512 | APPROVALS  201 215 111 267 103 318 282 65 175 645 86 497 101 256 185 321 139 184 6,755 301 84 89 164 228                         | APPROVED 78.2% 77.6% 82.2% 76.9% 74.6% 77.0% 70.7% 83.3% 84.1% 80.6% 78.9% 80.4% 77.7% 77.9% 83.2% 80.0% 78.2% 80.0% 78.2% 80.3% 84.0% 73.0% 85.9%             | REJECTIONS   | REJECTED 21.8% 22.4% 17.8% 23.1% 25.4% 23.0% 29.3% 16.7% 15.9% 19.4% 21.1% 21.2% 22.3% 22.1% 16.8% 20.0% 21.8% 19.7% 16.0% 27.0%                      | DELINQUENT  1 2 0 2 0 3 0 1 1 1 6 1 6 0 0 0 0 50 4                                     | 99.6% 99.3% 100.0% 99.4% 100.0% 99.3% 100.0% 98.7% 99.5% 99.3% 99.1% 99.0% 100.0% 100.0% 100.0% 100.0% 99.3%                                | 11 11 9 12 11 11 11 11 11 12 11 11 11 11 11 11   |
|---|--|---|---|--|--|--|---|--|---|--|
| NEW ORE ORE PEMI PERI PHEL PULA REYI RIPL ST FI STE SCO' SHAN STOI TEXA WAS WAY WRIG SE TI SW REGION BARI BARI BATE BENT CAMI CEDI CHRI DADI DALL DOU' GREI HENI HICK JASF LACL LAW MCD MILL MOR NEW OZAI | W MADRID EGON MISCOT RRY ELPS LASKI YNOLDS PLEY FRANCOIS EGENEVIEVE OTT ANNON ODDARD XAS SHINGTON YNE RIGHT TOTAL RRY RTON TES NTON MDEN DAR RISTIAN DE  | 284<br>155<br>376<br>153<br>413<br>409<br>69<br>221<br>853<br>107<br>664<br>136<br>357<br>281<br>435<br>173<br>268<br>9,201<br>398<br>107<br>138<br>197<br>138<br>197 | 277 135 347 138 413 399 78 208 800 109 618 129 325 238 412 167 230 8,640 375 100 122 191 294 156  | 215 111 267 103 318 282 65 175 645 86 497 101 256 185 321 139 184 6,755 301 84 89  | 77.6% 82.2% 76.9% 74.6% 77.0% 70.7% 83.3% 84.1% 80.6% 78.9% 80.4% 77.7% 77.9% 83.2% 80.0% 78.2% 80.3% 84.0% 73.0%  | 62<br>24<br>80<br>35<br>95<br>117<br>13<br>33<br>155<br>23<br>121<br>28<br>69<br>53<br>91<br>28<br>46<br>1,885<br>74 | 22.4% 17.8% 23.1% 25.4% 23.0% 29.3% 16.7% 15.9% 19.4% 21.1% 22.3% 22.1% 16.8% 20.0% 21.8% 19.7% 16.0%   | 2<br>0<br>2<br>0<br>3<br>0<br>1<br>1<br>1<br>6<br>0<br>0<br>0<br>0<br>3<br>0<br>0<br>4 | 99.3% 100.0% 99.4% 100.0% 99.3% 100.0% 98.7% 99.5% 99.3% 100.0% 100.0% 100.0% 100.0% 100.0% 99.3%   | 13<br>12<br>12<br>11<br>13<br>13<br>12<br>10<br>10<br>11<br>11<br>11<br>12<br>12<br>11<br>11 |
| ORE PEMI PEMI PHEL PULA REYI RIPL ST FI STE SCO' SHAN STOI TEXA WAS WAY WRIG SE TI SW REGION BARN BARN BARN BARN CAM CED CHRI DADI DALL DOU' GREI HENI HICK JASP LACL LAW MCD MILL MOR NEW OZAN           | EGON MISCOT RRY ELPS LASKI YNOLDS PLEY FRANCOIS EGENEVIEVE OTT ANNON ODDARD XAS ASHINGTON YNE RIGHT TOTAL RRY RTON TES NTON MDEN DAR RISTIAN DE  | 155<br>376<br>153<br>413<br>409<br>69<br>221<br>853<br>107<br>664<br>136<br>357<br>281<br>435<br>173<br>268<br>9,201<br>398<br>107<br>138<br>197<br>321<br>133<br>503 | 135 347 138 413 399 78 208 800 109 618 129 325 238 412 167 230 8,640 375 100 122 191 294 156  | 111<br>267<br>103<br>318<br>282<br>65<br>175<br>645<br>86<br>497<br>101<br>256<br>185<br>321<br>139<br>184<br>6,755<br>301<br>84 | 82.2%<br>76.9%<br>74.6%<br>77.0%<br>70.7%<br>83.3%<br>84.1%<br>80.6%<br>78.9%<br>80.4%<br>77.7%<br>77.9%<br>83.2%<br>80.0%<br>78.2%<br>80.3%<br>84.0%<br>73.0% | 24<br>80<br>35<br>95<br>117<br>13<br>33<br>155<br>23<br>121<br>28<br>69<br>53<br>91<br>28<br>46<br>1,885<br>74       | 17.8% 23.1% 25.4% 23.0% 29.3% 16.7% 15.9% 19.4% 21.1% 19.6% 21.7% 22.3% 22.1% 16.8% 20.0% 21.8% 19.7% 16.0%   | 0<br>2<br>0<br>3<br>0<br>1<br>1<br>1<br>6<br>0<br>0<br>0<br>0<br>3<br>0<br>0<br>4      | 100.0%<br>99.4%<br>100.0%<br>99.3%<br>100.0%<br>98.7%<br>99.5%<br>99.3%<br>99.1%<br>100.0%<br>100.0%<br>100.0%<br>100.0%<br>100.0%<br>99.3% | 12<br>12<br>11<br>13<br>12<br>12<br>10<br>10<br>11<br>11<br>12<br>12<br>11<br>11<br>11<br>9  |
| PEMI PERI PHEL PULA REYI RIPL ST FI STE SCO' SHAN STOI TEXA WAS WAY WRIG SE TI SW REGION BARI BARI BATE BENT CAMI CEDI CHRI DADI DALL DOU' GREI HENI HICK JASF LACL LAW MCD MILL MOR NEW OZAI             | MISCOT RRY ELPS LASKI YNOLDS PLEY FRANCOIS EGENEVIEVE OTT ANNON ODDARD XAS ASHINGTON YNE RIGHT TOTAL RRY RTON TES NTON MDEN DAR RISTIAN DE   | 376<br>153<br>413<br>409<br>69<br>221<br>853<br>107<br>664<br>136<br>357<br>281<br>435<br>173<br>268<br>9,201<br>398<br>107<br>138<br>197<br>321<br>133<br>503<br>74  | 347 138 413 399 78 208 800 109 618 129 325 238 412 167 230 8,640 375 100 122 191 294 156  | 267 103 318 282 65 175 645 86 497 101 256 185 321 139 184 6,755 301 84 89  | 76.9% 74.6% 77.0% 70.7% 83.3% 84.1% 80.6% 78.9% 80.4% 78.3% 77.7% 77.9% 83.2% 80.0% 78.2% 80.3% 84.0% 73.0%  | 80<br>35<br>95<br>117<br>13<br>33<br>155<br>23<br>121<br>28<br>69<br>53<br>91<br>28<br>46<br>1,885<br>74<br>16       | 23.1%<br>25.4%<br>23.0%<br>29.3%<br>16.7%<br>15.9%<br>19.4%<br>21.1%<br>19.6%<br>21.2%<br>22.3%<br>22.1%<br>16.8%<br>20.0%<br>21.8%<br>19.7%<br>16.0% | 2<br>0<br>3<br>0<br>1<br>1<br>1<br>6<br>0<br>0<br>0<br>0<br>3<br>0<br>0<br>0<br>4      | 99.4% 100.0% 99.3% 100.0% 98.7% 99.5% 99.3% 99.1% 99.0% 100.0% 100.0% 100.0% 100.0% 99.3%   | 12<br>12<br>11<br>13<br>12<br>12<br>10<br>10<br>11<br>11<br>12<br>12<br>11<br>11<br>11<br>9  |
| PERI  | RRY ELPS LASKI YNOLDS PLEY FRANCOIS E GENEVIEVE OTT ANNON ODDARD XAS ASHINGTON YNE RIGHT TOTAL RRY RTON TES NTON MDEN DAR RISTIAN DE   | 153<br>413<br>409<br>69<br>221<br>853<br>107<br>664<br>136<br>357<br>281<br>435<br>173<br>268<br>9,201<br>398<br>107<br>138<br>197<br>321<br>133<br>503<br>74         | 138 413 399 78 208 800 109 618 129 325 238 412 167 230 8,640 375 100 122 191 294 156  | 103<br>318<br>282<br>65<br>175<br>645<br>86<br>497<br>101<br>256<br>185<br>321<br>139<br>184<br>6,755<br>301<br>84               | 74.6% 77.0% 70.7% 83.3% 84.1% 80.6% 78.9% 80.4% 78.3% 77.7% 77.9% 83.2% 80.0% 78.2% 80.3% 84.0% 73.0%  | 35<br>95<br>117<br>13<br>33<br>155<br>23<br>121<br>28<br>69<br>53<br>91<br>28<br>46<br>1,885<br>74                   | 25.4%<br>23.0%<br>29.3%<br>16.7%<br>15.9%<br>19.4%<br>21.1%<br>19.6%<br>21.7%<br>22.3%<br>22.1%<br>16.8%<br>20.0%<br>21.8%<br>19.7%<br>16.0%          | 0<br>3<br>0<br>1<br>1<br>6<br>0<br>0<br>0<br>0<br>3<br>0<br>0<br>50                    | 100.0%<br>99.3%<br>100.0%<br>98.7%<br>99.5%<br>99.3%<br>99.1%<br>99.0%<br>100.0%<br>100.0%<br>100.0%<br>100.0%<br>100.0%                    | 12<br>11<br>13<br>12<br>10<br>10<br>10<br>11<br>11<br>12<br>12<br>11<br>11<br>9              |
| PHELE   | ELPS LASKI YNOLDS PLEY FRANCOIS E GENEVIEVE OTT ANNON ODDARD XAS ASHINGTON AYNE RIGHT TOTAL RRY RTON TES NTON MDEN DAR RISTIAN DE  | 413<br>409<br>69<br>221<br>853<br>107<br>664<br>136<br>357<br>281<br>435<br>173<br>268<br>9,201<br>398<br>107<br>138<br>197<br>321<br>133<br>503<br>74                | 413<br>399<br>78<br>208<br>800<br>109<br>618<br>129<br>325<br>238<br>412<br>167<br>230<br>8,640<br>375<br>100<br>122<br>191<br>294<br>156   | 318<br>282<br>65<br>175<br>645<br>86<br>497<br>101<br>256<br>185<br>321<br>139<br>184<br>6,755<br>301<br>84<br>89<br>164         | 77.0% 70.7% 83.3% 84.1% 80.6% 78.9% 80.4% 78.3% 77.7% 77.9% 83.2% 80.0% 78.2% 80.3% 84.0% 73.0%  | 95<br>117<br>13<br>33<br>155<br>23<br>121<br>28<br>69<br>53<br>91<br>28<br>46<br>1,885<br>74                         | 23.0%<br>29.3%<br>16.7%<br>15.9%<br>19.4%<br>21.1%<br>19.6%<br>21.7%<br>22.3%<br>22.1%<br>16.8%<br>20.0%<br>21.8%<br>19.7%<br>16.0%                   | 3<br>0<br>1<br>1<br>6<br>0<br>0<br>0<br>0<br>3<br>0<br>0<br>50<br>4                    | 99.3%<br>100.0%<br>98.7%<br>99.5%<br>99.3%<br>99.1%<br>99.0%<br>100.0%<br>100.0%<br>100.0%<br>100.0%<br>100.0%<br>99.3%                     | 11<br>13<br>12<br>10<br>10<br>10<br>11<br>11<br>12<br>12<br>11<br>11<br>9                    |
| PULA   REYN   RIPL  | LASKI YNOLDS PLEY FRANCOIS E GENEVIEVE OTT ANNON DDDARD XAS SHINGTON YNE RIGHT TOTAL RRY RTON TES NTON MDEN DAR RISTIAN DE   | 409<br>69<br>221<br>853<br>107<br>664<br>136<br>357<br>281<br>435<br>173<br>268<br>9,201<br>398<br>107<br>138<br>197<br>321<br>133<br>503                             | 399 78 208 800 109 618 129 325 238 412 167 230 8,640 375 100 122 191 294 156  | 282<br>65<br>175<br>645<br>86<br>497<br>101<br>256<br>185<br>321<br>139<br>184<br>6,755<br>301<br>84                             | 70.7% 83.3% 84.1% 80.6% 78.9% 80.4% 78.3% 77.7% 77.9% 83.2% 80.0% 78.2% 80.3% 84.0% 73.0%  | 117<br>13<br>33<br>155<br>23<br>121<br>28<br>69<br>53<br>91<br>28<br>46<br>1,885<br>74                               | 29.3%<br>16.7%<br>15.9%<br>19.4%<br>21.1%<br>19.6%<br>21.7%<br>21.2%<br>22.3%<br>22.1%<br>16.8%<br>20.0%<br>21.8%<br>19.7%<br>16.0%                   | 0<br>1<br>1<br>6<br>0<br>0<br>0<br>0<br>3<br>3<br>0<br>0<br>50                         | 100.0%<br>98.7%<br>99.5%<br>99.3%<br>99.1%<br>99.0%<br>100.0%<br>100.0%<br>100.0%<br>100.0%<br>100.0%<br>99.3%                              | 13<br>12<br>12<br>10<br>10<br>11<br>11<br>11<br>12<br>12<br>11<br>11<br>11                   |
| REYN RIPL ST FI STE S SCO' SHAN STOI TEXA WAS WAY WRIC SE TI SW REGION BARE BARE BARE BARE BARE BARE BARE BARE  | YNOLDS PLEY FRANCOIS E GENEVIEVE OTT ANNON DDDARD XAS SHINGTON YNE RIGHT TOTAL RRY RTON TES NTON MDEN DAR RISTIAN DE   | 69<br>221<br>853<br>107<br>664<br>136<br>357<br>281<br>435<br>173<br>268<br>9,201<br>398<br>107<br>138<br>197<br>321<br>133<br>503<br>74                              | 78 208 800 109 618 129 325 238 412 167 230 8,640 375 100 122 191 294 156  | 65<br>175<br>645<br>86<br>497<br>101<br>256<br>185<br>321<br>139<br>184<br>6,755<br>301<br>84                                    | 83.3%<br>84.1%<br>80.6%<br>78.9%<br>80.4%<br>78.3%<br>77.7%<br>77.9%<br>83.2%<br>80.0%<br>78.2%<br>80.3%<br>84.0%<br>73.0%                                     | 13<br>33<br>155<br>23<br>121<br>28<br>69<br>53<br>91<br>28<br>46<br>1,885<br>74                                      | 16.7% 15.9% 19.4% 21.1% 19.6% 21.7% 21.2% 22.3% 22.1% 16.8% 20.0% 21.8% 19.7% 16.0%   | 1<br>1<br>6<br>0<br>0<br>0<br>0<br>3<br>3<br>0<br>0<br>50<br>4                         | 98.7%<br>99.5%<br>99.3%<br>99.1%<br>99.0%<br>100.0%<br>100.0%<br>100.0%<br>100.0%<br>99.3%<br>100.0%<br>99.4%<br>98.9%                      | 12<br>12<br>10<br>10<br>11<br>11<br>12<br>12<br>11<br>11<br>9                                |
| RIPL ST FI SCO SHAN STOI TEXA WAS WAY WRIC SE TI SW REGION BARE BATE BATE BATE DADI CAM CED CHRI DADI DALL DOU GREI HENI HICK JASP LACL LAW MCD MILL MOR NEW OZAF POLF ST C                               | FLEY FRANCOIS FRANCOI | 221<br>853<br>107<br>664<br>136<br>357<br>281<br>435<br>173<br>268<br>9,201<br>398<br>107<br>138<br>197<br>321<br>133<br>503  | 208<br>800<br>109<br>618<br>129<br>325<br>238<br>412<br>167<br>230<br>8,640<br>375<br>100<br>122<br>191<br>294                              | 175<br>645<br>86<br>497<br>101<br>256<br>185<br>321<br>139<br>184<br>6,755<br>301<br>84  | 84.1%<br>80.6%<br>78.9%<br>80.4%<br>78.3%<br>78.8%<br>77.7%<br>77.9%<br>83.2%<br>80.0%<br>78.2%<br>80.3%<br>84.0%  | 33<br>155<br>23<br>121<br>28<br>69<br>53<br>91<br>28<br>46<br>1,885<br>74  | 15.9%<br>19.4%<br>21.1%<br>19.6%<br>21.7%<br>21.2%<br>22.3%<br>22.1%<br>16.8%<br>20.0%<br>21.8%<br>19.7%  | 1<br>6<br>1<br>6<br>0<br>0<br>0<br>3<br>3<br>0<br>0<br>50<br>4                         | 99.5%<br>99.3%<br>99.1%<br>99.0%<br>100.0%<br>100.0%<br>100.0%<br>100.0%<br>100.0%<br>99.3%   | 12<br>10<br>10<br>11<br>11<br>11<br>12<br>12<br>11<br>11<br>9                                |
| ST FI STE SCO' SHAN STOI TEXA WAS WAY WRIC SE TO SW REGION BARE BART BART CAM CED CHRI DADI DALL DOU' GREI HENI HICK JASP LACL LAW MCD MILL MOR NEW OZAF POLF ST C  | FRANCOIS E GENEVIEVE OTT ANNON DDDARD XAS SHINGTON YNE RIGHT TOTAL RRY RTON TES NTON MDEN DAR RISTIAN DE   | 853<br>107<br>664<br>136<br>357<br>281<br>435<br>173<br>268<br>9,201<br>398<br>107<br>138<br>197<br>321<br>133<br>503<br>74   | 800<br>109<br>618<br>129<br>325<br>238<br>412<br>167<br>230<br>8,640<br>375<br>100<br>122<br>191<br>294                                     | 645<br>86<br>497<br>101<br>256<br>185<br>321<br>139<br>184<br>6,755<br>301<br>84<br>89   | 80.6%<br>78.9%<br>80.4%<br>78.3%<br>78.8%<br>77.7%<br>77.9%<br>83.2%<br>80.0%<br>78.2%<br>80.3%<br>84.0%   | 155<br>23<br>121<br>28<br>69<br>53<br>91<br>28<br>46<br>1,885<br>74  | 19.4%<br>21.1%<br>19.6%<br>21.7%<br>21.2%<br>22.3%<br>22.1%<br>16.8%<br>20.0%<br>21.8%<br>19.7%<br>16.0%  | 6<br>1<br>6<br>0<br>0<br>0<br>3<br>3<br>0<br>0<br>50<br>4                              | 99.3%<br>99.1%<br>99.0%<br>100.0%<br>100.0%<br>100.0%<br>99.3%<br>100.0%<br>100.0%<br>99.4%<br>98.9%  | 10<br>10<br>11<br>11<br>12<br>12<br>11<br>11<br>9  |
| STE SCO' SHAN STOI TEXA WAS WAY WRIG SE TO SW REGION BARF BATE BENT CAM CED CHRI DADI DALL DOU' GREI HENI HICK JASF LACL LAW MCD MILL MOR NEW OZAF POLF ST C  | E GENEVIEVE OTT ANNON ODDARD XAS SHINGTON YNE RIGHT TOTAL RRY RTON TES NTON MDEN DAR RISTIAN DE  | 853<br>107<br>664<br>136<br>357<br>281<br>435<br>173<br>268<br>9,201<br>398<br>107<br>138<br>197<br>321<br>133<br>503<br>74   | 109<br>618<br>129<br>325<br>238<br>412<br>167<br>230<br>8,640<br>375<br>100<br>122<br>191<br>294  | 645<br>86<br>497<br>101<br>256<br>185<br>321<br>139<br>184<br>6,755<br>301<br>84<br>89   | 80.6%<br>78.9%<br>80.4%<br>78.3%<br>78.8%<br>77.7%<br>77.9%<br>83.2%<br>80.0%<br>78.2%<br>80.3%<br>84.0%   | 23<br>121<br>28<br>69<br>53<br>91<br>28<br>46<br>1,885<br>74   | 19.4%<br>21.1%<br>19.6%<br>21.7%<br>21.2%<br>22.3%<br>22.1%<br>16.8%<br>20.0%<br>21.8%<br>19.7%<br>16.0%  | 1<br>6<br>0<br>0<br>0<br>3<br>0<br>0<br>50   | 99.3%<br>99.1%<br>99.0%<br>100.0%<br>100.0%<br>100.0%<br>99.3%<br>100.0%<br>100.0%<br>99.4%<br>98.9%  | 10<br>10<br>11<br>11<br>12<br>12<br>11<br>11<br>9  |
| STE SCO' SHAN STOI TEXA WAS WAY WRIG SE TO SW REGION BARF BATE BENT CAM CED CHRI DADI DALL DOU' GREI HENI HICK JASF LACL LAW MCD MILL MOR NEW OZAF POLF ST C  | E GENEVIEVE OTT ANNON ODDARD XAS SHINGTON YNE RIGHT TOTAL RRY RTON TES NTON MDEN DAR RISTIAN DE  | 107<br>664<br>136<br>357<br>281<br>435<br>173<br>268<br>9,201<br>398<br>107<br>138<br>197<br>321<br>133<br>503  | 109<br>618<br>129<br>325<br>238<br>412<br>167<br>230<br>8,640<br>375<br>100<br>122<br>191<br>294  | 86<br>497<br>101<br>256<br>185<br>321<br>139<br>184<br>6,755<br>301<br>84<br>89  | 80.4%<br>78.3%<br>78.8%<br>77.7%<br>77.9%<br>83.2%<br>80.0%<br>78.2%<br>80.3%<br>84.0%<br>73.0%  | 23<br>121<br>28<br>69<br>53<br>91<br>28<br>46<br>1,885<br>74   | 21.1%<br>19.6%<br>21.7%<br>21.2%<br>22.3%<br>22.1%<br>16.8%<br>20.0%<br>21.8%<br>19.7%<br>16.0%   | 1<br>6<br>0<br>0<br>0<br>3<br>0<br>0<br>50   | 99.1%<br>99.0%<br>100.0%<br>100.0%<br>100.0%<br>99.3%<br>100.0%<br>100.0%<br>99.4%<br>98.9%   | 10<br>11<br>11<br>12<br>12<br>11<br>11<br>11<br>9  |
| SCO SHAN STON TEXA WAS WAY WRIG SE TO SW REGION BARF BART BATE BENT CAM CED CHRI DADI DALL DOU GREI HENI HICK JASF LACL LAW MCD MILL MOR NEW OZAF POLF  | OTT ANNON ODDARD XAS SHINGTON YNE RIGHT TOTAL RRY RTON TES NTON MDEN DAR RISTIAN DE  | 664<br>136<br>357<br>281<br>435<br>173<br>268<br>9,201<br>398<br>107<br>138<br>197<br>321<br>133<br>503   | 618<br>129<br>325<br>238<br>412<br>167<br>230<br>8,640<br>375<br>100<br>122<br>191<br>294   | 497<br>101<br>256<br>185<br>321<br>139<br>184<br>6,755<br>301<br>84<br>89  | 80.4%<br>78.3%<br>78.8%<br>77.7%<br>77.9%<br>83.2%<br>80.0%<br>78.2%<br>80.3%<br>84.0%<br>73.0%  | 121<br>28<br>69<br>53<br>91<br>28<br>46<br>1,885<br>74   | 19.6%<br>21.7%<br>21.2%<br>22.3%<br>22.1%<br>16.8%<br>20.0%<br>21.8%<br>19.7%<br>16.0%  | 6<br>0<br>0<br>0<br>3<br>0<br>0<br>50  | 99.0%<br>100.0%<br>100.0%<br>100.0%<br>99.3%<br>100.0%<br>100.0%<br>99.4%<br>98.9%  | 11<br>11<br>12<br>12<br>11<br>11<br>11<br>9  |
| SHAN STOI TEXA WAS WAY WRIG SE TI SW REGION BARF BATE BENT CAM CEDA CHRI DADI DALL DOUG GRE HENI HICK JASF LACL LAW MCD MILL MOR NEW OZAF POLE ST C   | ANNON DDDARD  XAS SHINGTON YNE RIGHT TOTAL RRY RTON TES NTON MDEN DAR RISTIAN DE   | 136<br>357<br>281<br>435<br>173<br>268<br>9,201<br>398<br>107<br>138<br>197<br>321<br>133<br>503<br>74  | 129<br>325<br>238<br>412<br>167<br>230<br>8,640<br>375<br>100<br>122<br>191<br>294  | 101<br>256<br>185<br>321<br>139<br>184<br>6,755<br>301<br>84<br>89   | 78.3%<br>78.8%<br>77.7%<br>77.9%<br>83.2%<br>80.0%<br>78.2%<br>80.3%<br>84.0%<br>73.0%   | 28<br>69<br>53<br>91<br>28<br>46<br>1,885<br>74  | 21.7%<br>21.2%<br>22.3%<br>22.1%<br>16.8%<br>20.0%<br>21.8%<br>19.7%<br>16.0%   | 0<br>0<br>0<br>3<br>0<br>0<br>50   | 100.0%<br>100.0%<br>100.0%<br>99.3%<br>100.0%<br>100.0%<br>99.4%<br>98.9%   | 11<br>12<br>12<br>11<br>11<br>11<br>9  |
| STOI TEXA WAS WAY WRIG SE TI SW REGION BARF BATE BENT CAM CED CHRI DADI DALL DOU GRE HENI HICK JASF LACL LAW MCD MILL MOR NEW OZAF POLF ST C  | ODDARD  XAS  SHINGTON  YNE RIGHT  TOTAL  RRY  RTON  TES  NTON  MDEN  DAR  RISTIAN  DE  | 357<br>281<br>435<br>173<br>268<br>9,201<br>398<br>107<br>138<br>197<br>321<br>133<br>503<br>74   | 325<br>238<br>412<br>167<br>230<br>8,640<br>375<br>100<br>122<br>191<br>294   | 256<br>185<br>321<br>139<br>184<br>6,755<br>301<br>84<br>89  | 78.8%<br>77.7%<br>77.9%<br>83.2%<br>80.0%<br>78.2%<br>80.3%<br>84.0%<br>73.0%  | 69<br>53<br>91<br>28<br>46<br>1,885<br>74  | 21.2%<br>22.3%<br>22.1%<br>16.8%<br>20.0%<br>21.8%<br>19.7%<br>16.0%  | 0<br>0<br>3<br>0<br>0<br>50  | 100.0%<br>100.0%<br>99.3%<br>100.0%<br>100.0%<br>99.4%<br>98.9%   | 12<br>12<br>11<br>11<br>9<br>12  |
| TEXA WAS WAY WRIG SE TO SW REGION BARE BATE BENT CAM CEDA CHR DADE DALL DOUG GREE HENE HICK JASE LACL LAW MCD MILL MOR NEW OZAE POLE ST C   | XAS SHINGTON YNE RIGHT TOTAL RRY RTON TES NTON MDEN DAR RISTIAN DE   | 281<br>435<br>173<br>268<br>9,201<br>398<br>107<br>138<br>197<br>321<br>133<br>503<br>74  | 238<br>412<br>167<br>230<br>8,640<br>375<br>100<br>122<br>191<br>294  | 185<br>321<br>139<br>184<br>6,755<br>301<br>84<br>89   | 77.7%<br>77.9%<br>83.2%<br>80.0%<br>78.2%<br>80.3%<br>84.0%<br>73.0%   | 53<br>91<br>28<br>46<br>1,885<br>74  | 22.3%<br>22.1%<br>16.8%<br>20.0%<br>21.8%<br>19.7%<br>16.0%   | 0<br>3<br>0<br>0<br>50   | 100.0%<br>99.3%<br>100.0%<br>100.0%<br>99.4%<br>98.9%   | 12<br>11<br>11<br>9<br>12  |
| WAS WAY WRIC SE TO SW REGION BARE BATE BENT CAM CEDO CHR DADE DALL DOUG GREE HENI HICK JASE LACL LAW MCD MILL MOR NEW OZAE POLE ST C  | ASHINGTON AYNE RIGHT TOTAL RRY RTON TES NTON MDEN DAR RISTIAN DE   | 435<br>173<br>268<br>9,201<br>398<br>107<br>138<br>197<br>321<br>133<br>503<br>74   | 412<br>167<br>230<br>8,640<br>375<br>100<br>122<br>191<br>294   | 321<br>139<br>184<br>6,755<br>301<br>84<br>89<br>164   | 77.9%<br>83.2%<br>80.0%<br>78.2%<br>80.3%<br>84.0%<br>73.0%  | 91<br>28<br>46<br>1,885<br>74<br>16  | 22.1%<br>16.8%<br>20.0%<br>21.8%<br>19.7%<br>16.0%  | 3<br>0<br>0<br>50<br>4   | 99.3%<br>100.0%<br>100.0%<br>99.4%<br>98.9%   | 11<br>11<br>9<br>12  |
| WAY WRIC SE TO SW REGION BARF BATE BATE BENT CAM CED CHRI DADI DALL DOUG GREI HENI HICK JASF LACL LAW MCD MILL MOR NEW OZAF POLF ST C   | RIGHT TOTAL RRY RTON TES NTON MDEN DAR RISTIAN DE  | 173<br>268<br>9,201<br>398<br>107<br>138<br>197<br>321<br>133<br>503<br>74  | 167<br>230<br>8,640<br>375<br>100<br>122<br>191<br>294  | 139<br>184<br>6,755<br>301<br>84<br>89<br>164  | 83.2%<br>80.0%<br>78.2%<br>80.3%<br>84.0%<br>73.0%   | 28<br>46<br>1,885<br>74<br>16  | 16.8%<br>20.0%<br>21.8%<br>19.7%<br>16.0%   | 0<br>0<br>50<br>4  | 100.0%<br>100.0%<br>99.4%<br>98.9%  | 11<br>9<br>12  |
| WRIG SE TI SW REGION BARF BART BATE BENT CAMI CED CHRI DADI DALL DOUJ GREI HENI HICK JASF LACL LAW MCD MILL MOR NEW OZAF POLF   | RIGHT TOTAL RRY RTON TES NTON MDEN DAR RISTIAN DE  | 268<br>9,201<br>398<br>107<br>138<br>197<br>321<br>133<br>503<br>74   | 230<br>8,640<br>375<br>100<br>122<br>191<br>294<br>156  | 184<br>6,755<br>301<br>84<br>89<br>164   | 80.0%<br>78.2%<br>80.3%<br>84.0%<br>73.0%  | 46<br>1,885<br>74<br>16  | 20.0%<br>21.8%<br>19.7%<br>16.0%  | 0<br>50<br>4   | 100.0%<br>99.4%<br>98.9%  | 9<br>12  |
| SE TI SW REGION BARF BART BATE BENT CAMI CED/ CHR DADE DALL DOU/ GREE HENI HICK JASF LACL LAW MCD MILL MOR NEW OZAF POLF ST C   | TOTAL RRY RTON TES NTON MDEN DAR RISTIAN DE  | 9,201<br>398<br>107<br>138<br>197<br>321<br>133<br>503<br>74  | 8,640<br>375<br>100<br>122<br>191<br>294<br>156   | 6,755<br>301<br>84<br>89<br>164  | 78.2%<br>80.3%<br>84.0%<br>73.0%   | 1,885<br>74<br>16  | 21.8%<br>19.7%<br>16.0%   | 50<br>4  | 99.4%<br>98.9%  | 12   |
| SW REGION BARF BARF BARF BENT CAM CED CHR DADE DALL DOUG GREE HENI HICK JASF LACL LAW MCD MILL MOR NEW OZAF POLF ST C   | RRY RTON TES NTON MDEN DAR RISTIAN DE  | 398<br>107<br>138<br>197<br>321<br>133<br>503<br>74   | 375<br>100<br>122<br>191<br>294<br>156  | 301<br>84<br>89<br>164   | 80.3%<br>84.0%<br>73.0%  | 74<br>16   | 19.7%<br>16.0%  | 4  | 98.9%   |  |
| BART BATE BENT CAMI CED/ CHRI DADI DALL DOU' GREI HENI HICK JASP LACL LAWI MCD MILL MOR NEW OZAF POLF   | RTON TES NTON MDEN DAR RISTIAN DE  | 107<br>138<br>197<br>321<br>133<br>503<br>74  | 100<br>122<br>191<br>294<br>156   | 84<br>89<br>164  | 84.0%<br>73.0%   | 16   | 16.0%   |  |   | 11   |
| BATE BENT CAMI CED/ CHRI DADI DALL DOU' GREI HENI HICK JASP LACL LAWI MCD MILL MOR NEW OZAF POLF  | TES NTON MDEN DAR RISTIAN DE   | 138<br>197<br>321<br>133<br>503<br>74   | 122<br>191<br>294<br>156  | 89<br>164  | 73.0%  |  |   | UI   | 400.00/   | 11   |
| BENT CAM CED CHRI DADI DALL DOU GREI HENI HICK JASP LACL LAW MCD MILL MOR NEW OZAF POLF ST C  | NTON<br>MDEN<br>DAR<br>RISTIAN<br>DE   | 197<br>321<br>133<br>503<br>74  | 191<br>294<br>156   | 164  |  | 33   | 7/11%   | _  | 100.0%  | 11   |
| CAM CED/ CHRI DADI DALL DOU' GREI HENI HICK JASF LACL LAW MCD MILL MOR NEW OZAF POLF  | MDEN<br>DAR<br>RISTIAN<br>DE   | 321<br>133<br>503<br>74   | 294<br>156  | _  | 85 9%  | 0.7  |   | 0  | 100.0%  |  |
| CED/ CHRI DADI DALL DOU' GREI HENI HICK JASF LACL LAW MCD MILL MOR NEW OZAF POLF  | DAR<br>RISTIAN<br>DE   | 133<br>503<br>74  | 156   | 228  |  | 27   | 14.1%   | 0  | 100.0%  | 11   |
| CHRI DADI DALL DOU GREI HENI HICK JASF LACL LAW MCD MILL MOR NEW OZAF POLF  | RISTIAN<br>DE  | 503<br>74   |   |  | 77.6%  | 66   | 22.4%   | 2  | 99.3%   | 12   |
| DADI DALL DOUG GREI HENI HICK JASF LACL LAW MCD MILL MOR NEW OZAF POLF ST C   | DE   | 74  | 512   | 111  | 71.2%  | 45   | 28.8%   | 0  | 100.0%  | 13   |
| DALL DOU GREI HENI HICK JASP LACL LAW MCD MILL MOR NEW OZAF POLF ST C   |  |   |   | 374  | 73.0%  | 138  | 27.0%   | 3  | 99.4%   | 13   |
| DOUG<br>GREI<br>HENI<br>HICK<br>JASF<br>LACL<br>LAW<br>MCD<br>MILL<br>MOR<br>NEW<br>OZAF<br>POLE  |  |   | 66  | 56   | 84.8%  | 10   | 15.2%   | 0  | 100.0%  | 11   |
| GREI HENI HICK JASF LACL LAW MCD MILL MOR NEW OZAF POLE   |  | 161   | 151   | 124  | 82.1%  | 27   | 17.9%   | 0  | 100.0%  | 10   |
| HENI HICK JASF LACL LAW MCD MILL MOR NEW OZAF POLF ST C   | UGLAS  | 166   | 154   | 119  | 77.3%  | 35   | 22.7%   | 1  | 99.4%   | 15   |
| HICK JASF LACL LAW MCD MILL MOR NEW OZAF POLF   |  | 2,702   | 2,614   | 1,985  | 75.9%  | 629  | 24.1%   | 25   | 99.0%   | 12   |
| JASP LACL LAW MCD MILL MOR NEW OZAF POLF ST C   | NRY  | 264   | 243   | 205  | 84.4%  | 38   | 15.6%   | 5  | 97.9%   | 11   |
| LACL LAW MCD MILL MOR NEW OZAF POLF   | KORY   | 97  | 90  | 75   | 83.3%  | 15   | 16.7%   | 1  | 98.9%   | 10   |
| LAWI MCD MILL MOR NEW OZAF POLF ST C  | SPER   | 1,340   | 1,294   | 985  | 76.1%  | 309  | 23.9%   | 9  | 99.3%   | 13   |
| MCD MILL MOR NEW OZAF POLF ST C   | CLEDE  | 432   | 385   | 302  | 78.4%  | 83   | 21.6%   | 3  | 99.2%   | 13   |
| MILL MOR NEW OZAF POLF ST C   | WRENCE   | 396   | 358   | 277  | 77.4%  | 81   | 22.6%   | 1  | 99.7%   | 13   |
| MOR NEW OZAF POLF ST C STOR   | DONALD   | 209   | 203   | 153  | 75.4%  | 50   | 24.6%   | 1  | 99.5%   | 14   |
| NEW<br>OZAF<br>POLF<br>ST C<br>STOI   |  | 253   | 229   | 184  | 80.3%  | 45   | 19.7%   | 1  | 99.6%   | 12   |
| OZAF<br>POLK<br>ST C<br>STOI  | RGAN   | 207   | 181   | 154  | 85.1%  | 27   | 14.9%   | 1  | 99.4%   | 11   |
| POLE<br>ST C<br>STOI  | WTON   | 517   | 493   | 373  | 75.7%  | 120  | 24.3%   | 7  | 98.6%   | 12   |
| ST C  | ARK  | 118   | 102   | 77   | 75.5%  | 25   | 24.5%   | 0  | 100.0%  | 13   |
| STO   | LK   | 313   | 311   | 247  | 79.4%  | 64   | 20.6%   | 2  | 99.4%   | 13   |
|   | CLAIR  | 124   | 100   | 81   | 81.0%  | 19   | 19.0%   | 2  | 98.0%   | 11   |
| TANE  | ONE  | 214   | 181   | 139  | 76.8%  | 42   | 23.2%   | 2  | 98.9%   | 13   |
|   | NEY  | 581   | 541   | 400  | 73.9%  | 141  | 26.1%   | 7  | 98.7%   | 13   |
| VERI  | RNON   | 238   | 236   | 189  | 80.1%  | 47   | 19.9%   | 0  | 100.0%  | 11   |
|   | BSTER  | 311   | 287   | 221  | 77.0%  | 66   | 23.0%   | 3  | 99.0%   | 13   |
|   | ' TOTAL  | 10,514  | 9,969   | 7,697  | 77.2%  | 2,272  | 22.8%   | 80   | 99.2%   | 12   |
|   | DREW   | 98  | 78  | 63   | 80.8%  | 15   | 19.2%   | 2  | 97.4%   | 11   |
|   | CHANAN   | 1,103   | 1,009   | 771  | 76.4%  | 238  | 23.6%   | 2  | 99.8%   | 11   |
| CLAY  |  | 1,233   | 1,175   | 882  | 75.1%  | 293  | 24.9%   | 8  | 99.3%   | 12   |
|   | KALB   | 56  | 42  | 34   | 81.0%  | 8  | 19.0%   | 1  | 97.6%   | 11   |
|   | CKSON  | 7,489   | 7,094   | 5,459  | 77.0%  | 1,635  | 23.0%   | 52   | 99.3%   | 11   |
|   |  | 335   | 335   | 267  | 79.7%  | 68   | 20.3%   | 3  | 99.1%   | 11   |
|   | ATTF   | 10,314  | 9,733   | 7,476  | 76.8%  | 2,257  | 23.2%   | 68   | 99.3%   | 11   |
|   | TOTAL  | 756   | 744   | 547  | 73.5%  | 197  | 26.5%   | 4  | 99.5%   | 11   |
|   | TOTAL  | 1,468   | 1,465   | 1,108  | 75.5%<br>75.6%   | 357  | 24.4%   | 14   | 99.0%   | 12   |
|   | TOTAL<br>ANKLIN  | 1,466   | 1,465   | 883  | 76.1%  | 278  | 23.9%   | 9  | 99.0%   | 12   |
|   | TOTAL<br>ANKLIN<br>FFERSON   |   |   |  | 76.1%<br>76.8%   |  | 23.9%   | 54   | 99.2%   | 11   |
|   | TOTAL<br>ANKLIN<br>FERSON<br>CHARLES   | 7 000   | 6,860   | 5,268  |  | 1,592  |   |  |   |  |
|   | TOTAL ANKLIN FERSON CHARLES LOUIS COUNTY   | 7,006<br>5,901  | 5,853   | 4,521  | 77.2%  | 1,332  | 22.8%   | 46   | 99.2%   | 10   |
| STATEWIDE SIL   | TOTAL<br>ANKLIN<br>FERSON<br>CHARLES   | 7,006<br>5,891<br>16,257  | 16,083  | 12,327<br>40,298   | 76.6%<br>76.9%   | 3,756<br>12,085  | 23.4%<br>23.1%  | 127<br>385   | 99.2%<br>99.3%  | 11<br>11   |

# TABLE 27 FOOD STAMP EXPEDITED APPLICATIONS AUGUST 2016

|           |                   | EXPEDITED APPLICATIONS | APPLICATIONS<br>TIMELY | APPLICATIONS<br>NOT TIMELY | PERCENT<br>TIMELY |
|-----------|-------------------|------------------------|------------------------|----------------------------|-------------------|
| NW REGION | ATCHISON          | 0                      | 0                      | 0                          | 0.0%              |
|           | CALDWELL          | 6                      | 5                      | 1                          | 83.3%             |
|           | CARROLL           | 18                     | 17                     | 1                          | 94.4%             |
|           | CASS              | 154                    | 146                    | 8                          | 94.8%             |
|           | CHARITON          | 11                     | 11                     | 0                          | 100.0%            |
|           | CLINTON           | 20                     | 20                     | 0                          | 100.0%            |
|           | COOPER            | 31                     | 29                     | 2                          | 93.5%             |
|           | DAVIESS           | 12                     | 12                     | 0                          | 100.0%            |
|           | GENTRY            | 5                      | 3                      | 2                          | 60.0%             |
|           | GRUNDY            | 10                     | 10                     | 0                          | 100.0%            |
|           | HARRISON          | 11                     | 10                     | 1                          | 90.9%             |
|           | HOLT              | 3                      | 3                      | 0                          | 100.0%            |
|           | JOHNSON           | 71                     | 64                     | 7                          | 90.1%             |
|           | LAFAYETTE         | 46                     | 43                     | 3                          | 93.5%             |
|           | LINN              | 22                     | 18                     | 4                          | 81.8%             |
|           | LIVINGSTON        | 25                     | 24                     | 1                          | 96.0%             |
|           | MERCER            | 6                      | 6                      | 0                          | 100.0%            |
|           | NODAWAY           | 31                     | 28                     | 3                          | 90.3%             |
|           | PETTIS            | 90                     | 85                     | 5                          | 94.4%             |
|           | PUTNAM            | 9                      | 9                      | 0                          | 100.0%            |
|           | RAY               | 36                     | 34                     | 2                          | 94.4%             |
|           | SALINE            | 42                     | 39<br>8                | 3 2                        | 92.9%             |
|           | SULLIVAN          | 10                     |                        |                            | 80.0%             |
|           | WORTH             | 4                      | 4                      | 0                          | 100.0%            |
| NE REGION | NW TOTAL<br>ADAIR | 673<br>48              | 628<br>46              | 45                         | 93.3%             |
| NE REGION | AUDRAIN           | 45                     | 40                     | 3                          | 95.8%<br>93.3%    |
|           | BOONE             | 328                    | 312                    | 3<br>16                    | 95.1%             |
|           | CALLAWAY          | 326<br>67              | 65                     |                            | 97.0%             |
|           | CLARK             | 9                      | 7                      | 2                          | 77.8%             |
|           | COLE              | 156                    | 148                    | 8                          | 94.9%             |
|           | GASCONADE         | 21                     | 19                     | 2                          | 90.5%             |
|           | HOWARD            | 12                     | 12                     | 0                          | 100.0%            |
|           | KNOX              | 2                      | 2                      | 0                          | 100.0%            |
|           | LEWIS             | 10                     | 9                      | 1                          | 90.0%             |
|           | LINCOLN           | 74                     | 69                     |                            | 93.2%             |
|           | MACON             | 19                     | 16                     | 3                          | 84.2%             |
|           | MARION            | 60                     | 58                     |                            | 96.7%             |
|           | MONITEAU          | 11                     | 9                      |                            | 81.8%             |
|           | MONROE            | 13                     | 11                     | 2                          | 84.6%             |
|           | MONTGOMERY        | 11                     | 9                      |                            | 81.8%             |
|           | OSAGE             | 8                      | 8                      |                            | 100.0%            |
|           | PIKE              | 33                     | 32                     | 1                          | 97.0%             |
|           | RALLS             | 15                     | 13                     | 2                          | 86.7%             |
|           | RANDOLPH          | 50                     | 45                     | 5                          | 90.0%             |
|           | SCHUYLER          | 9                      | 7                      | 2                          | 77.8%             |
|           | SCOTLAND          | 4                      | 3                      |                            | 75.0%             |
|           | SHELBY            | 6                      | 6                      | 0                          | 100.0%            |
|           | WARREN            | 65                     | 64                     | 1                          | 98.5%             |
|           | NE TOTAL          | 1,076                  | 1,012                  | 64                         | 94.1%             |
| SE REGION | BOLLINGER         | 28                     | 27                     | 1                          | 96.4%             |
|           | BUTLER            | 135                    | 129                    |                            | 95.6%             |
|           | CAPE GIRARDEAU    | 129                    | 120                    |                            | 93.0%             |
|           | CARTER            | 16                     | 15                     |                            | 93.8%             |
|           | CRAWFORD          | 58                     | 52                     | 6                          | 89.7%             |
|           | DENT              | 36                     | 35                     |                            | 97.2%             |
|           | DUNKLIN           | 115                    | 111                    |                            | 96.5%             |
|           | HOWELL            | 92                     | 88                     |                            | 95.7%             |
|           | IRON              | 24                     | 23                     |                            | 95.8%             |
|           | MADISON           | 21                     | 19                     |                            | 90.5%             |
|           | MARIES            | 14                     | 14                     | 0                          | 100.0%            |

# TABLE 27 FOOD STAMP EXPEDITED APPLICATIONS AUGUST 2016

| SE REGION  | MISSISSIPPI     | APPLICATIONS | TIMELY | NOT TIMELY |              |
|------------|-----------------|--------------|--------|------------|--------------|
| SE REGION  | WIIOOIOOII I I  | 52           | 51     | 1          | TIMELY 98.1% |
|            | NEW MADRID      | 59           | 54     | 5          | 91.5%        |
|            | OREGON          | 13           | 11     | 2          | 84.6%        |
|            | PEMISCOT        | 81           | 74     | 7          | 91.4%        |
|            | PERRY           | 31           | 31     | 0          | 100.0%       |
|            | PHELPS          | 71           | 65     | 6          | 91.5%        |
|            | PULASKI         | 95           | 90     | 5          | 94.7%        |
|            | REYNOLDS        | 13           | 13     | 0          | 100.0%       |
|            | RIPLEY          | 40           | 37     | 3          | 92.5%        |
|            | ST FRANCOIS     | 166          | 159    | 7          | 95.8%        |
|            | STE GENEVIEVE   | 20           | 19     | 1          | 95.0%        |
|            | SCOTT           | 122          | 111    | 11         | 91.0%        |
|            | SHANNON         | 21           | 21     | 0          | 100.0%       |
|            | STODDARD        | 72           | 69     | 3          | 95.8%        |
|            | TEXAS           | 47           | 44     | 3          | 93.6%        |
|            | WASHINGTON      | 73           | 70     | 3          | 95.9%        |
|            | WAYNE           | 33           | 28     | 5          | 84.8%        |
|            | WRIGHT          | 56           | 47     | 9          | 83.9%        |
|            | SE TOTAL        | 1,733        | 1,627  | 106        | 93.9%        |
| SW REGION  | BARRY           | 68           | 63     | 5          | 92.6%        |
|            | BARTON          | 20           | 20     | 0          | 100.0%       |
|            | BATES           | 22           | 21     | 1          | 95.5%        |
|            | BENTON          | 39           | 38     | 1          | 97.4%        |
|            | CAMDEN          | 63           | 62     | 1          | 98.4%        |
|            | CEDAR           | 23           | 22     | 1          | 95.7%        |
|            | CHRISTIAN       | 91           | 86     | 5          | 94.5%        |
|            | DADE            | 11           | 11     | 0          | 100.0%       |
|            | DALLAS          | 40           | 39     | 1          | 97.5%        |
|            | DOUGLAS         | 23           | 20     | 3          | 87.0%        |
|            | GREENE          | 633          | 606    | 27         | 95.7%        |
|            | HENRY           | 47           | 46     | 1          | 97.9%        |
|            | HICKORY         | 21           | 20     | 1          | 95.2%        |
|            | JASPER          | 281          | 262    | 19         | 93.2%        |
|            | LACLEDE         | 74           | 68     | 6          | 91.9%        |
|            | LAWRENCE        | 69           | 61     | 8          | 88.4%        |
|            | MCDONALD        | 43           | 37     | 6          | 86.0%        |
|            | MILLER          | 44           | 44     | 0          | 100.0%       |
|            | MORGAN          | 28           | 28     | 0          | 100.0%       |
|            | NEWTON          | 104          | 101    | 3          | 97.1%        |
|            | OZARK           | 17           | 17     | 0          | 100.0%       |
|            | POLK            | 65           | 60     | 5          | 92.3%        |
|            | ST CLAIR        | 20           | 18     | 2          | 90.0%        |
|            | STONE           | 23           | 20     | 3          | 87.0%        |
|            | TANEY           | 142          | 129    | 13         | 90.8%        |
|            | VERNON          | 59           | 56     | 3          | 94.9%        |
|            | WEBSTER         | 55           | 51     | 4          | 92.7%        |
|            | SW TOTAL        | 2,125        | 2,006  | 119        | 94.4%        |
| KC REGION  | ANDREW          | 18           | 18     | 0          | 100.0%       |
|            | BUCHANAN        | 237          | 218    | 19         | 92.0%        |
|            | CLAY            | 270          | 254    | 16         | 94.1%        |
|            | DE KALB         | 9            | 8      | 1          | 88.9%        |
|            | JACKSON         | 1,893        | 1,807  | 86         | 95.5%        |
|            | PLATTE          | 77           | 74     | 3          | 96.1%        |
|            | KC TOTAL        | 2,504        | 2,379  | 125        | 95.0%        |
| STL REGION | FRANKLIN        | 144          | 137    | 7          | 95.1%        |
|            | JEFFERSON       | 304          | 285    | 19         | 93.8%        |
|            | ST CHARLES      | 246          | 234    | 12         | 95.1%        |
|            | ST LOUIS COUNTY | 1,481        | 1,409  | 72         | 95.1%        |
|            | ST LOUIS CITY   | 1,478        | 1,417  | 61         | 95.9%        |
|            |                 | 3,653        | 3,482  | 171        | 95.3%        |
|            | STL TOTAL       | 3,033        |        |            |              |

# TABLE 28 FOOD STAMP PROGRAM PARTICIPATION AUGUST 2016

|                |         |            |         |            |                                       |            | TOTAL             | AVERAGE              |
|----------------|---------|------------|---------|------------|---------------------------------------|------------|-------------------|----------------------|
|                | TOTAL   | TOTAL      | PA      | PA         | NON-PA                                | NON-PA     | TOTAL<br>BENEFITS | VALUE OF<br>BENEFITS |
| COUNTY         | PERSONS | HOUSEHOLDS | PERSONS | HOUSEHOLDS | PERSONS                               | HOUSEHOLDS | ISSUED            | PER PERSON           |
| STATEWIDE      | 778,847 | 357,197    | 192,374 | 89,066     | 586,473                               | 268,131    | \$93,874,277      | \$120.53             |
| ADAIR          | 2,819   | 1,351      | 623     | 343        | 2,196                                 | 1,008      | \$323,879         | \$114.89             |
| ANDREW         | 1,238   | 529        | 251     | 113        | 987                                   | 416        | \$144,436         | \$116.67             |
| ATCHISON       | 428     | 203        | 67      | 33         | 361                                   | 170        | \$45,397          | \$106.07             |
| AUDRAIN        | 3,279   | 1,440      | 633     | 298        | 2,646                                 | 1,142      | \$389,956         | \$118.93             |
| BARRY          | 5,801   | 2,468      | 972     | 475        | 4,829                                 | 1,993      | \$665,284         | \$114.68             |
| BARTON         | 1,791   | 764        | 291     | 156        | 1,500                                 | 608        | \$201,709         | \$112.62             |
| BATES          | 1,914   | 854        | 336     | 178        | 1,578                                 | 676        | \$214,360         | \$112.00             |
| BENTON         | 2,745   | 1,338      | 543     | 302        | 2,202                                 | 1,036      | \$315,387         | \$114.89             |
| BOLLINGER      | 2,091   | 908        | 400     | 202        | 1,691                                 | 706        | \$232,877         | \$111.37             |
| BOONE          | 16,466  | 7,778      | 4,606   | 1,974      | 11,860                                | 5,804      | \$2,016,000       | \$122.43             |
| BUCHANAN       | 14,913  | 6,834      | 3,182   | 1,449      | 11,731                                | 5,385      | \$1,809,853       | \$121.36             |
| BUTLER         | 9,509   | 4,462      | 2,384   | 1,231      | 7,125                                 | 3,231      | \$1,103,018       | \$116.00             |
| CALDWELL       | 921     | 387        | 151     | 66         | 770                                   | 321        | \$99,173          | \$107.68             |
| CALLAWAY       | 4,998   | 2,151      | 1,041   | 462        | 3,957                                 | 1,689      | \$583,981         | \$116.84             |
| CAMDEN         | 5,006   | 2,162      | 782     | 387        | 4,224                                 | 1,775      | \$594,582         | \$118.77             |
| CAPE GIRARDEAU | 9,536   | 4,415      | 2,169   | 1,014      | 7,367                                 | 3,401      | \$1,165,464       | \$122.22             |
| CARROLL        | 1,022   | 467        | 233     | 114        | 789                                   | 353        | \$115,922         | \$113.43             |
| CARTER         | 1,318   | 622        | 263     | 149        | 1,055                                 | 473        | \$148,466         | \$112.65             |
| CASS           | 8,815   | 3,791      | 1,783   | 754        | 7,032                                 | 3,037      | \$1,083,157       | \$122.88             |
| CEDAR          | 2,187   | 1,006      | 468     | 251        | 1,719                                 | 755        | \$246,170         | \$112.56             |
| CHARITON       | 745     | 320        | 109     | 53         | 636                                   | 267        | \$82,526          | \$110.77             |
| CHRISTIAN      | 7,693   | 3,088      | 1,385   | 626        | 6,308                                 | 2,462      | \$877,720         | \$114.09             |
| CLARK          | 731     | 314        | 150     | 66         | 581                                   | 248        | \$77,313          | \$105.76             |
| CLAY           | 16,937  | 7,286      | 3,328   | 1,503      | 13,609                                | 5,783      | \$2,054,118       | \$121.28             |
| CLINTON        | 1,774   | 729        | 270     |            | 1,504                                 | 610        | \$203,960         | \$114.97             |
| COLE           | 8,185   | 3,640      | 2,341   | 973        | 5,844                                 | 2,667      | \$1,011,093       | \$123.53             |
| COOPER         | 2,061   | 940        | 376     | 202        | 1,685                                 | 738        | \$237,347         | \$115.16             |
| CRAWFORD       | 4,318   | 1,932      | 782     | 397        | 3,536                                 | 1,535      | \$501,544         | \$116.15             |
| DADE           | 1,004   | 445        | 153     | 90         | 851                                   | 355        | \$110,335         | \$109.90             |
| DALLAS         | 2,556   | 1,121      | 447     | 247        | 2,109                                 | 874        | \$284,923         | \$111.47             |
| DAVIESS        | 951     | 384        | 173     |            | 778                                   | 309        | \$99,755          | \$104.90             |
| DE KALB        | 842     | 403        | 179     |            | 663                                   | 306        | \$91,880          | \$109.12             |
| DENT           | 3,022   | 1,372      | 610     |            | 2,412                                 | 1,049      | \$339,187         | \$112.24             |
| DOUGLAS        | 2,475   | 1,062      | 441     | 230        | 2,034                                 | 832        | \$271,414         | \$109.66             |
| DUNKLIN        | 9,143   |            | 2,598   |            |                                       |            |                   | \$119.58             |
| FRANKLIN       | 10,783  | ,          | 2,225   |            | 8,558                                 |            | \$1,274,966       | \$118.24             |
| GASCONADE      | 1,513   |            | 269     |            | 1,244                                 | 524        | \$170,019         | \$112.37             |
| GENTRY         | 633     |            | 103     |            | 530                                   |            | \$67,149          | \$106.08             |
| GREENE         | 36,421  | 17,161     | 7,956   |            | 28,465                                | 13,174     | \$4,390,421       | \$120.55             |
| GRUNDY         | 1,380   |            | 266     |            | 1,114                                 |            | \$149,740         | \$108.51             |
| HARRISON       | 1,252   |            | 222     | 106        | ,                                     |            | \$133,676         | \$106.77             |
| HENRY          | 3,598   | ,          | 755     |            | 2,843                                 | 1,315      | \$403,544         | \$112.16             |
| HICKORY        | 1,268   |            | 201     | 119        | 1,067                                 | 490        | \$146,445         | \$115.49             |
| HOLT           | 390     |            | 63      |            | 327                                   | 138        | \$40,786          | \$104.58             |
| HOWARD         | 1,086   |            | 246     |            | 840                                   |            | \$121,426         | \$111.81             |
| HOWELL         | 8,202   | 3,623      | 1,720   |            | 6,482                                 | 2,748      | \$912,465         | \$111.25             |
| IRON           | 2,092   | 997        | 446     |            | 1,646                                 |            | \$232,479         | \$111.13             |
| JACKSON        | 103,735 |            | 26,641  | 11,666     | · · · · · · · · · · · · · · · · · · · | 36,046     | \$13,028,645      | \$125.60             |
| JASPER         | 18,728  |            | 3,615   |            | 15,113                                |            | \$2,190,153       | \$116.95             |
| JEFFERSON      | 21,311  | 9,405      | 4,336   |            | ,                                     |            | \$2,617,187       | \$122.81             |
| JOHNSON        | 4,119   |            | 914     | 411        | 3,205                                 | 1,453      | \$493,813         | \$119.89             |
| KNOX           | 385     |            | 66      |            | 319                                   |            | \$38,291          | \$99.46              |
| LACLEDE        | 6,112   | 2,649      | 1,260   |            | 4,852                                 | 2,049      | \$709,562         | \$116.09             |
| LAMADENCE      | 3,568   |            | 705     |            | 2,863                                 | 1,228      | \$408,201         | \$114.41             |
| LAWRENCE       | 5,755   | 2,459      | 898     |            | 4,857                                 | 2,022      | \$652,417         | \$113.37             |
| LEWIS          | 952     |            | 178     |            | 774                                   |            | \$98,947          | \$103.94             |
| LINCOLN        | 6,322   | 2,632      | 1,131   | 496        | 5,191                                 | 2,136      | \$761,312         | \$120.42             |

# TABLE 28 FOOD STAMP PROGRAM PARTICIPATION AUGUST 2016

|                 |         |            |         |            |         |            |              | 1)/50105            |
|-----------------|---------|------------|---------|------------|---------|------------|--------------|---------------------|
|                 |         |            |         |            |         |            | TOTAL        | AVERAGE<br>VALUE OF |
|                 | TOTAL   | TOTAL      | PA      | PA         | NON-PA  | NON-PA     | BENEFITS     | BENEFITS            |
| COUNTY          | PERSONS | HOUSEHOLDS | PERSONS | HOUSEHOLDS | PERSONS | HOUSEHOLDS | ISSUED       | PER PERSON          |
| LINN            | 1,475   | 672        | 276     | 140        | 1,199   | 532        | \$154,299    | \$104.61            |
| LIVINGSTON      | 1,734   | 785        | 287     | 156        | 1,447   | 629        | \$201,533    | \$116.22            |
| MCDONALD        | 3,861   | 1,503      | 556     | 238        | 3,305   | 1,265      | \$447,188    | \$115.82            |
| MACON           | 1,755   | 763        | 326     | 161        | 1,429   | 602        | \$190,223    | \$108.39            |
| MADISON         | 2,385   | 1,128      | 610     | 329        | 1,775   | 799        | \$268,162    | \$112.44            |
| MARIES          | 823     | 396        | 125     | 67         | 698     | 329        | \$94,209     | \$114.47            |
| MARION          | 4,338   | 1,980      | 992     | 500        | 3,346   | 1,480      | \$496,052    | \$114.35            |
| MERCER          | 328     | 139        | 46      | 25         | 282     | 114        | \$34,789     | \$106.06            |
| MILLER          | 3,770   | 1,627      | 682     | 327        | 3,088   | 1,300      | \$429,549    | \$113.94            |
| MISSISSIPPI     | 3,441   | 1,710      | 883     | 457        | 2,558   | 1,253      | \$397,579    | \$115.54            |
| MONITEAU        | 1,372   | 559        | 298     | 124        | 1,074   | 435        | \$159,234    | \$116.06            |
| MONROE          | 878     | 390        | 193     | 87         | 685     | 303        | \$96,288     | \$109.67            |
| MONTGOMERY      | 1,470   | 653        | 257     | 132        | 1,213   | 521        | \$176,719    | \$120.22            |
| MORGAN          | 3,222   | 1,460      | 561     | 305        | 2,661   | 1,155      | \$359,761    | \$111.66            |
| NEW MADRID      | 4,129   | 1,991      | 998     | 524        | 3,131   | 1,467      | \$470,404    | \$113.93            |
| NEWTON          | 7,696   | 3,157      | 1,213   | 575        | 6,483   | 2,582      | \$876,427    | \$113.88            |
| NODAWAY         | 1,491   | 660        | 191     | 99         | 1,300   | 561        | \$159,331    | \$106.86            |
| OREGON          | 2,355   | 1,035      | 529     | 270        | 1,826   | 765        | \$258,293    | \$109.68            |
| OSAGE           | 812     | 361        | 170     | 85         | 642     | 276        | \$95,036     | \$117.04            |
| OZARK           | 1,585   | 730        | 272     | 153        | 1,313   | 577        | \$175,849    | \$110.95            |
| PEMISCOT        | 5,649   | 2,673      | 1,522   | 782        | 4,127   | 1,891      | \$657,080    | \$116.32            |
| PERRY           | 1,975   | 882        | 438     | 212        | 1,537   | 670        | \$224,383    | \$113.61            |
| PETTIS          | 6,970   | 3,012      | 1,452   | 657        | 5,518   | 2,355      | \$814,847    | \$116.91            |
| PHELPS          | 5,691   | 2,580      | 1,056   | 511        | 4,635   | 2,069      | \$675,865    | \$118.76            |
| PIKE            | 2,121   | 948        | 447     | 235        | 1,674   | 713        | \$229,285    | \$108.10            |
| PLATTE          | 4,807   | 1,967      | 994     | 407        | 3,813   | 1,560      | \$592,387    | \$123.23            |
| POLK            | 4,500   | 1,911      | 798     | 400        | 3,702   | 1,511      | \$514,176    | \$114.26            |
| PULASKI         | 5,264   | 2,264      | 895     | 452        | 4,369   | 1,812      | \$624,669    | \$118.67            |
| PUTNAM          | 499     | 221        | 116     | 62         | 383     | 159        | \$52,097     | \$104.40            |
| RALLS           | 767     | 317        | 122     | 61         | 645     | 256        | \$91,500     | \$119.30            |
| RANDOLPH        | 4,289   | 1,960      | 975     | 461        | 3,314   | 1,499      | \$478,799    | \$111.63            |
| RAY             | 2,187   | 939        | 345     | 172        | 1,842   | 767        | \$256,058    | \$117.08            |
| REYNOLDS        | 1,193   | 565        | 235     | 141        | 958     | 424        | \$129,048    | \$108.17            |
| RIPLEY          | 3,590   | 1,686      | 834     | 471        | 2,756   | 1,215      | \$405,084    | \$112.84            |
| ST CHARLES      | 18,025  | 7,963      | 4,163   | 1,820      | 13,862  | 6,143      | \$2,215,122  | \$122.89            |
| ST CLAIR        | 1,437   | 679        | 274     | 142        | 1,163   | 537        | \$156,380    | \$108.82            |
| ST FRANCOIS     | 11,725  | 5,554      | 2,671   | 1,401      | 9,054   | 4,153      | \$1,386,345  | \$118.24            |
| STE GENEVIEVE   | 1,649   | 740        | 350     | 169        | 1,299   | 571        | \$194,100    | \$117.71            |
| ST LOUIS COUNTY | 104,344 | 47,847     | 34,383  | 14,093     | 69,961  | 33,754     | \$13,079,573 | \$125.35            |
| SALINE          | 3,188   | 1,431      | 590     | 289        | 2,598   | 1,142      | \$358,439    | \$112.43            |
| SCHUYLER        | 486     | 216        | 83      |            | 403     | 165        | \$48,035     | \$98.84             |
| SCOTLAND        | 393     | 167        | 70      | 33         | 323     | 134        | \$40,458     | \$102.95            |
| SCOTT           | 8,681   | 4,102      | 2,354   | 1,136      | 6,327   | 2,966      | \$1,032,053  | \$118.89            |
| SHANNON         | 1,804   | 809        | 371     | 202        | 1,433   | 607        | \$198,677    | \$110.13            |
| SHELBY          | 668     | 273        | 103     | 59         | 565     | 214        | \$66,735     | \$99.90             |
| STODDARD        | 5,079   | 2,441      | 1,073   | 605        | 4,006   | 1,836      | \$564,952    | \$111.23            |
| STONE           | 3,271   | 1,394      | 479     | 258        | 2,792   | 1,136      | \$370,031    | \$113.12            |
| SULLIVAN        | 781     | 353        | 144     | 69         | 637     | 284        | \$92,574     | \$118.53            |
| TANEY           | 7,642   |            | 1,137   | 582        | 6,505   | 2,880      | \$898,619    | \$117.59            |
| TEXAS           | 3,898   |            | 794     | 424        | 3,104   | 1,293      | \$447,114    | \$114.70            |
| VERNON          | 3,196   |            | 628     | 347        | 2,568   |            | \$360,489    | \$112.79            |
| WARREN          | 3,970   | 1,678      | 683     | 311        | 3,287   | 1,367      | \$488,876    | \$123.14            |
| WASHINGTON      | 5,818   |            | 1,338   |            | 4,480   |            | \$656,205    | \$112.79            |
| WAYNE           | 2,669   | 1,300      | 635     | 355        | 2,034   | 945        | \$294,818    | \$110.46            |
| WEBSTER         | 4,722   | 1,875      | 806     | 384        | 3,916   | 1,491      | \$525,716    | \$111.33            |
| WORTH           | 197     | 93         | 28      | 17         | 169     |            | \$21,468     | \$108.97            |
| WRIGHT          | 4,037   | 1,752      | 759     | 405        | 3,278   | 1,347      | \$448,541    | \$111.11            |
| ST LOUIS CITY   | 83,906  | 43,691     | 30,028  | 14,154     | 53,878  | 29,537     | \$10,765,582 | \$128.31            |

# TABLE 29 FOOD STAMP PROGRAM PARTICIPATION BY REGION AND COUNTY AUGUST 2016

|           |                | TOTAL<br>HOUSEHOLDS | TOTAL<br>PERSONS | TOTAL<br>BENEFITS<br>ISSUED | AVERAGE<br>VALUE OF<br>BENEFITS<br>PER HOUSEHOLD | AVERAGE<br>VALUE OF<br>BENEFITS<br>PER PERSON |
|-----------|----------------|---------------------|------------------|-----------------------------|--|---|
| NW REGION | ATCHISON       | 203                 | 428              | \$45,397                    | \$223.63   | \$106.07                                      |
|           | CALDWELL       | 387                 | 921              | \$99,173                    | \$256.26   | \$107.68                                      |
|           | CARROLL        | 467                 | 1,022            | \$115,922                   | \$248.23   | \$113.43                                      |
|           | CASS           | 3,791               | 8,815            | \$1,083,157                 | \$285.72   | \$122.88                                      |
|           | CHARITON       | 320                 | 745              | \$82,526                    | \$257.89   | \$110.77                                      |
|           | CLINTON        | 729                 | 1,774            | \$203,960                   | \$279.78   | \$114.97                                      |
|           | COOPER         | 940                 | 2,061            | \$237,347                   | \$252.50   | \$115.16                                      |
|           | DAVIESS        | 384                 | 951              | \$99,755                    | \$259.78   | \$104.90                                      |
|           | GENTRY         | 257                 | 633              | \$67,149                    | \$261.28   | \$106.08                                      |
|           | GRUNDY         | 605                 | 1,380            | \$149,740                   | \$247.50   | \$108.51                                      |
|           | HARRISON       | 523                 | 1,252            | \$133,676                   | \$255.59   | \$106.77                                      |
|           | HOLT           | 175                 | 390              | \$40,786                    | \$233.06   | \$104.58                                      |
|           | JOHNSON        | 1,864               | 4,119            | \$493,813                   | \$264.92   | \$119.89                                      |
|           | LAFAYETTE      | 1,585               | 3,568            | \$408,201                   | \$257.54   | \$114.41                                      |
|           | LINN           | 672                 | 1,475            | \$154,299                   | \$229.61   | \$104.61                                      |
|           | LIVINGSTON     | 785                 | 1,734            | \$201,533                   | \$256.73   | \$116.22                                      |
|           | MERCER         | 139                 | 328              | \$34,789                    | \$250.28   | \$106.06                                      |
|           | NODAWAY        | 660                 | 1,491            | \$159,331                   | \$241.41   | \$106.86                                      |
|           | PETTIS         | 3,012               | 6,970            | \$814,847                   | \$270.53   | \$116.91                                      |
|           | PUTNAM         | 221                 | 499              | \$52,097                    | \$235.73   | \$104.40                                      |
|           | RAY            | 939                 | 2,187            | \$256,058                   | \$272.69   | \$117.08                                      |
|           | SALINE         | 1,431               | 3,188            | \$358,439                   | \$250.48   | \$112.43                                      |
|           | SULLIVAN       | 353                 | 781              | \$92,574                    | \$262.25   | \$118.53                                      |
|           | WORTH          | 93                  | 197              | \$21,468                    | \$230.84   | \$108.97                                      |
|           | NW TOTAL       | 20,535              | 46,909           | \$5,406,038                 | \$263.26   | \$115.25                                      |
| NE REGION | ADAIR          | 1,351               | 2,819            | \$323,879                   | \$239.73   | \$114.89                                      |
|           | AUDRAIN        | 1,440               | 3,279            | \$389,956                   | \$270.80   | \$118.93                                      |
|           | BOONE          | 7,778               | 16,466           | \$2,016,000                 | \$259.19   | \$122.43                                      |
|           | CALLAWAY       | 2,151               | 4,998            | \$583,981                   | \$271.49   | \$116.84                                      |
|           | CLARK          | 314                 | 731              | \$77,313                    | \$246.22   | \$105.76                                      |
|           | COLE           | 3,640               | 8,185            | \$1,011,093                 | \$277.77   | \$123.53                                      |
|           | GASCONADE      | 666                 | 1,513            | \$170,019                   | \$255.28   | \$112.37                                      |
|           | HOWARD         | 471                 | 1,086            | \$121,426                   | \$257.80   | \$111.81                                      |
|           | KNOX           | 165                 | 385              | \$38,291                    | \$232.07   | \$99.46                                       |
|           | LEWIS          | 416                 | 952              | \$98,947                    | \$237.85   | \$103.94                                      |
|           | LINCOLN        | 2,632               | 6,322            | \$761,312                   | \$289.25   | \$120.42                                      |
|           | MACON          | 763                 | 1,755            | \$190,223                   | \$249.31   | \$108.39                                      |
|           | MARION         | 1,980               | 4,338            |                             | \$250.53   | \$114.35                                      |
|           | MONITEAU       | 559                 | 1,372            | \$159,234                   | \$284.85   | \$116.06                                      |
|           | MONROE         | 390                 | 878              | \$96,288                    | \$246.89   | \$109.67                                      |
|           | MONTGOMERY     | 653                 | 1,470            | \$176,719                   | \$270.63   | \$120.22                                      |
|           | OSAGE          | 361                 | 812              | \$95,036                    | \$263.26   | \$117.04                                      |
|           | PIKE           | 948                 | 2,121            | \$229,285                   | \$241.86   | \$108.10                                      |
|           | RALLS          | 317                 | 767              | \$91,500                    | \$288.64   | \$119.30                                      |
|           | RANDOLPH       | 1,960               | 4,289            |                             | \$244.29   | \$111.63                                      |
|           | SCHUYLER       | 216                 | 486              | \$48,035                    | \$222.38   | \$98.84                                       |
|           | SCOTLAND       | 167                 | 393              | \$40,458                    | \$242.26   | \$102.95                                      |
|           | SHELBY         | 273                 | 668              | \$66,735                    | \$244.45   | \$99.90                                       |
|           | WARREN         | 1,678               | 3,970            | \$488,876                   | \$291.34   | \$123.14                                      |
|           | NE TOTAL       | 31,289              | 70,055           | \$8,249,459                 | \$263.65   | \$117.76                                      |
| SE REGION | BOLLINGER      | 908                 | 2,091            | \$232,877                   | \$256.47   | \$111.37                                      |
|           | BUTLER         | 4,462               | 9,509            |                             | \$247.20   | \$116.00                                      |
|           | CAPE GIRARDEAU | 4,415               | 9,536            | \$1,165,464                 | \$263.98   | \$122.22                                      |
|           | CARTER         | 622                 | 1,318            |                             | \$238.69   | \$112.65                                      |
|           | CRAWFORD       | 1,932               | 4,318            | \$501,544                   | \$259.60   | \$116.15                                      |
|           | DENT           | 1,372               | 3,022            | \$339,187                   | \$247.22   | \$112.24                                      |
|           | DUNKLIN        | 4,304               | 9,143            |                             | \$254.03   | \$119.58                                      |
|           | HOWELL         | 3,623               | 8,202            | \$912,465                   | \$251.85   | \$111.25                                      |
|           | IRON           | 997                 | 2,092            | \$232,479                   | \$233.18   | \$111.13                                      |
|           | MADISON        | 1,128               | 2,385            |                             | \$237.73   | \$112.44                                      |
|           | MARIES         | 396                 | 823              |                             |  | \$114.47                                      |

# TABLE 29 FOOD STAMP PROGRAM PARTICIPATION BY REGION AND COUNTY AUGUST 2016

|            |                   | TOTAL<br>HOUSEHOLDS | TOTAL<br>PERSONS | TOTAL<br>BENEFITS<br>ISSUED | AVERAGE<br>VALUE OF<br>BENEFITS<br>PER HOUSEHOLD | AVERAGE<br>VALUE OF<br>BENEFITS<br>PER PERSON |
|------------|-------------------|---------------------|------------------|-----------------------------|--|---|
| SE REGION  | MISSISSIPPI       | 1,710               | 3,441            | \$397,579                   | \$232.50   | \$115.54                                      |
|            | NEW MADRID        | 1,991               | 4,129            | \$470,404                   | \$236.26   | \$113.93                                      |
|            | OREGON            | 1,035               | 2,355            | \$258,293                   | \$249.56   | \$109.68                                      |
|            | PEMISCOT          | 2,673               | 5,649            | \$657,080                   | \$245.82   | \$116.32                                      |
|            | PERRY             | 882                 | 1,975            | \$224,383                   | \$254.40   | \$113.61                                      |
|            | PHELPS            | 2,580               | 5,691            | \$675,865                   | \$261.96   | \$118.76                                      |
|            | PULASKI           | 2,264               | 5,264            | \$624,669                   | \$275.91   | \$118.67                                      |
|            | REYNOLDS          | 565                 | 1,193            | \$129,048                   | \$228.40   | \$108.17                                      |
|            | RIPLEY            | 1,686               | 3,590            | \$405,084                   | \$240.26   | \$112.84                                      |
|            | ST FRANCOIS       | 5,554               | 11,725           | \$1,386,345                 | \$249.61   | \$118.24                                      |
|            | STE GENEVIEVE     | 740                 | 1,649            | \$194,100                   | \$262.30   | \$117.71                                      |
|            | SCOTT             | 4,102               | 8,681            | \$1,032,053                 | \$251.60   | \$118.89                                      |
|            | SHANNON           | 809                 | 1,804            | \$198,677                   | \$245.58   | \$110.13                                      |
|            | STODDARD          | 2,441               | 5,079            | \$564,952                   | \$231.44   | \$111.23                                      |
|            | TEXAS             | 1,717               | 3,898            | \$447,114                   | \$260.40   | \$114.70                                      |
|            | WASHINGTON        | 2,666               | 5,818            | \$656,205                   | \$246.14   | \$112.79                                      |
|            | WAYNE             | 1,300               | 2,669            | \$294,818                   | \$226.78   | \$110.46                                      |
|            | WRIGHT            | 1,752               | 4,037            | \$448,541                   | \$256.02   | \$111.11                                      |
| OW DECION  | SE TOTAL          | 60,626              | 131,086          | \$15,156,422                | \$250.00   | \$115.62                                      |
| SW REGION  | BARRY             | 2,468               | 5,801            | \$665,284                   | \$269.56   | \$114.68                                      |
|            | BARTON            | 764                 | 1,791            | \$201,709                   | \$264.02   | \$112.62                                      |
|            | BATES             | 854                 | 1,914            | \$214,360                   | \$251.01   | \$112.00                                      |
|            | BENTON            | 1,338               | 2,745            | \$315,387                   | \$235.71   | \$114.89                                      |
|            | CAMDEN            | 2,162               | 5,006            | \$594,582                   | \$275.01   | \$118.77                                      |
|            | CEDAR             | 1,006               | 2,187            | \$246,170                   | \$244.70   | \$112.56                                      |
|            | CHRISTIAN         | 3,088               | 7,693            | \$877,720                   | \$284.24   | \$114.09                                      |
|            | DALLAS            | 445                 | 1,004            | \$110,335                   | \$247.94   | \$109.90                                      |
|            | DALLAS<br>DOUGLAS | 1,121               | 2,556            | \$284,923                   | \$254.17   | \$111.47                                      |
|            | GREENE            | 1,062<br>17,161     | 2,475<br>36,421  | \$271,414<br>\$4,390,421    | \$255.57<br>\$255.84                             | \$109.66<br>\$120.55                          |
|            | HENRY             | 1,696               | 30,421           | \$4,390,421                 | \$237.94   | \$120.55                                      |
|            | HICKORY           | 609                 | 1,268            | \$403,544<br>\$146,445      | \$240.47   | \$115.49                                      |
|            | JASPER            | 8,353               | 18,728           |                             | \$262.20   | \$116.95                                      |
|            | LACLEDE           | 2,649               | 6,112            | \$2,190,153<br>\$709,562    | \$267.86   | \$116.99                                      |
|            | LAWRENCE          | 2,459               | 5,755            | \$652,417                   | \$265.32   | \$113.37                                      |
|            | MCDONALD          | 1,503               | 3,861            | \$447,188                   | \$297.53   | \$115.82                                      |
|            | MILLER            | 1,627               | 3,770            | ' '                         |  |   |
|            | MORGAN            | 1,460               | 3,222            | \$359,761                   | \$246.41   | \$111.66                                      |
|            | NEWTON            | 3,157               | 7,696            | \$876,427                   | \$277.61   | \$113.88                                      |
|            | OZARK             | 730                 | 1,585            | \$175,849                   | \$240.89   | \$110.95                                      |
|            | POLK              | 1,911               | 4,500            | \$514,176                   | \$269.06   | \$114.26                                      |
|            | ST CLAIR          | 679                 | 1,437            | \$156,380                   | \$230.31   | \$108.82                                      |
|            | STONE             | 1,394               | 3,271            | \$370,031                   | \$265.45   | \$113.12                                      |
|            | TANEY             | 3,462               | 7,642            | \$898,619                   | \$259.57   | \$117.59                                      |
|            | VERNON            | 1,481               | 3,196            | \$360,489                   | \$243.41   | \$112.79                                      |
|            | WEBSTER           | 1,875               | 4,722            | \$525,716                   | \$280.38   | \$111.33                                      |
|            | SW TOTAL          | 66,514              | 149,956          | \$17,388,609                | \$261.43   | \$115.96                                      |
| KC REGION  | ANDREW            | 529                 | 1,238            | \$144,436                   | \$273.04   | \$116.67                                      |
|            | BUCHANAN          | 6,834               | 14,913           | \$1,809,853                 | \$264.83   | \$121.36                                      |
|            | CLAY              | 7,286               | 16,937           | \$2,054,118                 | \$281.93   | \$121.28                                      |
|            | DE KALB           | 403                 | 842              | \$91,880                    | \$227.99   | \$109.12                                      |
|            | JACKSON           | 47,712              | 103,735          | \$13,028,645                | \$273.07   | \$125.60                                      |
|            | PLATTE            | 1,967               | 4,807            | \$592,387                   | \$301.16   | \$123.23                                      |
|            | KC TOTAL          | 64,731              | 142,472          | \$17,721,319                | \$273.77   | \$124.38                                      |
| STL REGION | FRANKLIN          | 4,596               | 10,783           | \$1,274,966                 | ·  | \$118.24                                      |
|            | JEFFERSON         | 9,405               | 21,311           | \$2,617,187                 | \$278.28   | \$122.81                                      |
|            | ST CHARLES        | 7,963               | 18,025           | \$2,215,122                 | \$278.18   | \$122.89                                      |
|            | ST LOUIS COUNTY   | 47,847              | 104,344          | \$13,079,573                | \$273.36   | \$125.35                                      |
|            | ST LOUIS CITY     | 43,691              | 83,906           | \$10,765,582                | \$246.40   | \$128.31                                      |
|            | STL TOTAL         | 113,502             | 238,369          | \$29,952,430                |  | \$125.66                                      |
| STATEWIDE  |                   | 357,197             | 778,847          | \$93,874,277                | \$262.81   | \$120.53                                      |