

Your Potential. Our Support.

# Family Support Division MO HealthNet Division

### MONTHLY MANAGEMENT REPORT

**June 2016** 

Missouri Department of Social Services Research and Data Analysis 221 W. High Street Jefferson City, MO 65101

#### **TABLE OF CONTENTS**

Glossary	<b>/</b>	Definition of Categories of Assistance and Types of MO HealthNet Services1
Figure	1	Map of the Department of Social Services Regions
TEMPO	RARY AS	SISTANCE
Figure	2	Temporary Assistance Families – 60-Month Trend 4
Figure	3	Temporary Assistance Payments – 60-Month Trend 4
Table	1	Statewide Summary 5
Table	1A	Drug Testing7
Table	2	Applications 8-9
Table	3	Families and Payments 10-11
Table	4	Families and Persons Receiving Cash
Table	5	Work Activities
Table	6	Reviews
MO HEA	ALTHNET	
Table	7	
	7	Statewide Eligibility Summary
Table	8	Statewide Eligibility Summary
Table Table		
	8	Eligibility by Region24-25
Table	8	Eligibility by Region
Table Table	8 9 10	Eligibility by Region
Table Table Table	8 9 10 10A	Eligibility by Region
Table Table Table Table	8 9 10 10A 11	Eligibility by Region
Table Table Table Table Table	8 9 10 10A 11 12	Eligibility by Region

Table	16	MHABD Non-Blind Applications for Persons 65+ Years of Age 86-87
Table	17	MHABD Blind Applications
Table	18	MO HealthNet for the Aged, Blind and Disabled
Table	19	Qualified Medicare Beneficiary92-93
Table	20	Specified Low-Income Medicare Beneficiary
Table	21	Reviews
Figure	4	MO HealthNet Recipients – 60-Month Trend
Figure	5	MO HealthNet Payments – 60-Month Trend
Table	22	MO HealthNet Recipients and Payments by Type of Service 104-125
Table	23	MO HealthNet Recipients and Payments by Eligibility Category 126-154
Table	24	Women's Health Services Recipients and Payments
FOOD S	TAMPS	
<b>FOOD S</b>	TAMPS 6	Food Stamp Households – 60-Month Trend
		Food Stamp Households – 60-Month Trend
Figure	6	·
Figure Figure	6 7	Food Stamp Benefits – 60-Month Trend
Figure Figure Table	6 7 25	Food Stamp Benefits – 60-Month Trend
Figure Figure Table Table	6 7 25 26	Food Stamp Benefits – 60-Month Trend
Figure Figure Table Table Table	6 7 25 26 27	Food Stamp Benefits – 60-Month Trend

#### NOTE

- Payment data is for informational purposes only and is not meant to provide an auditable account of expenditures.
- Observe caution in use of percentages when base for computations is small, especially if observations total less than 100.

#### **GLOSSARY**

#### DEFINITION OF CATEGORIES OF ASSISTANCE AND TYPES OF MO HEALTHNET SERVICES

AIDS Acquired Immune Deficiency Syndrome **BCCT Breast & Cervical Cancer Treatment** 

BP Blind Pension

CHIP Children's Health Initiative Programs **CRNA** Certified Registered Nurse Anesthetist

**CSTAR** Comprehensive Substance Treatment and Rehabilitation

Community Work Experience Program/Alternative Work Experience Program CWEP/AWEP

**Durable Medical Equipment** DME DYS Division of Youth Services

**FPSDT** Early and Periodic Screening, Diagnosis and Treatment

Federally Facilitated Marketplace **FFM** 

**FSD** Family Support Division

Homeless, Dependent, Neglected HDN

ICF/IID Intermediate Care Facilities for Individuals with Intellectual Disabilities

**MHABD** MO HealthNet for the Aged, Blind and Disabled

**MHCC** MO HealthNet for Children in Care

MHF MO HealthNet for Families MHK MO HealthNet for Kids

MOCDD Missouri Children with Developmental Disabilities MR/DD Mentally Retarded/Developmentally Disabled

NC Nursing Care - Cash program for recipients in practical or professional homes,

> domiciliary homes or boarding homes; NC-General Relief and NC-Aid to Blind Supplemental cases are included in the NC data and are not listed separately

PA **Public Assistance** PF Presumptive Eligibility

**QMB** Qualified Medicare Beneficiary

**RCF** Residential Care Facility

SAB Supplemental Aid to the Blind

Specified Low-Income Medicare Beneficiary SLMB

**SNF** Skilled Nursing Facility

Supplemental Security Income SSI

SSI-SP Supplemental Security Income and State Supplementation

SP State Supplementation Only **TCM Targeted Case Management** Transitional Employment Benefit TEB Transitional MO HealthNet TMH

**TWHA** Ticket to Work Health Assurance Program **UWHS** Uninsured Women's Health Services

Nursing Homes and Other Institutions directly reimbursed by MO HealthNet Vendor Cases

Figure 1

Department of Social Services

Regions

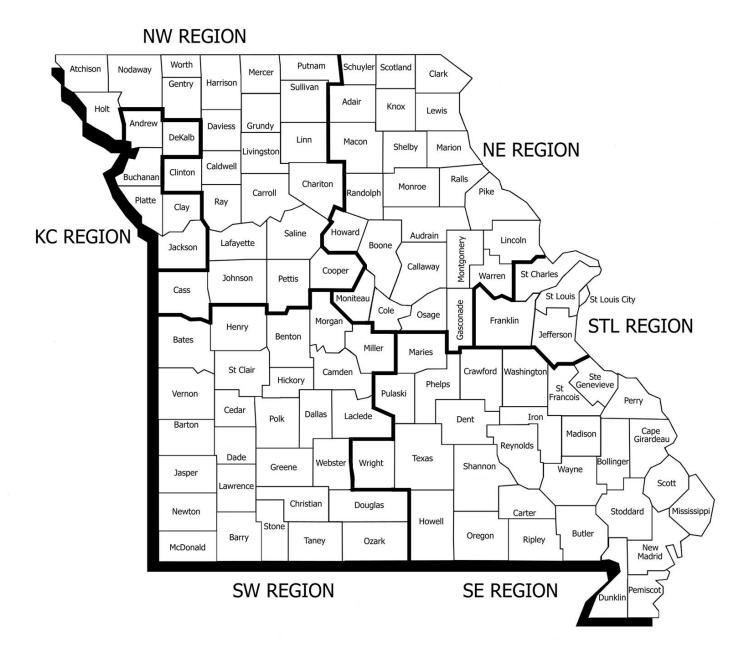




Figure 2
Temporary Assistance Families
60-Month Trend through June 2016




Figure 3
Temporary Assistance Payments
60-Month Trend through June 2016



#### TABLE 1 TEMPORARY ASSISTANCE JUNE 2016

	NUMBER OR AMOUNT JUN-2016	NUMBER OR AMOUNT MAY-2016	NUMBER OR AMOUNT APR-2016	NUMBER OR AMOUNT JUN-2015	CHANGE FROM LAST MONTH	CHANGE FROM 2 MONTHS AGO	CHANGE FROM LAST YEAR
*** TEMPORARY ASSISTANCE							
APPLICATIONS RECEIVED	2,694	2,226	2,160	3,082	21.0%	24.7%	-12.6%
APPLICATIONS APPROVED	1,240	1,091	1,074	1,904	13.7%		-34.9%
APPLICATIONS REJECTED	1,068	1,007	1,009	904	6.1%	5.8%	18.1%
APPLICATIONS PENDING	1,317	1,055	1,028	1,052	24.8%	28.1%	25.2%
CASES CLOSED	1,506	1,850	1,727	2,418	-18.6%	-12.8%	-37.7%
CHILDREN ONLY RECEIVING CASH							
FAMILIES	6,439	6,525	6,617	7,322	-1.3%	-2.7%	-12.1%
CHILDREN	11,244	11,396	11,556	12,851	-1.3%	-2.7%	-12.5%
PAYMENTS	\$1,244,588	\$1,262,574	\$1,279,681	\$1,414,640	-1.4%	-2.7%	-12.0%
ONE PARENT RECEIVING CASH							
FAMILIES	7,827	8,153	8,565	17,866	-4.0%	-8.6%	-56.2%
CHILDREN	13,148	13,579	14,248	29,894	-3.2%	-7.7%	-56.0%
PARENTS/CARETAKERS	7,829	8,155	8,571	17,876	-4.0%	-8.7%	-56.2%
PERSONS	•	•		-	-4.0%		
PAYMENTS	20,977	21,734	22,819	47,770			-56.1%
PATIVIENTS	\$1,887,523	\$1,964,671	\$2,051,831	\$4,155,974	-3.9%	-8.0%	-54.6%
TWO PARENTS RECEIVING CASH							
FAMILIES	625	684	748	2,341	-8.6%	-16.4%	-73.3%
CHILDREN	1,402	1,545	1,627	5,164	-9.3%		-72.9%
PARENTS/CARETAKERS	1,241	1,357	1,482	4,650	-8.5%		-73.3%
PERSONS	2,643	2,902	3,109	9,814	-8.9%	-15.0%	-73.3 <i>%</i> -73.1%
PAYMENTS	\$188,039	\$206,103	\$221,264	\$650,679	-8.8%	-15.0%	-71.1%
TATIVILLATO	ψ100,000	Ψ200,100	ΨΖΖ1,ΖΟΨ	Ψ000,070	0.070	10.070	7 1.170
ALL RECEIVING CASH							
TOTAL FAMILIES	14,891	15,362	15,930	27,529	-3.1%	-6.5%	-45.9%
TOTAL CHILDREN	25,794	26,520	27,431	47,909	-2.7%		-46.2%
TOTAL PARENTS/CARETAKERS	9,070	9,512	10,053	22,526	-4.6%	-9.8%	-59.7%
TOTAL PERSONS	34,864	36,032	37,484	70,435	-3.2%	-7.0%	-50.5%
TOTAL PAYMENTS	\$3,320,150	\$3,433,348	\$3,552,776	\$6,221,293	-3.3%	-6.5%	-46.6%
AVERAGE PER FAMILY	\$222.96	\$223.50	\$223.02	\$225.99	-0.2%	0.0%	-1.3%
*** TED							
*** TEB APPLICATIONS APPROVED	270	277	273	535	-2.5%	-1.1%	-49.5%
APPLICATIONS REJECTED	190	165	184	326	15.2%	3.3%	-49.5 % -41.7%
FAMILIES	1.405	1 557	1 700	2 020	0.50/	47 70/	20.40/
CHILDREN	1,425 2,411	1,557 2,677	1,732 2,970	2,039 3,530	-8.5% -9.9%		-30.1% -31.7%
PARENTS/CARETAKERS	1,415	1,539	2,970 1,723				-31.7%
PERSONS	3,826	4,216	4,693	5,570			-31.3%
PAYMENTS	\$71,300	\$77,900	\$86,700	·			-30.7%
CASES CLOSED	121	150	171	161	-19.3%	-29.2%	-24.8%
*** TA DIVERSION							
FAMILIES	6	1	1	0			0.0%
PAYMENTS	\$4,532	\$1,026	\$702	\$0	341.7%	545.6%	0.0%



## TABLE 1A TEMPORARY ASSISTANCE DRUG TESTING JUNE 2016

	NUMBER	NUMBER	NUMBER	NUMBER	NUMBER
	JUN-2016	CY 2016- TO-DATE	CY 2015	CY 2014	CY 2013
DRUG TESTING					
# OF DRUG TEST REFERRALS DUE TO SCREENING	19	134	329	446	527
# OF DRUG TEST REFERRALS DUE TO HIGHWAY PATROL MATCH	1	132	474	442	431
COUNT OF POSITIVE DRUG TESTS	0	14	38	48	31
COUNT OF NEGATIVE DRUG TESTS	6	84	255	359	320
COUNT OF DID NOT COOPERATE	0	3	17	24	12
COUNT OF NO SHOWS	38	213	280	603	187
COUNT OF UNABLE TO LOCATE	2	14	59	59	29
# PENDING TESTS BUT TA CASE CLOSES	5	60	104	69	0
TREATMENT					
# THAT WAIVED DRUG TEST AND IN TREATMENT	2	13	48	41	61
# IN TREATMENT FROM SCREENING & TESTED POSITIVE	0	8	25	11	7
# IN TREATMENT FROM HP MATCH & TESTED POSITIVE	1	6	24	9	1
# REFERRED THAT COMPLETED TREATMENT (CMP)	0	1	1	0	0
# REFERRED THAT DID NOT NEED TREATMENT (ACM)	0	1	1	0	0
# REFERRED THAT DID NOT COMPLETE TREATMENT (RFA,RET,RTC)	0	0	15	3	15
# REFERRED THAT TA CASE CLOSED PRIOR TO TREATMENT COMPLETION (CLO)	4	28	27	32	20
DISQUALIFICATIONS					
FAILED TO COOPERATE WITH MANDATORY SCREENING QUESTIONS (MSQ)	0	5	6	4	4
FAILED TO PROVIDE A VALID SAMPLE (DNC)	0	2	16	8	1
DID NOT SHOW-UP FOR DRUG TEST (DNS)	38	212	284	189	12
DRUG TEST RETURNED POSITIVE RESULT (DTP)	0	0	0	0	0
FAILURE TO PARTICIPATE IN MANDATORY TREATMENT (TRP)	0	12	34	23	15
FAILURE TO COMPLETE MANDATORY TREATMENT (TRC)	0	2	9	0	0
DRUG TEST RETURNED POSITIVE RESULT - 6 MONTHS (DP6)	0	1	2	1	0
DID NOT SHOW-UP FOR DRUG TEST - 6 MONTHS (6NS)	0	1	1	11	0
FAILED TO PROVIDE A VALID SAMPLE - 6 MONTHS (6FC)	0	1	0	0	0
VIOLATION OR MISUSE OF TA FUNDS BY PROTECTIVE PAYEE (PPV)	0	0	0	0	0

THE FIGURES PROVIDED ABOVE REPRESENT OUTCOMES REPORTED THROUGHOUT THE MONTH. A TEMPORARY ASSISTANCE PARTICIPANT MAY BE INCLUDED IN ONE OR MORE OF THE REPORTING CATEGORIES DURING A GIVEN MONTH. THE PROCESS OF DRUG TESTING TA PARTICIPANTS INVOLVES A NUMBER OF STEPS, FOR EXAMPLE: A PARTICIPANT REFERRED FOR TESTING AT THE END OF THE REPORTING MONTH MAY NOT BE SCHEDULED TO TEST UNTIL THE FOLLOWING MONTH. ADDITIONALLY, THOSE PARTICIPANTS TESTED IN THE LATTER PART OF A MONTH MAY NOT HAVE A TEST RESULT UNTIL THE FOLLOWING MONTH. RESULTS WILL NOT EQUAL REFERRALS IN ANY GIVEN MONTH.

NOTE: TEMPORARY ASSISTANCE DRUG TESTING BEGAN 03/04/2013

### TABLE 2 TEMPORARY ASSISTANCE APPLICATIONS JUNE 2016

					•								•
		#	#	#	PERCENT	TOTAL	DAYS 30 OR LESS		LICATION 46-90		OVER 105	% OVER	AVERAGE
			APPROVED		-			DAYS	DAYS	DAYS	DAYS	45 DAYS	DAYS
NW REGION	ATCHISON	1	0	0	0.0%	0	0	0	0	0	0	0.0%	0
	CALDWELL	1	0	1	100.0%	1	1	0	0	0	0	0.0%	30
	CARROLL	2	1	1	50.0%	2	2	0	0	0	0	0.0%	14
	CASS	38	13	10	43.5%	23	22	1	0	0	0	0.0%	13
	CHARITON	2	1	0	0.0%	1	1	0	0	0	0	0.0%	12
	CLINTON	2	3	1	25.0%	4	4	0	0	0	0	0.0%	19
	COOPER	5	2	4	66.7%	6	5	1	0	0	0	0.0%	24
	DAVIESS	4	3	1	25.0%	4	3	1	0	0	0	0.0%	21
	GENTRY	3	2	1	33.3%	3	3	0	0	0	0	0.0%	19
	GRUNDY	4	5	2	28.6%	7	7	0	0	0	0	0.0%	17
	HARRISON	3	1	1	50.0%	2	2	0	0	0	0	0.0%	7
	HOLT	1	0	0	0.0%	0	0	0	0	0	0	0.0%	0
	JOHNSON	15	3	7	70.0%	10	10	0			0	0.0%	16
	LAFAYETTE	11	2	3	60.0%	5	5	0	0	0	0	0.0%	22
	LINN	8	4	2	33.3%	6	6	0					14
	LIVINGSTON	10	4	2	33.3%	6		0	_	_			15
	MERCER	2	0			0	_	0					0
	NODAWAY	3	2	2		4	-	0					27
	PETTIS	28	11	19		30		3					21
	PUTNAM	0				0		0					0
	RAY	2	0	3	100.0%	3		2					33
	SALINE	10	4	2	33.3%	6	_	1	0				19
	SULLIVAN	5		2		3		1	_	_			28
	WORTH	0	0	0		0		0					0
	NW TOTAL	160	62	64	50.8%	126		10	_	_			19
NE REGION	ADAIR	10	4	3		7	7	0					18
	AUDRAIN	12	6		53.8%	13		0					16
	BOONE	69	30	24	44.4%	54		0		_			12
	CALLAWAY	7	1	5		6		1	0				31
	CLARK	2	3	0		3		0		_			10
	COLE	41	22	15		37	33	3		0			18
	GASCONADE	3		0		1	1	0					6
	HOWARD	8		5		6		0					17
	KNOX	0	0			0		0		_			0
	LEWIS	5	2	2	50.0%	4	-	0	_	_			23
	LINCOLN	25	8	11	57.9%	19		0	_	_			22
	MACON	6		2		3		0	0	0	-		11
	MARION	16				10						ł — — — — — — — — — — — — — — — — — — —	
	MONITEAU	4				3		1		_			26
	MONROE	4				3		1					23
	MONTGOMERY	6			33.3%	3		0					10
	OSAGE	2				2		0					23
	PIKE	7	4			7		1		_			
	RALLS	3				3	_	0					
	RANDOLPH	14				11		0					
	SCHUYLER	1				0		0					0
-	SCOTLAND	2			100.0%	1	1	0					5
	SHELBY	2				1	1	0					7
-	WARREN	12				9		7					15 17
SE DECION	NE TOTAL	261	107	99		206		0		0			
SE REGION	BOLLINGER	13 30	6 16			7 24		2	_				14 17
-	BUTLER												
<u> </u>	CAPE GIRARDEAU	45				47		3					19
<u> </u>	CRAWEORD	2	1	1	50.0%	2							11
<b></b>	CRAWFORD	14 12		2		9 13		1					18 19
-	DENT DUNKLIN	38	10 14			13 29		0		0			
-		19				17		0					15 17
<b> </b>	HOWELL IRON	19			41.2% 33.3%	3		0					8
	MADISON	8				9		0					19
-	MARIES	3				3		0					
Ī	IVIANIES	3		1	აა.ა%	ა კ	ı 3	ı	ı	ı	ı u	0.0%	ı ∠3

### TABLE 2 TEMPORARY ASSISTANCE APPLICATIONS JUNE 2016

30NL 2010													
										RESOLU			
		# BECEIVED	# APPROVED	# BE IECTED	PERCENT		30 OR LESS DAYS	31-45 DAYS	46-90 DAYS	91-105 DAYS	OVER 105 DAYS	% OVER 45 DAYS	AVERAGE DAYS
SE REGION	MISSISSIPPI	9	8	5	38.5%	13	12	1	0	0	DA15		16
OL REGION	NEW MADRID	16	6	9	60.0%	15	14	1	0		0		20
	OREGON	12	4	3	42.9%	7	6	1	0		0		18
	PEMISCOT	29	19	11	36.7%	30	30	0			0		14
	PERRY	4	2	2	50.0%	4	4	0			0		19
	PHELPS	23	9	10	52.6%	19	19	0			0		16
	PULASKI	14	6	7	53.8%	13	13	0	0	0	0		14
	REYNOLDS	3	0	3	100.0%	3	3	0	0	0	0	0.0%	22
	RIPLEY	14	3	4	57.1%	7	6	1	0	0	0	0.0%	25
	ST FRANCOIS	32	15	14	48.3%	29	27	2	0	0	0	0.0%	21
	STE GENEVIEVE	10	6	0	0.0%	6	6	0	0	0	0	0.0%	11
	SCOTT	49	18	22	55.0%	40	39	1	0	0	0	0.0%	16
	SHANNON	8	1	4	80.0%	5	5	0	0	0	0	0.0%	12
	STODDARD	15	5	11	68.8%	16	13	3	0	0	0	0.0%	18
	TEXAS	12	7	1	12.5%	8	8	0	0	0	0	0.0%	13
	WASHINGTON	22	11	10	47.6%	21	17	3	1	0	0	4.8%	19
	WAYNE	3	2	5	71.4%	7	7	0	0	0	0	0.0%	25
	WRIGHT	14	6	5	45.5%	11	9	2	0	0	0	0.0%	23
	SE TOTAL	479	223	194	46.5%	417	393	22	2	0	0	0.5%	17
SW REGION	BARRY	16	6	7	53.8%	13	11	2	0	0	0	0.0%	18
	BARTON	8	4	4	50.0%	8	8	0	0	0	0	0.0%	17
	BATES	11	1	4	80.0%	5	4	1	0	0	0	0.0%	10
	BENTON	9	2	3	60.0%	5	4	1	0	0	0	0.0%	19
	CAMDEN	15	10	6	37.5%	16	16	0	0	0	0	0.0%	14
	CEDAR	6	3	2	40.0%	5	5	0	0	0	0	0.0%	16
	CHRISTIAN	25	13	10	43.5%	23	22	1	0	0	0	0.0%	20
	DADE	4	0	3	100.0%	3	3	0	0	0	0	0.0%	30
	DALLAS	2	3	0	0.0%	3	3	0	0	0	0	0.0%	13
	DOUGLAS	0	1	0	0.0%	1	1	0	0		0		28
	GREENE	93	33	45	57.7%	78	73	5	0	0	0	0.0%	20
	HENRY	11	5	4	44.4%	9	8	1	0		0		21
	HICKORY	3	1	2	66.7%	3	3	0	0	0	0		23
	JASPER	36	14	13	48.1%	27	25	2	0	0	0		22
	LACLEDE	17	3	7	70.0%	10	10	0			0		17
	LAWRENCE	10	6	6	50.0%	12	10	2	0	0	0	0.0%	21
	MCDONALD	7	1	4	80.0%	5	3	1	1	0	0	20.0%	30
	MILLER	9	6	2	25.0%	8	8	0	0	0	0		15
	MORGAN	12						1					
	NEWTON	38	13	13	50.0%	26	25	1			0		18
	OZARK	1	2	2	50.0%	4	4	0			0		
	POLK	12	5		16.7%	6	4	2			0		28
	ST CLAIR	2	0	_	100.0%	3	2	1			0		28
<u> </u>	STONE	7	4		50.0%	8	7	1			0		19
<u> </u>	TANEY	17	5		58.3%	12	11	1			0		15
	VERNON	8	5		37.5%	8	8	0			0		
	WEBSTER	16	5		58.3%	12	12	0			0		17
KO DEGIGE:	SW TOTAL	395	155	166	51.7%	321	297	23		0	0		19
KC REGION	ANDREW	4	1	2	66.7%	3	3	0			0		17
	BUCHANAN	54	19	25	56.8%	44	43	1	0		0		16
	CLAY	53	24	23	48.9%	47	45	1		0	0		18
	DE KALB	5	2	2	50.0%	4	3	1			0		25 15
	JACKSON	387	200	140	41.2%	340	326	12	2	_	0		15
	PLATTE	18	8		52.9%	17	14	3			0		19
OTL DECION	KC TOTAL	521	254	201	44.2%	455	434	18			0		16
STL REGION		25 51	16	10	38.5%	26	26	0			0		19
<u> </u>	JEFFERSON ST CHARLES	51 44	23 29	19 24	45.2% 45.3%	42 53	40 51	1 2		0	0		20 17
<u> </u>								12		_	0		17
<u> </u>	ST LOUIS COUNTY ST LOUIS CITY	386 372	195 176	149 142	43.3% 44.7%	344 318	331 312	12 5		0	0		14
	STL TOTAL	878	439	344	43.9%	783	760	20		0	0		15
STATEWIDE	SIL IOIAL		1,240			2,308		100			0		16
SIMIEWIDE		2,694	1,∠40	1,068	46.3%	∠,308	2,198	100	10	U	Ü	0.4%	סו

### TABLE 3 TEMPORARY ASSISTANCE FAMILIES AND PAYMENTS JUNE 2016

		CHILD ONLY	ONE PARENT	TWO PARENT	TOTAL	TOTAL	AVE PAYMENT	TEB	TEB
NW REGION	ATCHISON	FAMILIES 4	FAMILIES 1	FAMILIES 1	FAMILIES 6	PAYMENTS \$1,035	PER FAMILY \$172.50	FAMILIES 0	PAYMENTS \$0
INV REGION	CALDWELL	6	6	0	12	\$3,042	\$253.50	1	\$50 \$50
	CARROLL	14	14	2	30	\$6,495	\$216.50	2	\$30 \$100
	CARROLL	44	94	5	143	\$32,414	\$226.67	28	\$1.400
	CHARITON	4	4	1	9	\$1,971	\$219.00	0	+ ,
	CLINTON	11	18	2	31	\$7,260	\$234.19	4	\$200
	COOPER	17	12	0	29	\$6,126	\$211.24	3	\$150
	DAVIESS	7	10	1	18	\$4,013	\$222.94	3	\$150
	GENTRY	2	2	0	4	\$864	\$216.00	0	\$130
	GRUNDY	16	12	4	32	\$7,275	\$227.34	3	
	HARRISON	11	13	1	25	\$5,678	\$227.12	1	\$50
	HOLT	1	2	0	3	\$604	\$201.33	0	
	JOHNSON	23	33	2	58	\$11,732	\$202.28	9	
	LAFAYETTE	28	31	0	59	\$13,184	\$223.46	4	\$200
	LINN	16	12	1	29	\$6,006	\$207.10	3	\$150
	LIVINGSTON	7	15	2	24	\$4,548	\$189.50	2	\$100
	MERCER	2	5	0	7	\$1,764	\$252.00	2	\$100
	NODAWAY	4	10	0	14	\$2,792	\$199.43	0	\$0
	PETTIS	69	84	9	162	\$38,768	\$239.31	13	\$650
	PUTNAM	3	3	0	6	\$1,532	\$255.33	0	
	RAY	29	20	1	50	\$10,646	\$212.92	2	\$100
	SALINE	44	18	3	65	\$15,024	\$231.14	4	\$200
	SULLIVAN	8	11	1	20	\$4,937	\$246.85	1	
	WORTH	0	1	1	20	\$626	\$313.00	0	\$0
	NW TOTAL	370	431	37	838	\$188,336	\$224.74	85	\$4,250
NE REGION	ADAIR	16	34	2	52	\$12,368	\$237.85	2	\$100
IVE REGION	AUDRAIN	36	36	4	76	\$16,985	\$223.49	4	\$200
	BOONE	161	165	18	344	\$75,903	\$220.65	36	\$1,800
	CALLAWAY	36	60	4	100	\$21,602	\$216.02	10	\$500
	CLARK	7	7	0	14	\$3,455	\$246.79	0	·
	COLE	68	89	10	167	\$37,887	\$226.87	15	\$750
	GASCONADE	6	11	2	19	\$4,704	\$247.58	1	\$50
	HOWARD	8	7	2	17	\$3,232	\$190.12	6	
	KNOX	2	1	0	3	\$604	\$201.33	1	\$50
	LEWIS	8	6	1	15	\$3,362	\$224.13	1	\$50
	LINCOLN	55	67	4	126	\$28,710	\$227.86	13	\$650
	MACON	8	8	1	17	\$3,872	\$227.76	4	\$200
	MARION	33	45	4	82	\$18.968	\$231.32	7	\$350
	MONITEAU	15	10	1	26	\$5,495	\$211.35	1	1
	MONROE	11	9	1	21	\$4,758	\$226.57	4	
	MONTGOMERY	12	13	1	26	\$5,546	\$213.31	3	·
	OSAGE	3	9	1	13	\$3,351	\$257.77	1	
	PIKE	21	23	3	47	\$10,562	\$224.72	1	
	RALLS	10	11	1	22	\$5,127	\$233.05	0	
	RANDOLPH	49	39	5	93	\$21,209	\$228.05	8	
	SCHUYLER	4	5	0	9	\$1,851	\$205.67	0	
	SCOTLAND	2	6	0	8	\$1,634	\$204.25		
	SHELBY	4	3	0	7	\$1,664	\$237.71	1	
	WARREN	46	42	1	89	\$20,292	\$228.00	1	\$50
	NE TOTAL	621	706	66	1,393	\$313,141	\$224.80	120	-
SE REGION	BOLLINGER	10	19	1	30	\$6,943	\$231.43	3	
	BUTLER	94	92	2	188	\$38,230	\$203.35	24	\$1,200
	CAPE GIRARDEAU	81	88	8	177	\$38,299	\$216.38		
	CARTER	9	12	1	22	\$4,941	\$224.59	1	\$50
	CRAWFORD	38	38	3	79	\$17,766	\$224.89	7	\$350
	DENT	24	34	1	59	\$12,752	\$216.14	6	
	DUNKLIN	154	125	10	289	\$63,974	\$221.36		\$1,050
	HOWELL	86	78	12	176	\$39,327	\$223.45	10	
	IRON	15	10		29	\$6,159	\$212.38		·
	MADISON	25	19		46	\$9,729	\$211.50		
		_0	10	0	12	\$2,488	\$207.33	1	

### TABLE 3 TEMPORARY ASSISTANCE FAMILIES AND PAYMENTS JUNE 2016

		CHILD ONLY	ONE PARENT	TWO PARENT	TOTAL	TOTAL	AVE PAYMENT	TEB	TEB
		FAMILIES	FAMILIES	FAMILIES	FAMILIES	PAYMENTS	PER FAMILY	FAMILIES	PAYMENTS
SE REGION	MISSISSIPPI	37	41	2	80	\$17,870	\$223.38	9	\$450
	NEW MADRID	51	42	4	97	\$19,902	\$205.18	11	\$550
	OREGON	29	15	0	44	\$10,038	\$228.14	2	\$100
	PEMISCOT	77	64	2	143	\$30,525	\$213.46	18	\$900
	PERRY	13	17	0	30	\$6,075	\$202.50	6	\$300
	PHELPS	37	38	7	82	\$17,186	\$209.59	4	\$200
	PULASKI	34	45	1	80	\$16,835	\$210.44	3	\$150
	REYNOLDS	8	7	0	15	\$3,258	\$217.20	2	\$100
	RIPLEY	36	39	3	78	\$17,326	\$222.13	3	\$150
	ST FRANCOIS	122	117	12	251	\$54,377	\$216.64	16	\$800
	STE GENEVIEVE	10	15	3	28	\$6,527	\$233.11	0	\$0
	SCOTT	119	90	10	219	\$48,091	\$219.59	20	\$1,000
	SHANNON	12	16	4	32	\$7,353	\$229.78	0	\$0
	STODDARD	37	45	5	87	\$18,721	\$215.18	4	\$200
	TEXAS	40	41	3	84	\$17,846	\$212.45	5	\$250
	WASHINGTON	63	47	11	121	\$26,019	\$215.03	8	\$400
	WAYNE	22	15	0	37	\$8,355	\$225.81	0	\$0
<u> </u>	WRIGHT	31	38	5	74	\$16,118	\$217.81	6	\$300
CW DECION	SE TOTAL	1,320	1,253	116	2,689	\$583,030	\$216.82	216	\$10,800
SW REGION	BARRY	48	44	9	101	\$22,804	\$225.78	7	\$350
	BARTON	14	11	1	26	\$5,308 \$0.745	\$204.15	1	\$50
	BATES	20	11	0	31	\$6,715	\$216.61	1	\$50
	BENTON	37	17	1	55	\$11,548	\$209.96	1	\$50
	CAMDEN	28	40	4	72	\$14,884	\$206.72	4	\$200
	CEDAR	18	21	2	41	\$9,753	\$237.88	1	\$50
	CHRISTIAN	39	40	10	89	\$20,314	\$228.25	6	\$300
	DADE	8	8	0	16	\$3,317	\$207.31	0	\$0
	DALLAS	23	14	2	39	\$8,320	\$213.33	3	\$150
	DOUGLAS	11	21	2	34	\$8,010	\$235.59	0	\$0
	GREENE	204	317	34	555	\$123,902	\$223.25	58	\$2,900
	HENRY	35	32	3	70	\$15,232	\$217.60	4	\$200
	HICKORY	10	6	0	16	\$3,134	\$195.88	4	\$200
	JASPER	122	139	17	278	\$62,499 \$27,004	\$224.82	25	\$1,250
	LACLEDE	54	58	9	121	\$27,961	\$231.08	7	\$350
	LAWRENCE	33 39	33 23	2	70 64	\$15,084 \$15,084	\$215.49	10	\$500 \$200
	MCDONALD	39	32	6		\$15,691 \$15,205	\$245.17	5	· ·
	MILLER MORGAN	17	32 19	3	68 39	\$15,305 \$0,200	\$225.07 \$215.08	2	\$250 \$100
						\$8,388 \$22,949	•		
	NEWTON OZARK	45 11	45 15		95 27	\$6,318	\$241.57 \$234.00		
	POLK	29	28	2	59	\$12,994	\$234.00		
	ST CLAIR	6	7	3	16	\$4,156	\$259.75		\$150
	STONE	20	28	1	49	\$9,831	\$200.63		\$50 \$50
	TANEY	40	52	4	96	\$21,239	\$200.03	7	\$350
	VERNON	28	29	1	58	\$21,239 \$12,050	\$221.24		· ·
<del></del>	WEBSTER	43	42	9	94	\$12,030	\$207.76	5	· ·
	SW TOTAL	1,012	1,132	135	2,279	\$508,947	\$223.32		\$8,600
KC REGION	ANDREW	1,012	7	0		\$308,947	\$232.89		\$200
NO NEGION	BUCHANAN	139	148	17	304	\$71,056	\$233.74	25	\$1,250
	CLAY	88	140	21	249	\$56,284	\$226.04	33	\$1,700
	DE KALB	3	7	0	10	\$2,423	\$242.30		\$1,700
	JACKSON	911	1,320	77	2,308	\$532,345	\$230.65	266	\$13,300
	PLATTE	30	40	4	2,306 74	\$332,343 \$17,092	\$230.03		\$650
	KC TOTAL	1,182	1,662	119	2,963	\$683,392	\$230.97		\$17,200
STL REGION	FRANKLIN	85	1,002	6	2,903	\$43,416	\$230.04	8	
OIL KEGION	JEFFERSON	97	168	13	278	\$62,889	\$226.22	21	\$1,050
	ST CHARLES	110	162	15	287	\$65,501	\$228.23	29	\$1,050
	ST LOUIS COUNTY	752	1,107	47	1,906	\$413,963	\$217.19		\$1,450
	ST LOUIS COUNTY	890	1,107		2,067	\$457,535	\$217.19		\$10,150
	STL TOTAL	1,934	2,643		4,729	\$1,043,304	\$221.33	489	\$10,150
STATEWIDE	OIL TOTAL	6,439	7,827	625	14,891				\$71,300
SIKIEWIDE		0,439	1,0∠1	0∠5	14,091	\$3,320,150	\$222.96	1,425	φ <i>i</i> 1,300

## TABLE 4 TEMPORARY ASSISTANCE FAMILIES AND PERSONS RECEIVING CASH JUNE 2016

		FAMILIES RECEIVING	CHILDREN RECEIVING	PARENTS/ CARETAKERS RECEIVING	PERSONS RECEIVING	TEB FAMILIES RECEIVING	TEB CHILDREN RECEIVING	TEB PARENTS/ CARETAKERS	TEB PERSONS RECEIVING	TOTAL TA & TEB PERSONS
NW REGION	ATCHISON	6	7	3	10	0	0	0	0	10
	CALDWELL	12	27	6	33	1	3	1	4	37
	CARROLL	30	52	18	70	2	2	1	3	73
	CASS	143	248	104	352	28	48	28		428
	CHARITON	9	15	6	21	0	0	0	0	21
	CLINTON	31	56	22	78	4	8	4	12	90
	COOPER	29	52	12	64	3				73
	DAVIESS	18	29	12	41	3			_	
	GENTRY	4	6	2	8	0	_		_	_
	GRUNDY	32	51	20	71	3		3		79
	HARRISON	25	44	15	59	1	2	1		62
	HOLT	3	3	2	5	0	·			5
	JOHNSON	58	98	37	135	9		10		161
	LAFAYETTE	59	93	31	124	4	_	3		135
	LINN	29	45	14	59	3		3		66
	LIVINGSTON	24	41	19	60	2		2		64
	MERCER	7	12	5	17	2				22
<u> </u>	NODAWAY PETTIS	14 162	19 314	10 101	29 415	13		0 13		29 451
	PUTNAM	6	13	3	16	0				16
	RAY	50	87	22	109	2			_	116
	SALINE	65	117	23	140	4		4		156
	SULLIVAN	20	40	13	53	1	1	1		55
	WORTH	20	6	3	9	0	·	0		9
	NW TOTAL	838	1,475	503	1,978	85	154	84	238	2,216
NE REGION	ADAIR	52	84	38	1,370	2	5	_		128
NE REGION	AUDRAIN	76	124	44	168	4				180
	BOONE	344	596	201	797	36		37	111	908
	CALLAWAY	100	150	68	218	10	19	10		247
	CLARK	14	30	7	37	0				37
	COLE	167	301	109	410	15	20	15		445
	GASCONADE	19	36	15	51	1	1	1		53
	HOWARD	17	25	11	36	6				52
	KNOX	3	4	1	5	1		1		7
	LEWIS	15	28	8	36	1	1	1	2	38
	LINCOLN	126	212	75	287	13	24	12	36	323
	MACON	17	27	10	37	4	6	4	10	47
	MARION	82	152	53		7			17	222
	MONITEAU	26	46	12	58			1	2	60
	MONROE	21	38	11	49	4	11	4	15	64
	MONTGOMERY	26	41	15	56	3	5	4	9	65
	OSAGE	13	21	11	32	1	1	1	2	34
	PIKE	47	75	30	105	1	1	1	2	107
	RALLS	22	37	13	50	0	0	0	0	50
	RANDOLPH	93	175	49	224	8	12			
	SCHUYLER	9	12	5	17	0	0	0	0	
	SCOTLAND	8	11	6	17	0	0			
	SHELBY	7	14	3	17	1	1	1		
	WARREN	89	159	44	203	1	2	1		
	NE TOTAL	1,393	2,398	839	3,237	120	213			
SE REGION	BOLLINGER	30	54	21	75			3		82
	BUTLER	188	305	96	401	24		24		466
	CAPE GIRARDEAU	177	314	104	418	21	31	20		469
	CARTER	22	39	13		1	2			55
	CRAWFORD	79	142	44	186	7				203
	DENT	59	107	36	143	6		7		157
	DUNKLIN	289	534	145	679	21				733
<u> </u>	HOWELL	176	293	102	395	10				419
	IRON	29	41	18		2				
ļ	MADISON	46	77	23	100	3		3		
	MARIES	12	22	6	28	1	1	1	2	30

## TABLE 4 TEMPORARY ASSISTANCE FAMILIES AND PERSONS RECEIVING CASH JUNE 2016

		FAMILIES RECEIVING	CHILDREN RECEIVING	PARENTS/ CARETAKERS RECEIVING	PERSONS RECEIVING	TEB FAMILIES RECEIVING	TEB CHILDREN RECEIVING	TEB PARENTS/ CARETAKERS	TEB PERSONS RECEIVING	TOTAL TA & TEB PERSONS
SE REGION	MISSISSIPPI	80	158	45	203	9	13	11	24	227
	NEW MADRID	97	152	50	202	11	20	11	31	233
	OREGON	44	85	15	100	2	2	2	4	104
	PEMISCOT	143	247	68	315	18	28	18	46	361
	PERRY	30	52	17	69	6	10	6	16	85
	PHELPS	82	135	52	187	4	7	4	11	198
	PULASKI	80	137	47	184	3	5	3	8	192
	REYNOLDS	15	23	7	30	2	3	2	5	35
	RIPLEY	78	136	45	181	3	5	3	8	189
	ST FRANCOIS	251	427	141	568	16	26	17	43	611
	STE GENEVIEVE	28	51	21	72	0	0	0	0	72
	SCOTT	219	381	110	491	20	32	19	51	542
	SHANNON	32	58	24	82	0	0	0	0	82
	STODDARD	87	144	55	199	4	6	5	11	210
	TEXAS	84	134	47	181	5	10	5	15	196
	WASHINGTON	121	193	68	261	8	12	7	19	280
	WAYNE	37	68	15	83	0	0	0	0	83
	WRIGHT	74	125	47	172	6	10	6	16	188
	SE TOTAL	2,689	4,634	1,482	6,116	216	342	218	560	6,676
SW REGION	BARRY	101	177	62	239	7	16	7	23	262
	BARTON	26	43	13	56	1	2	1	3	59
	BATES	31	55	11	66	1	2	1	3	69
	BENTON	55	89	19	108	1	2	1	3	111
	CAMDEN	72	115	48	163	4	7	4	11	174
	CEDAR	41	69	25	94	1	2	1	3	97
	CHRISTIAN	89	152	60	212	6	11	6	17	229
	DADE	16	27	8	35	0	0	0	0	35
	DALLAS	39	64	18	82	3	6	3	9	91
	DOUGLAS	34	61	25	86	0	0	0	0	86
	GREENE	555	876	385	1,261	58	92	56	148	1,409
	HENRY	70	119	38	157	4	6	4	10	167
	HICKORY	16	21	6	27	4	10	4	14	41
	JASPER	278	517	173	690	25	44	25	69	759
	LACLEDE	121	216	76	292	7	13	6		311
	LAWRENCE	70	122	41	163	10	15	9	24	187
	MCDONALD	64	136	27	163	4	9	5	14	177
	MILLER	68	112	43	155	5	10	5		170
	MORGAN	39	64	25						
	NEWTON	95	185	55	240	3	7	3	10	250
	OZARK	27	48	17	65	0		0		
	POLK	59	99	32	131	3		3		138
	ST CLAIR	16	35	13	48	1	2	1		
	STONE	49	71	30	101	1	4	1		
	TANEY	96	170	60	230	7	11	7		
	VERNON	58	90	31	121	9	15	8		144
	WEBSTER	94	170	60	230	5	7	5		242
	SW TOTAL	2,279	3,903	1,401	5,304	172	300	168		5,772
	ANDREW	18	34	7	41	4	7	4	11	52
	BUCHANAN	304	562	182	744	25	47	25	72	816
	CLAY	249	416	182	598	33	54	32	86	684
	DE KALB	10	17	7	24	2	2	2		28
	JACKSON	2,308	4,244	1,475	5,719	266	469	261	730	6,449
	PLATTE	74	138	48	186	13	27	13		226
	KC TOTAL	2,963	5,411	1,901	7,312	343	606	337	943	8,255
STL REGION	FRANKLIN	191	330	112	442	8	12	7	19	461
	JEFFERSON	278	482	194	676	21	33	21	54	730
	ST CHARLES	287	480	192	672	29	54	29	83	755
	ST LOUIS COUNTY	1,906	3,155	1,199	4,354	228	375	225	600	4,954
	ST LOUIS CITY	2,067	3,526	1,247	4,773	203	322	206		5,301
	STL TOTAL	4,729	7,973	2,944	10,917	489	796	488	1,284	12,201
STATEWIDE		14,891	25,794	9,070	34,864	1,425	2,411	1,415	3,826	38,690

### TABLE 5 WORK ACTIVITIES OF PERSONS RECEIVING TEMPORARY ASSISTANCE AS OF JUNE 30, 2016

				· · ·					
		TOTAL PERSONS ENROLLED	EDUCATION RELATED TO EMPLOYMENT	VOC EDUC AND TRAINING	CWEP/ AWEP	ON-THE-JOB TRAINING	JOB SEARCH/ READINESS	JOB ENTRY	OTHER
NW REGION	ATCHISON	1	0	1	0	0	0	1	0
	CALDWELL	0	0	0	0	0	0	0	0
	CARROLL	5	0	0	0	0	2	3	0
	CASS	16	0	4	0	0	9	8	1
	CHARITON	0	0	0	0	0	0	0	0
	CLINTON	2	0	0	0	0	0	2	0
	COOPER	2	0	0	0	0	1	1	1
	DAVIESS	2	0	0	0	0	0	2	0
	GENTRY	1	0	1	0	0	0	0	0
	GRUNDY	4	0	0	0	0	2	2	0
	HARRISON	0	0	0	0	0	0	0	0
	HOLT	0	0	0	0	0	0	0	0
	JOHNSON	15	0	2	0	0	6	7	3
	LAFAYETTE	3	0	0	0	0	0	1	2
	LINN	2	0	0	0	0	0	1	1
	LIVINGSTON	3	0	0	0	0	0	1	2
	MERCER	0	0	0	0	0	0	0	0
	NODAWAY	1	0	0	0	0	0	1	0
	PETTIS	21	0	2	4	0	9	9	5
	PUTNAM	1	0	0	0	0	0	0	1
	RAY	2	0	0	0	0	0	1	1
	SALINE	7	0	0	2	0	1	2	2
	SULLIVAN	5	0	0	0	0	1	2	3
	WORTH	1	0	0	0	0	0	1	0
	NW TOTAL	94	0	10	6	0	31	45	22
NE REGION	ADAIR	2	0	0	0	0	0	1	1
	AUDRAIN	9	0	1	1	0	0	3	4
	BOONE	44	0	2	0	0	3	21	21
	CALLAWAY	10	0	1	0	0	1	7	1
	CLARK	2	0	0	0	0	2	0	0
	COLE	20	0	0	0	0	4	9	9
	GASCONADE	0	0	0	0	0	0	0	0
	HOWARD	1	0	0	0	0	0	1	0
	KNOX	0	0	0	0	0	0	0	0
	LEWIS	1	0	0	0	0	0	1	0
	LINCOLN	9	0	1	0	0	5	3	4
	MACON	3	0	0	1	0	2	0	0
	MARION	12	0	1	1	0	5	4	3
	MONITEAU	1	0	0	0	0	1	1	0
	MONROE	1	0	0	0	0	0	1	0
	MONTGOMERY	1	0	0	0	0	1	0	0
	OSAGE	4	0	0	0	0	1	1	2
	PIKE	3	0	0	0	0	1	1	1
	RALLS	0	0	0	0	0	0	0	0
	RANDOLPH	15	0	1	6	0	7	4	2
	SCHUYLER	2	0	1	1	0		0	0
	SCOTLAND	0	0	0	0	0	0	0	0
	SHELBY	1	0	0	0	0	1	0	0
	WARREN	7	0	1	1	0	4	2	0
	NE TOTAL	148	0	9	11	0	38	60	48
SE REGION	BOLLINGER	1	0	1	0	0		0	0
	BUTLER	16	0	1	3	0	6	7	2
	CAPE GIRARDEAU	18	1	1	0	0	6	5	6
	CARTER	2	0	0	0	0	0	2	0
	CRAWFORD	3	0	1	0	0	2	1	0
	DENT	6	0	1	2	0	3	2	1
	DUNKLIN	18	0	4	2	0	4	7	3
	HOWELL	14	0	2	3	0	3	4	4
	IRON	1	0	1	0	0		0	0
	MADISON	1	0	0	0	0		0	0
	MARIES	2	0	0	0	0	1	1	0

NOTE: PARTICIPANTS MAY BE ENROLLED IN MORE THAN ONE ACTIVITY.

### TABLE 5 WORK ACTIVITIES OF PERSONS RECEIVING TEMPORARY ASSISTANCE AS OF JUNE 30, 2016

		TOTAL PERSONS ENROLLED	EDUCATION RELATED TO EMPLOYMENT	VOC EDUC AND TRAINING	CWEP/ AWEP	ON-THE-JOB TRAINING	JOB SEARCH/ READINESS	JOB ENTRY	OTHER
SE REGION	MISSISSIPPI	5	0	0	2	0	1	2	0
	NEW MADRID	7	0	1	0	0	1	6	2
	OREGON	2	0	1	0	0	0	1	0
	PEMISCOT	10	0	0	0	0	5	4	1
	PERRY	3	0	1	0	0	0	1	1
	PHELPS	9	0	2	1	0	7	3	1
	PULASKI	8	0	0	3	0	6	3	1
	REYNOLDS	1	1	0	0	0	0	0	C
	RIPLEY	6	0	0	1	0	2	3	0
	ST FRANCOIS	18	0	0	3	0	4	8	6
	STE GENEVIEVE	6	0	0	0	0	0	3	4
	SCOTT	13	0	1	1	0	6	6	1
	SHANNON	3	0	1	0	0	0	1	1
	STODDARD	10	0	1	0	0	1	5	4
	TEXAS	6	0	0	2	0	0	4	3
	WASHINGTON	15	1	1	0	0	8	8	7
	WAYNE	4	0	0	0	0	0	2	2
	WRIGHT	9	0	1	2	0	1	3	5
	SE TOTAL	217	3	22	25	0		92	55
SW REGION	BARRY	8	0	0	0	0		3	2
OTT REGION	BARTON	0	0	0	0	0		0	0
	BATES	2	0	0	0	0		1	0
	BENTON	2	0	0	0	0	0	2	0
	CAMDEN	7	0	0	1	0		2	0
	CEDAR	3	0	0	0	0	_	0	1
	CHRISTIAN	9	0	0	0	0		4	2
	DADE	0	0	0	0	0		0	0
	DALLAS	3	0	0	0	0	0	2	1
	DOUGLAS	3	0	1	1	0		1	0
		63	0	9	5	_	_	·	19
	GREENE HENRY	10	0	1	0	0		21 6	0
		3	0	0	0	0		2	0
	HICKORY					_			
	JASPER	28	0	1	1	0	13	19	2
	LACLEDE	16	0	0	4	0		5	5
	LAWRENCE	12	1	0	1	0	8	2	4
	MCDONALD	1	0	1	0	0		0	0
	MILLER	6	0	0	0	0		0	2
	MORGAN	2	0	0	0	0	0	2	0
	NEWTON	6	0	0				5	
	OZARK	2	0	0	0	0		2	2
	POLK	1	0	0	0	0		0	0
	ST CLAIR	1	0	0		0		1	0
	STONE	4	0	0	0	0		2	2
	TANEY	6	0	1	0	0		4	1
	VERNON	4	0	0	0	0		1	1
	WEBSTER	10	0	1	3	0		8	0
	SW TOTAL	212	1	15	16	1		95	45
	ANDREW	1	0	0	0	0		0	0
	BUCHANAN	10	0	0	0	0		6	2
	CLAY	32	0	7	2	0		13	2
	DE KALB	0	0	0	0	0		0	0
	JACKSON	267	10	39	39	0		108	46
	PLATTE	5	0	1	1	0	3	2	0
	KC TOTAL	315	10	47	42	0	85	129	50
STL REGION	FRANKLIN	27	0	2	1	0	22	11	4
	JEFFERSON	33	0	3	3	0		13	4
	ST CHARLES	31	0	0	2	0	22	8	2
	ST LOUIS COUNTY	146	2	18	34	0		38	50
	ST LOUIS CITY	173	1.	301	14	U	33	67	41
	ST LOUIS CITY STL TOTAL	173 410	1 3	30 53	14 54	0		67 137	41 101


NOTE: PARTICIPANTS MAY BE ENROLLED IN MORE THAN ONE ACTIVITY.

### TABLE 6 TEMPORARY ASSISTANCE REVIEWS JUNE 2016


			04050	0/ 0//EDDUE	
		CASES AS OF	REVIEWS COMPLETED	CASES OVERDUE	% OVERDUE FOR
NW REGION	ATCHISON	END OF MONTH 5	DURING MONTH 1	FOR REVIEW 0	REVIEW 0.00%
NW KLOION	CALDWELL	13	3	0	0.00%
	CARROLL	28	3	0	0.00%
	CASS	122	13	3	2.46%
	CHARITON	9	1	0	0.00%
	CLINTON	30	1	4	13.30%
	COOPER	30	5	0	0.00%
	DAVIESS	19	1	1	5.26%
	GENTRY	4	0	0	0.00%
	GRUNDY	30	2	1	3.33%
	HARRISON	20	2	0	0.00%
	HOLT	3	0	0	0.00%
	JOHNSON	54	2	3	5.56%
	LAFAYETTE	49	3	2	4.08%
	LINN	25	2	1	4.00%
	LIVINGSTON	19	3	0	0.00%
	MERCER	5	0	0	0.00%
	NODAWAY	12	0	1	8.33%
	PETTIS	143	13	7	4.90%
	PUTNAM	7	1	1	14.30%
	RAY	43	6	1	2.33%
	SALINE	58	6	2	3.45%
	SULLIVAN WORTH	16	0	0	0.00% 0.00%
	NW TOTAL	746	68	27	3.62%
NE REGION	ADAIR	48	3	0	0.00%
NE REGION	AUDRAIN	69	3	4	5.80%
	BOONE	309	24	11	3.56%
	CALLAWAY	92	11	7	7.61%
	CLARK	12	0	1	8.33%
	COLE	138	8	6	4.35%
	GASCONADE	19	1	1	5.26%
	HOWARD	14	0	0	0.00%
	KNOX	2	0	0	0.00%
	LEWIS	14	0	0	0.00%
	LINCOLN	118	19	3	2.54%
	MACON	16	1	0	0.00%
	MARION	79	10	4	5.06%
	MONITEAU	23	3	3	13.00%
	MONROE	16	1	1	6.25%
	MONTGOMERY	24	2	1	4.17%
	OSAGE	11	3	0	0.00%
	PIKE RALLS	43 16	5 1	0	0.00%
	RANDOLPH	87	10	<u>3</u>	18.80% 1.15%
	SCHUYLER	8	10	0	0.00%
	SCOTLAND	8	2	0	0.00%
	SHELBY	4	1	0	0.00%
	WARREN	81	13	5	6.17%
	NE TOTAL	1,251	122	51	4.08%
SE REGION	BOLLINGER	33	1	1	3.03%
-	BUTLER	166	16	16	9.64%
	CAPE GIRARDEAU	163	12	15	9.20%
	CARTER	21	1	0	0.00%
	CRAWFORD	76	5	4	5.26%
	DENT	52	3	2	3.85%
	DUNKLIN	261	24	8	3.07%
	HOWELL	154	18	2	1.30%
	IRON	26	3	1	3.85%
	MADISON	44	3	4	9.09%
	MARIES	10	0	0	0.00%

### TABLE 6 TEMPORARY ASSISTANCE REVIEWS JUNE 2016

		CASES AS OF END OF MONTH	REVIEWS COMPLETED DURING MONTH	CASES OVERDUE FOR REVIEW	% OVERDUE FOR REVIEW
SE REGION	MISSISSIPPI	73	8	2	
	NEW MADRID	85	6	6	7.06%
	OREGON	44	4	3	6.82%
	PEMISCOT	133	12	2	1.50%
	PERRY	19	1	1	5.26%
	PHELPS	66	9	2	3.03%
	PULASKI	70	4	4	5.71%
	REYNOLDS	12	0	0	0.00%
	RIPLEY	72	7	5	6.94%
	ST FRANCOIS	233	25	16	
	STE GENEVIEVE	27	2	0	0.00%
	SCOTT	208	28	12	5.77%
	SHANNON	31	1	0	
	STODDARD	82	5	3	3.66%
	TEXAS	79	9	2	2.53%
	WASHINGTON	116	5	8	6.90%
	WAYNE	32	4	3	9.38%
	WRIGHT	66	5	2	3.03%
OW DECICAL	SE TOTAL	2,454	221	124	5.05%
SW REGION	BARRY	90	9	7	7.78%
	BARTON	24	2	2	8.33%
	BATES	28	2	0	0.00%
	BENTON	53	5	4	7.55%
	CAMDEN CEDAR	63 42	13	0	0.00% 0.00%
		_	7	7	
	CHRISTIAN DADE	82 16	0	0	8.54% 0.00%
	DALLAS	40	9	3	
	DOUGLAS	27	2	0	7.50% 0.00%
	GREENE	496	35	30	6.05%
	HENRY	68		6	8.82%
	HICKORY	15	2	2	13.30%
	JASPER	248	17	12	4.84%
	LACLEDE	106	9	3	
	LAURENCE	66	6	3	
	MCDONALD	59	4	4	6.78%
	MILLER	62	9	0	
	MORGAN	33	3	1	
	NEWTON	90	6	9	
	OZARK	21	3	1	4.76%
	POLK	52	6	3	
	ST CLAIR	14	1	0	
	STONE	47	1	3	
	TANEY	85	11	1	1.18%
	VERNON	54	2	5	
	WEBSTER	82	5	7	8.54%
	SW TOTAL	2,063	178	113	
KC REGION	ANDREW	17	1	2	
	BUCHANAN	259	23	16	
	CLAY	219	10	0	
	DE KALB	9	1	0	
	JACKSON	2,077	168	29	
	PLATTE	62	7	0	
	KC TOTAL	2,643	210	47	1.78%
STL REGION	FRANKLIN	171	8	12	
	JEFFERSON	242	18	16	
	ST CHARLES	259	20	11	
	ST LOUIS COUNTY	1,700	143	41	
	ST LOUIS CITY	1,897	164	72	3.80%
	STL TOTAL	4,269	353	152	
STATEWIDE		13,426	1,152	514	







## TABLE 7 MO HEALTHNET ELIGIBILITY JUNE 2016

	NUMBER	NUMBER	NUMBER	NUMBER	CHANGE	CHANGE	CHANGE
				OR AMOUNT		FROM	FROM
	JUN-2016	MAY-2016	APR-2016	JUN-2015	LAST MONTH	2 MONTHS AGO	LAST YEAR
*** FAMILY MO HEALTHNET NON FEM							
*** FAMILY MO HEALTHNET NON-FFM APPLICATIONS RECEIVED	7.040	7.057	7.040	0.050	2.20/	7.00/	22.00/
	7,219		7,812	· ·	2.3%	-7.6%	-22.0%
APPLICATIONS APPROVED	2,812	2,720	· -	5,205	3.4%	-24.0%	-46.0%
APPLICATIONS REJECTED	1,783	1,782	· -	•	0.1%	-17.8%	-19.4%
APPLICATIONS WITHDRAWN	2,449	2,633	· ·	· ·			18.5%
APPLICATIONS PENDING	7,465	7,077	6,889	4,210	5.5%	8.4%	77.3%
*** FAMILY MO HEALTHNET FFM							
APPLICATIONS RECEIVED	1,760	3,088	1,241	1,459	-43.0%	41.8%	20.6%
APPLICATIONS APPROVED	262	317	303	458	-17.4%	-13.5%	-42.8%
APPLICATIONS REJECTED	1,017	1,191	1,096	3,418	-14.6%	-7.2%	-70.2%
APPLICATIONS WITHDRAWN	706	1,479		874	-52.3%	-31.5%	-19.2%
APPLICATIONS PENDING	2,707	2,887	2,709	621	-6.2%	-0.1%	335.9%
MO HEALTHNET FOR KIDS							
NON-CHIP POVERTY CHILDREN	317,937	217 404	216 100	201 259	0.1%	0.6%	9.1%
	•	317,494	· -				
CHIP NON-PREMIUM CHILDREN	657	635		12,477	3.5%	-1.5%	-94.7%
CHIP PREMIUM CHILDREN	24,970	25,326	25,340	24,657	-1.4%	-1.5%	1.3%
MO HEALTHNET FOR FAMILIES							
PARENTS/CARETAKERS	95,363	94,662	93,378	79,831	0.7%	2.1%	19.5%
CHILDREN	182,545	181,355	179,776	172,763	0.7%	1.5%	5.7%
TRANSITIONAL MO HEALTHNET							
PARENTS/CARETAKERS	7	21	100	2,614	-66.7%	-93.0%	-99.7%
CHILDREN	3	7	92	5,731	-57.1%	-96.7%	-99.9%
TOTAL MHK/MHF/TMH							
FAMILIES	277,502	276,609	275,179	268,002	0.3%	0.8%	3.5%
PARENTS/CARETAKERS	95,370	94,683	· -	•			15.7%
	526,112	· ·	· ·	· ·			
CHILDREN	526,112	524,817	521,983	506,986	0.2%	0.8%	3.8%
NEWBORNS							
CHILDREN	71,901	70,904	70,420	57,448	1.4%	2.1%	25.2%
MPW							
MO HEALTHNET FOR PREG WOMEN	25,143	24,974	26,652	27,292	0.7%	-5.7%	-7.9%
EXTENDED WOMEN'S HEALTH	32,862			· ·	0.6%		6.5%
UNINSURED WOMEN'S HEALTH							
PERSONS	43,972	43,309	43,101	43,607	1.5%	2.0%	0.8%
LICONS	43,972	43,309	43,101	43,007	1.5%	2.0%	0.6%
SHOW ME HEALTHY BABIES							
PERSONS	869	702	565	0	23.8%	53.8%	0.0%

NOTE: FAMILY MO HEALTHNET APPLICATIONS INCLUDE MHK, MHF, TMH, MPW and UWHS. EFFECTIVE JANUARY 1, 2014, CLOSING INFORMATION IS OMITTED FROM TABLE 7.

## TABLE 7 MO HEALTHNET ELIGIBILITY JUNE 2016

				NUMBER OR AMOUNT		CHANGE FROM	CHANGE FROM
	JUN-2016	MAY-2016	APR-2016	JUN-2015	LAST MONTH	2 MONTHS AGO	LASI YEAR
*** BCCT							
PERSONS	1,637	1,632	1,612	1,549	0.3%	1.6%	5.7%
PRESUMPTIVE ELIGIBILITY PERSONS	42	41	60	•	2.4%	-30.0%	-34.4%
*** PE FOR KIDS							
PERSONS	258	284	134	333	-9.2%	92.5%	-22.5%
*** MHCC							4= 00/
APPLICATIONS RECEIVED	108	93			16.1%	14.9%	-15.0%
APPLICATIONS APPROVED	102	90			13.3%	8.5%	-7.3%
DEPT. OF MENTAL HEALTH	0	0		_	0.0%	0.0%	0.0%
JUVENILE COURT	41	43		52	-4.7%	20.6%	-21.2%
DIV. OF YOUTH SERVICES	61	47	60		29.8%	1.7%	5.2%
VOLUNTARY PLACEMENTS	0	0	0		0.0%	0.0%	0.0%
APPLICATIONS REJECTED	6	1	8	16	500.0%	-25.0%	-62.5%
APPLICATIONS PENDING	21	22	19	22	-4.5%	10.5%	-4.5%
TOTAL PERSONS	1,285	1,272	1,288	1,427	1.0%	-0.2%	-10.0%
DEPT. OF MENTAL HEALTH	0	0	0	0	0.0%	0.0%	0.0%
JUVENILE COURT	259	276	273	347	-6.2%	-5.1%	-25.4%
DIV. OF YOUTH SERVICES	1,026	996	1,015	1,080	3.0%	1.1%	-5.0%
VOLUNTARY PLACEMENTS	0	0	0	0	0.0%	0.0%	0.0%
*** REFUGEE							
APPLICATIONS RECEIVED	51	47	28	43	8.5%	82.1%	18.6%
APPLICATIONS APPROVED	44	44	30		0.0%	46.7%	7.3%
APPLICATIONS REJECTED	2	3			-33.3%	0.0%	100.0%
APPLICATIONS PENDING	13	10			30.0%	30.0%	225.0%
CASES	077	200	20.4	200	4.40/	E 00/	F 70/
CASES PERSONS	277 302	280 307	294 321	262 280	-1.1% -1.6%	-5.8% -5.9%	5.7% 7.9%
TOTAL PAYMENTS	\$29,236	\$30,890			-5.4%	-5.5%	37.6%
TOTAL PATMENTS	\$29,230	\$30,690	\$30,928	\$21,244	-5.4%	-5.5%	37.0%
*** SSI ONLY	194	211	214	239	-8.1%	-9.3%	-18.8%
*** SSI-SP							
PERSONS	52	52	52	55	0.0%	0.0%	-5.5%
TOTAL PAYMENTS	\$3,465				0.0%		-5.5% -6.9%
*** SP ONLY							
PERSONS	13						
TOTAL PAYMENTS	\$1,345	\$1,345	\$1,345	\$1,364	0.0%	0.0%	-1.4%

## TABLE 7 MO HEALTHNET ELIGIBILITY JUNE 2016

	NUMBER OR AMOUNT JUN-2016	NUMBER OR AMOUNT MAY-2016	NUMBER OR AMOUNT APR-2016	NUMBER OR AMOUNT JUN-2015	CHANGE FROM	CHANGE FROM 2 MONTHS AGO	CHANGE FROM
	JUN-2010	WA1-2010	AFR-2010	3014-2013	LAST WONTH	2 WONTHS AGO	LASI ILAN
*** MHABD							
APPLICATIONS RECEIVED	12,706	11,369	11,541	14,026	11.8%	10.1%	-9.4%
APPLICATIONS APPROVED	5,668	5,277	5,747	5,351	7.4%	-1.4%	5.9%
APPLICATIONS REJECTED	6,913	6,542	7,736	5,933	5.7%	-10.6%	16.5%
APPLICATIONS PENDING	14,202	13,887	13,984	16,264	2.3%	1.6%	-12.7%
BLIND PENSION							
PERSONS	2,861	2,823	2,826	2,786	1.3%	1.2%	2.7%
PAYMENTS	\$2,051,326	\$2,026,196	\$2,028,498	\$1,992,867	1.2%	1.1%	2.9%
SUPPLEMENTAL AID TO THE BLIND							
PERSONS	1,074	1,057	1,059	975	1.6%	1.4%	10.2%
PAYMENTS	\$639,112	\$629,057	\$628,540	\$571,899	1.6%	1.7%	11.8%
SPENDDOWN							
PERSONS	18,933	19,129	18,928	20,387	-1.0%	0.0%	-7.1%
NON-SPENDDOWN							
PERSONS	158,078	158,220	159,350	162,379	-0.1%	-0.8%	-2.6%
TICKET TO WORK							
NON-PREMIUM PERSONS	243	239	240	269	1.7%	1.3%	-9.7%
PREMIUM PERSONS	1,199	1,196	1,207	1,151	0.3%	-0.7%	4.2%
NURSING CARE							
TOTAL PERSONS	6,891	6,884	6,911	6,965	0.1%	-0.3%	-1.1%
RCF-II	4,790	4,779	4,793	4,829	0.2%	-0.1%	-0.8%
RCF-I	1,925	1,922	1,933	1,912	0.2%	-0.4%	0.7%
SNF-ICF	176	183	185	224	-3.8%	-4.9%	-21.4%
TOTAL PAYMENTS	\$2,031,613	\$2,028,895	\$2,027,532	\$2,042,245	0.1%	0.2%	-0.5%
RCF-II	\$1,584,589	\$1,580,897	\$1,578,854	\$1,586,279	0.2%	0.4%	-0.1%
RCF-I	\$67,550	\$70,238	\$71,023	\$83,415	-3.8%	-4.9%	-19.0%
SNF-ICF	\$379,474	\$377,760	\$377,655	\$372,551	0.5%	0.5%	1.9%
QMB							
PERSONS	14,786	14,703	14,717	14,630	0.6%	0.5%	1.1%
SLMB							
PERSONS	24,658	24,459	24,548	24,707	0.8%	0.4%	-0.2%
VENDOR							
PERSONS	36,222	36,190	36,306	35,276	0.1%	-0.2%	2.7%

#### TABLE 8 MO HEALTHNET ELIGIBILITY BY REGION FOR JUNE 2016

	I			I			
*** FAMILY NO LIEAL TUNET NON EEM	NW REGION	NE REGION	SE REGION	SW REGION	KC REGION	STL REGION	UNKNOWN
*** FAMILY MO HEALTHNET NON-FFM	100	705	1.015	4.005	4.504	4.700	0.4
APPLICATIONS RECEIVED	480		1,015		1,581	1,729	84
APPLICATIONS APPROVED	190	273	375		645	693	2
APPLICATIONS REJECTED	123	188	210		400	419	29
APPLICATIONS WITHDRAWN	151	233	336	553	547	615	14
APPLICATIONS PENDING	564	721	1,195	1,709	1,524	1,675	77
*** FAMILY MO HEALTHNET FFM							
APPLICATIONS RECEIVED	59	83	100	188	222	233	875
APPLICATIONS APPROVED	22	22	22	52	56		9
	40		45	_		_	539
APPLICATIONS REJECTED					118		
APPLICATIONS WITHDRAWN	48	61	67	128	146		113
APPLICATIONS PENDING	114	143	163	336	335	409	1,207
MO HEALTHNET FOR KIDS							
NON-CHIP POVERTY CHILDREN	22,682	31,097	48,765	70,140	58,338	86,764	151
CHIP NO COST CHILDREN	41	92	73		149	150	0
CHIP PREMIUM CHILDREN	2,201	3,128	3,774		4,168	5,891	10
MO HEALTHNET FOR FAMILIES	ļ						
PARENTS/CARETAKERS	6,304	8,710	16,047	18,483	18,429	27,276	114
CHILDREN	11,647	15,995	29,294	32,868	38,402	54,156	183
TRANSITIONAL MO HEALTHNET							
PARENTS/CARETAKERS	0	0	0	0	3	4	0
CHILDREN	0	0	0			1	0
TOTAL MHK/MHF/TMH							
FAMILIES	19,252	26,708	43,776	56,992	52,097	78,476	201
PARENTS/CARETAKERS	6,304	8,710	16,047	18,483	18,432	27,280	114
CHILDREN	36,571	50,312	81,906	108,958	101,059	146,962	344
NEWBORNS							
CHILDREN	4,919	7,054	10,800	14,933	13,862	20,320	13
MPW							
MO HEALTHNET FOR PREG WOMEN	1,729	2,533	3,944	5,548	4,514	6,873	2
EXTENDED WOMEN'S HEALTH	2,287	3,292	5,006	7,241	5,932	9,097	7
UWHS							
PERSONS	2,629	4,354	6,292	8,251	7,115	15,302	29
FERSONS	2,029	4,354	0,292	0,201	7,115	15,302	29
SHOW ME HEALTHY BABIES							
PERSONS	34	91	43	163	290	248	0
*** BCCT							
PERSONS	85	111	246	402	176	617	0
PRESUMPTIVE ELIGIBILITY PERSONS	1	5	8		7	14	0
*** PE FOR KIDS	11	28	3	72	90	54	0
*** MHCC							
	<del>  _</del>	1-	_				_
APPLICATIONS RECEIVED	5		9				0
APPLICATIONS APPROVED	3		9			38	0
APPLICATIONS REJECTED	0		0			1	0
APPLICATIONS PENDING	1	2	0		4	13	0
PERSONS	89	149	236	207	252	352	0
*** REFUGEE							
APPLICATIONS RECEIVED	0	4	0	0	42	5	0
APPLICATIONS APPROVED	0		0				0
	·	· '		Ŭ	- 50	Ü	L

DSS MONTHLY MANAGEMENT REPORT / PAGE 24

#### TABLE 8 MO HEALTHNET ELIGIBILITY BY REGION FOR JUNE 2016

	NW PEGION	NE REGION	SE DECION	SW REGION	KC BECION	STI PEGIONI	UNKNOWN
*** REFUGEE (CONTINUED)	INW REGION	INE REGION	SE REGION	SW REGION	NC REGION	STE REGION	UNKNOWN
APPLICATIONS REJECTED	0	0	0	0	2	0	0
APPLICATIONS PENDING	0		0			6	0
CASES	2	18	0			45	0
PERSONS	2	19	0	+	206	54	0
TOTAL PAYMENTS	\$272	\$1,632	\$0		\$21,788	\$2,802	\$0
TOTALTATMENTO	ΨΖΙΖ	ψ1,032	ΨΟ	ΨΖ,1 ΨΖ	Ψ21,700	Ψ2,002	ΨΟ
*** SSI ONLY							
PERSONS	17	13	37	28	13	86	0
			0.			33	
*** SSI-SP							
PERSONS	3	15	8	10	3	13	0
TOTAL PAYMENTS	\$85	\$783	\$681	\$1,326	\$132	\$458	\$0
	<b>400</b>	ψ. σσ	φσσ.	ψ.,o <u>=</u> σ	Ų.0 <u>2</u>	<b>\$</b> .55	<del>+</del>
*** SP ONLY							
PERSONS	1	3	3	3	2	1	0
TOTAL PAYMENTS	\$707	\$179	\$142	\$152	\$102	\$63	\$0
	,	·	·	·		·	
*** MHABD	1						
APPLICATIONS RECEIVED	857	1,123	2,129	2,504	2,103	3,990	0
APPLICATIONS APPROVED	355	494	864	1,102	855	1,998	0
APPLICATIONS REJECTED	496	635	1,140	1,544	1,248	1,850	0
APPLICATIONS PENDING	1,032	1,418	2,595	2,982	2,572	3,603	0
	.,002	.,	2,000	2,002	2,0.2	0,000	-
BLIND PENSION							
PERSONS	183	273	415	459	674	857	0
PAYMENTS	\$130,676		\$296,534	\$328,844	\$483,932	\$616,044	\$0
1 7 THINE IT I G	ψ100,010	ψ100,200	Ψ200,001	ψ020,011	ψ100,002	φοτο,σττ	ΨΟ
SUPPLEMENTAL AID TO THE BLIND							
PERSONS	69	75	180	190	255	305	0
PAYMENTS	\$41,915	\$43,754	\$107,029	\$109,044	\$155,226	\$182,144	\$0
	, , , , , ,	, , , ,	, , , , ,	,,-	, , , ,	, , , , , , , , , , , , , , , , , , ,	* -
SPENDDOWN							
PERSONS	1,450	1,900	4,007	3,558	2,921	5,097	0
	,	,	,	,	,	,	
NON-SPENDDOWN							
PERSONS	9,726	14,751	32,719	32,304	24,351	44,227	0
			•		,		
TICKET-TO-WORK							
NON-PREMIUM PERSONS	37	39	44	34	33	56	0
PREMIUM PERSONS	107	209	137	209	193	344	0
NURSING CARE							
TOTAL PERSONS	365	944	1,772	1,288	991	1,531	0
RCF-II	193	686	1,276	937	645	1,053	0
RCF-I	146	242	471	341	282	443	0
SNF-ICF	26	16	25	10	64	35	0
TOTAL PAYMENTS	\$102,555	\$277,499	\$530,911	\$386,085	\$286,973	\$447,590	\$0
RCF-II	\$63,611	\$224,231	\$425,451	\$313,042	\$208,077	\$350,177	\$0
RCF-I	\$9,793	\$5,613	\$10,364	\$3,805	\$25,515	\$12,460	\$0
SNF-ICF	\$29,151	\$47,655	\$95,096	\$69,238	\$53,381	\$84,953	\$0
QMB							
PERSONS	1,105	1,483	2,677	3,592	2,313	3,616	0
SLMB							
PERSONS	1,806	2,357	4,777	6,081	3,845	5,792	0
VENDOR							
PERSONS	3,424	3,474	7,347	6,240	5,201	10,536	0
	· · · · · · · · · · · · · · · · · · ·		•	• • • • • • • • • • • • • • • • • • • •	· · · · · · · · · · · · · · · · · · ·		

APPLICATIONS PENDING  4 8 133 116 2  ***FAMILY MO HEALTHRET FFM  APPLICATIONS RECEIVED  APPLICATIONS RECEIVED  APPLICATIONS REPROVED  APPLICATIONS APPROVED  APPLICATIONS WITHDRAWN  0 0 1 4 10 3  APPLICATIONS WITHDRAWN  0 0 0 4 10 3  APPLICATIONS WITHDRAWN  0 0 0 4 10 3  APPLICATIONS WITHDRAWN  0 0 0 4 10 3  APPLICATIONS WITHDRAWN  0 0 1 0 0 15 0 0  APPLICATIONS WITHDRAWN  0 0 1 0 0 15 0 0  APPLICATIONS WITHDRAWN  0 0 1 0 0 15 0 0  APPLICATIONS WITHDRAWN  0 0 1 0 0 15 0 0  APPLICATIONS WITHDRAWN  2 1 1 4 23 0 0  MO HEALTHNET FOR KIDS  ***OHIP PROPERTY CHILDREN  0 0 1 0 0 15 0 0  ***OHIP PROPERTY CHILDREN  2 2 1 3 7 458 4.428 371  CHIP PROPERTY CHILDREN  0 0 1 0 0 15 0 0  ***TANNISTIONAL MOHEALTHNET  PARENTSICARETAKERS  7 2 137 129 1.306 99  **TRANSITIONAL MO HEALTHNET  PARENTSICARETAKERS  0 0 0 0 0 0 0  TOTAL MINKMHFFTMI  TOTAL MINKMHFFTMI  FAMILIES  2 20 423 391 3.999 3.37  PARENTSICARETAKERS  7 2 137 120 1.306  ***TANNISTIONAL MO HEALTHNET  PARENTSICARETAKERS  7 2 137 120 1.306  ***TOTAL MINKMHFFTMI  TOTAL MINKMHFFTMI  ***TANNISTIONAL MOHEALTHNET  ***PARENTSICARETAKERS  7 2 137 120 1.306  ***TOTAL MINKMHFFTMI  ***TANNISTIONAL MOHEALTHNET  ***TANNISTIONAL MOHEALTHNET  ***TANNISTIONAL MOHEALTHNET  ***TANNISTIONAL MOHEALTHNET  ***PARENTSICARETAKERS  0 0 0 0 0 0 0 0 0 0 0 0 0 0 0 0 0 0 0		NW	NW	NW	NW	NW
APPLICATIONS RECEIVED 4 4 3 8 8 9 4 4 3 8 8 9 4 4 3 8 8 9 4 4 3 8 8 9 4 4 3 9 1 1 4 6 1 8 9 1 1 9 9 1 1 6 6 1 8 9 9 1 1 8 9 1 1 8 9 1 1 8 9 1 1 8 9 1 1 8 9 1 1 8 9 1 1 8 9 1 1 8 9 1 1 8 9 1 1 8 9 1 1 1 6 6 1 8 9 1 1 1 6 6 1 8 9 1 1 1 6 1 1 1 1 1 1 1 1 1 1 1 1 1 1 1		ATCHISON	CALDWELL	CARROLL	CASS	CHARITON
APPLICATIONS REJECTED  2	*** FAMILY MO HEALTHNET NON-FFM					
APPLICATIONS REJECTED  2 0 3 3 31 0  APPLICATIONS WITHORAWN 1 1 1 5 5 33 3 3 3  APPLICATIONS WITHORAWN 1 1 1 1 5 5 33 3 3 3  APPLICATIONS PENDING 4 8 8 1 1 1 1 1 1 1 5 5 33 3 3 3  APPLICATIONS PENDING 4 8 8 1 1 1 1 1 1 1 1 1 1 1 1 1 1 1 1 1		4		8		4
APPLICATIONS WITHDRAWN APPLICATIONS PENDING APPLICATIONS PENDING APPLICATIONS PENDING APPLICATIONS RECEIVED APPLICATIONS WITHDRAWN APPLICATIONS FEDINING APPLICATIONS FEDINING APPLICATIONS APPLOYED APPLICATIONS		1				1
APPLICATIONS REDDING  4 8 13 116 2  ****FAMILY MO HEALTHNET FFM		2	0	3	31	0
****FAMILY MO HEALTHNET FFM APPLICATIONS RECEIVED  APPLICATIONS RECEIVED  0 0 1 3 16 2 APPLICATIONS RECEIVED  0 0 1 1 0 2 10 0 3 3 16 2 APPLICATIONS RECEIVED  1 0 0 1 1 0 3 APPLICATIONS REJECTED  1 1 0 2 10 0 APPLICATIONS REJECTED  1 1 0 3 APPLICATIONS SELECTED  1 1 0 3 APPLICATIONS REJECTED  1 1 0 3 APPLICATIONS SELECTED  1 1 0 3 APPLICATIONS REJECTED  MO HEALTHNET FOR KIDS  NON-CHIP POWERTY CHILDREN  220 517 458 4.428 371 458 4.428 371 618 CHIP POEMTY CHILDREN  221 54 54 54 499 47  APPLICATIONS APPLICATIO		1		5	33	3
APPLICATIONS RECEIVED APPLICATIONS APPROVED APPLICATIONS APPROVED APPLICATIONS APPROVED APPLICATIONS RELECTED APPLICATIONS RELECTED APPLICATIONS RELECTED APPLICATIONS RELECTED APPLICATIONS RELECTED APPLICATIONS PENDING  APPLICATIONS PENDING	APPLICATIONS PENDING	4	8	13	116	2
APPLICATIONS RECEIVED APPLICATIONS APPROVED APPLICATIONS APPROVED APPLICATIONS APPROVED APPLICATIONS RELECTED APPLICATIONS RELECTED APPLICATIONS RELECTED APPLICATIONS RELECTED APPLICATIONS RELECTED APPLICATIONS PENDING  APPLICATIONS PENDING						
APPLICATIONS APPROVED APPLICATIONS REJECTED APPLICATIONS REJECTED APPLICATIONS WITHDRAWN APPLICATIONS RECEIVED A	<u> </u>					
APPLICATIONS REJECTED  APPLICATIONS WITHDRAWN  O  O  O  APPLICATIONS PENDING  APPLICATIONS PENDING  APPLICATIONS PENDING  O  MO HEALTHNET FOR KIDS  NON-CHIP POVERTY CHILDREN  O  CHIP POVERTY CHILDREN  O  CHIP POVERTY CHILDREN  O  CHIP PORTY  AVERAGE  MO HEALTHNET FOR FAMILES  PARENTSICARETAKERS  TO  CHIP PARENTSICARETAKERS  TO  CHIP PARENTSICARETAKERS  TO  CHIP PORTY  TOTAL MIKIMHFITMH  FAMILES  PARENTSICARETAKERS  TO  CHILDREN  O  O  O  O  O  TOTAL MIKIMHFITMH  FAMILES  PARENTSICARETAKERS  TO  CHILDREN  SSC  CHILDREN  SSC  CHILDREN  SSC  CHILDREN  SSC  CHILDREN  TO  TOTAL MIKIMHFITMH  FAMILES  D  ARENTSICARETAKERS  TO  CHILDREN  SSC  CHILDREN  SSC  CHILDREN  SSC  CHILDREN  SSC  CHILDREN  SSC  CHILDREN  SSC  TO  TOTAL MIKIMHFITMH  TO  TO  TOTAL MIKIMHFITMH  TO  TO  TO  TO  TO  TO  TO  TO  TO  T						
APPLICATIONS WITHDRAWN APPLICATIONS PRIDING 2 1 1 4 23 0 APPLICATIONS PENDING 2 1 1 4 23 0 APPLICATIONS PENDING 2 1 1 4 23 0  MON HEALTHNET FOR KIDS NON-CHIP POVERTY CHILDREN 230 517 458 4,428 371 CHIP NO COST CHILDREN 0 1 1 0 15 0 CHIP PREMIUNE CHILDREN 22 54 54 4 49 49 47  MO HEALTHNET FOR FAMILIES PARENTS/CARETAKERS 72 137 129 1,306 99 CHILDREN 100 227 211 2,463 206 FRANSITIONAL MO HEALTHNET 100 0 0 0 0 0 0 0 TARANSTIONAL MO HEALTHNET 101 0 0 0 0 0 0 0 0 APPLICATIONS PERSONS 102 137 129 1,306 99 T73 3 7,405 624  MOHEALTHNETFOR FAMILIES TOTAL MIKKMHF/TIMH FAMILIES 202 423 391 3,899 337 FAMILIES 204 423 391 3,899 337 FAMILIES 205 429 391 3,899 337 FAMILIES 206 420 391 3,899 337 FAMILIES 207 421 37 129 1,306 99 FRANINGORRETAKERS 72 137 129 1,306 99 FRANINGORNS 103 107 92 916 82  MEWBORNS 104 107 92 916 82  MEWBORNS 105 107 92 916 82  MEWBORNS 106 107 92 916 82  MEWBORNS 107 92 917 882  MICHILDREN 108 107 92 918 82  MICHILDREN 109 109 109 0  MOHEALTHNET FOR PREG WOMEN 22 39 31 319 27 EXTENDED WOMEN'S HEALTH 29 53 39 425 41  UWHS 104 1 70 528 46  SHOW ME HEALTHY BABIES PERSONS 105 1 1 5 24 1  MICHICATIONS RECEIVED 107 0 0 0 0 0 0 0 0  ***PEFFORMS 107 0 0 0 0 0 0 0 0  ***PEFFORMS PRESUMENT SHEET OR ON ON ON ON ON OPERSONS 107 0 0 0 0 0 0 0 0 0  ***PEFFORMS PRESUMENT SHEET OR ON ON ON ON ON OPERSONS 108 0 0 0 0 0 0 0 0 0 0 0 0 0 0 0 0 0 0		0				
APPLICATIONS PENDING 2 1 1 4 23 0 0  MO HEALTHNET FOR KIDS NON-CHIP POVERTY CHILDREN 230 517 458 4.428 371  CHIP POVERTY CHILDREN 0 1 1 0 15 0 0 0 0	<u> </u>	·				
MO HEALTHNET FOR KIDS				-		
NON-CHIP POVERTY CHILDREN   230   517   458   4,428   371	APPLICATIONS PENDING	2	1	4	23	0
NON-CHIP POVERTY CHILDREN   230   517   458   4,428   371	MO HEALTHNET FOR KIDS					
CHIP NO COST CHILDREN  OHIP PREMIUM CHILDREN  OHIP CHILDREN  O		220	E47	450	4 400	074
CHIP PREMIUM CHILDREN   22   54   54   499   47					,	
MO HEALTHNET FOR FAMILIES			•	•		-
PARENTS/CARETAKERS 72 137 129 1,306 99 CHILDREN 100 227 211 2,463 206  TRANSITIONAL MO HEALTHNET	CHIP PREMIUM CHILDREN	22	54	54	499	47
PARENTS/CARETAKERS 72 137 129 1,306 99 CHILDREN 100 227 211 2,463 206  TRANSITIONAL MO HEALTHNET	MO HEALTHNET FOR FAMILIES					
CHILDREN 100 227 211 2,463 206  TRANSITIONAL MO HEALTHNET PARENTS/CARETAKERS 0 0 0 0 0 0 0 0 0 CHILDREN 0 0 0 0 0 0 0 0 0 TOTAL MHX/MHF/T/MH FAMILIES 202 423 391 3,899 337 PARENTS/CARETAKERS 72 137 129 1,306 399 CHILDREN 352 799 723 7,405 624  NEWBORNS CHILDREN 54 107 92 918 82  NEWBORNS CHILDREN 54 107 92 918 82  MPW 9 9 9 9 9 9 9 9 9 9 9 9 9 9 9 9 9 9 9		72	137	129	1 306	99
TRANSITIONAL MO HEALTHNET						
PARENTS/CARETAKERS 0 0 0 0 0 0 0 0 0 0 0 0 0 0 0 0 0 0 0	OTHER TOTAL	100	LLI	211	2,400	200
CHILDREN 0 0 0 0 0 0 0 0 0 0 0 0 0 0 0 0 0 0 0	TRANSITIONAL MO HEALTHNET					
TOTAL MHK/MHF/TMH FAMILIES  202  423  391  3,899  337  PARENTS/CARETAKERS  72  137  129  1,306  99  723  7,405  624  NEWBORNS  CHILDREN  54  107  92  918  82  MPW  MO HEALTHNET FOR PREG WOMEN  22  39  31  319  27  EXTENDED WOMEN'S HEALTH  29  53  39  425  41  UWHS  PERSONS  27  41  70  528  46  SHOW ME HEALTHY BABIES  PERSONS  0  2  0  9  0  0  0  0  0  0  0  0  0  0  0	PARENTS/CARETAKERS	0	0	0	0	0
FAMILIES	CHILDREN	0	0	0	0	0
FAMILIES						
PARENTS/CARETAKERS 72 137 129 1,306 99 CHILDREN 352 799 723 7,405 624  NEWBORNS CHILDREN 54 107 92 918 82  MPW MO HEALTHNET FOR PREG WOMEN 22 39 31 319 27 EXTENDED WOMEN'S HEALTH 29 53 39 425 41  UWHS PERSONS 27 41 70 528 46  SHOW ME HEALTHY BABIES PERSONS 0 2 0 9 0 0  **** BCCT PERSONS 0 1 1 5 24 1  PRESUMPTIVE ELIGIBILITY PERSONS 0 0 0 0 0 0 0  ***** PE FOR KIDS 0 0 0 0 0 0 0 0  ***** PE FOR KIDS 0 0 0 0 0 0 0 0 0 0  APPLICATIONS RECEIVED 0 0 0 0 0 0 0 0 0  PERSONS 0 0 0 0 0 0 0 0 0 0 0  PERSONS 0 0 0 0 0 0 0 0 0 0 0  APPLICATIONS REJECTED 0 0 0 0 0 0 0 0 0  PERSONS 0 0 0 0 0 0 0 0 0 0 0  PERSONS 0 0 0 0 0 0 0 0 0 0 0 0  PERSONS 0 0 0 0 0 0 0 0 0 0 0 0 0  ***** MHCC	TOTAL MHK/MHF/TMH					
CHILDREN   352   799   723   7,405   624	FAMILIES	202	423	391	3,899	337
NEWBORNS	PARENTS/CARETAKERS	72	137	129	1,306	99
CHILDREN 54 107 92 918 82  MPW  MO HEALTHNET FOR PREG WOMEN 22 39 31 319 27  EXTENDED WOMEN'S HEALTH 29 53 39 425 41  UWHS  PERSONS 27 41 70 528 46  SHOW ME HEALTHY BABIES  PERSONS 0 2 0 9 0  *** BCCT  PERSONS 0 1 5 24 1  PRESUMPTIVE ELIGIBILITY PERSONS 0 0 0 0 0 0 0 0  **** PE FOR KIDS 0 0 0 0 0 0 0 0 0  **** PHOC	CHILDREN	352	799	723	7,405	624
CHILDREN 54 107 92 918 82  MPW  MO HEALTHNET FOR PREG WOMEN 22 39 31 319 27  EXTENDED WOMEN'S HEALTH 29 53 39 425 41  UWHS  PERSONS 27 41 70 528 46  SHOW ME HEALTHY BABIES  PERSONS 0 2 0 9 0  *** BCCT  PERSONS 0 1 5 24 1  PRESUMPTIVE ELIGIBILITY PERSONS 0 0 0 0 0 0 0 0  **** PE FOR KIDS 0 0 0 0 0 0 0 0 0  **** PHOC						
MPW						
MO HEALTHNET FOR PREG WOMEN 22 39 31 319 27 EXTENDED WOMEN'S HEALTH 29 53 39 425 41  WHS  PERSONS 27 41 70 528 46  SHOW ME HEALTHY BABIES  PERSONS 0 2 0 9 0  **** BCCT  PERSONS 0 1 5 24 1  PRESUMPTIVE ELIGIBILITY PERSONS 0 0 0 0 0 0 0 0  **** PE FOR KIDS 0 0 0 0 0 0 0 0 0  **** PLICATIONS RECEIVED 0 0 0 0 0 0 2 0 0  APPLICATIONS REJECTED 0 0 0 0 0 0 0 0 0 0 0 0 0 0 0 0 0 0 0	CHILDREN	54	107	92	918	82
MO HEALTHNET FOR PREG WOMEN 22 39 31 319 27 EXTENDED WOMEN'S HEALTH 29 53 39 425 41  WHS  PERSONS 27 41 70 528 46  SHOW ME HEALTHY BABIES  PERSONS 0 2 0 9 0  **** BCCT  PERSONS 0 1 5 24 1  PRESUMPTIVE ELIGIBILITY PERSONS 0 0 0 0 0 0 0 0  **** PE FOR KIDS 0 0 0 0 0 0 0 0 0  **** PLICATIONS RECEIVED 0 0 0 0 0 0 2 0 0  APPLICATIONS REJECTED 0 0 0 0 0 0 0 0 0 0 0 0 0 0 0 0 0 0 0	MDW					
EXTENDED WOMEN'S HEALTH 29 53 39 425 41  UWHS  PERSONS 27 41 70 528 46  SHOW ME HEALTHY BABIES  PERSONS 0 2 0 9 0  *** BCCT  PERSONS 0 1 5 24 1  PRESUMPTIVE ELIGIBILITY PERSONS 0 0 0 0 0 0 0  **** PE FOR KIDS 0 0 0 0 0 0 0 0  **** PE FOR KIDS 0 0 0 0 0 0 0 0  **** PE FOR KIDS 0 0 0 0 0 0 0 0 0  **** MHCC  APPLICATIONS RECEIVED 0 0 0 0 0 0 2 0 0  APPLICATIONS REJECTED 0 0 0 0 0 0 0 0 0 0 0 0  APPLICATIONS PENDING 0 0 0 0 0 0 0 0 0 0 0  PERSONS 0 1 0 0 0 0 0 0 0 0 0 0 0 0 0 0 0 0 0			20	04	240	0.7
UWHS PERSONS 27 41 70 528 46  SHOW ME HEALTHY BABIES PERSONS 0 2 0 9 0  **** BCCT PERSONS 0 1 5 24 1  PRESUMPTIVE ELIGIBILITY PERSONS 0 0 0 0 0 0 0  **** PE FOR KIDS 0 0 0 0 0 0 0 0  ***** PE FOR KIDS 0 0 0 0 0 0 0 0 0  ***** PE FOR KIDS 0 0 0 0 0 0 0 0 0 0 0 0 0 0 0 0 0 0 0						
PERSONS	EXTENDED WOMEN'S HEALTH	29	53	39	425	41
SHOW ME HEALTHY BABIES	UWHS					
SHOW ME HEALTHY BABIES	PERSONS	27	41	70	528	46
PERSONS 0 2 0 9 0  **** BCCT  PERSONS 0 1 5 24 1  PRESUMPTIVE ELIGIBILITY PERSONS 0 0 0 0 0 0 0  **** PE FOR KIDS 0 0 0 0 0 0 0 0  **** MHCC  APPLICATIONS RECEIVED 0 0 0 0 0 2 0  APPLICATIONS APPROVED 0 0 0 0 0 2 0  APPLICATIONS REJECTED 0 0 0 0 0 0 0 0  APPLICATIONS PENDING 0 0 0 0 0 0 0 0 0  PERSONS 0 1 0 4 2  **** REFUGEE  APPLICATIONS RECEIVED 0 0 0 0 0 0 0 0 0 0 0 0 0 0 0 0 0 0 0					525	
*** BCCT PERSONS 0 1 5 24 1 PRESUMPTIVE ELIGIBILITY PERSONS 0 0 0 0 0 0 0  **** PE FOR KIDS 0 0 0 0 0 0 0  **** MHCC APPLICATIONS RECEIVED 0 0 0 0 0 2 0 APPLICATIONS APPROVED 0 0 0 0 0 2 0 APPLICATIONS REJECTED 0 0 0 0 0 0 0 0 APPLICATIONS PENDING 0 0 0 0 0 0 0 PERSONS 0 1 0 4 2  **** REFUGEE APPLICATIONS RECEIVED 0 0 0 0 0 0 0 0 0 0 0 0 0 0 0 0 0 0 0	SHOW ME HEALTHY BABIES					
PERSONS         0         1         5         24         1           PRESUMPTIVE ELIGIBILITY PERSONS         0         0         0         0         0           **** PE FOR KIDS         0         0         0         0         0         0           **** MHCC         **** MHCC         **** PPLICATIONS RECEIVED         0         0         0         2         0           APPLICATIONS RECEIVED         0         0         0         0         2         0           APPLICATIONS REJECTED         0         0         0         0         0         0         0           APPLICATIONS PENDING         0         0         0         0         0         0         0         0           **** REFUGEE         **** REFUGEE         ***** REFUGEE         ***** APPLICATIONS RECEIVED         0	PERSONS	0	2	0	9	0
PERSONS         0         1         5         24         1           PRESUMPTIVE ELIGIBILITY PERSONS         0         0         0         0         0           **** PE FOR KIDS         0         0         0         0         0         0           **** MHCC         **** MHCC         **** PPLICATIONS RECEIVED         0         0         0         2         0           APPLICATIONS RECEIVED         0         0         0         0         2         0           APPLICATIONS REJECTED         0         0         0         0         0         0         0           APPLICATIONS PENDING         0         0         0         0         0         0         0         0           **** REFUGEE         **** REFUGEE         ***** REFUGEE         ***** APPLICATIONS RECEIVED         0						
PRESUMPTIVE ELIGIBILITY PERSONS 0 0 0 0 0 0 0 0 0 0 0 0 0 0 0 0 0 0 0						
**** PE FOR KIDS  0 0 0 0 0 0 0 0 0 0 0 0 0 0 0 0 0 0 0						-
**** MHCC  APPLICATIONS RECEIVED	PRESUMPTIVE ELIGIBILITY PERSONS	0	0	0	0	0
**** MHCC  APPLICATIONS RECEIVED	*** PE FOR KIDS	0	0	0	0	0
APPLICATIONS RECEIVED 0 0 0 0 2 0 0 APPLICATIONS APPROVED 0 0 0 0 0 2 0 0 0 0 0 0 0 0 0 0 0 0 0	TETOKRIBO	<u> </u>	Ŭ	0	Ŭ	U
APPLICATIONS APPROVED       0       0       0       2       0         APPLICATIONS REJECTED       0       0       0       0       0       0         APPLICATIONS PENDING       0       0       0       0       0       0       0         PERSONS       0       1       0       4       2         **** REFUGEE       **** REFUGEE       ****       0       0       0       0       0       0	*** MHCC					
APPLICATIONS REJECTED         0         0         0         0         0           APPLICATIONS PENDING         0         0         0         0         0         0           PERSONS         0         1         0         4         2           **** REFUGEE         **** REFUGEE         ****         0         0         0         0         0         0	APPLICATIONS RECEIVED	0	0	0	2	0
APPLICATIONS REJECTED         0         0         0         0         0           APPLICATIONS PENDING         0         0         0         0         0         0           PERSONS         0         1         0         4         2           **** REFUGEE         **** REFUGEE         ****         0         0         0         0         0         0	APPLICATIONS APPROVED	0	0	0	2	0
APPLICATIONS PENDING         0         0         0         0         0           PERSONS         0         1         0         4         2           **** REFUGEE           APPLICATIONS RECEIVED         0         0         0         0         0	APPLICATIONS REJECTED	0	0	0		0
PERSONS 0 1 0 4 2  **** <b>REFUGEE</b> APPLICATIONS RECEIVED 0 0 0 0 0 0	<u> </u>					0
*** <b>REFUGEE</b> APPLICATIONS RECEIVED 0 0 0 0 0	<u> </u>					2
APPLICATIONS RECEIVED 0 0 0 0				<u> </u>		_
	*** REFUGEE					
	<u> </u>	0	0	0	0	0
						0

*** REPUSE (CONTINUED)  APPLICATIONS REJECTED  0 0 0 0 0 0  APPLICATIONS REJECTED  0 0 0 0 0 0  APPLICATIONS REJECTED  0 0 0 0 0 0  FERSONS  0 0 0 0 0 0  TOTAL PAYMENTS  50 \$0 \$0 \$0 \$0  *** SSI-SP  PERSONS  0 0 0 0 0 0 0  *** SSI-SP  PERSONS  0 0 0 0 0 0 0  TOTAL PAYMENTS  50 \$0 \$0 \$0 \$0  *** SP ONLY  PERSONS  0 0 0 0 0 0 0  TOTAL PAYMENTS  50 \$0 \$0 \$0  *** SP ONLY  FERSONS  0 0 0 0 0 0 0  TOTAL PAYMENTS  50 \$0 \$0 \$0  *** SP ONLY  FERSONS  1 0 0 0 0 0 0  APPLICATIONS RECEIVED  APPLICATIONS RECEIVED  APPLICATIONS RECEIVED  APPLICATIONS RECEIVED  APPLICATIONS PENDING  12 18 27 193  BLIND PENSION  PAYMENTS  \$1,436 \$1,436 \$2,872 \$26,5666 \$3.  *** SUPPLEMENTAL AID TO THE BLIND  PERSONS  1 0 0 0 0 12  PERSONS  0 0 0 0 12  PERSONS  1 0 0 0 12  PERSONS  1 0 0 0 0 12  PERSONS  1 1 0 0 0 12  PERSONS  1 2 2 4 98  PAYMENTS  \$1,436 \$1,436 \$2,872 \$26,5666 \$3.  *** SUPPLEMENTAL AID TO THE BLIND  PERSONS  1 0 0 0 0 0 0 0 0 0 0 0 0 0 0 0 0 0 0		NW ATCHISON	NW CALDWELL	NW CARROLL	NW CASS	NW CHARITON
APPLICATIONS REJECTED  APPLICATIONS PENDING  O  CASES  O  O  O  O  O  O  O  O  O  CASES  O  O  O  O  O  O  O  O  O  O  O  O  O	*** REFUGEE (CONTINUED)	711 01110011	ONLEGIVELL	O/ II (I (OLL	0,100	OT WALL TOTAL
APPLICATIONS PENDING  O O O O O O O O O O O O O O O O O O O		0	0	0	0	0
CASES PERSONS 0 0 0 0 0 0 TOTAL PAYMENTS \$0 \$0 \$0 \$0 \$1 \$0 \$0 \$0 \$0 TOTAL PAYMENTS \$1 \$0 \$0 \$0 \$0 \$0 TOTAL PAYMENTS \$						0
PERSONS 0 0 0 0 0 0 0 TOTAL PAYMENTS \$0 \$0 \$0 \$0 \$0 \$0 \$0 \$0 \$0 \$0 \$0 \$0 \$0	CASES					0
TOTAL PAYMENTS \$0 \$0 \$0 \$0 \$0 \$0 \$0 \$0 \$0 \$0 \$0 \$0 \$0						0
PERSONS						\$0
PERSONS						
PERSONS 0 0 0 0 0 0 0 0 0 0 0 0 0 0 0 0 0 0 0						
PERSONS         0         0         0         0           TOTAL PAYMENTS         \$0         \$0         \$0           *** SP ONLY         0         0         0         0           PERSONS         0         0         0         0         0           TOTAL PAYMENTS         \$0         \$0         \$0         \$0         \$0           ************************************	PERSONS	0	0	0	3	0
TOTAL PAYMENTS \$0 \$0 \$0 \$0 \$0 \$0 \$0 \$0 \$0 \$0 \$0 \$0 \$0	*** SSI-SP					
PERSONS	PERSONS	0	0	0	0	0
PERSONS         0 </td <td>TOTAL PAYMENTS</td> <td>\$0</td> <td>\$0</td> <td>\$0</td> <td>\$0</td> <td>\$0</td>	TOTAL PAYMENTS	\$0	\$0	\$0	\$0	\$0
PERSONS         0 </td <td>*** SP ONLY</td> <td></td> <td></td> <td></td> <td></td> <td></td>	*** SP ONLY					
MARAD		0	0	0	0	0
APPLICATIONS RECEIVED 7 16 23 161 APPLICATIONS APPROVED 1 5 10 68 APPLICATIONS REJECTED 7 5 12 70 APPLICATIONS REJECTED 7 5 5 12 70 APPLICATIONS REJECTED 7 5 5 12 70 APPLICATIONS REJECTED 1 8 27 193  BLIND PENSION	TOTAL PAYMENTS	\$0	\$0	\$0	\$0	\$0
APPLICATIONS RECEIVED   7	*** MUADD					
APPLICATIONS APPROVED 1 1 5 10 68 APPLICATIONS REJECTED 7 5 12 70 APPLICATIONS PENDING 12 18 27 193  BLIND PENSION 12 18 27 193  BLIND PENSION 2 2 2 4 38 PAYMENTS \$1,436 \$1,436 \$2,872 \$26,566 \$5:  SUPPLEMENTAL AID TO THE BLIND 5 \$1,436 \$2,872 \$26,566 \$5:  SUPPLEMENTAL AID TO THE BLIND 6 \$1 12		7	16	22	161	14
APPLICATIONS REJECTED 7 5 12 70 APPLICATIONS PENDING 12 18 27 193  BLIND PENSION						
APPLICATIONS PENDING		-				4 5
BLIND PENSION   PERSONS   2   2   4   38   PAYMENTS   \$1,436   \$1,436   \$2,872   \$26,566   \$3   \$3   PAYMENTS   \$1,436   \$1,436   \$2,872   \$26,566   \$3   \$3   PAYMENTS   \$0   3   0   12   PAYMENTS   \$0   \$2,047   \$0   \$7,489   \$3   PAYMENTS   \$0   \$2,047   \$0   \$7,489   \$3   PAYMENTS   \$0   \$2,047   \$0   \$7,489   \$3   PAYMENTS   \$0   \$2,047   \$0   \$1,489   \$3   PAYMENTS   \$0   \$2,047   \$0   \$1,489   \$3   PAYMENTS   \$0   \$1,410   PAYMENTS   \$0   \$0   \$0   \$0   \$0   \$0   \$0   \$						22
Persons   2	ALL FICATIONS I ENDING	12	10	21	193	22
PAYMENTS	BLIND PENSION					
SUPPLEMENTAL AID TO THE BLIND	PERSONS	2	2	4	38	4
PERSONS   0   3   0   12     PAYMENTS   \$0   \$2,047   \$0   \$7,489     SPENDDOWN	PAYMENTS	\$1,436	\$1,436	\$2,872	\$26,566	\$2,872
PERSONS   0   3   0   12     PAYMENTS   \$0   \$2,047   \$0   \$7,489     SPENDDOWN						
PAYMENTS   \$0 \$2,047 \$0 \$7,489						
SPENDDOWN						1
PERSONS	PAYMENTS	\$0	\$2,047	\$0	\$7,489	\$717
NON-SPENDDOWN   PERSONS   128   189   265   1,334	SPENDDOWN					
PERSONS	PERSONS	16	24	41	200	23
PERSONS	NON SPENDROWN					
TICKET-TO-WORK  NON-PREMIUM PERSONS  1 0 0 6 PREMIUM PERSONS  3 2 1 22  NURSING CARE  TOTAL PERSONS  0 2 1 27 RCF-II 0 0 0 18 RCF-I 0 2 1 9 SNF-ICF 0 0 0 0 0 TOTAL PAYMENTS  \$0 \$412 \$141 \$7,745 RCF-II \$0 \$0 \$0 \$5,891 RCF-I \$0 \$0 \$0 \$0 SNF-ICF \$0 \$0 \$0 \$0 SNF-ICF \$0 \$0 \$0 \$0  TOTAL PAYMENTS \$0 \$1,854  RCF-I \$0 \$0 \$0 \$0 \$0 SNF-ICF \$0 \$0 \$0 \$0 \$0 \$0 SNF-ICF \$0 \$0 \$0 \$0 SNF-ICF \$0 \$0 \$0 \$0 \$0 SNF-ICF		120	100	265	1 224	185
NON-PREMIUM PERSONS 1 0 0 6 PREMIUM PERSONS 3 2 1 22  NURSING CARE  TOTAL PERSONS 0 2 1 27 RCF-II 0 0 0 0 18 RCF-I 0 0 0 0 0 0 18 SNF-ICF 0 0 0 0 0 0 0 0 0 0 0 0 0 0 0 0 0 0 0	LINGONG	120	109	203	1,334	165
PREMIUM PERSONS         3         2         1         22           NURSING CARE         Description         Descript	TICKET-TO-WORK					
NURSING CARE         0         2         1         27           RCF-II         0         0         0         18           RCF-I         0         2         1         9           SNF-ICF         0         0         0         0           TOTAL PAYMENTS         \$0         \$412         \$141         \$7,745           RCF-II         \$0         \$0         \$5,891           RCF-I         \$0         \$0         \$0           SNF-ICF         \$0         \$412         \$141         \$1,854           QMB         PERSONS         17         28         34         139           SLMB         SLMB         17         28         34         139	NON-PREMIUM PERSONS	1	0	0	6	0
TOTAL PERSONS         0         2         1         27           RCF-II         0         0         0         18           RCF-I         0         2         1         9           SNF-ICF         0         0         0         0           TOTAL PAYMENTS         \$0         \$412         \$141         \$7,745           RCF-II         \$0         \$0         \$0         \$5,891           RCF-I         \$0         \$0         \$0         \$0           SNF-ICF         \$0         \$412         \$141         \$1,854           QMB         PERSONS         17         28         34         139           SLMB         SLMB         17         28         34         139	PREMIUM PERSONS	3	2	1	22	1
TOTAL PERSONS         0         2         1         27           RCF-II         0         0         0         18           RCF-I         0         2         1         9           SNF-ICF         0         0         0         0           TOTAL PAYMENTS         \$0         \$412         \$141         \$7,745           RCF-II         \$0         \$0         \$0         \$5,891           RCF-I         \$0         \$0         \$0         \$0           SNF-ICF         \$0         \$412         \$141         \$1,854           QMB         PERSONS         17         28         34         139           SLMB         SLMB         17         28         34         139	NURSING CARE					
RCF-II     0     0     0     18       RCF-I     0     2     1     9       SNF-ICF     0     0     0     0       TOTAL PAYMENTS     \$0     \$412     \$141     \$7,745       RCF-II     \$0     \$0     \$0     \$5,891       RCF-I     \$0     \$0     \$0     \$0       SNF-ICF     \$0     \$412     \$141     \$1,854       QMB     PERSONS     17     28     34     139       SLMB		0	2	1	27	1
RCF-I     0     2     1     9       SNF-ICF     0     0     0     0       TOTAL PAYMENTS     \$0     \$412     \$141     \$7,745       RCF-II     \$0     \$0     \$0     \$5,891       RCF-I     \$0     \$0     \$0     \$0       SNF-ICF     \$0     \$412     \$141     \$1,854       QMB     PERSONS     17     28     34     139       SLMB						0
SNF-ICF         0         0         0         0           TOTAL PAYMENTS         \$0         \$412         \$141         \$7,745           RCF-II         \$0         \$0         \$0         \$5,891           RCF-I         \$0         \$0         \$0         \$0           SNF-ICF         \$0         \$412         \$141         \$1,854           QMB         PERSONS         17         28         34         139           SLMB         SLMB         10	RCF-I					1
TOTAL PAYMENTS \$0 \$412 \$141 \$7,745 RCF-II \$0 \$0 \$0 \$5,891 RCF-II \$0 \$0 \$0 \$0 \$0 \$0 \$0 \$0 \$0 \$0 \$0 \$0 \$0		0		0		0
RCF-II     \$0     \$0     \$5,891       RCF-I     \$0     \$0     \$0       SNF-ICF     \$0     \$412     \$141     \$1,854       QMB     PERSONS     17     28     34     139       SLMB     SLMB						\$206
RCF-I \$0 \$0 \$0 \$0 \$0 \$0 \$0 \$0 \$0 \$0 \$0 \$0 \$0	RCF-II	\$0			\$5,891	\$0
QMB         28         34         139           SLMB         34         139	RCF-I					\$0
PERSONS 17 28 34 139 SLMB	SNF-ICF	\$0	\$412	\$141	\$1,854	\$206
PERSONS 17 28 34 139 SLMB	OMB					
SLMB		17	28	3/1	130	21
	. 2.100110	17	20	34	139	21
IDEDOONS AND SOL AND SOL						
PERSONS 29 44 47 294	PERSONS	29	44	47	294	28
VENDOR VENDOR	VENDOR					
PERSONS 65 55 74 529		65	55	7/	520	165

	NW CLINTON	NW COOPER	NW DAVIESS	NW GENTRY	NW GRUNDY
*** FAMILY MO HEALTHNET NON-FFM	CLINTON	COOPER	DAVIESS	GENTKI	GRONDT
APPLICATIONS RECEIVED	25	18	10	7	13
APPLICATIONS APPROVED	9	7	7		4
APPLICATIONS REJECTED	1	3	0	_	4
APPLICATIONS WITHDRAWN	2	7	1	2	•
APPLICATIONS WITHDRAWN  APPLICATIONS PENDING					2
APPLICATIONS PENDING	29	25	10	10	23
*** FAMILY MO HEALTHNET FFM					
APPLICATIONS RECEIVED	4	0	1	1	0
APPLICATIONS APPROVED		1			3
APPLICATIONS REJECTED	2	1	0	0	0
APPLICATIONS WITHDRAWN	4	0	1 2		_
	5				1
APPLICATIONS PENDING	5	1	2	1	0
MO HEALTHNET FOR KIDS					
NON-CHIP POVERTY CHILDREN	837	986	533	372	567
CHIP NO COST CHILDREN CHIP PREMIUM CHILDREN	0	0	0	_	0 51
CHIP PREIVIIOIVI CHILDREIN	80	92	53	59	51
MO HEALTHNET FOR FAMILIES					
PARENTS/CARETAKERS	266	222	135	93	167
CHILDREN					
CHILDREN	515	394	271	161	278
TRANSITIONAL MO HEALTHNET					
PARENTS/CARETAKERS	0	0	0	0	0
		0	0		0
CHILDREN	0	0	0	0	0
TOTAL MHK/MHF/TMH					
FAMILIES	760	755	405	207	40.4
		755	425	297	484
PARENTS/CARETAKERS	266	222	135	93	167
CHILDREN	1,432	1,472	857	592	896
NEWBORNS					
CHILDREN	100	475	400	07	450
CHILDREN	189	175	120	87	156
MPW					
MO HEALTHNET FOR PREG WOMEN	87	61	48	24	62
EXTENDED WOMEN'S HEALTH	90	93	56		63
EXTENDED WOMEN'S HEALTH	90	93	36	40	03
UWHS					
PERSONS	97	142	44	42	53
FERSONS	97	142	44	42	55
SHOW ME HEALTHY BABIES					
PERSONS	0	1	1	0	0
I ENSONS	0	<u> </u>		0	U
*** BCCT					
PERSONS	1	2	5	0	3
PRESUMPTIVE ELIGIBILITY PERSONS	0	0	0		0
FRESOMFTIVE ELIGIBILITY FERSONS	0	0	0	U	U
*** PE FOR KIDS	0	3	0	0	0
TETOKRIBO	0	3	0	0	0
*** MHCC					
APPLICATIONS RECEIVED	1	0	0	0	0
APPLICATIONS APPROVED	0	0	0		0
APPLICATIONS REJECTED	0	0	0		0
APPLICATIONS REJECTED  APPLICATIONS PENDING	0	0	0		0
PERSONS	5	1	3		1
I LINOUNG	5	1	3	0	1
*** REFUGEE					
APPLICATIONS RECEIVED	0	0	0	0	0
					0
APPLICATIONS APPROVED	0	0	0	0	0

	N IVA/	NDA/	NA/	NIM	NNA/
	NW CLINTON	NW COOPER	NW DAVIESS	NW GENTRY	NW GRUNDY
*** REFUGEE (CONTINUED)	CLINTON	COOPER	DAVIESS	GENTRI	GRONDT
APPLICATIONS REJECTED	0	0	0	0	0
APPLICATIONS PENDING	0	0	0	0	0
CASES	0	0	0	0	0
PERSONS	0	0	0	0	0
TOTAL PAYMENTS	\$0	\$0	\$0	\$0	\$0
	ΨÜ	Ψ0	<b>4</b> 0	Ψ0	40
*** SSI ONLY					
PERSONS	0	0	1	1	3
*** SSI-SP					
PERSONS	0	0	0	0	0
TOTAL PAYMENTS	\$0	\$0	\$0	\$0	\$0
	* -	* -	, ,	•	,
*** SP ONLY					
PERSONS	0	0	0	0	1
TOTAL PAYMENTS	\$0	\$0	\$0	\$0	\$707
*** MHABD					
APPLICATIONS RECEIVED	31	32	12	14	29
APPLICATIONS APPROVED	9	12	7	4	14
APPLICATIONS REJECTED	20	20	12	5	14
APPLICATIONS PENDING	28	41	24	16	38
ALL FIGURES ENDING	20	41	24	10	30
BLIND PENSION					
PERSONS	9	9	3	4	6
PAYMENTS	\$6,462	\$6,462	\$2,154	\$2,872	\$4,308
SUPPLEMENTAL AID TO THE BLIND			_	_	
PERSONS	1	0	2	2	2
PAYMENTS	\$718	\$0	\$731	\$883	\$1,142
SPENDDOWN					
PERSONS	54	75	30	36	52
NON-SPENDDOWN					
PERSONS	287	446	198	187	341
TICKET-TO-WORK					
NON-PREMIUM PERSONS	0	1	1	7	0
PREMIUM PERSONS	4	6	1	4	5
NURSING CARE					
TOTAL PERSONS	1	7	0	0	20
RCF-II	1	4	0	0	4
RCF-I	0	3	0	0	15
SNF-ICF	0	0	0	0	1
TOTAL PAYMENTS	\$342	\$1,986	\$0	\$0	\$4,550
RCF-II	\$342	\$1,368	\$0	\$0	\$1,368
RCF-I	\$0	\$0	\$0	\$0	\$342
SNF-ICF	\$0	\$618	\$0	\$0	\$2,840
QMB					
PERSONS	34	43	27	15	32
SLMB					
PERSONS	70	77	58	29	53
VENDOR					
PERSONS	139	139	34	68	145

	NW	NW HOLT	NW	NW	NW
*** FAMILY MO HEALTHNET NON-FFM	HARRISON	HOLT	JOHNSON	LAFAYETTE	LINN
APPLICATIONS RECEIVED	15	7	49	40	15
APPLICATIONS APPROVED	6	4	23		12
APPLICATIONS REJECTED	0	0	15	8	12
APPLICATIONS WITHDRAWN	5	1	17	14	6
APPLICATIONS PENDING	14	6		46	15
ALT EIGATIONS I ENDING	14	0	31	40	13
*** FAMILY MO HEALTHNET FFM					
APPLICATIONS RECEIVED	0	0	5	5	0
APPLICATIONS APPROVED	0	0			1
APPLICATIONS REJECTED	1	0		2	2
APPLICATIONS WITHDRAWN	0	0			0
APPLICATIONS PENDING	2	0	18		5
ALL ELOXITIONS I ENDING		0	10	12	3
MO HEALTHNET FOR KIDS					
NON-CHIP POVERTY CHILDREN	644	236	2,024	1,676	697
CHIP NO COST CHILDREN	0	1	3	8	2
CHIP PREMIUM CHILDREN	78	23	165		48
The state of the s	70	23	103	174	40
MO HEALTHNET FOR FAMILIES					
PARENTS/CARETAKERS	129	46	628	481	192
CHILDREN	241	79	1,128		333
CHESTER	271	73	1,120	301	300
TRANSITIONAL MO HEALTHNET					
PARENTS/CARETAKERS	0	0	0	0	0
CHILDREN	0	0			0
OTHED ITEM	Ŭ	Ŭ		Ŭ	0
TOTAL MHK/MHF/TMH					
FAMILIES	504	183	1,771	1,444	577
PARENTS/CARETAKERS	129	46	628	481	192
CHILDREN	963	339	3,320	2,759	1,080
CHIEDREN	903	339	3,320	2,739	1,000
NEWBORNS					
CHILDREN	136	44	444	346	146
5.112511211	100			0.10	110
MPW					
MO HEALTHNET FOR PREG WOMEN	56	11	145	136	58
EXTENDED WOMEN'S HEALTH	65	18			76
					-
UWHS					
PERSONS	58	25	258	200	77
SHOW ME HEALTHY BABIES					
PERSONS	0	0	2	2	0
	-				-
*** BCCT					
PERSONS	4	0	7	8	5
PRESUMPTIVE ELIGIBILITY PERSONS	0	0	0		0
	-				-
*** PE FOR KIDS	2	0	0	3	0
*** MHCC					
APPLICATIONS RECEIVED	0	0	0	1	0
APPLICATIONS APPROVED	0	0			0
APPLICATIONS REJECTED	0	0	_		0
APPLICATIONS PENDING	0	0			0
PERSONS	2	0		44	2
	L	Ü	·	-	
*** REFUGEE					
APPLICATIONS RECEIVED	0	0	0	0	0
APPLICATIONS APPROVED	0	0			0
ALL LIGATIONS AFFINOVED	Ü	<u> </u>	L	l 0	U

	NW	NW	NW	NW	NW
	HARRISON	HOLT	JOHNSON	LAFAYETTE	LINN
*** REFUGEE (CONTINUED)					
APPLICATIONS REJECTED	0	0	0	0	0
APPLICATIONS PENDING	0	0	0	0	0
CASES	0	0	0	0	0
PERSONS	0	0	0	0	0
TOTAL PAYMENTS	\$0	\$0	\$0	\$0	\$0
*** SSI ONLY					
PERSONS	0	0	1	0	0
*** SSI-SP					
PERSONS	1	0	0	1	0
TOTAL PAYMENTS	\$1	\$0	\$0	\$41	\$0
TOTALTATMENTO	ΙΨ	ΨΟ	ΨΟ	Ψ41	ΨΟ
*** SP ONLY					
PERSONS	0	0	0	0	0
TOTAL PAYMENTS	\$0	\$0	\$0	\$0	\$0
*** MHABD					
APPLICATIONS RECEIVED	13	5	74	51	35
APPLICATIONS APPROVED	7	2	30	36	15
APPLICATIONS REJECTED	14	1	43	40	18
APPLICATIONS PENDING	23	10	85	72	31
BLIND PENSION					
PERSONS	2	2	12	16	1
PAYMENTS	\$1,436	\$1,436	\$8,616	\$11,488	\$718
TATIVIENTS	φ1,430	\$1,430	φο,στο	φ11,400	φ/10
SUPPLEMENTAL AID TO THE BLIND					
PERSONS	1	3	9	3	1
PAYMENTS	\$689	\$1,927	\$5,517	\$2,154	\$294
	<b>4000</b>	ψ.,σΞ.	φο,σ	ΨΞ,:3:	Ψ20:
SPENDDOWN					
PERSONS	47	12	90	147	45
NON-SPENDDOWN					
PERSONS	285	95	783	755	395
TICKET-TO-WORK					
NON-PREMIUM PERSONS	1	0	2	1	0
PREMIUM PERSONS	4	1	9	6	
NURSING CARE					
TOTAL PERSONS	7	0	28	13	5
RCF-II	0	0	4	5	0
RCF-I	7	0	24	7	5
SNF-ICF	0	0	0	1	0
TOTAL PAYMENTS	\$1,442	\$0	\$6,026	\$3,429	\$1,030
RCF-II	\$0	\$0	\$1,327	\$1,710	
RCF-I	\$0	\$0	\$0	\$342	
SNF-ICF	\$1,442	\$0	\$4,699	\$1,377	\$1,030
OMP					
QMB DEDCONS	20		0.4	70	25
PERSONS	30	11	84	73	65
SLMB					
PERSONS	64	19	151	132	63
	04	10	131	102	03
VENDOR					
PERSONS	75	43	209	286	140

	NW	NW	NW	NW	NW
	LIVINGSTON	MERCER	NODAWAY	PETTIS	PUTNAM
*** FAMILY MO HEALTHNET NON-FFM					
APPLICATIONS RECEIVED	16	5	16	66	8
APPLICATIONS APPROVED	5	1	6	24	3
APPLICATIONS REJECTED	2	0	6	19	1
APPLICATIONS WITHDRAWN	3	1	2	19	4
APPLICATIONS PENDING	18	6	18	73	10
*** FAMILY MO HEALTHNET FFM					
APPLICATIONS RECEIVED	1	0	2	5	2
APPLICATIONS APPROVED	0	0	1	3	
APPLICATIONS REJECTED	0	0		4	
APPLICATIONS WITHDRAWN	1	0		6	
APPLICATIONS PENDING	3	0	5	10	
		<u> </u>	<u> </u>		
MO HEALTHNET FOR KIDS					
NON-CHIP POVERTY CHILDREN	700	168	664	3,374	260
CHIP NO COST CHILDREN	1	0	1	3	1
CHIP PREMIUM CHILDREN	71	14	106	258	28
MO HEALTHNET FOR FAMILIES					
PARENTS/CARETAKERS	200	49	172	812	57
CHILDREN	327	92	273	1,682	119
OFFICER	321	32	210	1,002	113
TRANSITIONAL MO HEALTHNET					
PARENTS/CARETAKERS	0	0	0	0	0
CHILDREN	0	0	0	0	0
TOTAL MHK/MHF/TMH					
FAMILIES	612	133	549	2 674	201
PARENTS/CARETAKERS	200	49	172	2,674 812	57
CHILDREN	1,099	274	1,044	5,317	408
	.,000		.,	0,011	
NEWBORNS					
CHILDREN	171	32	168	706	62
MPW					
MO HEALTHNET FOR PREG WOMEN	59	13	52	228	24
EXTENDED WOMEN'S HEALTH	79	11	82		
	,,,		02	000	2,
UWHS					
PERSONS	88	19	88	361	22
OLIOW ME LIEUL TINV DADIES					
PERSONS	0	0	0	15	0
LINGONG	0	0	0	13	0
*** BCCT					
PERSONS	0	2	0	7	1
PRESUMPTIVE ELIGIBILITY PERSONS	0	0	0	0	0
*** PE FOR KIDS	0	0	0	2	0
*** MHCC					
APPLICATIONS RECEIVED	0	0	0	0	0
APPLICATIONS APPROVED	0	0	0	0	0
APPLICATIONS REJECTED	0	0		0	0
APPLICATIONS PENDING	0	0	0	0	0
PERSONS	4	2	0	6	0
*** REFUGEE					
APPLICATIONS RECEIVED	0	0	0		
APPLICATIONS APPROVED	0	0	0	0	0

	NW LIVINGSTON	NW MERCER	NW NODAWAY	NW PETTIS	NW PUTNAM
*** REFUGEE (CONTINUED)	LIVINGSTON	WERGER	NODAWAT	FEITIS	FUTNAM
APPLICATIONS REJECTED	0	0	0	0	0
APPLICATIONS PENDING	0	0	0	0	0
CASES	0	0	0	2	0
PERSONS	0	0	0	2	0
TOTAL PAYMENTS	\$0	\$0	\$0	\$272	\$0
TOTAL TATMENTO	ΨΟ	ΨΟ	ΨΟ	ΨΖΙΖ	ΨΟ
*** SSI ONLY					
PERSONS	1	0	5	1	0
*** SSI-SP					
PERSONS	0	0	1	0	0
TOTAL PAYMENTS	\$0	\$0	\$43	\$0	\$0
*** SP ONLY					
PERSONS	0	0	0	0	0
TOTAL PAYMENTS	\$0	\$0	\$0	\$0	\$0
*** MHABD					
APPLICATIONS RECEIVED	37	4	00	400	0
			33	139	8
APPLICATIONS APPROVED	15	4	13	52	2
APPLICATIONS REJECTED APPLICATIONS PENDING	20	3	20	79	14
APPLICATIONS PENDING	40	4	35	178	9
BLIND PENSION					
PERSONS	11	1	4	21	3
PAYMENTS	\$7,898	\$718	\$2,872	\$15,078	\$2,154
SUPPLEMENTAL AID TO THE BLIND					
	2			40	4
PERSONS	3	0	3	16	1
PAYMENTS	\$1,823	\$0	\$1,294	\$9,613	\$680
SPENDDOWN					
PERSONS	64	15	72	152	18
NON-SPENDDOWN					
PERSONS	418	90	341	1,386	145
TICKET-TO-WORK					
NON-PREMIUM PERSONS	3	0	2	7	0
PREMIUM PERSONS	9	1	3	9	0
NURSING CARE					
TOTAL PERSONS	0.2	10	4	04	2
RCF-II	83 54	10 1	1 0	61 41	2
RCF-I	10	5	1	20	2
		4			
SNF-ICF TOTAL PAYMENTS	19 \$27,102		0	917.544	0 \$412
RCF-II	\$27,103 \$17,655	\$2,651 \$342	\$206 \$0	\$17,544 \$12,474	\$412 \$0
RCF-II	\$17,655 \$7,488	\$342 \$1,279	\$0 \$0	\$13,474 \$0	\$0 \$0
SNF-ICF	\$1,960	\$1,030	\$206	\$4,070	\$412
	7 7-75	¥ 7.200	,	¥ 7-1-1	*
QMB					
PERSONS	47	9	92	142	18
SLMB					
PERSONS	67	15	62	221	37
VENDOR					
VENDOR PERSONS	404	20	447	400	4.4
rekouno	161	29	117	439	44

	NW	NW	NW	NW	NE
	RAY	SALINE	SULLIVAN	WORTH	ADAIR
*** FAMILY MO HEALTHNET NON-FFM		0.7	40	_	00
APPLICATIONS RECEIVED	20	27	10		26
APPLICATIONS APPROVED	10	10	_		11
APPLICATIONS REJECTED APPLICATIONS WITHDRAWN	7	11	6		5
APPLICATIONS WITHDRAWN  APPLICATIONS PENDING	7	9	5		8
APPLICATIONS PENDING	20	31	10	6	27
*** FAMILY MO HEALTHNET FFM					
APPLICATIONS RECEIVED	3	9	0	0	5
APPLICATIONS APPROVED	0	3			1
APPLICATIONS REJECTED	1	6		0	1
APPLICATIONS WITHDRAWN	4	2			3
APPLICATIONS PENDING	5	11		1	4
7.1 T EIG/TIGNOT ENDING	3		'	'	7
MO HEALTHNET FOR KIDS					
NON-CHIP POVERTY CHILDREN	1,036	1,425	378	101	1,328
CHIP NO COST CHILDREN	2	3			8
CHIP PREMIUM CHILDREN	82	109	19	15	145
			-		-
MO HEALTHNET FOR FAMILIES					
PARENTS/CARETAKERS	356	390	135	31	419
CHILDREN	606	752	240	48	616
TRANSITIONAL MO HEALTHNET					
PARENTS/CARETAKERS	0	0	0	0	0
CHILDREN	0	0	0	0	0
TOTAL MHK/MHF/TMH					
FAMILIES	974	1,202	359	96	1,118
PARENTS/CARETAKERS	356	390	135	31	419
CHILDREN	1,726	2,289	637	164	2,097
NEWBORNS					
CHILDREN	268	307	92	17	325
MPW					
MO HEALTHNET FOR PREG WOMEN	96	94	31	6	137
EXTENDED WOMEN'S HEALTH	109	117	_		
EXTERDED WOMEN OTHERETT	103	117	72	10	101
UWHS					
PERSONS	140	151	42	10	156
. Litesine	110	101		10	100
SHOW ME HEALTHY BABIES					
PERSONS	0	1	1	0	2
*** BCCT					
PERSONS	4	2	3	0	15
PRESUMPTIVE ELIGIBILITY PERSONS	0	0	0	0	0
*** PE FOR KIDS	1	0	0	0	0
*** MHCC					
APPLICATIONS RECEIVED	0	1	0	0	3
APPLICATIONS APPROVED	0	0	_		2
APPLICATIONS REJECTED	0	0			1
APPLICATIONS REJECTED  APPLICATIONS PENDING	0	1			
PERSONS	4	7	0		0
I LIVOONO	4	7	0	0	ь
*** REFUGEE					
APPLICATIONS RECEIVED	0	0	0	0	0
APPLICATIONS RECEIVED  APPLICATIONS APPROVED	0	0			0
ALL LIGATIONS AFFINOVED	Ü	U	1 0	1 0	U

	NIVA/	NNA/	NDA/	NDA/	NE
	NW RAY	NW SALINE	NW SULLIVAN	NW WORTH	NE ADAIR
*** REFUGEE (CONTINUED)	IXAT	SALINE	SOLLIVAIN	WORTH	ADAIN
APPLICATIONS REJECTED	0	0	0	0	0
APPLICATIONS PENDING	0	0	0	0	0
CASES	0	0	0	0	0
PERSONS	0	0	0	0	0
TOTAL PAYMENTS	\$0	\$0	\$0	\$0	\$0
TO THE TANKE IT TO	ΨΟ	ΨΟ	ΨΟ	ΨΟ	ΨΟ
*** SSI ONLY					
PERSONS	0	1	0	0	3
*** SSI-SP					
PERSONS	0	0	0	0	1
TOTAL PAYMENTS	0 \$0	\$0	0 \$0	0 \$0	<u> </u>
TOTALTATMENTS	φυ	ΨΟ	φυ	φυ	φυ
*** SP ONLY					
PERSONS	0	0	0	0	1
TOTAL PAYMENTS	\$0	\$0	\$0	\$0	\$54
*** MHABD		_			
APPLICATIONS RECEIVED	42	53	20	4	42
APPLICATIONS APPROVED	13	18	12	2	24
APPLICATIONS REJECTED	24	38	9	3	22
APPLICATIONS PENDING	50	53	18	5	50
BLIND PENSION					
PERSONS	13	12	3	1	19
PAYMENTS	\$9,334	\$8,616	\$2,154	\$718	\$13,642
. , , , , , , , , , , , , , , , , , , ,	ψο,σο τ	ψ0,010	Ψ2,101	ψίιο	ψ10,012
SUPPLEMENTAL AID TO THE BLIND					
PERSONS	2	4	0	0	3
PAYMENTS	\$1,436	\$2,761	\$0	\$0	\$1,959
SPENDDOWN					
PERSONS	77	130	24	6	126
NON-SPENDDOWN					
PERSONS	489	732	208	44	793
TICKET-TO-WORK					
NON-PREMIUM PERSONS	3	1	0	1	1
PREMIUM PERSONS	4	8	2	0	17
NURSING CARE					
TOTAL PERSONS	0	68	25	3	23
RCF-II	0	58	0	3	23
RCF-I	0	9	25	0	0
SNF-ICF	0	1	0	0	0
TOTAL PAYMENTS	\$0	\$21,304	\$5,000	\$1,026	\$6,381
RCF-II	\$0	\$19,108	\$5,000	\$1,026	\$6,381
RCF-I	\$0	\$342	\$0	\$1,020	\$0,381
SNF-ICF	\$0	\$1,854	\$5,000	\$0	\$0
0.11 101	φυ	φ1,004	φ5,000	φυ	ΦΟ
QMB		_			
PERSONS	51	62	16	15	72
SLMB					
PERSONS	85	112	37	12	105
VENDOR					
PERSONS	166	178	109	15	146
I LINOUNG	1001	1/8	109	15	146

	NE	NE	NE	NE	NE
	NE AUDRAIN	NE BOONE	NE CALLAWAY	NE CLARK	NE COLE
*** FAMILY MO HEALTHNET NON-FFM	AGDIVAN	BOONE	O/IEE/W/II	OL/ II (I C	OCEL
APPLICATIONS RECEIVED	38	181	37	8	96
APPLICATIONS APPROVED	17	58	19		
APPLICATIONS REJECTED	8	55	11	3	
APPLICATIONS WITHDRAWN	11	47	15	2	
APPLICATIONS PENDING	41	177	42	11	85
*** FAMILY MO HEALTHNET FFM					
APPLICATIONS RECEIVED	3	16	5	1	10
APPLICATIONS APPROVED	1	8	2	0	0
APPLICATIONS REJECTED	3	10	2	1	5
APPLICATIONS WITHDRAWN	1	12	5	1	6
APPLICATIONS PENDING	3	36	8	1	19
MO HEALTHNET FOR KIDS					
NON-CHIP POVERTY CHILDREN	4 405	0.704	0.04.4	404	0.050
	1,425	6,764	2,214	424	3,259
CHIP NO COST CHILDREN	6	14	0	2	
CHIP PREMIUM CHILDREN	125	679	203	60	308
MO HEALTHNET FOR FAMILIES					
PARENTS/CARETAKERS	415	1,808	673	117	992
CHILDREN	752	3,441	1,117	202	2,058
TRANSITIONAL MO HEALTHNET					
PARENTS/CARETAKERS	0	0	0		
CHILDREN	0	0	0	0	0
TOTAL MHK/MHF/TMH					
FAMILIES	1,255	5,813	1,890	374	2,942
PARENTS/CARETAKERS	415	1,808	673	117	992
CHILDREN	2,308	10,898	3,534	688	5,640
NEWBORNS					
CHILDREN	352	1,647	461	94	775
MPW					
MO HEALTHNET FOR PREG WOMEN	440	F 4.4	400	20	314
EXTENDED WOMEN'S HEALTH	119 156	541 733		30 45	
EXTENDED WOMEN'S HEALTH	156	733	214	45	357
UWHS					
PERSONS	185	1,109	313	49	477
SHOW ME HEALTHY BABIES					
PERSONS	3	58	2	0	15
*** BCCT					
PERSONS	3	12	6	0	14
PRESUMPTIVE ELIGIBILITY PERSONS	0	2	0	0	
*** PE FOR KIDS	3	12	1	0	4
*** MHCC					
APPLICATIONS RECEIVED	0	8	1	0	0
APPLICATIONS APPROVED	0	7	1	0	-
APPLICATIONS REJECTED	0	2	0		
APPLICATIONS PENDING	0	1	0		
PERSONS	3	42	36		
	3	72	30		12
*** REFUGEE					
APPLICATIONS RECEIVED	0	3	0	0	1
APPLICATIONS APPROVED	0	3	0	0	1

	NE	NE	NE	NE	NE
	AUDRAIN	BOONE	CALLAWAY	CLARK	COLE
*** REFUGEE (CONTINUED)					
APPLICATIONS REJECTED	0	0	0	0	0
APPLICATIONS PENDING	0	0	0	0	0
CASES	0	17	0	0	1
PERSONS	0	18	0	0	1
TOTAL PAYMENTS	\$0	\$1,496	\$0	\$0	\$136
*** SSI ONLY					
PERSONS	0	1	0	0	0
LINGONG	<u> </u>	'	0	0	0
*** SSI-SP					
PERSONS	2	0	1	0	0
TOTAL PAYMENTS	\$44	\$0	\$20	\$0	\$0
*** OD ON! V					
*** SP ONLY PERSONS	0	0	0	0	0
TOTAL PAYMENTS	\$0	\$0	\$0	\$0	\$0
TOTALTATMENTO	φυ	ΨΟ	φυ	ΨΟ	ΨΟ
*** MHABD					
APPLICATIONS RECEIVED	55	287	86	13	114
APPLICATIONS APPROVED	25	108	43	4	55
APPLICATIONS REJECTED	43	157	49	12	50
APPLICATIONS PENDING	63	377	111	17	156
BLIND PENSION					
PERSONS	16	53	12	5	42
PAYMENTS	\$11,488	\$38,054	\$8,616	\$3,590	\$30,156
SUPPLEMENTAL AID TO THE BLIND					
PERSONS	6	12	3	0	11
PAYMENTS	\$4,308	\$6,581	\$1,532	\$0	\$6,941
SPENDDOWN					
PERSONS	93	430	98	18	180
NON-SPENDDOWN					
PERSONS	702	3,138	1,025	179	1,466
	. 02	0,100	.,020		.,
TICKET-TO-WORK					
NON-PREMIUM PERSONS	0	10	1	2	2
PREMIUM PERSONS	7	56	12	3	28
NURSING CARE					
TOTAL PERSONS	68	82	80	0	61
RCF-II	54	67	73	0	46
RCF-I	10	10	6	0	15
SNF-ICF	4	5	1	0	0
TOTAL PAYMENTS	\$20,990	\$25,889	\$25,834	\$0	\$17,113
RCF-II	\$17,562	\$21,978	\$24,256	\$0	\$14,297
RCF-I	\$1,368	\$1,851	\$342	\$0	\$0
SNF-ICF	\$2,060	\$2,060	\$1,236	\$0	\$2,816
QMB					
PERSONS	81	275	125	23	141
SLMB					
PERSONS	98	413	175	44	199
VENDOR					
PERSONS	122	413	165	34	292

APPLICATIONS PEROVED  APPLICATIONS REJECTED  APPLICATIONS WITHDRAWN  APPLICATIONS PENDING  ***FAMILY MO HEALTHNET FFM  APPLICATIONS RECEIVED  APPLICATIONS RESERVED  O  1  3  APPLICATIONS APPROVED  O  1  1  2  APPLICATIONS APPROVED  O  1  1  2  APPLICATIONS WITHDRAWN  1  1  1  2  APPLICATIONS PENDING  6  1  3  APPLICATIONS FEEDING  6  1  APPLICATIONS APPROVED  APPLICATIONS APPROVED  APPLICATIONS OF A PLANTING  MO HEALTHNET FOR KIDS  NON-CHIP POVERTY CHILDREN  5  CHIP POVERTY CHILDREN  7  85  42  65  42  49  2.  ***CHILDREN  APPLICATIONS APPROVED  APPLIC		NE	NE	NE	NE	NE
APPLICATIONS RECEIVED  APPLICATIONS PROPROVED  6 2 2 2 8 3  APPLICATIONS REJECTED  4 5 1 2  APPLICATIONS REJECTED  4 4 5 1 2  APPLICATIONS PENDING  17 13 8 6 6  APPLICATIONS PENDING  17 13 8 6 6  APPLICATIONS PENDING  17 13 8 6 6 6  APPLICATIONS PENDING  17 13 8 6 6 6 6  APPLICATIONS PENDING  17 13 8 6 6 6 6 6 6 6 6 6 6 6 6 6 6 6 6 6 6		GASCONADE	HOWARD	KNOX	LEWIS	LINCOLN
APPLICATIONS PROVUED  APPLICATIONS PROCUED  A 5 1 2 APPLICATIONS WITHDRAWN  A 4 4 3 5 5 APPLICATIONS WITHDRAWN  A 6 4 3 5 5 APPLICATIONS PROBING  177 13 8 8 APPLICATIONS PROBING  178 13 8 8 APPLICATIONS PROBING  APPLICATIONS PROBING  APPLICATIONS RECEIVED  A 1 1 1 3 APPLICATIONS RECEIVED  A 1 1 0 0 APPLICATIONS APPROVED  O 1 1 0 0 APPLICATIONS APPROVED  O 1 1 0 0 APPLICATIONS WITHDRAWN  1 1 1 1 2 APPLICATIONS APPROVED  APPLICATIONS WITHDRAWN  1 1 1 1 2 APPLICATIONS APPROVED  APPLICATIONS WITHDRAWN  MO HEALTHNET FOR KIDS  NON-CHIP POWERTY CHILDREN  S30 568 216 503 2,7. CHIP POWERTY CHILDREN  TO 1 1 0 1 1 0 1 1 0 1 1 0 1 1 0 1 1 0 1 1 0 1 1 0 1 1 0 1 1 0 1 1 0 1 1 0 1 1 0 1 1 0 1 1 0 1 1 0 1 1 1 0 1 1 1 0 1 1 1 0 1 1 1 0 1	*** FAMILY MO HEALTHNET NON-FFM					
APPLICATIONS REJECTED  4 5 1 2 APPLICATIONS WITHDRAWN 4 4 4 3 3 5 APPLICATIONS PENDING  17 FAMILY MO HEALTHNET FFM  APPLICATIONS PENDING  17 FAMILY MO HEALTHNET FFM  APPLICATIONS PENDING  17 1 13 8 8 8 8 8 8 8 8 8 8 8 8 8 8 8 8 8	APPLICATIONS RECEIVED	16	11	10	10	59
APPLICATIONS WITHDRAWN APPLICATIONS PROINING T'FAMILY MO HEALTHNET FFM APPLICATIONS RECEIVED APPLICATIONS RECEIVED APPLICATIONS RECEIVED APPLICATIONS REPEDING APPLICATIONS REPEDING APPLICATIONS REPEDING APPLICATIONS REPEDING APPLICATIONS REPEDING BY APPLICATIONS PERMING APPLICATIONS PERMING APPLICATIONS WITHDRAWN A		6		2		21
APPLICATIONS PENDING 17 13 5 6 6 1 4 1	APPLICATIONS REJECTED	4	5	1	2	11
## FAMILY MO HEALTHNET FFM APPLICATIONS RECEIVED 4 1 1 1 3 3 APPLICATIONS RECEIVED 0 1 1 0 0 0 APPLICATIONS RECEIVED 0 1 1 0 0 0 0 APPLICATIONS RECEIVED 0 1 1 0 0 0 3 APPLICATIONS RECEIVED 0 1 1 0 0 3 APPLICATIONS RELECTED 0 0 1 1 0 0 3 APPLICATIONS RELECTED 0 0 1 1 0 0 3 APPLICATIONS RELECTED 0 0 1 1 0 0 3 APPLICATIONS RELECTED 0 0 1 1 0 0 3 APPLICATIONS PENDING 6 1 1 0 0 3 APPLICATIONS PENDING 6 1 1 0 0 3 APPLICATIONS PENDING 6 1 1 0 0 3 APPLICATIONS PENDING 7 0 0 1 1 0 1 1 0 0 1 1 0 0 1 1 0 0 1 1 0 0 1 1 0 0 1 1 0 0 1 1 0 0 1 1 0 0 1 1 0 0 1 1 0 0 1 1 0 0 1 1 0 0 1 1 0 0 1 1 0 0 1 1 0 0 1 1 0 0 1 0				3		16
APPLICATIONS RECEIVED  APPLICATIONS APPROVED  APPLICATIONS APPROVED  O  APPLICATIONS REJECTED  O  APPLICATIONS WITHDRAWN  1  1  1  1  2  APPLICATIONS WITHDRAWN  1  1  1  1  2  APPLICATIONS STEMING  6  1  0  3  MO HEALTHNET FOR KIDS  NON-CHIP POVERTY CHILDREN  S30  558  216  503  2,7.  CHIP NO COST CHILDREN  3  1  0  1  CHIP PREMIUM CHILDREN  72  85  42  49  2.  MO HEALTHNET FOR FAMILIES  PARENTSICARETAKERS  CHILDREN  328  216  64  113  98  APPLICATIONS APPROVED  APPLICATIONS  TRANSITIONAL MO HEALTHNET  PARENTSICARETAKERS  O  O  O  O  TOTAL MHKMMFFTMH  FAMILIES  FARENTSICARETAKERS  O  O  O  O  TOTAL MHKMMFFTMH  FAMILIES  APPLICATIONS  CHILDREN  1,231  860  322  739  4,69  NEWBORNS  CHILDREN  188  117  41  104  61  MPW  MPW  MPW  MPW  MPW  MPW  MPW  MP	APPLICATIONS PENDING	17	13	8	8	64
APPLICATIONS RECEIVED  APPLICATIONS APPROVED  APPLICATIONS APPROVED  O  APPLICATIONS REJECTED  O  APPLICATIONS WITHDRAWN  1  1  1  1  2  APPLICATIONS WITHDRAWN  1  1  1  1  2  APPLICATIONS STEMING  6  1  0  3  MO HEALTHNET FOR KIDS  NON-CHIP POVERTY CHILDREN  S30  558  216  503  2,7.  CHIP NO COST CHILDREN  3  1  0  1  CHIP PREMIUM CHILDREN  72  85  42  49  2.  MO HEALTHNET FOR FAMILIES  PARENTSICARETAKERS  CHILDREN  328  216  64  113  98  APPLICATIONS APPROVED  APPLICATIONS  TRANSITIONAL MO HEALTHNET  PARENTSICARETAKERS  O  O  O  O  TOTAL MHKMMFFTMH  FAMILIES  FARENTSICARETAKERS  O  O  O  O  TOTAL MHKMMFFTMH  FAMILIES  APPLICATIONS  CHILDREN  1,231  860  322  739  4,69  NEWBORNS  CHILDREN  188  117  41  104  61  MPW  MPW  MPW  MPW  MPW  MPW  MPW  MP						
APPLICATIONS APPROVED  APPLICATIONS WITHDRAWN  1 1 1 1 2  APPLICATIONS WITHDRAWN  1 1 0 1 1  CHILDREN  3 1 1 0 1 1  CHILDREN  7 2 85 42 49 2.2  APPLICATIONS WITHDRAWN  1 2 85 42 49 2.2  APPLICATIONS WITHDRAWN  2 2 49 2.2  APPLICATIONS WITHDRAWN  3 1 0 1 1  CHILDREN  3 2 2 16 64 113 99  46 113 99  46 113 99  47 APPLICATIONS WITHDRAWN  48 APPLICATIONS WITHDRAWN  49 APPLICATIONS WITHDRAWN  40 0 0 0 0 0  APPLICATIONS WITHDRAWN  41 10 4 88  APPLICATIONS WITHDRAWN  41 10 4 88  APPLICATIONS WITHDRAWN  42 APPLICATIONS WITHDRAWN  43 APPLICATIONS WITHDRAWN  44 10 4 88  APPLICATIONS WITHDRAWN  45 32 22 36 22  46 22  47 APPLICATIONS WITHDRAWN  40 APPLICATIONS PERG WOMEN  45 32 22 36  22 36 22  48 APPLICATIONS WITHDRAWN  41 10 4 88  APPLICATIONS PERG WOMEN  45 32 22 36  20 0 0 0 0 0 0 0 0 0 0 0 0 0 0 0 0 0 0						
APPLICATIONS REJECTED 0 1 1 1 2 APPLICATIONS WITHDRAWN 1 1 1 1 2 APPLICATIONS WITHDRAWN 1 1 1 1 2 APPLICATIONS PENDING 6 1 1 0 3 3 APPLICATIONS PENDING 7 1 0 1 0 1 1 0 1 1 0 1 1 0 1 1 0 1 1 0 1 1 0 1 1 0 1 0 1 0 1 1 0 1 0 1 1 0 1 1 0 1 1 0 1 0 1 0 1 0 1 1 0 1 1 0 1 0 1 0 1 0 1 1 0 1 0 1 1 0 1 1 0 1						3
APPLICATIONS WITHDRAWN 1 1 1 1 2 2 APPLICATIONS PENDING 6 1 1 0 3 3 APPLICATIONS PENDING 6 1 1 0 1 1 APPLICATIONS APPLICATIONS APPROVED 1 1 1 1 1 1 1 1 1 1 1 1 1 1 1 1 1 1 1						
APPLICATIONS PENDING  MO HEALTHNET FOR KIDS  NON-CHIP POVERTY CHILDREN  830 558 216 503 2.77  CHIP PREMIUM CHILDREN  3 1 1 0 1 1  CHIP PREMIUM CHILDREN  72 85 42 49 2.  MO HEALTHNET FOR FAMILIES  MO HEALTHNET FOR FAMILIES  PARENTS/CARETAKERS  CHILDREN  326 216 64 186 1.6.  TRANSITIONAL MO HEALTHNET  PARENTS/CARETAKERS  0 0 0 0 0  CHILDREN  TOTAL MHK/MHFTMH  FAMILIES  S32 454 161 409 2.44  PARENTS/CARETAKERS  0 0 0 0 0 0  CHILDREN  NEWBORNS  CHILDREN  1.231 860 322 739 4.6.  NEWBORNS  CHILDREN  1.88 117 41 104 6.6.  NPW  MO HEALTHNET FOR PREG WOMEN  45 32 22 36 2.  EXTENDED WOMENS HEALTH  80 64 19 60 2.  SHENDEN SHEALTH  80 64 19 60 2.  WWHS  PERSONS  1 0 0 0 0 0 0   **PERSONS  1 1 3 2 0  PRESUMETIVE ELIGIBILITY PERSONS  0 0 0 0 0 0 0   **PERSONS  1 1 1 3 2 2  PRESUMETIVE ELIGIBILITY PERSONS  0 0 0 0 0 0 0   **PERSONS SHENDING  0 0 0 0 0 0  APPLICATIONS REJECTED  0 0 0 0 0 0  APPLICATIONS REJECTED  0 0 0 0 0 0   **PERSONS 2 0 0 0 0 0 0  APPLICATIONS REJECTED  0 0 0 0 0 0   ***REFUGEE		_				
NON-CHIP POVERTY CHILDREN   830   558   216   503   2,7;						
NON-CHIP POVERTY CHILDREN   830   558   216   503   2.77	APPLICATIONS PENDING	6	1	0	3	7
NON-CHIP POVERTY CHILDREN   830   558   216   503   2.77	MO HEALTHNET FOR KIDS					
CHIP PN COST CHILDREN 3 1 1 0 1 1 CHIP PREMIUM CHILDREN 72 86 42 49 2.  MO HEALTHNET FOR FAMILIES		830	558	216	503	2,728
CHIP PREMIUM CHILDREN   72						15
MO   HEALTHNET FOR FAMILIES			·			241
PARENTS/CARETAKERS	9. m. 1 (2. m. 9. m. 2. m. 2. t. 2.	,,,		12	- 10	211
CHILDREN   326	MO HEALTHNET FOR FAMILIES					
TRANSITIONAL MO HEALTHNET	PARENTS/CARETAKERS	205	99	46	113	929
PARENTS/CARETAKERS 0 0 0 0 0 0 0 0 0 0 0 0 0 0 0 0 0 0 0	CHILDREN	326	216	64	186	1,679
PARENTS/CARETAKERS 0 0 0 0 0 0 0 0 0 0 0 0 0 0 0 0 0 0 0						
CHILDREN	TRANSITIONAL MO HEALTHNET					
TOTAL MHK/MHF/TMH FAMILIES	PARENTS/CARETAKERS	0	0	0	0	0
FAMILIES 632 454 161 409 2.44 PARENTS/CARETAKERS 205 99 46 113 93 CHILDREN 1,231 860 322 739 4.66  NEWBORNS	CHILDREN	0	0	0	0	0
FAMILIES 632 454 161 409 2.44 PARENTS/CARETAKERS 205 99 46 113 93 CHILDREN 1,231 860 322 739 4.66  NEWBORNS						
PARENTS/CARETAKERS 205 99 46 113 99 CHILDREN 1,231 860 322 739 4,66  NEWBORNS CHILDREN 168 117 41 104 68  MPW MO HEALTHNET FOR PREG WOMEN 45 32 22 36 23 EXTENDED WOMEN'S HEALTH 80 64 19 60 29  UWHS PERSONS 97 81 14 53 33  SHOW ME HEALTHY BABIES PERSONS 1 0 0 0 0  *** BCCT PERSONS 1 1 1 3 2 2 PRESUMPTIVE ELIGIBILITY PERSONS 0 0 0 0 0  *** PERSONS 1 1 1 3 2 2 PRESUMPTIVE ELIGIBILITY PERSONS 0 0 0 0 0 0  *** PERSONS 0 0 0 0 0 0 0 0 0 0 0 0 0 0 0 0 0 0 0						
CHILDREN						2,468
NEWBORNS						929
CHILDREN	CHILDREN	1,231	860	322	739	4,663
CHILDREN	NEWPODNS					
MPW		169	117	/11	104	651
MO HEALTHNET FOR PREG WOMEN	CHIEDREN	100	117	41	104	651
MO HEALTHNET FOR PREG WOMEN	MPW					
EXTENDED WOMEN'S HEALTH 80 64 19 60 29  UWHS  PERSONS 97 81 14 53 33  SHOW ME HEALTHY BABIES  PERSONS 1 0 0 0 0 0  **** BCCT  PERSONS 1 1 1 3 2 2  PRESUMPTIVE ELIGIBILITY PERSONS 0 0 0 0 0  **** PE FOR KIDS 0 0 0 0 0 0  **** PEFOR KIDS 0 0 0 0 0 0 0 0 0 0 0 0 0 0 0 0 0 0 0		45	32	22	36	235
PERSONS   97   81   14   53   33   35	EXTENDED WOMEN'S HEALTH					
PERSONS   97   81   14   53   33   35						
SHOW ME HEALTHY BABIES	UWHS					
PERSONS 1 0 0 0 0 0 0 0 0 0 0 0 0 0 0 0 0 0 0	PERSONS	97	81	14	53	371
PERSONS 1 0 0 0 0 0 0 0 0 0 0 0 0 0 0 0 0 0 0						
**** BCCT PERSONS 1 1 1 3 2 PRESUMPTIVE ELIGIBILITY PERSONS 0 0 0 0  **** PE FOR KIDS 0 0 0 0  **** MHCC APPLICATIONS RECEIVED 0 0 0 0 0 APPLICATIONS APPROVED 0 0 0 0 0 APPLICATIONS REJECTED 0 0 0 0 0 APPLICATIONS PENDING 0 0 0 1 0  **** REFUGEE						
PERSONS         1         1         3         2           PRESUMPTIVE ELIGIBILITY PERSONS         0         0         0         0           **** PE FOR KIDS         0         0         0         0           **** MHCC         0         0         0         0           APPLICATIONS RECEIVED         0         0         0         0           APPLICATIONS APPROVED         0         0         0         0           APPLICATIONS REJECTED         0         0         0         0           APPLICATIONS PENDING         0         0         1         0           PERSONS         2         0         0         1         0           **** REFUGEE         **** REFUGEE         ****         ****         ****         *****         *****         ****         *****         *	PERSONS	1	0	0	0	1
PERSONS         1         1         3         2           PRESUMPTIVE ELIGIBILITY PERSONS         0         0         0         0           **** PE FOR KIDS         0         0         0         0           **** MHCC         0         0         0         0           APPLICATIONS RECEIVED         0         0         0         0           APPLICATIONS APPROVED         0         0         0         0           APPLICATIONS REJECTED         0         0         0         0           APPLICATIONS PENDING         0         0         1         0           PERSONS         2         0         0         1         0           **** REFUGEE         **** REFUGEE         ****         ****         ****         *****         *****         ****         *****         *						
PRESUMPTIVE ELIGIBILITY PERSONS 0 0 0 0 0 0 0 0 0 0 0 0 0 0 0 0 0 0 0						_
*** PE FOR KIDS  0 0 0 0  *** MHCC  APPLICATIONS RECEIVED 0 0 0 0 0  APPLICATIONS APPROVED 0 0 0 0 0  APPLICATIONS REJECTED 0 0 0 0 0  APPLICATIONS PENDING 0 0 1 0  PERSONS 2 0 0 1 : ::** REFUGEE		·				9
*** MHCC  APPLICATIONS RECEIVED  O  APPLICATIONS APPROVED  O  APPLICATIONS REJECTED  O  APPLICATIONS PENDING  O  PERSONS  D  *** REFUGEE	PRESUMPTIVE ELIGIBILITY PERSONS	0	0	0	0	0
*** MHCC  APPLICATIONS RECEIVED  O  O  O  O  O  APPLICATIONS APPROVED  O  O  O  O  APPLICATIONS REJECTED  O  O  O  O  O  APPLICATIONS PENDING  O  O  THE COMMENT OF THE COM	*** BE FOR KIDS	0	0	0	0	0
APPLICATIONS RECEIVED 0 0 0 0 0 0 APPLICATIONS APPROVED 0 0 0 0 0 0 0 0 0 0 0 0 0 0 0 0 0 0 0	FE FOR RIDS	0	0	0	U	0
APPLICATIONS RECEIVED 0 0 0 0 0 0 APPLICATIONS APPROVED 0 0 0 0 0 0 0 0 0 0 0 0 0 0 0 0 0 0 0	*** MHCC					
APPLICATIONS APPROVED 0 0 0 0 0 0 APPLICATIONS REJECTED 0 0 0 0 0 0 0 APPLICATIONS PENDING 0 0 1 0 0 0 0 0 0 0 0 0 0 0 0 0 0 0 0		0	0	0	0	2
APPLICATIONS REJECTED         0         0         0         0           APPLICATIONS PENDING         0         0         1         0           PERSONS         2         0         0         1         3           **** REFUGEE         <	<u> </u>					
APPLICATIONS PENDING 0 0 1 0 PERSONS 2 0 0 1 : :						0
PERSONS 2 0 0 1 3 3 4 4 4 4 4 4 4 4 4 4 4 4 4 4 4 4 4	<u> </u>					
*** REFUGEE						31
			Ŭ	<u> </u>		3.
APPLICATIONS RECEIVED 0 0 0	*** REFUGEE					
,	APPLICATIONS RECEIVED	0	0	0	0	0
APPLICATIONS APPROVED 0 0 0						

#*** REFUGE (CONTINUED) #************************************		NE	NE	NE	NE	NE
**** REPUBLE (CONTINUED)						
APPLICATIONS PENDING  O  O  O  O  O  O  O  O  O  O  O  O  O	*** REFUGEE (CONTINUED)					
CASES	APPLICATIONS REJECTED	0	0	0	0	0
DERSONS	APPLICATIONS PENDING	0	0	0	0	0
TOTAL PAYMENTS \$0 \$0 \$0 \$0 \$0 \$0 \$0 \$0 \$0 \$0 \$0 \$0 \$0	CASES	0	0	0	0	0
**************************************	PERSONS	0	0	0	0	0
PERSONS 2 1 1 0 0 0	TOTAL PAYMENTS	\$0	\$0	\$0	\$0	\$0
PERSONS 2 1 1 0 0 0						
*** SSI-SP PERSONS 0 0 0 0 0 0 PERSONS 0 0 0 0 0 0  ***SPONLY PERSONS 0 0 0 0 0 0 0  ***TOTAL PAYMENTS	*** SSI ONLY					
PERSONS O O O O O O O O O O O O O O O O O O	PERSONS	2	1	0	0	2
PERSONS O O O O O O O O O O O O O O O O O O						
TOTAL PAYMENTS \$0 \$0 \$0 \$0 \$0 \$0 \$0 \$0 \$0 \$0 \$0 \$0 \$0						
**************************************						7
PERSONS O O O O O O O O O O O O O O O O O O	TOTAL PAYMENTS	\$0	\$0	\$0	\$0	\$526
PERSONS O O O O O O O O O O O O O O O O O O	*** 00 011 /					
TOTAL PAYMENTS \$0 \$0 \$0 \$0 \$0 \$50 \$50 \$50 \$50 \$50 \$50						
*** **** MHABD						1
APPLICATIONS RECEIVED 23 111 6 21 8: APPLICATIONS APPROVED 15 4 5 9 3: APPLICATIONS REJECTED 15 9 3 8 44 APPLICATIONS REJECTED 15 9 3 8 44 APPLICATIONS REJECTED 15 9 3 8 44 APPLICATIONS PENDING 31 21 8 25 100  BLIND PENSION	TOTAL PAYMENTS	\$0	\$0	\$0	\$0	\$58
APPLICATIONS RECEIVED 23 111 6 21 8: APPLICATIONS APPROVED 15 4 5 9 3: APPLICATIONS REJECTED 15 9 3 8 44 APPLICATIONS REJECTED 15 9 3 8 44 APPLICATIONS REJECTED 15 9 3 8 44 APPLICATIONS PENDING 31 21 8 25 100  BLIND PENSION	*** MHARD					
APPLICATIONS APPROVED 15 4 5 9 3 APPLICATIONS REJECTED 13 9 3 8 4 44 APPLICATIONS PRODING 31 21 8 25 100 BLIND PENSION		22	4.4	6	24	മാ
APPLICATIONS REJECTED 13 9 3 8 44 APPLICATIONS PENDING 31 21 8 25 100 BLIND PENSION  PERSONS 5 7 1 3 1 3 14 PAYMENTS \$3,590 \$5,026 \$718 \$2,154 \$11,48  SUPPLEMENTAL AID TO THE BLIND PERSONS 3 0 0 0 0 0 \$2,04  PAYMENTS \$1,101 \$0 \$0 \$0 \$0 \$2,04  SPENDDOWN PERSONS 42 34 9 28 13  NON-SPENDOWN PERSONS 42 34 9 28 13  NON-SPENDOWN PERSONS 366 293 97 229 1,08  TICKET-TO-WORK NON-PREMIUM PERSONS 0 1 0 1 0 1 60 PREMIUM PERSONS 0 2 0 0 2 11  NURSING CARE TOTAL PERSONS 12 46 2 18  RCF-II 4 39 44 1 99 RCF-I 8 2 1 1 1 8. SMF-ICF 0 1 1 0 1 1 99 RCF-II 9 1 1 0 1 1 99 RCF-II 9 1 1 0 1 1 99 RCF-II 1 1 1 1 1 1 1 1 1 1 1 1 1 1 1 1 1 1						
APPLICATIONS PENDING 31 21 8 25 100  BLIND PENSION						
BLIND PENSION   FERSONS   5   7   1   3   11   1   3   11   1   1   3   11   1						
PERSONS         5         7         1         3         11           PAYMENTS         \$3,590         \$5,026         \$718         \$2,154         \$11,481           SUPPLEMENTAL AID TO THE BLIND         9         0         0         0         0           PERSONS         3         0         0         0         0         42,04           SPENDDOWN         9         28         133         132         133         134         9         28         133           NON-SPENDOWN         9         28         133         134         9         28         133           TICKET-TO-WORK         10         1         0         1         1         1         1         1         1         1         1         1         1         1         1         1         1         1         1         1	ALL FICATIONS I ENDING	31	21	0	25	102
PERSONS         5         7         1         3         11           PAYMENTS         \$3,590         \$5,026         \$718         \$2,154         \$11,481           SUPPLEMENTAL AID TO THE BLIND         9         0         0         0         0           PERSONS         3         0         0         0         0         42,04           SPENDDOWN         9         28         133         132         133         134         9         28         133           NON-SPENDOWN         9         28         133         134         9         28         133           TICKET-TO-WORK         10         1         0         1         1         1         1         1         1         1         1         1         1         1         1         1         1         1         1         1	BLIND PENSION					
PAYMENTS   \$3,590   \$5,026   \$718   \$2,154   \$11,481		5	7	1	3	16
SUPPLEMENTAL AID TO THE BLIND   PERSONS   3   0   0   0   0   0   0   0   0   0		-				
PERSONS 3 0 0 0 0 0 0 2 2 13 14 1 1 1 1 1 1 1 1 1 1 1 1 1 1 1 1 1	. , , , , , , , , , , , , , , , , , , ,	ψ0,000	ψ0,020	ψ/ 10	Ψ2,101	ψ11,100
PAYMENTS \$1,101 \$0 \$0 \$0 \$0 \$2,04  SPENDDOWN  PERSONS 42 34 9 28 13:  NON-SPENDDOWN  PERSONS 366 293 97 229 1,08:  TICKET-TO-WORK  NON-PREMIUM PERSONS 0 1 0 1 0 1 6  PREMIUM PERSONS 2 0 0 0 2 11:  NURSING CARE  TOTAL PERSONS 12 42 46 2 18:  RCF-II 4 39 44 1 1 99:  RCF-II 4 39 44 1 1 99:  SNF-ICF 0 1 1 1 8:  SNF-ICF 0 5 13,428 \$15,546 \$548 \$46,55:  RCF-II \$1,295 \$12,701 \$14,998 \$342 \$30,166  RCF-II \$0 \$342 \$342 \$30 \$344  SNF-ICF \$1,582 \$385 \$206 \$206 \$16,04   CMB  PERSONS 42 30 16 20 12:  SLMB  PERSONS 84 45 27 37 22:  VENDOR	SUPPLEMENTAL AID TO THE BLIND					
SPENDDOWN	PERSONS	3	0	0	0	4
SPENDDOWN	PAYMENTS	\$1,101	\$0	\$0	\$0	\$2,041
PERSONS						, ,
NON-SPENDDOWN PERSONS 366 293 97 229 1,081  TICKET-TO-WORK NON-PREMIUM PERSONS 0 1 0 1 0 1 0 1 0 1 0 0 1 1 0 0 1 1 0 0 0 1 1 0 0 0 1 1 0	SPENDDOWN					
PERSONS   366   293   97   229   1,088	PERSONS	42	34	9	28	135
PERSONS   366   293   97   229   1,088						
TICKET-TO-WORK  NON-PREMIUM PERSONS  0 1 0 0 1 6  PREMIUM PERSONS  2 0 0 0 2 11  NURSING CARE  TOTAL PERSONS  12 42 46 2 188  RCF-II 4 39 44 1 1 99  RCF-I 8 2 1 1 1 88  SNF-ICF 0 1 1 1 0 1 0 1  TOTAL PAYMENTS \$2,877 \$13,428 \$15,546 \$548 \$46,55:  RCF-II \$1,295 \$12,701 \$14,998 \$342 \$30,16:  RCF-I \$0 \$342 \$342 \$30 \$16.04:  SNF-ICF \$1,582 \$385 \$206 \$206 \$16,04:  SNF-ICF \$1,582 \$385 \$206 \$206 \$16,04:  SLMB  PERSONS 42 30 16 20 12:  SLMB  PERSONS 84 45 27 37 22:  VENDOR	NON-SPENDDOWN					
NON-PREMIUM PERSONS 0 1 0 1 0 1 0 1 0 1 0 0 1 0 0 1 0	PERSONS	366	293	97	229	1,088
NON-PREMIUM PERSONS 0 1 0 1 0 1 0 1 0 1 0 0 1 0 0 1 0						
PREMIUM PERSONS   2	TICKET-TO-WORK					
NURSING CARE  TOTAL PERSONS  12 42 46 2 186  RCF-II 4 39 44 1 996  RCF-I 8 2 1 1 1 1 885  SNF-ICF 0 1 1 1 0 0  TOTAL PAYMENTS \$2,877 \$13,428 \$15,546 \$548 \$46,555  RCF-II \$1,295 \$12,701 \$14,998 \$342 \$30,166  RCF-I \$0 \$342 \$342 \$0 \$344  SNF-ICF \$1,582 \$385 \$206 \$206 \$16,045  QMB  PERSONS 42 30 16 20 129  SLMB  PERSONS 84 45 27 37 229  VENDOR	NON-PREMIUM PERSONS			0		6
TOTAL PERSONS  12 42 46 2 188 RCF-II 4 39 44 1 99 RCF-I 8 8 2 1 1 1 8 SNF-ICF 0 1 1 1 0 TOTAL PAYMENTS \$2,877 \$13,428 \$15,546 \$548 \$46,555 RCF-II \$1,295 \$12,701 \$14,998 \$342 \$30,166 RCF-I \$0 \$342 \$342 \$0 \$3442 \$NF-ICF \$1,582 \$385 \$206 \$206 \$16,045   CMB PERSONS 42 30 16 20 125  VENDOR	PREMIUM PERSONS	2	0	0	2	10
TOTAL PERSONS  12 42 46 2 188 RCF-II 4 39 44 1 99 RCF-I 8 8 2 1 1 1 8 SNF-ICF 0 1 1 1 0 TOTAL PAYMENTS \$2,877 \$13,428 \$15,546 \$548 \$46,555 RCF-II \$1,295 \$12,701 \$14,998 \$342 \$30,166 RCF-I \$0 \$342 \$342 \$0 \$3442 \$NF-ICF \$1,582 \$385 \$206 \$206 \$16,045   CMB PERSONS 42 30 16 20 125  VENDOR						
RCF-II       4       39       44       1       99         RCF-I       8       2       1       1       8         SNF-ICF       0       1       1       0       0         TOTAL PAYMENTS       \$2,877       \$13,428       \$15,546       \$548       \$46,555         RCF-II       \$1,295       \$12,701       \$14,998       \$342       \$30,164         RCF-I       \$0       \$342       \$342       \$0       \$342         SNF-ICF       \$1,582       \$385       \$206       \$206       \$16,047         QMB       9       9       9       1       1       1       1       1       1       1       1       1       1       1       1       0       1       1       1       0       1       1       1       0       1       1       1       0       0       1       1       1       0       0       1       1       1       1       0       1						
RCF-I     8     2     1     1     8       SNF-ICF     0     1     1     0       TOTAL PAYMENTS     \$2,877     \$13,428     \$15,546     \$548     \$46,557       RCF-II     \$1,295     \$12,701     \$14,998     \$342     \$30,164       RCF-I     \$0     \$342     \$342     \$0     \$342       SNF-ICF     \$1,582     \$385     \$206     \$206     \$16,047       QMB     20     \$125       SLMB     20     \$125       VENDOR     84     45     27     37     \$225       VENDOR     20     \$100 <td< td=""><td></td><td></td><td></td><td></td><td></td><td>180</td></td<>						180
SNF-ICF         0         1         1         0           TOTAL PAYMENTS         \$2,877         \$13,428         \$15,546         \$548         \$46,555           RCF-II         \$1,295         \$12,701         \$14,998         \$342         \$30,16           RCF-I         \$0         \$342         \$342         \$0         \$345           SNF-ICF         \$1,582         \$385         \$206         \$206         \$16,045           QMB         PERSONS         42         30         16         20         125           SLMB         PERSONS         84         45         27         37         225           VENDOR         VENDOR         84         45         27         37         225						96
TOTAL PAYMENTS         \$2,877         \$13,428         \$15,546         \$548         \$46,555           RCF-II         \$1,295         \$12,701         \$14,998         \$342         \$30,164           RCF-I         \$0         \$342         \$342         \$0         \$345           SNF-ICF         \$1,582         \$385         \$206         \$206         \$16,045           QMB         PERSONS         42         30         16         20         125           SLMB         PERSONS         84         45         27         37         225           VENDOR         VENDOR         84         45         27         37         225						83
RCF-II \$1,295 \$12,701 \$14,998 \$342 \$30,164 RCF-I \$0 \$342 \$3342 \$0 \$342 \$342 \$0 \$342 \$0 \$342 \$0 \$342 \$0 \$342 \$0 \$0 \$342 \$0 \$0 \$342 \$0 \$0 \$0 \$0 \$0 \$0 \$0 \$0 \$0 \$0 \$0 \$0 \$0			-			1 040.550
RCF-I \$0 \$342 \$342 \$0 \$342 SNF-ICF \$1,582 \$385 \$206 \$206 \$16,047 QMB PERSONS 42 30 16 20 125 SLMB PERSONS 84 45 27 37 225 VENDOR			. ,		·	. ,
SNF-ICF         \$1,582         \$385         \$206         \$206         \$16,04           QMB         PERSONS         42         30         16         20         12           SLMB         PERSONS         84         45         27         37         22           VENDOR         VENDOR         20         \$16         \$20						
QMB         PERSONS         42         30         16         20         12           SLMB         PERSONS         84         45         27         37         22           VENDOR         VENDOR         Image: Control of the co		· ·		·		
PERSONS 42 30 16 20 129  SLMB  PERSONS 84 45 27 37 229  VENDOR	O(4) -1O1	\$1,582	<b>\$365</b>	\$∠∪6	\$206	φ10,047
PERSONS 42 30 16 20 129  SLMB  PERSONS 84 45 27 37 229  VENDOR	OMB					
SLMB         PERSONS         84         45         27         37         22!           VENDOR         Image: Control of the control of		12	30	16	20	125
PERSONS         84         45         27         37         225           VENDOR         Image: Control of the co	1 21.00110	42	30	10	20	125
PERSONS         84         45         27         37         225           VENDOR         Image: Control of the co	SLMB					
VENDOR VENDOR		84	45	27	37	225
		04	-10	21	- 31	223
	VENDOR					
. = 1,000,100	PERSONS	154	70	21	102	259

	NE	NE	NE	NE	NE
	MACON	MARION	MONITEAU	MONROE	MONTGOMERY
*** FAMILY MO HEALTHNET NON-FFM					
APPLICATIONS RECEIVED	10	37	23	8	
APPLICATIONS APPROVED	5	13	10		
APPLICATIONS REJECTED	3	11	6		2
APPLICATIONS WITHDRAWN	7	16	12	2	
APPLICATIONS PENDING	11	39	17	8	18
*** FAMILY MO HEALTHNET FFM					
APPLICATIONS RECEIVED	4	3	1	1	1
APPLICATIONS APPROVED	0	1		1	·
APPLICATIONS REJECTED	1	2		1	1
APPLICATIONS WITHDRAWN	1	3			1
APPLICATIONS PENDING	5	8		4	3
74 T EIGHTIONG T ENDING	<u> </u>	0			9
MO HEALTHNET FOR KIDS					
NON-CHIP POVERTY CHILDREN	873	1,846	848	441	651
CHIP NO COST CHILDREN	3	9	4	2	0
CHIP PREMIUM CHILDREN	116	142	82	53	70
MO HEALTHNET FOR FAMILIES					
PARENTS/CARETAKERS	191	479	191	122	208
CHILDREN	349	872	334	232	379
TRANSITIONAL MO HEALTHNET					
PARENTS/CARETAKERS	0	0	0	0	0
CHILDREN	0	0			
CHEDICEN	0	0	0	0	0
TOTAL MHK/MHF/TMH					
FAMILIES	708	1,544	648	405	578
PARENTS/CARETAKERS	191	479	191	122	208
CHILDREN	1,341	2,869	1,268	728	1,100
NEWBORNS					
CHILDREN	173	432	150	115	136
MPW					
MO HEALTHNET FOR PREG WOMEN	63	166	47	47	46
EXTENDED WOMEN'S HEALTH	95	209		60	
UWHS					
PERSONS	109	278	80	58	81
SHOW ME HEALTHY BABIES	0	4	0	0	0
PERSONS	0	4	0	0	0
*** BCCT					
PERSONS	1	12	5	3	1
PRESUMPTIVE ELIGIBILITY PERSONS	0	2		0	
*** PE FOR KIDS	0	2	2	0	0
*** MHCC					
APPLICATIONS RECEIVED	0	0	0	0	1
APPLICATIONS APPROVED	0	0		_	
APPLICATIONS REJECTED	0	0			
APPLICATIONS PENDING	0	0			
PERSONS	4	4		0	
*** REFUGEE					
APPLICATIONS RECEIVED	0	0	0	0	
APPLICATIONS APPROVED	0	0	0	0	0

	NE	NE	NE	NE	NE
	NE MACON	NE MARION	NE MONITEAU	NE MONROE	NE MONTGOMERY
*** REFUGEE (CONTINUED)	IVIACON	WARION	MONITEAU	MONROE	MONTGOMERY
APPLICATIONS REJECTED	0	0	0	0	0
APPLICATIONS PENDING	0	0	0	0	0
CASES	0	0	0	0	0
PERSONS	0	0	0	0	0
TOTAL PAYMENTS	\$0	\$0	\$0	\$0	\$0
TOTALTATMENTO	ΨΟ	ΨΟ	ψΟ	ΨΟ	ΨΟ
*** SSI ONLY					
PERSONS	0	3	0	0	1
*** SSI-SP					
PERSONS	0	2	0	0	0
TOTAL PAYMENTS	\$0	\$126	\$0	\$0	\$0
*** SP ONLY PERSONS	0	4	0	0	٥
TOTAL PAYMENTS	0 \$0	1 \$67	0 \$0	0 \$0	0 \$0
10 METATIMENTO	ΨΟ	φοτ	ΨΟ	ΨΟ	ΨΟ
*** MHABD					
APPLICATIONS RECEIVED	41	69	28	23	23
APPLICATIONS APPROVED	15	35	6	7	11
APPLICATIONS REJECTED	23	41	16	10	21
APPLICATIONS PENDING	38	72	42	23	25
BLIND PENSION					
PERSONS	9	14	1	5	8
PAYMENTS	\$6,462	\$10,052	\$718	\$3,590	\$5,744
TATMENTO	φ0,402	\$10,032	φ/10	φ3,390	φ5,744
SUPPLEMENTAL AID TO THE BLIND					
PERSONS	3	5	1	2	4
PAYMENTS	\$2,154	\$3,331	\$718	\$1,436	\$2,603
ODENID OWN					
SPENDDOWN					
PERSONS	59	119	39	33	41
NON-SPENDDOWN					
PERSONS	405	1,096	294	206	370
TICKET-TO-WORK					
NON-PREMIUM PERSONS	4	1	1	0	0
PREMIUM PERSONS	4 10	23	<u> </u>	3	0
I KENNOW I EKOONO	10	25	1	3	0
NURSING CARE					
TOTAL PERSONS	2	158	9	41	2
RCF-II	0	120	2	11	1
RCF-I	2	37	7	30	1
SNF-ICF	0	1	0	0	0
TOTAL PAYMENTS	\$412	\$47,294	\$2,126	\$9,767	\$548
RCF-II	\$0	\$40,017	\$684	\$3,587	\$342
RCF-I	\$0	\$342	\$0	\$0	\$0
SNF-ICF	\$412	\$6,935	\$1,442	\$6,180	\$206
QMB					
PERSONS	34	79	33	30	44
	34	73	33	30	77
SLMB					
PERSONS	75	157	46	41	79
VENDOD					
VENDOR DEDECONS	440	407	20	20	400
PERSONS	143	437	93	62	183

	NE	NE	NE	NE	NE
	OSAGE	PIKE	RALLS	RANDOLPH	SCHUYLER
*** FAMILY MO HEALTHNET NON-FFM	00.102	,			00/10/12//
APPLICATIONS RECEIVED	14	19	10	31	3
APPLICATIONS APPROVED	4	11	6	11	4
APPLICATIONS REJECTED	2	5	6	9	1
APPLICATIONS WITHDRAWN	4	7	2	16	1
APPLICATIONS PENDING	16	19	9	39	4
*** FAMILY MO HEALTHNET FFM					
APPLICATIONS RECEIVED	3	5	2	2	
APPLICATIONS APPROVED	0	1	0		0
APPLICATIONS REJECTED	2	1	0		1
APPLICATIONS WITHDRAWN	2	3	1	2	
APPLICATIONS PENDING	6	8	3	5	1
MO HEALTHNET FOR KIDS					
NON-CHIP POVERTY CHILDREN	405	1,040	423	1,627	279
CHIP NO COST CHILDREN	3	3	0	3	
CHIP PREMIUM CHILDREN	46	89	58		
	40	33	30	170	23
MO HEALTHNET FOR FAMILIES					
PARENTS/CARETAKERS	97	264	97	474	76
CHILDREN	183	435	179	820	139
TRANSITIONAL MO HEALTHNET					
PARENTS/CARETAKERS	0	0	0		0
CHILDREN	0	0	0	0	0
TOTAL MHK/MHF/TMH					
FAMILIES	344	832	359	1,413	240
PARENTS/CARETAKERS	97	264	97	474	76
CHILDREN	637	1,567	660	2,628	447
		,		,	
NEWBORNS					
CHILDREN	93	239	73	358	59
MPW					
MO HEALTHNET FOR PREG WOMEN	34	97	23		
EXTENDED WOMEN'S HEALTH	47	119	40	173	33
UWHS					
PERSONS	56	138	60	267	30
. Litelite		100		207	00
SHOW ME HEALTHY BABIES					
PERSONS	0	0	0	1	0
*** BCCT					
PERSONS	0	4	2	4	3
PRESUMPTIVE ELIGIBILITY PERSONS	0	0	1	0	0
*** PE FOR KIDS	2	1	0	1	0
	<del>-</del>		<u> </u>	·	
*** MHCC					
APPLICATIONS RECEIVED	0	0	0	0	0
APPLICATIONS APPROVED	0	0	0	0	0
APPLICATIONS REJECTED	0	0	0	0	0
APPLICATIONS PENDING	0	0	0	0	0
PERSONS	0	1	0	2	0
*** PECHOE					
*** REFUGEE		_	_	-	-
APPLICATIONS RECEIVED	0	0	0		
APPLICATIONS APPROVED	0	0	0	0	0

	N.E	NE	NE	NE	NE
	NE OSAGE	NE PIKE	NE RALLS	NE RANDOLPH	NE SCHUYLER
*** REFUGEE (CONTINUED)	USAGE	FIRE	NALLS	KANDOLFII	SCHOTLER
APPLICATIONS REJECTED	0	0	0	0	0
APPLICATIONS PENDING	0	0	0	0	0
CASES	0	0	0	0	0
PERSONS	0	0	0	0	0
TOTAL PAYMENTS	\$0	\$0	\$0	\$0	\$0
	* -	, , , , , , , , , , , , , , , , , , ,	* -	* -	* -
*** SSI ONLY					
PERSONS	0	0	0	0	0
*** SSI-SP					
PERSONS	0	0	1	1	0
TOTAL PAYMENTS	\$0	\$0	\$51	\$11	\$0
	·	·	·	·	·
*** SP ONLY					
PERSONS	0	0	0	0	0
TOTAL PAYMENTS	\$0	\$0	\$0	\$0	\$0
*** MHABD					
APPLICATIONS RECEIVED	13	35	11	62	7
APPLICATIONS APPROVED	8	17	9	28	1
APPLICATIONS REJECTED	3	22	10	25	2
APPLICATIONS PENDING	21	40	9	88	12
ALL ELECTRICAL ENDING	21	40	3		12
BLIND PENSION					
PERSONS	9	7	4	19	0
PAYMENTS	\$6,462	\$5,026	\$2,872	\$12,924	\$0
CURRIEMENTAL AIR TO THE RUND					
SUPPLEMENTAL AID TO THE BLIND	2				2
PERSONS	2	6	0	6	0
PAYMENTS	\$893	\$3,778	\$0	\$2,977	\$0
SPENDDOWN					
PERSONS	24	92	46	95	17
NON OBENDOMAN					
NON-SPENDDOWN	100	500	200	202	10.1
PERSONS	190	529	206	980	134
TICKET-TO-WORK					
NON-PREMIUM PERSONS	3	1	0	0	0
PREMIUM PERSONS	4	9	4	3	0
NURSING CARE					
TOTAL PERSONS	2	19	17	72	0
RCF-II	2	19	14	58	0
RCF-I	0	0	3	13	0
SNF-ICF	0	0	0	1	0
TOTAL PAYMENTS	\$684	\$6,498	\$5,073	\$22,756	\$0
RCF-II	\$684	\$6,498	\$4,555	\$19,786	\$0
RCF-I	\$0	\$0	\$0	\$342	\$0
SNF-ICF	\$0	\$0	\$518	\$2,628	\$0
QMB					
PERSONS	27	45	19	101	13
SLMB					
PERSONS	39	88	33	162	24
VENDOR					
VENDOR PERSONS	76	114	68	305	37
LINOUNG	76	114	99	305	37

	NE	NIT	NE	OF.	05
	NE SCOTLAND	NE SHELBY	NE WARREN	SE BOLLINGER	SE BUTLER
*** FAMILY MO HEALTHNET NON-FFM	00012/1142	CHEEDI	Wittel	BOLLINGER	BOTELIX
APPLICATIONS RECEIVED	4	8	37	9	81
APPLICATIONS APPROVED	4	3	5	5	34
APPLICATIONS REJECTED	2	3	10	1	15
APPLICATIONS WITHDRAWN	0	6	12	6	27
APPLICATIONS PENDING	3	5	40	11	95
*** FAMILY MO HEALTHNET FFM					_
APPLICATIONS RECEIVED	1	2	6		
APPLICATIONS APPROVED	0	0	4	0	
APPLICATIONS REJECTED	0	0	2	1	
APPLICATIONS WITHDRAWN APPLICATIONS PENDING	0	0	8		_
APPLICATIONS PENDING	2	5	4	3	10
MO HEALTHNET FOR KIDS					
NON-CHIP POVERTY CHILDREN	305	412	1,698	895	3,429
CHIP NO COST CHILDREN	0	0	0	2	4
CHIP PREMIUM CHILDREN	53	45	158	104	290
NO LIE AL TUNIET FOR FAMILIES					
MO HEALTHNET FOR FAMILIES		400			
PARENTS/CARETAKERS	63	100	532	264	<i>'</i>
CHILDREN	147	134	1,135	477	2,140
TRANSITIONAL MO HEALTHNET					
PARENTS/CARETAKERS	0	0	0	0	0
CHILDREN	0	0	0	0	0
TOTAL MHK/MHF/TMH					
FAMILIES	278	321	1,522	773	3,222
PARENTS/CARETAKERS	63	100	532	264	1,257
CHILDREN	505	591	2,991	1,478	5,863
NEWBORNS					
CHILDREN	51	88	352	183	786
OTHEBIXEN	31	- 00	332	103	700
MPW					
MO HEALTHNET FOR PREG WOMEN	24	33	130	59	321
EXTENDED WOMEN'S HEALTH	21	43	145	80	364
UWHS					
PERSONS	32	42	218	125	415
LINGONG	32	42	210	123	413
SHOW ME HEALTHY BABIES					
PERSONS	0	0	4	0	1
*** BCCT					
	4		0	4	0.4
PERSONS PRESUMPTIVE ELIGIBILITY PERSONS	1	0	9	1	21
THEORIE THE ELIGIBLETT FERGORIO	Ü		0	'	
*** PE FOR KIDS	0	0	0	0	0
*** MHCC					
APPLICATIONS RECEIVED	0	0	0	0	0
APPLICATIONS RECEIVED  APPLICATIONS APPROVED	0	0			-
APPLICATIONS REJECTED	0	0			
APPLICATIONS REJECTED  APPLICATIONS PENDING	0	0			
PERSONS	4	0	0		
	4	0	0		00
*** REFUGEE					
APPLICATIONS RECEIVED	0	0	0	0	0
APPLICATIONS APPROVED	0	0	0	0	0

	NE	NE	NE	SE	SE
	SCOTLAND	SHELBY	WARREN	BOLLINGER	BUTLER
*** REFUGEE (CONTINUED)	00012/1110	CHEEDT	WATCH	DOLLINGER	DOTELIC
APPLICATIONS REJECTED	0	0	0	0	0
APPLICATIONS PENDING	0	0	0	0	0
CASES	0	0	0	0	0
PERSONS	0	0	0	0	0
TOTAL PAYMENTS	\$0	\$0	\$0	\$0	\$0
	* -	* -	* -	* -	* -
*** SSI ONLY					
PERSONS	0	0	0	0	0
*** SSI-SP					
PERSONS	0	0	0	0	2
TOTAL PAYMENTS	\$0	\$0	\$0	\$0	\$44
			,		·
*** SP ONLY					
PERSONS	0	0	0	0	0
TOTAL PAYMENTS	\$0	\$0	\$0	\$0	\$0
	* -	* -	¥ -	* -	* -
*** MHABD					
APPLICATIONS RECEIVED	3	15	53	29	159
APPLICATIONS APPROVED	2	3	21	17	72
APPLICATIONS REJECTED	2	7	39	21	76
APPLICATIONS PENDING	8	17	62	43	174
BLIND PENSION					
PERSONS	2	1	15	0	25
PAYMENTS	\$1,436	\$718	\$10,770	\$0	\$17,950
	<b>4</b> 1, 100	*****	<b>+</b> 10,110	**	<b>*</b> · · · , · · · ·
SUPPLEMENTAL AID TO THE BLIND					
PERSONS	0	1	3	0	16
PAYMENTS	\$0	\$313	\$1,088	\$0	
. 7.1	Ψ	ψοιο	ψ1,000	Ψ	φο,στι
SPENDDOWN					
PERSONS	13	23	106	89	317
NON-SPENDDOWN					
PERSONS	84	144	737	543	2,538
	<u> </u>				2,000
TICKET-TO-WORK					
NON-PREMIUM PERSONS	1	1	3	0	3
PREMIUM PERSONS	0	3	12	1	11
NURSING CARE					
TOTAL PERSONS	1	10	15	100	182
RCF-II	0	9	3	48	129
RCF-I	1	0	12	52	53
SNF-ICF	0	1	0	0	0
TOTAL PAYMENTS	\$206	\$3,420	\$3,556	\$26,590	\$53,397
RCF-II	\$0	\$3,078	\$1,026	\$16,522	\$42,504
RCF-I	\$0	\$342	\$0	\$0	
SNF-ICF	\$206	\$0	\$2,530	\$10,068	
101	ΨΖΟΟ	φυ	Ψ2,030	ψ10,000	ψ10,093
QMB					
PERSONS	14	13	81	41	190
1 21.00140	14	13	81	41	190
SLMB					
PERSONS	17	26	118	79	313
1 21.00140	17	20	118	79	313
VENDOR					
PERSONS	33	58	87	96	496
I LINOUNO	33	38	87	96	496

	SE	SE	SE	SE	SE
	CAPE GIRARDEAU	CARTER	CRAWFORD	DENT	DUNKLIN
*** FAMILY MO HEALTHNET NON-FFM	0, 11 2 0 11 11 11 12 11 10	5711(121)	0.0.00	52.11	2011121
APPLICATIONS RECEIVED	80	10	24	20	72
APPLICATIONS APPROVED	26	7	8	8	
APPLICATIONS REJECTED	16	3	8	4	9
APPLICATIONS WITHDRAWN	21	2	10	4	28
APPLICATIONS PENDING	85	15	28	28	72
*** FAMILY MO HEALTHNET FFM					
APPLICATIONS RECEIVED	7	1	4	3	8
APPLICATIONS APPROVED	3	0	1	0	1
APPLICATIONS REJECTED	4	1	1	1	4
APPLICATIONS WITHDRAWN	7	1	4	0	2
APPLICATIONS PENDING	12	1	11	6	13
MO HEALTHNET FOR KIDS					
NON-CHIP POVERTY CHILDREN	3,736	587	1,689	1,118	2,860
CHIP NO COST CHILDREN	5,5	0	0	2	1
CHIP PREMIUM CHILDREN	307	41	136		140
	557		100	2	110
MO HEALTHNET FOR FAMILIES					
PARENTS/CARETAKERS	1,111	134	616	356	1,104
CHILDREN	2,111	237	1,012	613	2,376
TRANSITIONAL MO HEALTHNET					
PARENTS/CARETAKERS	0	0	0	0	0
CHILDREN	0	0	0		_
CHILDREN	0	0	0	0	0
TOTAL MHK/MHF/TMH					
FAMILIES	3,269	465	1,514	958	2,795
PARENTS/CARETAKERS	1,111	134	616	356	1,104
CHILDREN	6,159	865	2,837	1,845	5,377
NEWBORNS					
NEWBORNS CHILDREN	005	444	070	050	700
CHILDREN	925	114	378	250	720
MPW					
MO HEALTHNET FOR PREG WOMEN	311	31	109	86	242
EXTENDED WOMEN'S HEALTH	448	60	192	125	
UWHS	504	70	100	407	004
PERSONS	561	76	198	137	361
SHOW ME HEALTHY BABIES					
PERSONS	11	0	0	1	14
*** BCCT				_	
PERSONS PRESUMPTIVE ELIGIBILITY PERSONS	24	0	0	5	
TREGOIN TIVE ELIGIBLETT TERCOING	0	0	0	0	0
*** PE FOR KIDS	0	0	0	0	0
*** MHCC					
APPLICATIONS RECEIVED	0	0	0	0	1
APPLICATIONS APPROVED	0	0	0	0	0
APPLICATIONS REJECTED	0	0			0
APPLICATIONS PENDING	0	0			
PERSONS	30	0		0	
*** REFUGEE					
APPLICATIONS RECEIVED	0	0	0		
APPLICATIONS APPROVED	0	0	0	0	0

		2.7			
	SE CAPE GIRARDEAU	SE	SE CRAWFORD	SE	SE
*** REFUGEE (CONTINUED)	CAPE GIRARDEAU	CARTER	CRAWFORD	DENT	DUNKLIN
APPLICATIONS REJECTED	0	0	0	0	0
APPLICATIONS PENDING	0	0	0	0	0
CASES	0	0	0	0	0
PERSONS	0	0	0	0	0
TOTAL PAYMENTS	\$0	\$0	\$0	\$0	\$0
*** SSI ONLY					
PERSONS	0	1	5	0	0
*** SSI-SP					
PERSONS	0	0	0	0	1
TOTAL PAYMENTS	\$0	\$0	\$0	\$0	\$58
*** SP ONLY PERSONS	0	0	0	0	0
TOTAL PAYMENTS	0 \$0	0 \$0	0 \$0	0 \$0	0 \$0
TOTAL PATIMENTS	ΦΟ	Φ0	Φ0	ΦΟ	ΦΟ
*** MHABD					
APPLICATIONS RECEIVED	149	15	79	63	157
APPLICATIONS APPROVED	48	12	29	16	56
APPLICATIONS REJECTED	87	6	44	23	91
APPLICATIONS PENDING	179	27	103	84	163
BLIND PENSION					
PERSONS	28	1	15	6	27
PAYMENTS	\$20,104	<u> </u>	\$10,770	\$4,308	\$19,386
FATIVIEN 13	\$20,104	φ/10	\$10,770	<b>Φ4,306</b>	\$19,300
SUPPLEMENTAL AID TO THE BLIND					
PERSONS	11	0	5	4	13
PAYMENTS	\$6,980	\$0	\$3,590	\$1,424	\$6,953
SPENDDOWN					
PERSONS	244	50	100	05	252
PERSONS	241	53	109	95	253
NON-SPENDDOWN					
PERSONS	1,841	381	980	780	2,423
TICKET-TO-WORK					
NON-PREMIUM PERSONS	5	1	1	2	1
PREMIUM PERSONS	12	2	<u>1</u>	6	1 3
TREMIENT ERCORE	12		0	Ü	<u> </u>
NURSING CARE					
TOTAL PERSONS	170	17	105	13	96
RCF-II	150	17	36	2	96
RCF-I	19	0	69	11	0
SNF-ICF	1	0	0	0	0
TOTAL PAYMENTS	\$54,120	\$5,814	\$26,460	\$2,950	\$31,565
RCF-II	\$49,914	\$5,814	\$12,249	\$684	\$31,565
RCF-I	\$342	\$0	\$0	\$0	\$0
SNF-ICF	\$3,864	\$0	\$14,211	\$2,266	\$0
QMB					
PERSONS	141	24	99	56	171
SLMB					
PERSONS	293	56	192	109	255
VENDOR	-				
VENDOR PERSONS	503	70	197	157	577
LICONO	503	70	197	157	5//

**** FAMILY MO HEALTHNET NON-FFM  APPLICATIONS RECEIVED  APPLICATIONS APPROVED  APPLICATIONS REJECTED	SE HOWELL	SE IRON	SE MADISON	SE MARIES	SE MISSISSIPPI
APPLICATIONS RECEIVED APPLICATIONS APPROVED	F-7				
APPLICATIONS APPROVED	E-2				i
	57	8	20	10	16
APPLICATIONS REJECTED	18	2	7	2	5
	22	6	4	3	3
APPLICATIONS WITHDRAWN	18	2	8	2	8
APPLICATIONS PENDING	69	13	21	11	23
*** FAMILY MO HEALTHNET FFM					
APPLICATIONS RECEIVED	5	0	2	2	0
APPLICATIONS APPROVED	1	0	0	1	1
APPLICATIONS REJECTED	3	1	1	1	0
APPLICATIONS WITHDRAWN	4	1	0	0	
APPLICATIONS PENDING	12	0	3	1	0
MO HEALTHNET FOR KIDS					
NON-CHIP POVERTY CHILDREN	3,300	778	912	409	1,187
CHIP NO COST CHILDREN	6	0	2	2	0
CHIP PREMIUM CHILDREN	301	54	82	24	64
		<u> </u>	5_		<u> </u>
MO HEALTHNET FOR FAMILIES					
PARENTS/CARETAKERS	950	244	261	124	354
CHILDREN	1,714	399	452	214	694
TRANSITIONAL MO HEALTHNET					
PARENTS/CARETAKERS	0	0	0	0	0
CHILDREN	0	0	0	0	0
CHILDREN	0	0	0	U	0
TOTAL MHK/MHF/TMH					
FAMILIES	2,768	667	763	339	1,037
PARENTS/CARETAKERS	950	244	261	124	354
CHILDREN	5,321	1,231	1,448	649	1,945
NEWBORNS					
CHILDREN	726	171	160	82	233
MPW					
MO HEALTHNET FOR PREG WOMEN	269	50	66	29	95
EXTENDED WOMEN'S HEALTH	377	74	72	38	
UWHS					
PERSONS	345	97	110	40	186
SHOW ME HEALTHY BABIES					
PERSONS	4	0	0	0	0
*** BCCT					
PERSONS	22	0	6	0	15
PRESUMPTIVE ELIGIBILITY PERSONS	0	0	0	0	0
*** PE FOR KIDS	0	0	0	0	0
PE FOR RIDS	0	0	0	U	0
*** MHCC					
APPLICATIONS RECEIVED	0	0	0	0	1
APPLICATIONS APPROVED	0	0	0	0	1
APPLICATIONS REJECTED	0	0	0	0	0
APPLICATIONS PENDING	0	0	0	0	0
PERSONS	1	0	1	0	9
*** PEFUSE					
					1
*** REFUGEE APPLICATIONS RECEIVED	0	0	0	0	0

	SE	SE	SE	SE	SE
	HOWELL	IRON	MADISON	MARIES	MISSISSIPPI
*** REFUGEE (CONTINUED)					
APPLICATIONS REJECTED	0	0	0	0	0
APPLICATIONS PENDING	0	0	0	0	0
CASES	0	0	0	0	0
PERSONS	0	0	0	0	0
TOTAL PAYMENTS	\$0	\$0	\$0	\$0	\$0
*** SSI ONLY					
PERSONS	0	0	0	4	0
PERSONS	0	0	0	1	0
*** SSI-SP					
PERSONS	0	1	0	0	0
TOTAL PAYMENTS	\$0	\$9	\$0	\$0	\$0
*** SP ONLY					
PERSONS	0	0	0	1	0
TOTAL PAYMENTS	\$0	\$0	\$0	\$53	\$0
*** MHABD					
APPLICATIONS RECEIVED	168	31	39	23	51
APPLICATIONS APPROVED	72	12	19	5	32
APPLICATIONS REJECTED	76	18	33	13	26
APPLICATIONS PENDING	187	43	45	30	59
BLIND PENSION					
PERSONS	24	10	8	4	6
PAYMENTS	\$17,232	\$7,180	\$5,744	\$2,872	\$4,308
SUPPLEMENTAL AID TO THE BLIND					
PERSONS	7	2	4	4	6
PAYMENTS	\$4,256	\$1,171	\$2,657	\$2,269	\$3,651
SPENDDOWN					
PERSONS	202	80	98	36	109
LINGONG	202	00	90	30	109
NON-SPENDDOWN					
PERSONS	2,031	602	562	211	850
TICKET-TO-WORK			4	4	
NON-PREMIUM PERSONS PREMIUM PERSONS	4	2	1	1 0	1
PREIVIIUIVI PERSONS	7	2	1	0	3
NURSING CARE					
TOTAL PERSONS	65	106	61	2	0
RCF-II	65	27	26	1	0
RCF-I	0	56	35	1	0
SNF-ICF	0	23	0	0	0
TOTAL PAYMENTS	\$22,094	\$30,400	\$15,886	\$548	\$0
RCF-II	\$22,094	\$9,203	\$8,676	\$342	\$0
RCF-I	\$0	\$9,680	\$0	\$0	\$0
SNF-ICF	\$0	\$11,517	\$7,210	\$206	\$0
OMP					
QMB PERSONS	237	39	36	34	65
	201	33	30	34	33
SLMB					
PERSONS	413	91	96	38	90
VENDOR					
VENDOR PERSONS	434	218	245	76	246
I LIVOOINO	434	218	∠45	76	246

	SE	SE	SE	SE	SE
	NEW MADRID	OREGON	PEMISCOT	PERRY	PHELPS
*** FAMILY MO HEALTHNET NON-FFM					
APPLICATIONS RECEIVED	27	16	32	27	70
APPLICATIONS APPROVED	12	8	9	13	21
APPLICATIONS REJECTED	6	4	7	4	9
APPLICATIONS WITHDRAWN	7	5	15		19
APPLICATIONS PENDING	27	17	48	25	81
*** FAMILY MO HEALTHNET FFM					
APPLICATIONS RECEIVED	3	4	0		8
APPLICATIONS APPROVED	1	1			0
APPLICATIONS REJECTED	2	2		3	3
APPLICATIONS WITHDRAWN	1	0			6
APPLICATIONS PENDING	3	4	4	4	12
MO HEALTHNET FOR KIDS					
NON-CHIP POVERTY CHILDREN	1,441	910	1,672	935	2,421
CHIP NO COST CHILDREN	2	1	6		4
CHIP PREMIUM CHILDREN	84	85	76		196
S I REMISH OF HEBREIN	04	83	70	79	190
MO HEALTHNET FOR FAMILIES					
PARENTS/CARETAKERS	447	278	710	278	781
CHILDREN	881	520	1,472	493	1,337
			,		,
TRANSITIONAL MO HEALTHNET					
PARENTS/CARETAKERS	0	0	0	0	0
CHILDREN	0	0	0	0	0
TOTAL MHK/MHF/TMH					
FAMILIES	1,294	777	1,679	798	2,166
PARENTS/CARETAKERS	447	278	710	278	781
CHILDREN	2,408	1,516	3,226	1,507	3,958
NEWBORNS		100		0.17	T.10
CHILDREN	305	196	442	217	549
MPW					
MO HEALTHNET FOR PREG WOMEN	132	70	137	75	166
EXTENDED WOMEN'S HEALTH	140	85			253
EXTERNED WOMENSTIEMENT	140		170	30	200
UWHS					
PERSONS	182	108	216	118	295
SHOW ME HEALTHY BABIES					
PERSONS	0	0	3	0	7
*** BCCT					
PERSONS	6	6	3	1	6
PRESUMPTIVE ELIGIBILITY PERSONS	1	0	1	0	0
*** PE FOR KIDS	0	2	0	0	0
*** ****					
*** MHCC			_		
APPLICATIONS RECEIVED	0	0			0
APPLICATIONS APPROVED	0	0	_		0
APPLICATIONS REJECTED	0	0	0		0
APPLICATIONS PENDING	0	0			0
PERSONS	21	1	2	2	7
*** REFUGEE					
		_	_		
APPLICATIONS RECEIVED	0	0			0
APPLICATIONS APPROVED	0	0	0	0	0

	SE	SE	SE	SE	SE
	NEW MADRID	OREGON	PEMISCOT	PERRY	PHELPS
*** REFUGEE (CONTINUED)	NEW WADKID	OKLOON	I LIVIIGCOT	FLIXIVI	FILLES
APPLICATIONS REJECTED	0	0	0	0	0
APPLICATIONS PENDING	0	0	0	0	0
CASES	0	0	0	0	0
PERSONS	0	0	0	0	0
TOTAL PAYMENTS	\$0	\$0	\$0	\$0	\$0
TOTALTATMENTS	φυ	φυ	φυ	φυ	ΨΟ
*** SSI ONLY					
PERSONS	0	3	1	0	3
- Enterne	J			· ·	
*** SSI-SP					
PERSONS	1	0	0	0	1
TOTAL PAYMENTS	\$10	\$0	\$0	\$0	<u> </u>
TOTALITATMENTO	Ψ10	ΨΟ	ΨΟ	ΨΟ	ψυτι
*** SP ONLY					
PERSONS	0	0	0	0	0
TOTAL PAYMENTS	\$0	\$0	\$0	\$0	\$0
	φυ	φυ	φυ	φυ	φυ
*** MHABD					
APPLICATIONS RECEIVED	55	42	83	28	113
APPLICATIONS APPROVED	27	18	40	12	47
APPLICATIONS REJECTED	25	22	52	28	56
APPLICATIONS REJECTED  APPLICATIONS PENDING	79	52			
APPLICATIONS PENDING	79	52	88	37	144
BLIND PENSION					
PERSONS	40	4	4.4	0	47
PAYMENTS	13	4 ************************************	14	6	17
PATIMENTS	\$9,334	\$2,872	\$10,052	\$4,308	\$12,206
SUPPLEMENTAL AID TO THE BLIND					
PERSONS	E	2	44	4	0
	5	2	11	1	9
PAYMENTS	\$3,390	\$1,184	\$6,386	\$354	\$5,378
CDENDDOWN					
SPENDDOWN	454	00	470	75	4.40
PERSONS	151	80	178	75	149
NON CRENDROWN					
NON-SPENDDOWN	4.007	200	4 400	450	4 400
PERSONS	1,037	696	1,463	459	1,432
TICKET TO WORK					
TICKET-TO-WORK	0	0	0		
NON-PREMIUM PERSONS	0	0	0	5	1
PREMIUM PERSONS	0	2	4	18	13
NUDCING CARE					
NURSING CARE	0		,	4.4	20
TOTAL PERSONS	2	11	1	11	82
RCF-II	2	11	1	11	79
RCF-I	0	0	0	0	3
SNF-ICF	0	0	0	0	0
TOTAL PAYMENTS	\$684	\$3,735	\$342	\$3,535	\$26,967
RCF-II	\$684	\$3,735	\$342	\$3,535	\$26,349
RCF-I	\$0	\$0	\$0	\$0	\$0
SNF-ICF	\$0	\$0	\$0	\$0	\$618
OMP					
QMB			_		
PERSONS	61	53	70	36	143
SLMB					
PERSONS	129	103	138	60	230
VENDOR					
PERSONS	349	109	295	153	287

	0.5	0.5	OF.	OF.	OF.
	SE PULASKI	SE REYNOLDS	SE RIPLEY	SE ST FRANCOIS	SE STE GENEVIEVE
*** FAMILY MO HEALTHNET NON-FFM	1 02/10/11	1121110220		071111110010	012 0211211212
APPLICATIONS RECEIVED	53	2	22	85	9
APPLICATIONS APPROVED	17	3	7	38	2
APPLICATIONS REJECTED	9	2	2	17	1
APPLICATIONS WITHDRAWN	13	1	6	33	2
APPLICATIONS PENDING	60	4	34	102	15
*** FAMILY MO HEALTHNET FFM					
APPLICATIONS RECEIVED	8	2	3	5	4
APPLICATIONS RECEIVED  APPLICATIONS APPROVED	2	0	0		1
APPLICATIONS REJECTED	3	0	3		<u>'</u> 1
APPLICATIONS WITHDRAWN	5	0	0		7
APPLICATIONS PENDING	7	4	5		5
AT LICATIONS I ENDING	1	4	3	,	
MO HEALTHNET FOR KIDS					
NON-CHIP POVERTY CHILDREN	2,010	449	1,237	4,064	913
CHIP NO COST CHILDREN	7	0	3	7	0
CHIP PREMIUM CHILDREN	197	34	97	257	58
MO HEALTHNET FOR FAMILIES					
PARENTS/CARETAKERS	689	122	404	1,432	261
CHILDREN	1,198	228	707	2,510	524
TRANSITIONAL MO HEALTHNET					
PARENTS/CARETAKERS	0	0	0		0
CHILDREN	0	0	0	0	0
TOTAL MHK/MHF/TMH					
FAMILIES	1,834	375	1,104	3,783	829
PARENTS/CARETAKERS	689	122	404	1,432	261
CHILDREN	3,412	711	2,044	6,838	1,495
NEWPORNS					
NEWBORNS	400	00	00.4	050	400
CHILDREN	400	88	284	858	186
MPW					
MO HEALTHNET FOR PREG WOMEN	185	29	120	334	67
EXTENDED WOMEN'S HEALTH	202	42	130	424	85
UWHS					
PERSONS	271	51	125	549	117
I LIGONS	211	31	123	349	117
SHOW ME HEALTHY BABIES					
PERSONS	0	0	1	0	0
*** BCCT					
PERSONS	8	4	13	22	3
PRESUMPTIVE ELIGIBILITY PERSONS	2	0	0	1	0
*** PE FOR KIDS	1	0	0	0	0
*** MHCC					
APPLICATIONS RECEIVED	0	0	0	2	1
APPLICATIONS APPROVED	0	0	0	2	1
APPLICATIONS REJECTED	0	0	0		
APPLICATIONS PENDING	0	0	0	0	0
PERSONS	7	4	0	17	2
			i	Ī.	
*** PEFLICEE					
*** REFUGEE APPLICATIONS RECEIVED	0	0	0	0	0

	SE	SE DEVNOLDS	SE	SE ST FRANCOIS	SE STE GENEVIEVE
*** REFUGEE (CONTINUED)	PULASKI	REYNOLDS	RIPLEY	51 FRANCOIS	STE GENEVIEVE
APPLICATIONS REJECTED	0	0	0	0	0
APPLICATIONS PENDING	0	0	0	0	
CASES	0	0		0	
PERSONS	0	0	0	0	
TOTAL PAYMENTS	\$0	\$0	\$0	\$0	\$0
	* -	* -	* -	* -	* -
*** SSI ONLY					
PERSONS	2	0	1	6	0
*** SSI-SP					
PERSONS	0	0	0	0	0
TOTAL PAYMENTS	\$0	\$0	\$0	\$0	
			-		
*** SP ONLY					
PERSONS	0	0	0	1	0
TOTAL PAYMENTS	\$0	\$0	\$0	\$61	\$0
*** MHABD					
APPLICATIONS RECEIVED	87	21	60	167	35
APPLICATIONS APPROVED	40	9	17	77	13
APPLICATIONS REJECTED	44	9	33	73	19
APPLICATIONS PENDING	124	21	69	214	47
BLIND PENSION					
PERSONS	17	3	15	65	4
PAYMENTS	\$12,206	\$2,154	\$10,052	\$46,670	\$2,872
SUPPLEMENTAL AID TO THE BLIND					
PERSONS	2	4	3	16	3
PAYMENTS	\$1,436	\$2,212	\$1,825	\$9,795	\$1,901
SPENDDOWN					
PERSONS	94	60	136	332	56
NON-SPENDDOWN					
PERSONS	1,005	348	984	2,870	388
TICKET-TO-WORK					
NON-PREMIUM PERSONS	1	0	1	3	
PREMIUM PERSONS	3	2	1	9	5
NURSING CARE					
TOTAL PERSONS	3	10	28	388	60
RCF-II	2	1	27	274	
RCF-I		9		113	
SNF-ICF	0	0	0	1	0
TOTAL PAYMENTS	\$890	\$2,196	\$9,326	\$111,626	\$19,759
RCF-II	\$684	\$342	\$9,120	\$89,281	\$19,347
RCF-I	\$0	\$0	\$0	\$342	\$0
SNF-ICF	\$206	\$1,854	\$206	\$22,003	\$412
QMB				9	
PERSONS	85	19	67	221	31
SLMB					
PERSONS	117	47	133	452	62
VENDOR					
PERSONS	173	82	203	676	85

	SE	SE	SE	SE	SE
	SCOTT	SHANNON	STODDARD	TEXAS	WASHINGTON
*** FAMILY MO HEALTHNET NON-FFM					
APPLICATIONS RECEIVED	73	20	54	31	40
APPLICATIONS APPROVED	39	4	18	9	14
APPLICATIONS REJECTED	15	2	15	9	6
APPLICATIONS WITHDRAWN	21	5	21	18	17
APPLICATIONS PENDING	73	19	58	40	59
*** FAMILY MO HEALTHNET FFM					
APPLICATIONS RECEIVED	6	2	3	2	4
APPLICATIONS APPROVED	2	1	0	0	
APPLICATIONS REJECTED	2	0	1	0	
APPLICATIONS WITHDRAWN	0	2	4	1	4
APPLICATIONS PENDING	11	4	7	2	2
MO HEALTHNET FOR KIDS					
NON-CHIP POVERTY CHILDREN	3,002	696	1,993	1,568	1,875
CHIP NO COST CHILDREN	4	0	4	3	5
CHIP PREMIUM CHILDREN	176	58	232	125	113
	170	30	202	123	110
MO HEALTHNET FOR FAMILIES					
PARENTS/CARETAKERS	1,051	200	607	542	651
CHILDREN	2,081	347	1,090	931	1,107
TRANSITIONAL MOUTAL TUNET					
TRANSITIONAL MO HEALTHNET		0	0		0
PARENTS/CARETAKERS	0	0	0	0	0
CHILDREN	0	0	0	0	0
TOTAL MHK/MHF/TMH					
FAMILIES	2,846	587	1,813	1,354	1,710
PARENTS/CARETAKERS	1,051	200	607	542	651
CHILDREN	5,263	1,101	3,319	2,627	3,100
NEWBORNS					
CHILDREN	670	136	465	330	420
MPW					
MO HEALTHNET FOR PREG WOMEN	256	58	156	120	160
EXTENDED WOMEN'S HEALTH	295	54	211	170	
EXTENDED WOMENOTIES.	200	0-1	211	170	100
UWHS					
PERSONS	419	108	281	201	248
SHOW ME HEALTHY BABIES					
PERSONS	0	0	1	0	0
*** BCCT					
PERSONS	11	7	7	13	16
PRESUMPTIVE ELIGIBILITY PERSONS	2	0	0	0	
*** PE FOR KIDS	0	0	0	0	0
*** MHCC					
APPLICATIONS RECEIVED	0	0	1	0	0
APPLICATIONS APPROVED	0	0	1	0	
APPLICATIONS REJECTED	0	0	0	0	0
APPLICATIONS PENDING	0	0	0	0	0
PERSONS	10	1	4	13	
			·		
*** REFUGEE					
APPLICATIONS RECEIVED	0	0	0	0	
APPLICATIONS APPROVED	0	0	0	0	0

	25	0.5	25	0.5	0.5
	SE SCOTT	SE SHANNON	SE STODDARD	SE TEXAS	SE WASHINGTON
*** REFUGEE (CONTINUED)	50011	SHANNON	STODDARD	TEXAS	WASHINGTON
APPLICATIONS REJECTED	0	0	0	0	0
APPLICATIONS PENDING	0	0	0	0	0
CASES	0	0	0	0	0
PERSONS	0	0	0	0	0
TOTAL PAYMENTS	\$0	\$0	\$0	\$0	\$0
TO THE TATIMENTS	ΨΟ	ΨΟ	ΨΟ	ΨΟ	Ψ
*** SSI ONLY					
PERSONS	6	0	0	0	3
*** SSI-SP					
PERSONS	0	0	0	0	0
TOTAL PAYMENTS	\$0	\$0	\$0	\$0	\$0
*** SP ONLY					
PERSONS	0	0	0	0	1
TOTAL PAYMENTS	\$0	\$0	\$0	\$0	\$28
*** MHABD					
APPLICATIONS RECEIVED	116	18	96	67	84
APPLICATIONS APPROVED	42	7	36	23	32
APPLICATIONS REJECTED	67	12	45	37	53
APPLICATIONS PENDING	149	32	117	66	99
BLIND PENSION					
PERSONS	25	4	19	10	18
PAYMENTS	\$17,950	\$2,872	\$13,642	\$7,180	\$12,206
SUPPLEMENTAL AID TO THE BLIND					
	44	2	0		44
PERSONS PAYMENTS	11	3	8	5 ***	11
PATIMENTS	\$6,398	\$1,896	\$4,943	\$2,883	\$6,711
SPENDDOWN					
PERSONS	255	47	218	116	152
NON-SPENDDOWN					
PERSONS	1,990	496	1.405	1,010	1,520
LINGONG	1,990	490	1,403	1,010	1,520
TICKET-TO-WORK					
NON-PREMIUM PERSONS	1	0	2	1	1
PREMIUM PERSONS	12	1	5	2	2
NURSING CARE					
TOTAL PERSONS	04	4.4	80	25	20
RCF-II	81	0			36
RCF-I	80	14	63 17	23	30
SNF-ICF	1	0		2	6
	Ţ		0	_	-
TOTAL PAYMENTS  RCF-II	\$27,516 \$27,310	\$2,884 \$0	\$24,895 \$21,443	\$8,207 \$7,795	\$11,525 \$10,153
RCF-II	\$27,310	\$0 \$0	\$21,443	\$7,795	\$10,153
SNF-ICF	\$0 \$206	\$0 \$2,884	\$3,452	\$0 \$412	\$0 \$1,372
SINT-ICF	\$200	<b>Φ</b> 2,004	Φ3,45∠	<b>Φ412</b>	\$1,372
QMB					
PERSONS	162	40	128	135	107
SLMB					
PERSONS	293	72	225	197	196
VENDOR					
PERSONS	458	71	348	174	237
	430	7.1	340	174	231

	SE	SE	SW	SW	SW
	WAYNE	WRIGHT	BARRY	BARTON	BATES
*** FAMILY MO HEALTHNET NON-FFM		-		-	-
APPLICATIONS RECEIVED	22	25	56	25	21
APPLICATIONS APPROVED	6	12	31	10	6
APPLICATIONS REJECTED	3	5	15	5	6
APPLICATIONS WITHDRAWN	6	7	12	3	6
APPLICATIONS PENDING	32	30	76	23	31
					-
*** FAMILY MO HEALTHNET FFM					
APPLICATIONS RECEIVED	3	3	6	2	2
APPLICATIONS APPROVED	0	1	1	0	1
APPLICATIONS REJECTED	2	1	2		1
APPLICATIONS WITHDRAWN	0	2	3		2
APPLICATIONS PENDING	4	6	11	4	8
7.1 2.07.1.10.1.0 : 2.1.5.1.10					
MO HEALTHNET FOR KIDS					
NON-CHIP POVERTY CHILDREN	1,039	1,640	2,680	905	870
CHIP NO COST CHILDREN	1,009	2	2,000	3	1
CHIP PREMIUM CHILDREN	76	176	147	77	95
CHIF FREIMIOW CHIEDREN	76	170	147	11	95
MO HEALTHNET FOR FAMILIES					
	20.4	545	000	040	054
PARENTS/CARETAKERS	304	515	668	218	251
CHILDREN	508	921	1,248	406	472
TRANSITIONAL MO HEALTHNET	_				
PARENTS/CARETAKERS	0	0	0		0
CHILDREN	0	0	0	0	0
TOTAL MHK/MHF/TMH					
FAMILIES	871	1,386	2,047	695	737
PARENTS/CARETAKERS	304	515	668	218	251
CHILDREN	1,624	2,739	4,075	1,391	1,438
NEWBORNS					
CHILDREN	199	327	550	164	182
MPW					
MO HEALTHNET FOR PREG WOMEN	92	119	187	47	50
EXTENDED WOMEN'S HEALTH	108	155	254	75	93
UWHS					
PERSONS	139	213	245	87	117
SHOW ME HEALTHY BABIES					
PERSONS	0	0	11	0	0
*** BCCT					
PERSONS	4	7	11	0	3
PRESUMPTIVE ELIGIBILITY PERSONS	0	0	1	0	0
*** PE FOR KIDS	0	0	1	0	0
*** MHCC					
APPLICATIONS RECEIVED	0	3	0	0	0
APPLICATIONS APPROVED	0	3	0	0	0
APPLICATIONS REJECTED	0	0	0		0
APPLICATIONS PENDING	0	0	0		0
PERSONS	0	3	3		16
		<u> </u>	<u> </u>	0	10
1					
*** REFLIGEE					
*** REFUGEE APPLICATIONS RECEIVED	0	0	0	0	0

	05	0.5	014/	CIM	CW
	SE WAYNE	SE WRIGHT	SW BARRY	SW BARTON	SW BATES
*** REFUGEE (CONTINUED)	WATNE	WRIGHT	DARKI	BARTON	BATES
APPLICATIONS REJECTED	0	0	0	0	0
APPLICATIONS PENDING	0	0	0	0	0
CASES	0	0	0	0	0
PERSONS	0	0	0	0	0
TOTAL PAYMENTS	\$0	\$0	\$0	\$0	\$0
	Ç	Ψ0	40	Ψ0	Ψ
*** SSI ONLY					
PERSONS	0	5	1	0	1
*** SSI-SP					
PERSONS	1	1	0	0	0
TOTAL PAYMENTS	\$5	\$14	\$0	\$0	\$0
	, .	·	•	**	•
*** SP ONLY					
PERSONS	0	0	0	0	1
TOTAL PAYMENTS	\$0	\$0	\$0	\$0	\$55
*** MHABD					
APPLICATIONS RECEIVED	45	49	83	27	44
APPLICATIONS APPROVED	17	17	39	15	15
APPLICATIONS REJECTED	17	34	66	19	18
APPLICATIONS PENDING	58	62	107	27	52
ALL FIGURES ENDING	30	02	107	21	JZ
BLIND PENSION					
PERSONS	18	9	11	4	12
PAYMENTS	\$12,924	\$6,462	\$7,898	\$2,872	\$8,616
SUPPLEMENTAL AID TO THE BLIND					
PERSONS	7	7	9	3	1
PAYMENTS	\$4,640	\$4,705	\$5,023	\$1,801	\$718
SPENDDOWN					
PERSONS	134	92	121	45	60
NON-SPENDDOWN					
PERSONS	870	1,004	1,224	397	515
TICKET-TO-WORK					
NON-PREMIUM PERSONS	1	2	1	0	0
PREMIUM PERSONS	4	1	1	2	2
NURSING CARE					
TOTAL PERSONS	15	8	59	12	11
RCF-II	9	8	45	3	2
RCF-I	6	0	14	9	9
SNF-ICF	0	0	0	0	0
TOTAL PAYMENTS	\$4,264	\$2,736	\$17,795	\$2,880	\$2,538
RCF-II	\$3,028	\$2,736	\$14,998	\$1,026	\$684
RCF-I	\$0	\$0	\$0	\$0	\$0
SNF-ICF	\$1,236	\$0	\$2,797	\$1,854	\$1,854
QMB					
PERSONS	59	127	131	38	67
	33	121	131	30	
SLMB					
PERSONS	115	183	255	74	96
VENDOD					
VENDOR PERSONS	450	400	400	440	405
PERSUNS	150	182	199	110	135

	SW	SW	SW	SW	SW
	BENTON	CAMDEN	CEDAR	CHRISTIAN	DADE
*** FAMILY MO HEALTHNET NON-FFM					
APPLICATIONS RECEIVED	30	56	16	112	
APPLICATIONS APPROVED	8	13	5		2
APPLICATIONS REJECTED	3	17	3	22	1
APPLICATIONS WITHDRAWN	9	14	6	39	
APPLICATIONS PENDING	32	64	21	108	7
*** FAMILY MO HEALTHNET FFM					
APPLICATIONS RECEIVED	2	8	5		
APPLICATIONS APPROVED	1	1	0		
APPLICATIONS REJECTED	3	4	2	12	
APPLICATIONS WITHDRAWN	1	1	2	12	
APPLICATIONS PENDING	2	14	4	26	3
MO HEALTHNET FOR KIDS					
NON-CHIP POVERTY CHILDREN	1,098	2,532	1,070	4,664	581
CHIP NO COST CHILDREN	2	3	1,070	8	
CHIP PREMIUM CHILDREN	92	236	80		
OTHER TREMINION OF HEBREIT	32	230		330	30
MO HEALTHNET FOR FAMILIES					
PARENTS/CARETAKERS	341	640	253	1,098	136
CHILDREN	558	1,047	446	1,850	221
TRANSITIONAL MO HEALTHNET					
PARENTS/CARETAKERS	0	0	0	0	0
CHILDREN	0	0	0	0	0
TOTAL MHK/MHF/TMH					
FAMILIES	959	2,054	805	3,711	433
PARENTS/CARETAKERS	341	640	253	1,098	136
CHILDREN	1,750	3,818	1,600	7,058	853
NEWBORNS					
CHILDREN	215	484	189	903	77
OTHER TOTAL	210	707	100	300	,,,
MPW					
MO HEALTHNET FOR PREG WOMEN	66	154	81	339	29
EXTENDED WOMEN'S HEALTH	97	215	85	504	41
UWHS					
PERSONS	121	275	110	568	46
SHOW ME HEALTHY BABIES					_
PERSONS	0	0	0	6	0
*** BCCT					
PERSONS	0	17	2	16	1
PRESUMPTIVE ELIGIBILITY PERSONS	8	0	0	16	0
TRESONI TIVE ELICIBIETT I ERCONO	0	<u> </u>	0		0
*** PE FOR KIDS	0	0	0	2	0
*** MHCC					
APPLICATIONS RECEIVED	0	2	0	0	0
APPLICATIONS APPROVED	0	1	0	0	0
APPLICATIONS REJECTED	0	0	0	0	0
APPLICATIONS PENDING	0	1	0	0	0
PERSONS	4	6	0	11	0
*** REFUGEE					
APPLICATIONS RECEIVED	0	0	0		
APPLICATIONS APPROVED	0	0	0	0	0

			2111		0147	
	SW BENTON	SW CAMDEN	SW CEDAR	SW CHRISTIAN	SW	
*** REFUGEE (CONTINUED)	BENTON	CAMDEN	CEDAR	CHRISTIAN	DADE	
APPLICATIONS REJECTED	0	0	0	0	0	
APPLICATIONS PENDING	0	0		0	0	
CASES	0	0	0	1	0	
PERSONS	0	0	0	1	0	
TOTAL PAYMENTS	\$0	\$0	\$0	\$136	\$0	
	ΨΟ	Ψ	Ψ	Ψ100	ΨΟ	
*** SSI ONLY						
PERSONS	0	1	2	1	0	
	<u>~</u>					
*** SSI-SP						
PERSONS	0	0	0	0	0	
TOTAL PAYMENTS	\$0	\$0	\$0	\$0	\$0	
	·		·		·	
*** SP ONLY						
PERSONS	1	0	0	0	0	
TOTAL PAYMENTS	\$65	\$0	\$0	\$0	\$0	
					,	
*** MHABD						
APPLICATIONS RECEIVED	61	67	35	121	11	
APPLICATIONS APPROVED	30	23	13	55	4	
APPLICATIONS REJECTED	49	49	23	68	9	
APPLICATIONS PENDING	69	87	40	144	12	
BLIND PENSION						
PERSONS	17	10	6	23	3	
PAYMENTS	\$12,206	\$7,180	\$4,308	\$16,514	\$2,154	
SUPPLEMENTAL AID TO THE BLIND						
PERSONS	5	3	3	5	1	
PAYMENTS	\$3,416	\$1,504	\$830	\$3,024	\$402	
SPENDDOWN						
PERSONS	80	136	69	146	22	
NON-SPENDDOWN						
PERSONS	754	984	586	1,288	239	
TICKET-TO-WORK						
NON-PREMIUM PERSONS	1	5	0	0	0	
PREMIUM PERSONS	3	7	4	5	1	
NURSING CARE						
TOTAL PERSONS	39	9	36	227	0	
RCF-II	31	4	1	198	0	
RCF-I	8	5	35	24	0	
SNF-ICF	0	0	0	5	0	
TOTAL PAYMENTS	\$11,938	\$2,364	\$7,509	\$73,092	\$0	
RCF-II	\$10,290	\$1,334	\$299	\$66,053	\$0	
RCF-I	\$0	\$0	\$0	\$2,095	\$0	
SNF-ICF	\$1,648	\$1,030	\$7,210	\$4,944	\$0	
OMP						
QMB DEDSONS	400	440	^1	450	40	
PERSONS	102	113	61	150	40	
CI MD						
SLMB DEDSONS	450	200	400	202	22	
PERSONS	156	200	129	339	60	
VENDOR						
VENDOR DEDSONS	470	450	440	200		
PERSONS	176	152	116	206	53	

	SW	SW	SW	SW	SW
	DALLAS	DOUGLAS	GREENE	HENRY	HICKORY
*** FAMILY MO HEALTHNET NON-FFM					
APPLICATIONS RECEIVED	23	23	387	25	8
APPLICATIONS APPROVED	9	9	162	14	4
APPLICATIONS REJECTED	3	5	102	6	4
APPLICATIONS WITHDRAWN	7	9	165	8	3
APPLICATIONS PENDING	21	29	366	33	8
*** FAMILY MO HEALTHNET FFM					
APPLICATIONS RECEIVED	3	2	60	3	2
APPLICATIONS APPROVED	1	0	21	0	1
APPLICATIONS REJECTED	2	2	25	1	2
APPLICATIONS WITHDRAWN	1	0	35	2	1
APPLICATIONS PENDING	7	8	94	9	3
MO HEALTHNET FOR KIDS					
NON-CHIP POVERTY CHILDREN	1,034	1,086	15,226	1,407	527
CHIP NO COST CHILDREN	3	2	40	3	6
CHIP PREMIUM CHILDREN	140	105	1,227	123	47
MO HEALTHNET FOR FAMILIES					
PARENTS/CARETAKERS	340	292	4,537	375	173
CHILDREN	556	460	7,737	651	261
TRANSITIONAL MO HEALTHNET					
PARENTS/CARETAKERS	0	0	0	0	0
CHILDREN	0	0	0	0	0
TOTAL MHK/MHF/TMH					
FAMILIES	911	841	13,006	1,159	456
PARENTS/CARETAKERS	340	292	4,537	375	173
CHILDREN	1,733	1,653	24,230	2,184	841
	.,	.,	_ :,;	_,,,,,	
NEWBORNS					
CHILDREN	234	211	3,659	287	104
MPW					
MO HEALTHNET FOR PREG WOMEN	83	102	1,439	98	33
EXTENDED WOMEN'S HEALTH	108	93	1,880	141	51
UWHS					
PERSONS	108	135	2,263	186	64
			·		
SHOW ME HEALTHY BABIES					
PERSONS	0	0	20	0	0
*** BCCT					
PERSONS	4	9	183	2	0
PRESUMPTIVE ELIGIBILITY PERSONS	0	0	2		0
*** PE FOR KIDS	0	1	36	0	2
*** MHCC					
APPLICATIONS RECEIVED	0	0	4	1	0
APPLICATIONS APPROVED	0	0	5		0
APPLICATIONS REJECTED	0	0	0		0
APPLICATIONS PENDING	0	0	0	_	0
PERSONS	1	0	48	_	0
	!	0	40	٦	0
*** REFUGEE					
APPLICATIONS RECEIVED	0	0	0	0	0
APPLICATIONS RECEIVED  APPLICATIONS APPROVED	0	0	0		
AL F LICATIONS APPROVED	0	0	0	<u> </u>	0

	2	2111	2111		0144
	SW DALLAS	SW	SW GREENE	SW	SW
*** REFUGEE (CONTINUED)	DALLAS	DOUGLAS	GREENE	HENRY	HICKORY
APPLICATIONS REJECTED	0	0	0	0	0
APPLICATIONS PENDING	0	0	0	0	0
CASES	0	0	12	0	0
PERSONS	0	0	14	0	0
TOTAL PAYMENTS	\$0	\$0	\$1,828	\$0	\$0
	7.	**	<b>+</b> 1,5=5	***	**
*** SSI ONLY					
PERSONS	1	0	12	0	0
*** SSI-SP					
PERSONS	0	1	6	0	0
TOTAL PAYMENTS	\$0	\$60	\$626	\$0	\$0
*** SP ONLY					
PERSONS	0	0	0	0	0
TOTAL PAYMENTS	\$0	\$0	\$0	\$0	\$0
*** MHABD					
APPLICATIONS RECEIVED	48	42	559	75	22
APPLICATIONS APPROVED	34	17	259	26	12
APPLICATIONS REJECTED	27	24	398	41	8
APPLICATIONS PENDING	57	40	709	93	33
BLIND PENSION					
PERSONS	5	4	117	16	4
PAYMENTS	\$3,590	\$2,872	\$84,006	\$11,488	\$2,872
SUPPLEMENTAL AID TO THE BLIND					
PERSONS	3	1	61	5	3
PAYMENTS	\$1,953	\$718	\$35,844	\$3,047	\$1,661
	φ.,σσσ	ψ σ	φοσ,σ	ψο,σ	ψ.,σσ.
SPENDDOWN					
PERSONS	65	65	828	89	42
NON-SPENDDOWN					
PERSONS	685	608	8,002	914	352
TICKET-TO-WORK					
NON-PREMIUM PERSONS	0	2	9	1	0
PREMIUM PERSONS	3	2	67	8	0
NURSING CARE					
TOTAL PERSONS	29	11	255	48	1
RCF-II	2	11	226	39	1
RCF-I	27	0	27	9	0
SNF-ICF	0	0	2	0	0
TOTAL PAYMENTS	\$5,940	\$3,762	\$81,516	\$14,367	\$342
RCF-II	\$684	\$3,762	\$75,476	\$12,513	\$342
RCF-I	\$0	\$0	\$684	\$0	\$0
SNF-ICF	\$5,256	\$0	\$5,356	\$1,854	\$0
OMB					
QMB DEPSONS	05	7.4	907	00	40
PERSONS	95	74	827	68	48
SLMB					
PERSONS	152	128	1,235	172	85
VENDOR					
PERSONS	138	78	1,564	183	71

	SW	SW	SW	SW	SW
	JASPER	LACLEDE	LAWRENCE	MCDONALD	MILLER
*** FAMILY MO HEALTHNET NON-FFM					
APPLICATIONS RECEIVED	204	62	64	59	36
APPLICATIONS APPROVED	94	17	27	13	_
APPLICATIONS REJECTED	51	12	14	16	10
APPLICATIONS WITHDRAWN	66	16	15	20	7
APPLICATIONS PENDING	211	67	67	59	45
*** FAMILY MO HEALTHNET FFM					
APPLICATIONS RECEIVED	10	4		2	4
APPLICATIONS RECEIVED  APPLICATIONS APPROVED		0	6 2	0	
APPLICATIONS REJECTED	11	4	3	3	
APPLICATIONS WITHDRAWN	12	4	3	4	
APPLICATIONS PENDING	27	11	11	5	
ALL FIGATIONS I ENDING	21	11	11	<u>J</u>	7
MO HEALTHNET FOR KIDS					
NON-CHIP POVERTY CHILDREN	8,419	2,688	2,834	2.145	1,732
CHIP NO COST CHILDREN	12	10	6	3	
CHIP PREMIUM CHILDREN	482	268	196	109	
	.52	_50			190
MO HEALTHNET FOR FAMILIES					
PARENTS/CARETAKERS	2,175	746	759	454	466
CHILDREN	4,337	1,310	1,399	956	833
TRANSITIONAL MO HEALTHNET					
PARENTS/CARETAKERS	0	0	0	0	0
CHILDREN	0	0	0	0	0
TOTAL MHK/MHF/TMH					
FAMILIES	6,952	2,226	2,237	1,527	1,467
PARENTS/CARETAKERS	2,175	746	759	454	466
CHILDREN	13,250	4,276	4,435	3,213	2,732
NEWBORNO					
NEWBORNS CHILDREN	0.000	0.40	F.7.F.	207	050
CHILDREN	2,008	648	575	397	352
MPW					
MO HEALTHNET FOR PREG WOMEN	71.1	244	224	450	123
EXTENDED WOMEN'S HEALTH	714 836	241 307	221 292	152 154	
EXTENDED WOMENSTIEAETT	630	307	292	134	173
UWHS					
PERSONS	1,003	283	281	138	205
LINGGING	1,000	200	201	130	200
SHOW ME HEALTHY BABIES					
PERSONS	54	0	8	19	0
	-	-			-
*** BCCT					
PERSONS	41	8	8	5	9
PRESUMPTIVE ELIGIBILITY PERSONS	2	0	0	0	1
*** PE FOR KIDS	13	0	2	1	1
*** MHCC					
APPLICATIONS RECEIVED	3	0		0	
APPLICATIONS APPROVED	2	0	2	0	0
APPLICATIONS REJECTED	0	0	0	0	
APPLICATIONS PENDING	0	0		0	
PERSONS	17	4	31	2	7
*** REFUGEE					
APPLICATIONS RECEIVED	0	0	0	0	
APPLICATIONS APPROVED	0	0	0	0	0

	SW	SW	SW	SW	SW
	JASPER	LACLEDE	LAWRENCE	MCDONALD	MILLER
*** REFUGEE (CONTINUED)		-			
APPLICATIONS REJECTED	0	0	0	0	0
APPLICATIONS PENDING	0	0	0	0	0
CASES	0	0	0	3	0
PERSONS	0	0	0	4	0
TOTAL PAYMENTS	\$0	\$0	\$0	\$506	\$0
*** CCL ONLLY					
*** SSI ONLY					
PERSONS	0	0	0	0	1
*** SSI-SP					
PERSONS	0	0	0	0	1
TOTAL PAYMENTS	\$0	\$0	\$0	\$0	\$437
*** SP ONLY PERSONS	0	0	0	0	1
TOTAL PAYMENTS					(C)
TOTAL PATIMENTS	\$0	\$0	\$0	\$0	\$32
*** MHABD					
APPLICATIONS RECEIVED	330	92	125	50	65
APPLICATIONS APPROVED	114	37	46	27	24
APPLICATIONS REJECTED	211	59	60	33	43
APPLICATIONS PENDING	364	116	134	75	80
BLIND PENSION					
PERSONS	56	23	17	8	7
PAYMENTS	\$40,208	\$16,514	\$12,206	\$5,744	\$5,026
SUPPLEMENTAL AID TO THE BLIND					
	10	9	2	4	-
PERSONS PAYMENTS	18	\$4,378		4 \$2,640	5 \$2.704
PATIVIENTS	\$9,134	\$4,378	\$1,293	\$2,619	\$2,781
SPENDDOWN					
PERSONS	474	129	164	77	83
V-14-0-1-1-1-1-1-1-1-1-1-1-1-1-1-1-1-1-1-					
NON-SPENDDOWN					
PERSONS	3,701	1,400	1,123	665	813
TICKET-TO-WORK					
NON-PREMIUM PERSONS	5	2	1	1	0
PREMIUM PERSONS	27	4	4	5	9
NURSING CARE					
TOTAL PERSONS	95	84	28	0	7
RCF-II	71	49	23	0	2
RCF-I	24	33	5	0	5
SNF-ICF	0	2	0	0	0
TOTAL PAYMENTS	\$28,448	\$24,086	\$8,704	\$0	\$1,714
RCF-II	\$23,504	\$16,604	\$7,674	\$0	\$684
RCF-I	\$0	\$684	\$0	\$0	\$0
SNF-ICF	\$4,944	\$6,798	\$1,030	\$0	\$1,030
QMB					
PERSONS	337	156	151	63	105
SLMB					
PERSONS	595	245	244	132	168
VENDOR					
VENDOR PERSONS	536	196	204	113	242
I LINOUNO	536	196	204	113	243

APPLICATIONS APPROVED  APPLICATIONS RELIGETED  B BAPPLICATIONS RELIGETED  APPLICATIONS SELECTED  APPLICATIONS PENDING  APPLICATIONS PENDING  APPLICATIONS PENDING  APPLICATIONS PENDING  APPLICATIONS PENDING  APPLICATIONS PERDING  APPLICATIONS RECEIVED  APPLICATIONS APPROVED  APPLICATIONS RECEIVED  APPLICATIONS RELIGETED  APPLICATIONS RELIGETED  APPLICATIONS RELIGETED  APPLICATIONS RELIGETED  APPLICATIONS PENDING  AP		SW	SW	SW	SW	SW
APPLICATIONS RECEIVED 35 86 16 38 11 38 11 38 11 38 11 38 11 39 38 11 31 39 38 11 31 39 38 39 39 31 39 39 39 39 39 39 39 39 39 39 39 39 39		MORGAN	NEWTON	OZARK	POLK	ST CLAIR
APPLICATIONS APPROVED  APPLICATIONS RELECTED  APPLICATIONS RELECTED  APPLICATIONS RELECTED  APPLICATIONS SELECTED  APPLICATIONS PENDING  APPLICATIONS PENDING  APPLICATIONS PENDING  APPLICATIONS RECENTED  APPLICATIONS RECENTED  APPLICATIONS RECENTED  APPLICATIONS RECENTED  APPLICATIONS RECENTED  APPLICATIONS RECENTED  APPLICATIONS REJECTED  AP	*** FAMILY MO HEALTHNET NON-FFM					
APPLICATIONS REJECTED 6 24 3 10 3 APPLICATIONS WITHDRAWN 14 26 9 9 11 5 APPLICATIONS WITHDRAWN 14 26 9 9 11 5 APPLICATIONS WITHDRAWN 15 10 10 11 5 APPLICATIONS RECEIVED 1 1 8 4 1 9 1 APPLICATIONS RECEIVED 1 1 8 4 4 9 1 10 1 10 1 10 1 10 1 10 1 10 1 1	APPLICATIONS RECEIVED	35	86	16	38	15
APPLICATIONS WITHDRAWN APPLICATIONS PERDINING 37 103 18 44 15  ***FAMILY MO HEALTHNET FFM APPLICATIONS RECEIVED 1 1 8 4 9 1  ***FAMILY MO HEALTHNET FFM APPLICATIONS RECEIVED 1 1 8 0 3 0 3 0  APPLICATIONS APPROVED 1 1 8 0 4 9 9 1  APPLICATIONS APPROVED 1 1 8 0 4 9 9 1  APPLICATIONS APPROVED 2 2 2 0 0 1 1 0  APPLICATIONS PERDINING 4 7 1 1 4 0  APPLICATIONS WITHDRAWN 4 7 1 1 4 0  APPLICATIONS PERDINING 5 2 0 9 0  MO HEALTHNET FOR KIDS NON-CHIP POVERTY CHILDREN 1,378 3,904 926 2,077 577  APPLICATIONS PERDINING 5 1 10 9 0  CHIP PREMIUM CHILDREN 15 293 76 170 44  ***HEALTHNET FOR FAMILIS PARENTIS/CARETAKERS 380 673 190 572  TRANSITIONAL MO HEALTHNET APARENTIS/CARETAKERS 0 0 0 0 0 0  TRANSITIONAL MO HEALTHNET APARENTIS/CARETAKERS 0 0 0 0 0 0 0  TRANSITIONAL MO HEALTHNET APARENTIS/CARETAKERS 11,145 3,005 757 1,625 488  TOTAL MINIMMFFTMH APARENTIS/CARETAKERS 380 873 190 677 1,625 488  TOTAL MINIMMFFTMH APARENTIS/CARETAKERS 380 873 190 677 1,625 488  TOTAL MINIMMFFTMH APARENTIS/CARETAKERS 380 873 190 677 1,625 488  TOTAL MINIMMFFTMH APARENTIS/CARETAKERS 380 873 190 677 1,625 488  TOTAL MINIMMFFTMH APARENTIS/CARETAKERS 380 873 190 677 1,625 488  TOTAL MINIMMFFTMH APARENTIS/CARETAKERS 380 873 190 677 1,625 488  TOTAL MINIMMFFTMH APARENTIS/CARETAKERS 380 873 190 677 1,625 488  TOTAL MINIMMFFTMH APARENTIS/CARETAKERS 380 873 190 677 1,625 488  TOTAL MINIMMFFTMH APARENTIS/CARETAKERS 380 873 190 677 1,625 488  TOTAL MINIMMFFTMH APARENTIS/CARETAKERS 380 873 190 677 1,625 488  TOTAL MINIMMFFTMH APARENTIS/CARETAKERS 380 873 190 677 1,625 488  TOTAL MINIMMFFTMH APARENTIS/CARETAKERS 380 873 190 677 1,625 488  TOTAL MINIMMFFTMH APARENTIS/CARETAKERS 380 873 190 677 1,625 488  TOTAL MINIMMFFTMH APARENTIS/CARETAKERS 380 873 190 677 1,625 488  TOTAL MINIMMFFTMH APARENTIS/CARETAKERS 380 873 190 677 1,625 488  TOTAL MINIMMFFTMH APARENTIS/CARETAKERS 380 873 190 677 1,625 488  TOTAL MINIMMFFTMH APARENTIS/CARETAKERS 380 873 190 677 1,625 488  TOTAL MINIMMFFTMH APARENTIS/CARETAKERS APARENTIS/CARETAKERS APARENTIS/CARETAKERS APARENTIS/CARETAKERS		10	32	6	19	7
APPLICATIONS PENDING  37 103 18 44 15  ***FAMILY MO HEALTHNET FFM  APPLICATIONS RECEIVED  1 1 8 4 9 1  APPLICATIONS RECEIVED  1 1 3 0 0 3 0 0  APPLICATIONS RECEIVED  1 1 3 0 0 3 0 0  APPLICATIONS RECEIVED  2 2 0 0 1 1  APPLICATIONS RECEIVED  APPLICATIONS WITHDRAWN  4 7 1 1 4 0  APPLICATIONS WITHDRAWN  4 21 5 8 2  APPLICATIONS PENDING  4 21 5 8 6 2  ***MON-CHIP POVERTY CHILDREN  5 1 1 2 0 9 0 0  APPLICATIONS OF HILDREN  5 1 10 9 0 0  APPLICATIONS OF HILDREN  5 1 10 9 0 0  APPLICATIONS OF HILDREN  5 1 10 9 0 0  APPLICATIONS OF HILDREN  5 1 10 9 0 0  APPLICATIONS OF HILDREN  5 1 10 9 0 0  APPLICATIONS OF HILDREN  5 1 10 9 0 0  APPLICATIONS OF HILDREN  5 1 10 9 0 0  APPLICATIONS OF HILDREN  5 1 10 9 0 0  APPLICATIONS OF HILDREN  5 1 10 9 0 0  APPLICATIONS OF HILDREN  5 1 10 9 0 0  APPLICATIONS OF HILDREN  5 1 10 9 0 0  APPLICATIONS OF HILDREN  5 1 10 9 0 0  APPLICATIONS OF HILDREN  5 1 10 0 0 0 0 0  APPLICATIONS OF HILDREN  5 1 10 0 0 0 0 0 0  APPLICATIONS OF HILDREN  5 1 10 0 0 0 0 0 0 0  APPLICATIONS OF HILDREN  5 1 10 0 0 0 0 0 0 0 0  APPLICATIONS OF HILDREN  5 1 10 0 0 0 0 0 0 0 0 0  APPLICATIONS OF HILDREN  5 1 10 0 0 0 0 0 0 0 0 0 0 0 0 0 0 0 0 0	APPLICATIONS REJECTED	6	24	3	10	3
### FAMILY MO HEALTHNET FFM APPLICATIONS RECEIVED APPLICATIONS RELECTED  2 2 2 0 1 1 0 APPLICATIONS REMAIN APPLICATIONS APPROVED APPLICATIONS RECEIVED APPLICATIONS REMEMBER  APPLICATIONS RECEIVED APPLICATIONS RECEIVED APPLICATIONS RECEIVED APPLICATIONS REMAIN APPLICATIONS APPROVED A 1 3 0 0 1 3 1 0 0 9 0 0 0 0 0 0 0 0 0 0 0 0 0 0 0 0	APPLICATIONS WITHDRAWN	14	26	9	11	5
APPLICATIONS RECEIVED APPLICATIONS PREVIEWD APPLICATIONS PREVIEWD APPLICATIONS REJECTED 1	APPLICATIONS PENDING	37	103	18	44	13
APPLICATIONS RECEIVED APPLICATIONS PREVIEWD APPLICATIONS PREVIEWD APPLICATIONS REJECTED 1						
APPLICATIONS APPROVED APPLICATIONS REJECTED APPLICATIONS REJECTED APPLICATIONS WITHDRAWN APPLICATIONS APPROVED APPLICATIONS APPROVED APPLICATIONS APPROVED APPLICATIONS APPLICATIONS PERDONS APPLICATIONS PERDONS APPLICATIONS APPROVED APPLICATIONS APPLICATIONS PERDONS APPLICATIONS APPROVED APPLICATIONS PENDING APPLICATIONS APPLICATIONS APPLICATIONS PERDONS APPLICATIONS APPROVED APPLICATIONS PERDONS APPLICATIONS APPROVED APPLICATIONS PERDONS APPLICATIONS APPROVED APPLICATIONS PERDONS APPLICATIONS PERDONS APPLICATIONS PERDONS APPLICATIONS PERDONS APPLICATIONS APPROVED APPLICATIONS PERDONS APPLICATIO						
APPLICATIONS REJECTED 2 2 0 0 1 4 6 6 APPLICATIONS WITHDRAWN 4 7 1 1 4 4 6 6 APPLICATIONS WITHDRAWN 4 7 1 1 4 4 6 6 APPLICATIONS PENDING 4 21 5 6 8 2 2 7 8 8 2 2 8 8 2 2 8 8 8 2 2 8 8 8 2 2 8 8 8 2 2 8 8 8 2 2 8 8 8 2 2 8 8 8 2 2 8 8 8 2 2 8 8 8 2 2 8 8 8 2 2 8 8 8 2 2 8 8 8 2 2 8 8 8 2 2 8 8 8 2 2 8 8 8 8 2 2 8 8 8 2 2 8 8 8 8 2 2 8 8 8 8 2 2 8 8 8 8 2 2 8 8 8 8 2 8 8 8 8 2 8		<u>`</u>				
APPLICATIONS WITHDRAWN APPLICATIONS PENDING APPLICATIONS REJECTED APPLICATIONS PELICIFIC PENSIONS APPLICATIONS PELICIFIC D APPLICATIONS PELI						
APPLICATIONS PENDING  4 21 5 8 2  MO HEALTHNET FOR KIDS  NON-CHIP POVERTY CHILDREN  1,378 3,904 926 2,077 576  CHIP NO COST CHILDREN  3 12 0 9 9 (  CHIP POVERTY CHILDREN  1,378 3,904 926 2,077 576  CHIP NO COST CHILDREN  3 12 0 9 9 (  CHIP POVERTY CHILDREN  151 293 76 170 448  MO HEALTHNET FOR FAMILIES  MO HEALTHNET FOR FAMILIES  CHILDREN  670 1,715 385 979 300  TRANSITIONAL MO HEALTHNET  PARENTS/CARETAKERS  0 0 0 0 0 0 0 (  CHIDREN  0 0 0 0 0 0 (  CHILDREN  1,145 3,005 757 1,625 485  PARENTS/CARETAKERS  CHILDREN  2,202 5,924 1,387 3,235 924  NEWBORNS  CHILDREN  2,202 5,924 1,387 3,235 924  NEWBORNS  CHILDREN  2,203 5,924 1,387 3,235 924  NEWBORNS  CHILDREN  2,204 8,88 100 408 951  NPW  MDW  MDW  MDW  MD HEALTHNET FOR PREG WOMEN  8 278 53 155 448  EXTENDED WOMEN'S HEALTH  136 410 89 173 465  SHOW ME HEALTHY BABIES  PERSONS  144 404 97 2,445 661  SHOW ME HEALTHY BABIES  PERSONS  2 2 2 0 0 3 1 1  ""BCCT  PERSONS  2 2 2 0 0 3 1 1  ""BCCT  PERSONS  3 2 0 0 0 0 0  1 0 0 0  1 0 0 0  1 0 0 0 0  1 0 0 0 0						_
MO NEALTHNET FOR KIDS						
NON-CHIP POVERTY CHILDREN	APPLICATIONS PENDING	4	21	5	8	2
NON-CHIP POVERTY CHILDREN	MO HEVI THNET EOD KIDS					
CHIP NO COST CHILDREN  51 293 76 170 46  CHIP PREMIUM CHILDREN  151 293 76 170 46  MO HEALTHNET FOR FAMILIES  PARENTS/CARETAKERS  380 873 190 572 177  CHILDREN  670 1,715 385 979 300  TRANSITIONAL MO HEALTHNET  PARENTS/CARETAKERS  0 0 0 0 0 0  TOTAL MHKMHF/TMH  FAMILIES  1,145 3,005 757 1,625 485  PARENTS/CARETAKERS  380 873 190 572 177  CHILDREN  0 0 0 0 0 0  CHILDREN  1,145 3,005 757 1,625 485  PARENTS/CARETAKERS  380 873 190 572 177  CHILDREN  1,145 3,005 757 1,625 485  PARENTS/CARETAKERS  380 873 190 572 177  CHILDREN  2,202 5,924 1,387 3,235 922  NEWBORNS  CHILDREN  249 888 160 408 97  MPW  MO HEALTHNET FOR PREG WOMEN  88 276 53 155 485  MPW MO HEALTHNET FOR PREG WOMEN  88 276 53 155 485  MPW MO HEALTHNET FOR PREG WOMEN  88 276 53 155 485  MPW MO HEALTHY BABIES  PERSONS  144 404 97 245 61  SHOW ME HEALTHY BABIES  PERSONS  144 404 97 245 61  SHOW ME HEALTHY BABIES  PERSONS  144 404 97 245 61  SHOW ME HEALTHY BABIES  PERSONS  145 40 97 245 61  SHOW ME HEALTHY BABIES  PERSONS  10 0 0 0 0 0 0 0 0 0 0 0 0 0 0 0 0 0 0		1 270	2.004	036	2.077	F76
CHIP PREMIUM CHILDREN 151 293 76 170 48  MO HEALTHNET FOR FAMILIES 3		•	,		•	
MO HEALTHNET FOR FAMILIES PARENTS/CARETAKERS 380 873 190 572 176 CHILDREN 670 1,715 385 979 300 301 TRANSITIONAL MO HEALTHNET PARENTS/CARETAKERS 0						-
PARENTS/CARETAKERS 380 873 190 572 176 CHILDREN 670 1,715 385 979 30  TRANSITIONAL MO HEALTHNET	CHILL LIKEWIGH CHIEDKEN	151	293	70	170	40
PARENTS/CARETAKERS 380 873 190 572 176 CHILDREN 670 1,715 385 979 30  TRANSITIONAL MO HEALTHNET	MO HEALTHNET FOR FAMILIES					
CHILDREN 670 1,715 385 979 300  TRANSITIONAL MO HEALTHNET  PARENTS/CARETAKERS 0 0 0 0 0 0 0 0  CHILDREN 0 0 0 0 0 0 0 0 0  TOTAL MHX/MHF/TMH 5 5 1,145 3,005 757 1,625 483  PARENTS/CARETAKERS 380 873 190 572 175  CHILDREN 2,202 5,924 1,387 3,235 922  NEWBORNS		380	873	190	572	176
PARENTS/CARETAKERS 0 0 0 0 0 0 0 0 0 0 0 0 0 0 0 0 0 0 0						300
PARENTS/CARETAKERS 0 0 0 0 0 0 0 0 0 0 0 0 0 0 0 0 0 0 0		0.0	.,	000	0.0	300
CHILDREN 0 0 0 0 0 0 0 0 0 0 0 0 0 0 0 0 0 0 0	TRANSITIONAL MO HEALTHNET					
CHILDREN 0 0 0 0 0 0 0 0 0 0 0 0 0 0 0 0 0 0 0	PARENTS/CARETAKERS	0	0	0	0	0
FAMILIES 1,145 3,005 757 1,625 485 PARENTS/CARETAKERS 380 873 190 572 176 CHILDREN 2,202 5,924 1,387 3,235 924  NEWBORNS	CHILDREN	0	0		0	0
FAMILIES 1,145 3,005 757 1,625 485 PARENTS/CARETAKERS 380 873 190 572 176 CHILDREN 2,202 5,924 1,387 3,235 924  NEWBORNS						
PARENTS/CARETAKERS 380 873 190 572 176 CHILDREN 2,202 5,924 1,387 3,235 924  NEWBORNS CHILDREN 249 888 160 408 97  MPW MO HEALTHNET FOR PREG WOMEN 88 278 53 155 45 EXTENDED WOMEN'S HEALTH 136 410 89 173 48  UWHS PERSONS 144 404 97 245 61  SHOW ME HEALTHY BABIES PERSONS 2 2 22 0 3 3 11  ""BCCT PERSONS 6 13 3 2 4 6 61  ""BCCT PERSONS 6 13 3 2 4 6 61  ""PE FOR KIDS 3 2 0 0 0 0 0 0 0 0 0 0 0 0 0 0 0 0 0 0	TOTAL MHK/MHF/TMH					
CHILDREN   2,202   5,924   1,387   3,235   924	FAMILIES	1,145	3,005	757	1,625	483
NEWBORNS CHILDREN 249 888 160 408 97 MPW MO HEALTHITF FOR PREG WOMEN 88 278 53 155 45 EXTENDED WOMEN'S HEALTH 136 410 89 173 45  UWHS UWHS  PERSONS 144 404 97 245 61  SHOW ME HEALTHY BABIES PERSONS 2 2 2 0 3 1 1 ***BCCT PERSONS 6 13 3 2 4 PRESUMPTIVE ELIGIBILITY PERSONS 0 0 0 0 0 0 0 0 0 0 0 0 0 0 0 0 0 0 0	PARENTS/CARETAKERS	380	873	190	572	176
CHILDREN 249 888 160 408 97  MPW	CHILDREN	2,202	5,924	1,387	3,235	924
CHILDREN 249 888 160 408 97  MPW						
MPW	NEWBORNS					
MO HEALTHNET FOR PREG WOMEN	CHILDREN	249	888	160	408	97
MO HEALTHNET FOR PREG WOMEN						
EXTENDED WOMEN'S HEALTH 136 410 89 173 45  UWHS  PERSONS 144 404 97 245 61  SHOW ME HEALTHY BABIES  PERSONS 2 2 22 0 3 3 11  **** BCCT						
UWHS PERSONS 144 404 97 245 61  SHOW ME HEALTHY BABIES PERSONS 2 22 00 3 11  **** BCCT PERSONS 6 13 3 3 2 4  PRESUMPTIVE ELIGIBILITY PERSONS 0 0 0 0 0 0 0 0 0 0 0 0 0 0 0 0 0 0 0	MO HEALTHNET FOR PREG WOMEN	88			155	49
PERSONS	EXTENDED WOMEN'S HEALTH	136	410	89	173	49
PERSONS						
SHOW ME HEALTHY BABIES						
PERSONS 2 2 22 0 3 1 1 1 1 1 1 1 1 1 1 1 1 1 1 1 1 1 1	PERSONS	144	404	97	245	61
PERSONS 2 2 22 0 3 1 1 1 1 1 1 1 1 1 1 1 1 1 1 1 1 1 1	OLION ME LIEAL TUN DADIES					
*** BCCT PERSONS 6 13 3 2 4 PRESUMPTIVE ELIGIBILITY PERSONS 0 0 0 0 0 0 0 0 0 0 0 0 0 0 0 0 0 0 0			00	0	2	4
PERSONS         6         13         3         2         4           PRESUMPTIVE ELIGIBILITY PERSONS         0         0         0         0         0         0         0           **** PE FOR KIDS         3         2         0	PERSONS	2	22	0	3	1
PERSONS         6         13         3         2         4           PRESUMPTIVE ELIGIBILITY PERSONS         0         0         0         0         0         0         0           **** PE FOR KIDS         3         2         0	*** PCCT					
PRESUMPTIVE ELIGIBILITY PERSONS 0 0 0 0 0 0 0 0 0 0 0 0 0 0 0 0 0 0 0		6	12	2	2	4
*** PE FOR KIDS  3 2 0 0 0 0  *** MHCC  APPLICATIONS RECEIVED 0 0 0 0 0 0  APPLICATIONS REJECTED 0 0 0 0 0 0 0  APPLICATIONS REJECTED 0 0 0 0 0 0 0  APPLICATIONS PENDING 0 0 0 0 0 0  APPLICATIONS PENDING 0 0 0 0 0 0 0  *** REFUGEE  APPLICATIONS RECEIVED 0 0 0 0 0 0 0 0 0 0 0 0 0 0 0 0 0 0 0						
**** MHCC  APPLICATIONS RECEIVED  O  O  O  O  O  O  O  O  O  APPLICATIONS APPROVED  O  APPLICATIONS REJECTED  O  O  O  O  O  O  O  O  O  O  O  O  O	FRESUMFTIVE ELIGIBILITY FERSONS	0	0	0	0	U
**** MHCC  APPLICATIONS RECEIVED  O  O  O  O  O  O  O  O  O  APPLICATIONS APPROVED  O  APPLICATIONS REJECTED  O  O  O  O  O  O  O  O  O  O  O  O  O	*** PE FOR KIDS	3	2	0	0	0
APPLICATIONS RECEIVED 0 0 0 0 0 0 0 0 0 0 0 0 0 0 0 0 0 0 0	TETOK KIBO	3		0	0	0
APPLICATIONS APPROVED 0 0 0 0 0 0 0 0 0 0 0 0 0 0 0 0 0 0 0	*** MHCC					
APPLICATIONS APPROVED 0 0 0 0 0 0 0 0 0 0 0 0 0 0 0 0 0 0 0	APPLICATIONS RECEIVED	0	0	0	0	0
APPLICATIONS REJECTED         0	<u> </u>					
APPLICATIONS PENDING         0					_	
PERSONS 2 4 0 8 0  *** <b>REFUGEE</b> APPLICATIONS RECEIVED 0 0 0 0 0 0	<u> </u>					
*** <b>REFUGEE</b> APPLICATIONS RECEIVED  0 0 0 0 0 0 0 0					_	
APPLICATIONS RECEIVED 0 0 0 0		_			<u> </u>	
APPLICATIONS RECEIVED 0 0 0 0	*** REFUGEE					
		0	0	0	0	0

	014/	0)4/	0144	014/	CIM
	SW MORGAN	SW NEWTON	SW OZARK	SW POLK	SW ST CLAIR
*** REFUGEE (CONTINUED)	MORGAN	NEWTON	OZAKK	FOLK	31 CLAIR
APPLICATIONS REJECTED	0	0	0	0	0
APPLICATIONS PENDING	0	0	0	0	0
CASES	0	0		2	0
PERSONS	0	0		2	0
TOTAL PAYMENTS	\$0	\$0	\$0	\$272	\$0
-	Ţ	**	**	*	**
*** SSI ONLY					
PERSONS	3	1	0	1	0
*** SSI-SP					
PERSONS	0	0	0	2	0
TOTAL PAYMENTS	\$0	\$0	\$0	\$203	 \$0
	Ψ	Ψΰ	Ψ0	Ψ200	Ψ
*** SP ONLY					
PERSONS	0	0	0	0	0
TOTAL PAYMENTS	\$0	\$0	\$0	\$0	\$0
*** MHABD					
APPLICATIONS RECEIVED	62	154	32	64	27
APPLICATIONS RECEIVED  APPLICATIONS APPROVED		76			
APPLICATIONS APPROVED  APPLICATIONS REJECTED	30 24	87	18	31	14 9
APPLICATIONS REJECTED  APPLICATIONS PENDING	68	168	15 25	35 65	30
APPLICATIONS PENDING	08	108	25	65	30
BLIND PENSION					
PERSONS	14	27	6	5	10
PAYMENTS	\$10,052	\$18,668	\$4,308	\$3,590	\$7,180
SUPPLEMENTAL AID TO THE BLIND					
PERSONS	5	12	4	5	3
PAYMENTS	\$3,234	\$7,435	\$2,100	\$2,974	\$2,154
SPENDDOWN					
PERSONS	78	179	30	126	36
i Liteorio	70	170		120	
NON-SPENDDOWN					
PERSONS	862	1,444	389	1,015	406
TICKET-TO-WORK					
NON-PREMIUM PERSONS	0	2	0	0	0
PREMIUM PERSONS	9	10	0 2	0 8	0
PREIVITUM PERSONS	9	10		8	0
NURSING CARE					
TOTAL PERSONS	21	36	6	121	1
RCF-II	18	27	5	104	1
RCF-I	3	9	1	17	0
SNF-ICF	0	0	0	0	0
TOTAL PAYMENTS	\$6,774	\$11,038	\$1,916	\$38,161	\$342
RCF-II	\$6,156	\$9,184	\$1,710	\$34,784	\$342
RCF-I	\$0	\$0	\$0	\$0	\$0
SNF-ICF	\$618	\$1,854	\$206	\$3,377	\$0
OMP					
QMB PERSONS	106	152	55	123	50
LICONO	106	152	55	123	50
SLMB					
PERSONS	158	284	83	192	77
VENDOR					
PERSONS	165	378	120	278	70

	SW	SW	SW	SW	KC
	STONE	TANEY	VERNON	WEBSTER	ANDREW
*** FAMILY MO HEALTHNET NON-FFM	0.0.12		72.1.10.1	11231211	7111211211
APPLICATIONS RECEIVED	36	98	27	61	21
APPLICATIONS APPROVED	17	32	6	26	9
APPLICATIONS REJECTED	10	45	2	16	1
APPLICATIONS WITHDRAWN	15	32	8	26	5
APPLICATIONS PENDING	39	97	35	55	24
*** FAMILY MO HEALTHNET FFM	7	40			_
APPLICATIONS RECEIVED	7	10	0		5
APPLICATIONS APPROVED APPLICATIONS REJECTED	5	1 4	0	2	1
APPLICATIONS WITHDRAWN	7	10	1 2		3
APPLICATIONS PENDING	18	19	3		5
AFF EIGATIONS F ENDING	10	19	3	3	3
MO HEALTHNET FOR KIDS					
NON-CHIP POVERTY CHILDREN	1,767	4,186	1,351	2,477	641
CHIP NO COST CHILDREN	6	6	0	8	1
CHIP PREMIUM CHILDREN	168	386	129	201	50
MO HEALTHNET FOR FAMILIES					
PARENTS/CARETAKERS	484	940	341	605	178
CHILDREN	773	1,584	639	1,075	344
TRANSITIONAL MO HEALTHNET					
PARENTS/CARETAKERS	0	0	0	0	0
CHILDREN	0	0	0		0
OTHER TOTAL	Ŭ			Ŭ	· ·
TOTAL MHK/MHF/TMH					
FAMILIES	1,420	3,334	1,104	1,896	551
PARENTS/CARETAKERS	484	940	341	605	178
CHILDREN	2,714	6,162	2,119	3,761	1,036
NEWDODNE					
NEWBORNS CHILDREN	280	828	316	468	143
OTHEDICEN	200	020	310	400	143
MPW					
MO HEALTHNET FOR PREG WOMEN	117	348	116	185	45
EXTENDED WOMEN'S HEALTH	154	433	141	257	75
UWHS	100	10-	407		
PERSONS	168	497	137	263	58
SHOW ME HEALTHY BABIES					
PERSONS	0	17	0	0	0
*** BCCT					
PERSONS	9	25	6		2
PRESUMPTIVE ELIGIBILITY PERSONS	0	0	0	0	0
*** PE FOR KIDS	0	0	0	0	0
PE FOR RIDS	0	0	0	8	0
*** MHCC					
APPLICATIONS RECEIVED	0	1	0	1	0
APPLICATIONS APPROVED	0	1	0	1	0
APPLICATIONS REJECTED	0	0	0	0	0
APPLICATIONS PENDING	0	0	0	0	0
PERSONS	0	27	9	4	0
*** REFUGEE	_	_	-		_
APPLICATIONS RECEIVED	0	0	0		0
APPLICATIONS APPROVED	0	0	0	0	0

	0W T	014/	011	CVA	KC
	SW STONE	SW TANEY	SW VERNON	SW WEBSTER	KC ANDREW
*** REFUGEE (CONTINUED)	STONE	TAINET	VERNON	WEBSIER	ANDREW
APPLICATIONS REJECTED	0	0	0	0	0
APPLICATIONS PENDING	0	0	0	0	0
CASES	0	0	0	0	0
PERSONS	0	0	0	0	0
TOTAL PAYMENTS	\$0	\$0	\$0	\$0	\$0
	Ţ,	Ψ0	Ψ	Ψ0	Ψ
*** SSI ONLY					
PERSONS	2	0	0	1	0
*** SSI-SP					
PERSONS	0	0	0	0	0
TOTAL PAYMENTS	\$0	\$0	\$0	\$0	\$0
	* -	•	**	**	• •
*** SP ONLY					
PERSONS	0	0	0	0	0
TOTAL PAYMENTS	\$0	\$0	\$0	\$0	\$0
*** MHABD	+				
APPLICATIONS RECEIVED	61	128	40	79	28
APPLICATIONS APPROVED	39	55	29	20	14
APPLICATIONS REJECTED	29	77	22	41	9
APPLICATIONS PENDING	74	166	49	98	28
ALL FIGURES ENDING	74	100	49	90	20
BLIND PENSION					
PERSONS	9	26	10	9	3
PAYMENTS	\$6,462	\$18,668	\$7,180	\$6,462	\$2,154
CURRIEMENTAL AIR TO THE RUND					
SUPPLEMENTAL AID TO THE BLIND		7		7	
PERSONS	3	7	3	7	2
PAYMENTS	\$1,736	\$4,187	\$1,618	\$3,460	\$1,207
SPENDDOWN					
PERSONS	78	133	103	100	28
NON-SPENDDOWN					
PERSONS	707	1,477	827	927	261
TICKET-TO-WORK					
NON-PREMIUM PERSONS	0	2	0	2	0
PREMIUM PERSONS	3	16	6	1	0
NURSING CARE					
TOTAL PERSONS	32	45	52	23	0
RCF-II	2	11	40	21	0
RCF-I	30	34	12	1	0
SNF-ICF	0	0	0	1	0
TOTAL PAYMENTS	\$6,850	\$10,646	\$15,804	\$7,559	\$0
RCF-II	\$684	\$3,762	\$13,482	\$7,011	\$0
RCF-I	\$0	\$0	\$0	\$342	\$0
SNF-ICF	\$6,166	\$6,884	\$2,322	\$206	\$0
QMB					
PERSONS	76	192	68	144	26
		.02	30	. 111	
SLMB					
PERSONS	166	317	124	215	47
VENDOR					
VENDOR PERSONS	161	253	180	162	101
LINOUNG	101	203	180	102	101

	KC	KC	KC	KC	KC
	BUCHANAN	CLAY	DE KALB	JACKSON	PLATTE
*** FAMILY MO HEALTHNET NON-FFM					
APPLICATIONS RECEIVED	135	231	6	1,082	106
APPLICATIONS APPROVED	61	88	1	441	45
APPLICATIONS REJECTED	27	73	2	273	24
APPLICATIONS WITHDRAWN	43	97	1	373	28
APPLICATIONS PENDING	147	229	12	1,017	95
*** FAMILY MO HEALTHNET FFM					
APPLICATIONS RECEIVED	16	30	0		20
APPLICATIONS APPROVED	4	14	0		2
APPLICATIONS REJECTED	9	27	0		
APPLICATIONS WITHDRAWN	9	29	2	85	18
APPLICATIONS PENDING	20	55	3	217	35
MO HEALTHNET FOR KIDS					
NON-CHIP POVERTY CHILDREN	5,237	8.656	419	40.850	2,535
CHIP NO COST CHILDREN	9	28	0	107	2,555
CHIP PREMIUM CHILDREN	325	836	41	2,643	273
OTHE T REWIGHT OF HEBRETA	323	030	41	2,043	213
MO HEALTHNET FOR FAMILIES					
PARENTS/CARETAKERS	1,905	2,500	111	12,920	815
CHILDREN	3,633	4,561	191	28,228	1,445
TRANSITIONAL MO HEALTHNET					
PARENTS/CARETAKERS	0	1	0		
CHILDREN	0	0	0	2	0
TOTAL MULICIPALITY					
TOTAL MHK/MHF/TMH		<b>-</b> 400	0.40	20.400	
FAMILIES	4,937	7,486	346	36,436	2,341
PARENTS/CARETAKERS	1,905	2,501	111	12,920	817
CHILDREN	9,204	14,081	651	71,830	4,257
NEWBORNS					
CHILDREN	1,486	1,860	96	9,654	623
	,	,		- ,	
MPW					
MO HEALTHNET FOR PREG WOMEN	476	677	36	3,067	213
EXTENDED WOMEN'S HEALTH	637	950	44	3,953	273
UWHS					
PERSONS	675	990	41	5,042	309
SHOW ME HEALTHY BABIES					
PERSONS	7	35	0	230	18
LINGONO	,		0	200	10
*** BCCT					
PERSONS	33	15	1	116	9
PRESUMPTIVE ELIGIBILITY PERSONS	0	1	0	6	0
*** PE FOR KIDS	5	6	0	77	2
*** MHCC					
	5	6	0	15	2
APPLICATIONS RECEIVED APPLICATIONS APPROVED	5 5	6	0		
APPLICATIONS APPROVED  APPLICATIONS REJECTED	5	1	0		
APPLICATIONS REJECTED  APPLICATIONS PENDING		2			
PERSONS	0	88	0		
FERSONS	16	88	0	140	8
*** REFUGEE					
APPLICATIONS RECEIVED	1	5	0	36	0
APPLICATIONS APPROVED	0	5	0		
ALL LIOTHIONS ALL INOVED	U	1 5	U	30	L U

#### TABLE 9 MO HEALTHNET ELIGIBILITY BY REGION AND COUNTY FOR JUNE 2016

	KC	KC	KC	KC	KC
	BUCHANAN	CLAY	DE KALB	JACKSON	PLATTE
*** REFUGEE (CONTINUED)				0.707.007.	, ,, , _
APPLICATIONS REJECTED	0	0	0	2	0
APPLICATIONS PENDING	2	0	0	5	0
CASES	19	24	0	150	1
PERSONS	23	25	0	157	1
TOTAL PAYMENTS	\$2,976	\$3,226	\$0	\$15,586	\$0
*** SSI ONLY					
PERSONS	3	0	0	10	0
PERSONS	3	0	0	10	0
*** SSI-SP					
PERSONS	0	1	0	2	0
TOTAL PAYMENTS	\$0	\$5	\$0	\$127	\$0
*** SP ONLY					
PERSONS	0	0	0	2	0
TOTAL PAYMENTS	\$0	\$0	\$0	\$102	\$0
*** MHABD					
APPLICATIONS RECEIVED	226	264	13	1,482	90
APPLICATIONS APPROVED	110	103	8	591	29
APPLICATIONS REJECTED	121	182	14	854	68
APPLICATIONS PENDING	264	317	19	1,842	102
BLIND PENSION					
PERSONS	38	98	7	508	20
PAYMENTS	\$27,284	\$70,364	\$5,026	\$364,744	\$14,360
	<del></del>	*****	<del>*************************************</del>	<b>7</b> 22.,	4 : 1,000
SUPPLEMENTAL AID TO THE BLIND					
PERSONS	17	22	1	208	5
PAYMENTS	\$9,986	\$13,922	\$718	\$127,271	\$2,122
SPENDDOWN					
	222	505	20	4.044	400
PERSONS	338	505	39	1,911	100
NON-SPENDDOWN					
PERSONS	2,902	2,887	219	17,354	728
TICKET-TO-WORK	4			00	
NON-PREMIUM PERSONS	4	5	0	23	1
PREMIUM PERSONS	21	28	2	124	18
NURSING CARE					
TOTAL PERSONS	162	152	31	563	83
RCF-II	85	133	25	362	40
RCF-I	76	19	5	140	42
SNF-ICF	1	0	1	61	1
TOTAL PAYMENTS	\$39,063	\$48,918	\$9,872	\$167,760	\$21,360
RCF-II	\$25,384	\$45,339	\$8,500	\$116,371	\$12,483
RCF-I	\$205	\$0	\$342	\$24,676	\$292
SNF-ICF	\$13,474	\$3,579	\$1,030	\$26,713	\$8,585
OMP					
QMB PERSONS	247	311	33	1,618	78
. 200.10	247	311	33	1,010	70
SLMB					
PERSONS	441	525	48	2,648	136
VENDOR					
VENDOR PERSONS	514	576	101	2.702	200
I LIVOONO	514	5/6	101	3,703	206

#### TABLE 9 MO HEALTHNET ELIGIBILITY BY REGION AND COUNTY FOR JUNE 2016

	0.71	O.T.I	O.T.I	071	0.71	
	STL FRANKLIN	STL JEFFERSON	STL ST CHARLES	STL ST LOUIS COUNTY	STL ST LOUIS CITY	UNKNOWN
*** FAMILY MO HEALTHNET NON-FFM	I KANKLIN	JEIT EKSON	31 CHARLES	31 20013 0001111	31 20013 C11 1	ONKNOWN
APPLICATIONS RECEIVED	107	203	235	798	386	84
APPLICATIONS APPROVED	51	84	106	300	152	2
APPLICATIONS REJECTED	20	46	64	203	86	29
APPLICATIONS WITHDRAWN	31	64	90	317	113	14
APPLICATIONS PENDING	106	221	207	791	350	77
*** FAMILY MO HEALTHNET FFM						
APPLICATIONS RECEIVED	17	35	23	118	40	875
APPLICATIONS APPROVED	1	5	19	46	8	9
APPLICATIONS REJECTED	13	17	27	58	15	539
APPLICATIONS WITHDRAWN	6	19	19	71	28	113
APPLICATIONS PENDING	36	61	45	201	66	1,207
MO HEALTHNET FOR KIDS						
NON-CHIP POVERTY CHILDREN	4,812	9,067	9,370	41,610	21,905	151
CHIP NO COST CHILDREN	10	23	29	63	25	0
CHIP PREMIUM CHILDREN	402	847	967	2,871	804	10
	.32	5.11	331	_,011	331	10
MO HEALTHNET FOR FAMILIES						
PARENTS/CARETAKERS	1,527	3,105	2,745	12,089	7,810	114
CHILDREN	2,602	5,055	4,827	24,360	17,312	183
TRANSITIONAL MO HEALTHNET						
PARENTS/CARETAKERS	0	0	0	4	0	0
CHILDREN	0	0	0	1	0	
TOTAL MHK/MHF/TMH						
FAMILIES	4,235	8,381	8,293	36,689	20,878	201
PARENTS/CARETAKERS	1,527	3,105	2,745	12,093	7,810	114
CHILDREN	7,826	14,992	15,193	68,905	40,046	344
NEWBORNS						
NEWBORNS	4.005	0.404	0.000	0.540	5.057	40
CHILDREN	1,205	2,124	2,092	9,542	5,357	13
MPW						
MO HEALTHNET FOR PREG WOMEN	391	785	727	3,209	1,761	2
EXTENDED WOMEN'S HEALTH	558	1,059	998	4,218	2,264	7
UWHS						
PERSONS	603	1.364	1,239	7,251	4,845	29
LINGONG	003	1,304	1,239	7,231	4,645	23
SHOW ME HEALTHY BABIES						
PERSONS	2	6	25	128	87	0
*** BCCT						
PERSONS	32	28	44	320	193	0
PRESUMPTIVE ELIGIBILITY PERSONS	0	0	0	4	10	0
W DE FOR KIDO						
*** PE FOR KIDS	0	0	0	22	32	0
*** MHCC						
APPLICATIONS RECEIVED	0	3	3	22	9	0
APPLICATIONS APPROVED	0	3	3	23	9	0
APPLICATIONS REJECTED	0	0	0			C
APPLICATIONS PENDING	0	0	0	10	3	C
PERSONS	5	19	27	253	48	0
*** REFUGEE						
APPLICATIONS RECEIVED	0	0	0	1	4	C
APPLICATIONS APPROVED	0	0	0	1	4	C

#### TABLE 9 MO HEALTHNET ELIGIBILITY BY REGION AND COUNTY FOR JUNE 2016


TREFUGE (CONTINUED)							
**************************************		STL	STL	STL	STL	STL	LINIKNIOWAL
APPLICATIONS REJECTED  0 0 0 0 0 0 0 0 0 0 0 0 0 0 0 0 0 0 0	*** PEFLIGEE (CONTINUED)	FRANKLIN	JEFFERSON	ST CHARLES	ST LOUIS COUNTY	ST LOUIS CITY	UNKNOWN
APPLICATIONS PENDING  APPLICATIONS PENDING  APPLICATIONS PENDING  BLIND PENSONS  APPLICATIONS APPROVED  BAPPLICATIONS PENDING  BLIND PENSONS  APPLICATIONS APPROVED  BAY APPLICATIONS APPROVED  BAY APPLICATIONS APPROVED  BAY APPLICATIONS APPROVED  BAY APPLICATIONS PENDING  BLIND PENSONS  APPLICATIONS APPROVED  BAY APPLICATIONS APPRO		0	0	0	0	0	0
CASES 0 0 0 0 0 4 4 41 0 0 1 5 5 49 0 0 TOTAL PAYMENTS							
PERSONS		_	-				
TOTAL PAYMENTS							
**************************************			-		_		
PERSONS	TOTALTATMENTO	ΨΟ	φυ	ΨΟ	ψ042	Ψ2,100	ΨΟ
**************************************	*** SSI ONLY						
PERSONS   0	PERSONS	0	4	2	31	49	0
PERSONS   0	*** 001 00						
TOTAL PAYMENTS		0	0			7	
***SPONLY**  **PERSONS**  ***O***  **O***  ***O***  ***O*							
PERSONS         0         0         0         0         1         0           TOTAL PAYMENTS         \$0         \$0         \$0         \$0         \$63         \$0           **** MHABD         ***** WHABD         *****         ******         ******         ******         ******         *******         *******         *******         *******         *******         *******         *******         *******         *******         *******         *******         ******         ******         ******         ******         ******         ******         ******         ******         ******         ******         ******         ******         ******         ******         ******         *******         *******         ******         *******         *******         *******         *******         *******         *******         ********         *******         *******         **********         **********         ******************         ************************************	TOTAL PAYMENTS	\$0	\$0	\$110	\$164	\$184	\$0
TOTAL PAYMENTS \$0 \$0 \$0 \$0 \$0 \$63 \$0  ***********************************	*** SP ONLY						
TOTAL PAYMENTS \$0 \$0 \$0 \$0 \$0 \$0 \$0 \$0 \$0 \$0 \$0 \$0 \$0	PERSONS	0	0	0	0	1	0
APPLICATIONS RECEIVED 159 316 284 1,747 1,484 0 APPLICATIONS APPROVED 72 137 139 852 798 0 APPLICATIONS REJECTED 87 168 203 784 608 0 APPLICATIONS REJECTED 87 168 203 784 608 0 APPLICATIONS REJECTED 87 168 203 784 608 0 APPLICATIONS PROVING 221 405 315 1,526 1,136 0  BLIND PENSION 9	TOTAL PAYMENTS	\$0	\$0	\$0	\$0	\$63	\$0
APPLICATIONS RECEIVED 159 316 284 1,747 1,484 0 APPLICATIONS APPROVED 72 137 139 852 798 0 APPLICATIONS REJECTED 87 168 203 784 608 0 APPLICATIONS REJECTED 87 168 203 784 608 0 APPLICATIONS REJECTED 87 168 203 784 608 0 APPLICATIONS PROVING 221 405 315 1,526 1,136 0  BLIND PENSION 9							
APPLICATIONS APPROVED 72 137 139 852 798 0 APPLICATIONS REJECTED 87 168 203 784 608 0 APPLICATIONS PENDING 221 405 315 1.526 1.136 0 BLIND PENSION							
APPLICATIONS REJECTED 87 168 203 784 608 0 APPLICATIONS PENDING 221 405 315 1,526 1,136 0  BLIND PENSION							0
APPLICATIONS PENDING 221 405 315 1,526 1,136 0  BLIND PENSION							0
BLIND PENSION   33		_					0
PERSONS	APPLICATIONS PENDING	221	405	315	1,526	1,136	0
PERSONS	BLIND PENSION						
PAYMENTS		33	75	78	442	229	0
SUPPLEMENTAL AID TO THE BLIND   PERSONS							
PERSONS         11         20         24         153         97         0           PAYMENTS         \$5,913         \$12,367         \$13,453         \$93,530         \$56,881         \$0           SPENDOWN         SPENDO	1 ATTIMENTO	Ψ20,004	ψου,οου	ψου,σο-ι	ψοτο,στ-ι	Ψ10-1,-122	ΨΟ
PAYMENTS	SUPPLEMENTAL AID TO THE BLIND						
SPENDOWN   257   537   593   2,275   1,435   0	PERSONS	11	20	24	153	97	0
PERSONS	PAYMENTS	\$5,913	\$12,367	\$13,453	\$93,530	\$56,881	\$0
PERSONS							
NON-SPENDDOWN PERSONS 2,039 3,746 3,271 17,661 17,510 0 TICKET-TO-WORK NON-PREMIUM PERSONS 7 1 1 14 29 5 0 0 PREMIUM PERSONS 19 24 49 176 76 0  NURSING CARE TOTAL PERSONS 121 285 130 361 634 0 RCF-II 74 153 94 228 504 0 RCF-I 75 10 11 18 0 RCF-II 8NF-ICF 0 0 0 6 11 18 0 RCF-II 824,908 \$50,707 \$30,634 \$76,948 \$166,980 \$0 RCF-I \$0 \$0 \$0 \$0 \$1,095 \$1,09							
PERSONS   2,039   3,746   3,271   17,661   17,510   0   0	PERSONS	257	537	593	2,275	1,435	0
PERSONS   2,039   3,746   3,271   17,661   17,510   0   0	NON-SPENDDOWN						
NON-PREMIUM PERSONS 7 1 1 14 29 5 0 0 PREMIUM PERSONS 19 24 49 176 76 0 0 0 0 0 0 0 0 0 0 0 0 0 0 0 0 0	PERSONS	2,039	3,746	3,271	17,661	17,510	0
NON-PREMIUM PERSONS 7 1 1 14 29 5 0 0 PREMIUM PERSONS 19 24 49 176 76 0 0 0 0 0 0 0 0 0 0 0 0 0 0 0 0 0							
PREMIUM PERSONS							
NURSING CARE  TOTAL PERSONS  121  285  130  361  634  0  RCF-II  74  153  94  228  504  0  RCF-I  8NF-ICF  0 0 0 6 11 18 0  TOTAL PAYMENTS  \$34,540  \$77,141  \$38,725  \$102,583  \$194,601  \$0  RCF-II  \$0  \$0  \$0  \$6  11  18  0  TOTAL PAYMENTS  \$34,540  \$77,141  \$38,725  \$102,583  \$194,601  \$0  RCF-II  \$24,908  \$50,707  \$30,634  \$76,948  \$166,980  \$0  RCF-I  \$0  \$0  \$0  \$2,052  \$4,252  \$6,156  \$0  SNF-ICF  \$9,632  \$26,434  \$6,039  \$21,383  \$21,465  \$0  CMB  PERSONS  225  445  364  1,492  1,090  0  VENDOR							0
TOTAL PERSONS 121 285 130 361 634 0 RCF-II 74 153 94 228 504 0 RCF-I 47 132 30 122 112 0 SNF-ICF 0 0 0 6 11 18 0 TOTAL PAYMENTS \$34,540 \$77,141 \$38,725 \$102,583 \$194,601 \$0 RCF-II \$24,908 \$50,707 \$30,634 \$76,948 \$166,980 \$0 RCF-II \$0 \$0 \$0 \$2,052 \$4,252 \$6,156 \$0 SNF-ICF \$9,632 \$26,434 \$6,039 \$21,383 \$21,465 \$0 SNF-ICF \$9,632 \$445 364 1,492 1,090 0 SLMB PERSONS 225 445 364 1,492 1,090 0 VENDOR	PREMIUM PERSONS	19	24	49	176	76	0
TOTAL PERSONS 121 285 130 361 634 0 RCF-II 74 153 94 228 504 0 RCF-I 47 132 30 122 112 0 SNF-ICF 0 0 0 6 11 18 0 TOTAL PAYMENTS \$34,540 \$77,141 \$38,725 \$102,583 \$194,601 \$0 RCF-II \$24,908 \$50,707 \$30,634 \$76,948 \$166,980 \$0 RCF-II \$0 \$0 \$0 \$2,052 \$4,252 \$6,156 \$0 SNF-ICF \$9,632 \$26,434 \$6,039 \$21,383 \$21,465 \$0 SNF-ICF \$9,632 \$445 364 1,492 1,090 0 SLMB PERSONS 225 445 364 1,492 1,090 0 VENDOR	NURSING CARE						
RCF-II 74 153 94 228 504 0 RCF-I 47 132 30 122 112 0 SNF-ICF 0 0 0 6 11 18 0 TOTAL PAYMENTS \$34,540 \$77,141 \$38,725 \$102,583 \$194,601 \$0 RCF-II \$24,908 \$50,707 \$30,634 \$76,948 \$166,980 \$0 RCF-II \$0 \$0 \$0 \$2,052 \$4,252 \$6,156 \$0 SNF-ICF \$9,632 \$26,434 \$6,039 \$21,383 \$21,465 \$0  QMB PERSONS 225 445 364 1,492 1,090 0 SLMB PERSONS 473 711 636 2,387 1,585 0 VENDOR		121	285	130	361	634	0
RCF-I       47       132       30       122       112       0         SNF-ICF       0       0       6       11       18       0         TOTAL PAYMENTS       \$34,540       \$77,141       \$38,725       \$102,583       \$194,601       \$0         RCF-II       \$24,908       \$50,707       \$30,634       \$76,948       \$166,980       \$0         RCF-I       \$0       \$0       \$2,052       \$4,252       \$6,156       \$0         SNF-ICF       \$9,632       \$26,434       \$6,039       \$21,383       \$21,465       \$0         QMB       9       9       9       \$22,052       \$4,252       \$6,156       \$0         SLMB       9       9       \$26,434       \$6,039       \$21,383       \$21,465       \$0         SLMB       9       \$225       \$445       \$364       \$1,492       \$1,090       \$0         SLMB       9       \$225       \$475       \$1636       \$2,387       \$1,585       \$0         VENDOR       9       \$26,000       \$20,000       \$20,000       \$20,000       \$20,000       \$20,000       \$20,000       \$20,000       \$20,000       \$20,000       \$20,000       \$20,000 <td< td=""><td>RCF-II</td><td></td><td></td><td></td><td></td><td></td><td>0</td></td<>	RCF-II						0
SNF-ICF         0         0         6         11         18         0           TOTAL PAYMENTS         \$34,540         \$77,141         \$38,725         \$102,583         \$194,601         \$0           RCF-II         \$24,908         \$50,707         \$30,634         \$76,948         \$166,980         \$0           RCF-I         \$0         \$0         \$2,052         \$4,252         \$6,156         \$0           SNF-ICF         \$9,632         \$26,434         \$6,039         \$21,383         \$21,465         \$0           QMB         Image: Company of the company	RCF-I						0
TOTAL PAYMENTS         \$34,540         \$77,141         \$38,725         \$102,583         \$194,601         \$0           RCF-II         \$24,908         \$50,707         \$30,634         \$76,948         \$166,980         \$0           RCF-I         \$0         \$0         \$2,052         \$4,252         \$6,156         \$0           SNF-ICF         \$9,632         \$26,434         \$6,039         \$21,383         \$21,465         \$0           QMB         PERSONS         225         445         364         1,492         1,090         0           SLMB         PERSONS         473         711         636         2,387         1,585         0           VENDOR         VENDOR         0 <td></td> <td></td> <td></td> <td></td> <td></td> <td></td> <td>0</td>							0
RCF-II         \$24,908         \$50,707         \$30,634         \$76,948         \$166,980         \$0           RCF-I         \$0         \$0         \$2,052         \$4,252         \$6,156         \$0           SNF-ICF         \$9,632         \$26,434         \$6,039         \$21,383         \$21,465         \$0           QMB         PERSONS         225         445         364         1,492         1,090         0           SLMB         PERSONS         473         711         636         2,387         1,585         0           VENDOR         VENDOR         0		_	Ţ				\$0
RCF-I         \$0         \$0         \$2,052         \$4,252         \$6,156         \$0           SNF-ICF         \$9,632         \$26,434         \$6,039         \$21,383         \$21,465         \$0           QMB         PERSONS         225         445         364         1,492         1,090         0           SLMB         PERSONS         473         711         636         2,387         1,585         0           VENDOR         VENDOR         473         711         636         2,387         1,585         0							\$0
SNF-ICF         \$9,632         \$26,434         \$6,039         \$21,383         \$21,465         \$0           QMB         PERSONS         225         445         364         1,492         1,090         0           SLMB         PERSONS         473         711         636         2,387         1,585         0           VENDOR         VENDOR         473         711         636         2,387         1,585         0							\$0
PERSONS 225 445 364 1,492 1,090 0  SLMB PERSONS 473 711 636 2,387 1,585 0  VENDOR	SNF-ICF						\$0
PERSONS 225 445 364 1,492 1,090 0  SLMB PERSONS 473 711 636 2,387 1,585 0  VENDOR							
SLMB         636         2,387         1,585         0           VENDOR         0							
PERSONS         473         711         636         2,387         1,585         0           VENDOR         Image: Control of the contr	PERSONS	225	445	364	1,492	1,090	0
PERSONS         473         711         636         2,387         1,585         0           VENDOR         Image: Control of the contr	SI MR						
VENDOR USE OF THE PROPERTY OF		<i>∆</i> 72	711	636	2 327	1 585	0
		7/3	, , ,	030	2,001	1,505	0
PERSONS 450 1,131 793 5,572 2,590 0	VENDOR						
	PERSONS	450	1,131	793	5,572	2,590	0

# TABLE 10 FAMILY MO HEALTHNET APPLICATIONS - NON FFM JUNE 2016

								DAYS FOR A	PPLICATION F	RESOLUTION		
		#	#	#	#	PERCENT	TOTAL	15 DAYS	16-30	OVER 30	% OVER	AVERAGE
ANAL DEGLOS	A TOURSON		APPROVED	WITHDRAWN			RESOLVED	OR LESS	DAYS	DAYS	30 DAYS	DAYS
NW REGION		4	1	1	2	50.0%	4	1	2	1	25.0%	22
	CALDWELL CARROLL	3	5 1	1	0	0.0%	6 9	3	2	5	16.7%	15 31
	CARROLL	89 89	39	5 33	31	33.3% 30.1%	103	1 23	3 39	41	55.6% 39.8%	30
	CHARITON	4		33			4	23 1	39 1	2	50.0%	21
	CLINTON	25	9		1	8.3%	12	5	4	3	25.0%	23
	COOPER	18	7	7	3	17.6%	17	7	6	4	23.5%	21
	DAVIESS	10	7	1	0		8	5	3	0		12
	GENTRY	7	0	2	2	50.0%	4	1	2	1	25.0%	23
	GRUNDY	13	4	2	4	40.0%	10	5	1	4	40.0%	24
	HARRISON	15	6		0		11	7	4	0		11
	HOLT	7	4	1	0	0.0%	5	0	3	2	40.0%	27
	JOHNSON	49	23	17	15	27.3%	55	17	21	17	30.9%	27
	LAFAYETTE	40	6	14	8	28.6%	28	10	10	8	28.6%	21
	LINN	15	12	6	1	5.3%	19	7	6	6	31.6%	44
	LIVINGSTON	16	5	3	2	20.0%	10	1	4	5	50.0%	39
	MERCER	5	1	1	0	0.0%	2	1	0	1	50.0%	21
	NODAWAY	16	6	2	6	42.9%	14	4	8	2	14.3%	22
	PETTIS	66	24	19	19	30.6%	62	20	25	17	27.4%	24
	PUTNAM	8	3	4	1	12.5%	8	4	1	3	37.5%	30
	RAY	20	10	7	7	29.2%	24	9	11	4	16.7%	17
	SALINE	27	10	9	11	36.7%	30	13	8	9	30.0%	25
	SULLIVAN	10	5	5	6	37.5%	16	5	8	3		23
	WORTH	5	1	1	1	33.3%	3	1	1	1	33.3%	33
	NW TOTAL	480	190	151	123	26.5%	464	151	173	140	30.2%	26
NE REGION	ADAIR	26	11	8	5	20.8%	24	13	6	5		23
	AUDRAIN	38	17	11	8	22.2%	36	14	11	11	30.6%	28
	BOONE	181	58	47	55	34.4%	160	80	47	33		20
	CALLAWAY	37	19	15	11	24.4%	45	19	13	13	28.9%	40
	CLARK	8	6	2	3	27.3%	11	3	3	5		29
	COLE	96	40	28	22	24.4%	90	40	25	25	27.8%	22
	GASCONADE	16	6	4	4	28.6%	14	8	5	1	7.1%	14
	HOWARD KNOX	11 10	2		5 1		11	3	2	6		28 11
			8	3 5		16.7%	6	4		5	,.	38
	LEWIS LINCOLN	10 59	21	 16	2 11	13.3% 22.9%	15 48	18	6 15	15	31.3%	35
	MACON	10	5	7	3	20.0%	15	5	4	6		30
	MARION	37	13	16		27.5%	40	12	16	12		28
	MONITEAU	23						15	7			
	MONROE	8	5			12.5%	8	5	3	0		12
	MONTGOMERY	9	2			22.2%	9	3	5	1	11.1%	18
	OSAGE	14	4	4			10	5	4	1	10.0%	16
	PIKE	19	11	7			23	8	10	5		28
	RALLS	10	6				14	5	5	4		25
	RANDOLPH	31	11			25.0%	36	12	13	11	30.6%	32
	SCHUYLER	3	4		1	16.7%	6	2	3	1	16.7%	19
	SCOTLAND	4	4	0	2	33.3%	6	3	2	1	16.7%	19
	SHELBY	8	3	6			12	6	3	3	25.0%	22
	WARREN	37	5	12	10		27	6	11	10		28
	NE TOTAL	705	273	233	188	27.1%	694	293	221	180	25.9%	26
SE REGION	BOLLINGER	9	5	6	1	8.3%	12	6	2	4	33.3%	20
	BUTLER	81	34	27	15		76	31	30	15		28
	CAPE GIRARDEAU	80	26		16		63	26	19	18		26
	CARTER	10	7	2			12	3	6	3	25.0%	23
	CRAWFORD	24	8				26	8	12	6		22
	DENT	20	8				16	5	8	3		21
	DUNKLIN	72	21	28	9		58	26	15	17	29.3%	29
	HOWELL	57	18			37.9%	58	16	27	15		23
	IRON	8	2				10	3	3	4		25
	MADISON	20	7			21.1%	19	7	7	5		22
I	MARIES	10	2	2	3	42.9%	7	1	4	2	28.6%	36

# TABLE 10 FAMILY MO HEALTHNET APPLICATIONS - NON FFM JUNE 2016

								DAYS FOR A	APPLICATION I	RESOLUTION		
		#	#	#	#	PERCENT	TOTAL	15 DAYS	16-30	OVER 30	% OVER	AVERAGE
CE DECION	MICCICCIDDI	RECEIVED		WITHDRAWN	REJECTED		RESOLVED	OR LESS	DAYS	DAYS	30 DAYS	DAYS
	MISSISSIPPI NEW MADRID	16 27	5 12	8 7	3 6	18.8% 24.0%	16 25	9	2 5	5 11		21 58
	OREGON	16	8	5	4	23.5%	17	6	4	7		37
	PEMISCOT	32	9	15	7	22.6%	31	7	17	7	22.6%	56
	PERRY	27	13	4	4	19.0%	21	7	10	4		25
L	PHELPS	70	21	19	9		49	24	16	9		19
L	PULASKI	53	17	13	9		39	13	14	12		26
	REYNOLDS	2	3	1	2	33.3%	6	1	2	3	50.0%	45
	RIPLEY	22	7	6	2	13.3%	15	5	4	6	40.0%	22
	ST FRANCOIS	85	38	33	17	19.3%	88	29	34	25	28.4%	26
	STE GENEVIEVE	9	2	2	1	20.0%	5	3	2	0	0.0%	13
	SCOTT	73	39	21	15	20.0%	75	32	22	21	28.0%	26
	SHANNON	20	4	5	2	18.2%	11	8	2	1	9.1%	13
	STODDARD	54	18	21	15	27.8%	54	17	15	22		27
L	TEXAS	31	9	18	9		36	13	16	7		22
	WASHINGTON	40	14	17	6		37	10	17	10		35
	WAYNE	22	6	6	3		15	6	6	3	20.0%	19
	WRIGHT	25	12	7	5	20.8%	24	8	10	6		35
<del>                                     </del>	SE TOTAL	1,015	375	336	210		921 58	339	331	251	27.3%	28 31
SW REGION	BARRY	56 25	31 10	12	15 5	25.9% 27.8%	18	20 10	19 6	19 2	32.8% 11.1%	16
L	BATES	21	6	6	6	33.3%	18	8	5	5		25
	BENTON	30	8	9	3		20	9	7	4		22
	CAMDEN	56	13	14	17	38.6%	44	17	12	15		26
	CEDAR	16	5	6	3	21.4%	14	4	5	5		26
<del>                                     </del>	CHRISTIAN	112	47	39	22	20.4%	108	44	40	24		21
<del>                                     </del>	DADE	6	2	2	1	20.0%	5	2	1	2		41
	DALLAS	23	9	7	3	15.8%	19	10	6	3	15.8%	17
	DOUGLAS	23	9	9	5	21.7%	23	8	11	4	17.4%	25
	GREENE	387	162	165	102	23.8%	429	167	155	107	24.9%	25
	HENRY	25	14	8	6	21.4%	28	13	11	4	14.3%	18
	HICKORY	8	4	3	4	36.4%	11	3	5	3		22
	JASPER	204	94	66	51	24.2%	211	91	68	52		25
	LACLEDE	62	17	16	12	26.7%	45	21	15	9		24
<del>                                     </del>	LAWRENCE	64	27	15	14	25.0%	56	22	21	13		25
	MCDONALD	59	13	20	16		49	21	10	18		28
	MILLER	36	8	7	10	40.0%	25	8	7	10		32 28
	MORGAN	35	10	14	6		30	9	14	7	-0.070	
	NEWTON OZARK	86 16	32 6	26 9	24			31 3			<del>-</del>	1
	POLK	38	19	11	10		40	13	16		27.5%	i
	ST CLAIR	15	7	5	3			5	9	1		
	STONE	36	17	15	10		42	13	14	15	, , ,	
	TANEY	98	32	32	45		109	35	43	31		1
	VERNON	27	6	8	2			9	4	3	<b>.</b>	
	WEBSTER	61	26	26	16		68	28	17	23		•
	SW TOTAL	1,625	634	553	414	25.9%	1,601	624	559	418	26.1%	•
	ANDREW	21	9	5	1	6.7%	15	7	6	2		
	BUCHANAN	135	61	43	27	20.6%	131	55	43	33	25.2%	
	CLAY	231	88	97	73		258	87	91	80	<b>.</b>	
	DE KALB	6	1	1	2	50.0%	4	1	1	2	50.0%	
	JACKSON	1,082	441	373	273	25.1%		416	365	306		
-	PLATTE	106	45	28	24	24.7%	97	40	25	32		
-	KC TOTAL	1,581	645	547	400		1,592	606	531	455	<b>.</b>	
STL REGION		107	51	31	20			39	43	20		
	JEFFERSON ST CHARLES	203	84 106	64 90	46		194	60 103	59 80	75 77	<del>-</del>	
	ST LOUIS COUNTY	235 798	300	317	64 203	24.6% 24.8%	260 820	327	278	77 215		
	ST LOUIS COUNTY	386	152	113	86		351	172	109	70		
	STL TOTAL	1,729	693	615	419			701	569	457		1
UNKNOWN	J.L.IJIAL	1,729	2	14	29	64.4%	45	17	13	15		
STATEWIDE		7,219	2,812	2,449	1,783			2,731	2,397	1,916		



# TABLE 10A FAMILY MO HEALTHNET APPLICATIONS RESOLVED AS OF JUNE 30, 2016

		DAYS FOR	APPLICATION RE	SOLUTION		
MONTH RECEIVED	TOTAL	15 DAYS	16-30	OVER 30	% OVER	AVERAGE
BY FSD	RESOLVED	OR LESS	DAYS	DAYS	30 DAYS	DAYS
JAN-2014	13,672	280	944	12,448	91.0%	92
FEB-2014	13,247	1,838	1,410	9,999	75.5%	70
MAR-2014	20,470	2,234	3,011	15,225	74.4%	85
APR-2014	14,724	1,718	1,229	11,777	80.0%	87
MAY-2014	11,118	858	1,425	8,835	79.5%	70
JUN-2014	12,275	1,747	1,432	9,096	74.1%	67
JUL-2014	14,021	2,039	2,685	9,297	66.3%	55
AUG-2014	14,516	2,969	2,488	9,059	62.4%	51
SEP-2014	14,183	2,462	2,849	8,872	62.6%	45
OCT-2014	13,172	1,947	975	10,250	77.8%	62
NOV-2014	10,969	1,757	856	8,356	76.2%	62
DEC-2014	12,046	2,101	1,857	8,088	67.1%	47
JAN-2015	12,527	3,437	2,746	6,344	50.6%	36
FEB-2015	10,437	2,876	3,407	4,154	39.8%	36
MAR-2015	10,444	4,808	3,230	2,406	23.0%	23
APR-2015	10,402	4,579	3,576	2,247	21.6%	27
MAY-2015	8,488	5,698	1,839	951	11.2%	23
JUN-2015	9,346	6,132	2,151	1,063	11.4%	22
JUL-2015	10,308	6,869	2,318	1,121	10.9%	21
AUG-2015	10,162	5,310	3,276	1,576	15.5%	25
SEP-2015	10,106	5,509	2,629	1,968	19.5%	24
OCT-2015	9,788	5,160	2,896	1,732	17.7%	23
NOV-2015	9,279	6,797	1,546	936	10.1%	18
DEC-2015	9,769	5,225	2,689	1,855	19.0%	22
JAN-2016	10,741	3,732	4,696	2,313	21.5%	23
FEB-2016	8,532	2,989	3,475	2,068	24.2%	23
MAR-2016	8,399	3,326	3,515	1,558	18.5%	20
APR-2016	7,354	2,791	3,317	1,246	16.9%	19
MAY-2016	6,174	2,318	2,708	1,148	18.6%	20
JUN-2016	2,624	2,293	331	0	0.0%	7

NOTE: APPLICATIONS RECEIVED IN ONE MONTH MAY BE RESOLVED IN LATER MONTHS. DAYS TO RESOLVE REPRESENT THE DIFFERENCE BETWEEN THE DATE RESOLVED AND THE DATE RECEIVED BY THE FSD OFFICE FOR THOSE APPLICATIONS THAT HAVE BEEN RESOLVED AS OF THE LAST DAY OF THE REPORT MONTH. APPLICATIONS RESOLVED INCLUDE THOSE APPLICATIONS APPROVED, REJECTED OR WITHDRAWN.

# TABLE 11 FAMILY MO HEALTHNET APPLICATIONS JUNE 2016

					CATIONS WERE				
	14-701-110-011	FAX	FFM	IN PERSON	ONLINE	PAPER	PHONE	SYSTEM	TOTAL
NW REGION		0	0	0	2	1	1	0	4
	CALDWELL	0	0	0	2	1	0	0	3
	CARROLL	0	3	0	6	1	1	0	11
	CASS	0	16	0	48	7	34	0	
	CHARITON	0	2	0	2	0	2	0	6
	CLINTON	0	4	0	14	3	8	0	29
	COOPER	0	0	0	13	1	4	0	18
	DAVIESS	0	1	0	6	3	1	0	11
	GENTRY	0	1	0	3	1	3	0	_
	GRUNDY	0	0	0	8	2	3	0	13
	HARRISON	0	0	0	6	8	1	0	15
	HOLT	0	0	0	4	3	0	0	7
	JOHNSON	0	5	0	29	7	13	0	54
	LAFAYETTE	0	5	0	26	7	7	0	
	LINN	0	0	0	8	1	6	0	15
	LIVINGSTON	0	1	0	2	12	2	0	17
	MERCER	0	0	0	3	2	0	0	5
	NODAWAY	0	2	0	6	7	3	0	18
	PETTIS	0	5	0	39	9	18	0	
	PUTNAM	0	2	0	5	2	1	0	10
	RAY	0	3	0	12	6	2	0	23
	SALINE	0	9	0	20	0	7	0	36
	SULLIVAN	0	0	0	7	3	0	0	10
	WORTH	0	0	0	1	3	1	0	
	NW TOTAL	0	59	0	272	90	118	0	539
NE REGION	ADAIR	0	5	0	11	14	1	0	31
	AUDRAIN	0	3	0	13	12	13	0	41
	BOONE	0	16	0	94	55	32	0	197
	CALLAWAY	0	5	0	19	10	8	0	
	CLARK	0	1	0	1	7	0	0	9
	COLE	0	10	0	60	12	24	0	106
	GASCONADE	0	4	0	9	5	2	0	20
	HOWARD	0	1	0	7	1	3	0	12
	KNOX	0	1	0	9	1	0	0	
	LEWIS	0	3	0	3	6	1	0	13
	LINCOLN	0	3	0	30	17	12	0	62
	MACON	0	4	0	5	3	2	0	14
	MARION	0	3	0	9	26	2	0	40
	MONITEAU	0	1	0	11	9	3	0	24
	MONROE	0	1	0	3	3	2	0	
	MONTGOMERY	0	1	0	6	2	1	0	
	OSAGE	0	3	0	7	3	4	0	
	PIKE	0	5	0	6	9	4	0	
	RALLS	0	2	0	3	5	2	0	
	RANDOLPH	0	2	0	21	3	7	0	33
	SCHUYLER	0	0	0	0	3	0	0	
	SCOTLAND	0	1	0	2	1	1	0	
	SHELBY	0	2	0	4	3	1	0	_
	WARREN	0	6	0	18	14	5	0	_
	NE TOTAL	0	83	0	351	224	130	0	
	BOLLINGER	0	3	0	4	5	0	0	
	BUTLER	0	5	0	31	37	13	0	
	CAPE GIRARDEAU	0	7	0	45	14	21	0	
	CARTER	0	1	0	2	2	6	0	
	CRAWFORD	0	4	0	11	4	9	0	
	DENT	0	3	0	12	4	4	0	
	DUNKLIN	0	8	0	47	9	16	0	
	HOWELL	0	5	0	25	11	21	0	
	IRON	0	0	0	2	3	3	0	-
	MADISON	0	2	0	13	4	3	0	
	MARIES	0	2	0	7	2	1	0	12

#### TABLE 11 FAMILY MO HEALTHNET APPLICATIONS JUNE 2016

				HOW APPLIC	CATIONS WERI	F RECEIVED			
		FAX	FFM	IN PERSON	ONLINE	PAPER	PHONE	SYSTEM	TOTAL
SE REGION	MISSISSIPPI	0	0	0	8	5	3	0	16
	NEW MADRID	0	3	0	9	13	5	0	30
	OREGON	0	4	0	10	0	6	0	20
	PEMISCOT	0	0	0	15	3	14	0	32
	PERRY	0	0	0	13	6	8	0	27
	PHELPS	0	8	0	36	10	24	0	78
	PULASKI	0	8	0	39	3	11	0	61
	REYNOLDS	0	2	0	1	0	1	0	4
	RIPLEY	0	3	0	14	0	. 8		25
	ST FRANCOIS	0	5	0	46	5	34	0	90
	STE GENEVIEVE	0	4	0	5	1	3	0	13
	SCOTT	0	6	0	38	20	15	0	79
	SHANNON	0	2	0	11	4	5	0	22
		0	3	0	35	12	7	0	57
	STODDARD	_		_				_	33
	TEXAS	0	2	0	19	3	9		
	WASHINGTON	0	4	0	15	18	7	0	44
	WAYNE	0	3	0	10	4	8	0	25
	WRIGHT	0	3	0	11	3	11	0	28
	SE TOTAL	0	100	0	534	205	276	0	1,115
SW REGION	BARRY	0	6	0	27	8	21	0	62
	BARTON	0	2	0	4	17	4	0	27
	BATES	0	2	0	9	0	12	0	23
	BENTON	0	2	0	23	0	7	0	32
	CAMDEN	0	8	0	29	5	22	0	64
	CEDAR	0	5	0	10	5	1	0	21
	CHRISTIAN	0	12	0	61	40	11	0	124
	DADE	0	2	0	3	3	0	0	8
	DALLAS	0	3	0	11	6	6	0	26
	DOUGLAS	0	2	0	12	5	6	0	25
	GREENE	0	60	1	267	37	82	0	447
	HENRY	0	3	0	18	0	7	0	28
	HICKORY	0	2	0	5	1	2	0	10
	JASPER	0	18	0	110	73	21	0	222
	LACLEDE	0	4	0	36	6	20	0	66
	LAURENCE	0	6	0	25	29	10	0	70
		0	2	0	31	23	5	0	61
	MCDONALD	0	4	0	17	1	18	0	40
	MILLER					-	_		
	MORGAN	0	1	0	23	2	10	0	36 94
	NEWTON	0	8	_					
	OZARK	0	4		9				20
	POLK	0	9	0	20	14	4		47
	ST CLAIR	0	1	0	10	5	0	_	16
	STONE	0	7	0	20	2	14		43
	TANEY	0	10		59	26	13		108
	VERNON	0	0	0	14	7	6		27
	WEBSTER	0	5	0	39	15	7	0	66
	SW TOTAL	0	188	1	925	379	320	0	1,813
KC REGION	ANDREW	0	5	0	11	0	10	0	26
	BUCHANAN	0	16	0	93	8	34		151
	CLAY	0	30	0	148	24	59	0	261
	DE KALB	0	0	0	2	1	3	0	6
	JACKSON	0	151	0	621	199	262	0	1,233
	PLATTE	0	20	0	62	7	37	0	126
	KC TOTAL	0	222	0	937	239	405	0	1,803
STL REGION		0	17	0	59	33	15		124
J.L.KEOIOIV	JEFFERSON	0	35	0	120	17	66		238
	ST CHARLES	0	23	0	164	17	54	0	258
	ST LOUIS COUNTY	0	118	1	475	140	182	0	916
	ST LOUIS COUNTY	0	40	1	202	60	123	_	426
		0	233			267	440	0	
LINUXNIONA	STL TOTAL			2	1,020				1,962
UNKNOWN		0	875	0	55	12	17	0	959
STATEWIDE	1	0	1,760	3	4,094	1,416	1,706	0	8,979

NOTE: EFFECTIVE JANUARY 1, 2014, TABLE 11 WILL PROVIDE INFORMATION ABOUT HOW APPLICATIONS ARE RECEIVED.

#### TABLE 12 MHK, MHF AND TMH FAMILIES JUNE 2016

		NON-CHIP CHILD AND PARENT FAMILIES	NON-CHIP CHILD ONLY FAMILIES	CHIP FAMILIES	CHIP/NON-CHIP CHILD AND PARENT FAMILIES	CHIP/NON-CHIP CHILD ONLY FAMILIES	TOTAL FAMILIES RECEIVING
NW REGION	ATCHISON	63	124	13	0	2	202
	CALDWELL	122	274	24	0	3	423
	CARROLL	116	248	27	0	0	391
	CASS	1,183	2,458	245	1	12	3,899
	CHARITON	88	222	24	1	2	337
	CLINTON	243	475	40	0	2	760
	COOPER	205	498	50	0	2	755
	DAVIESS	126	274	20	0	5	425
	GENTRY	84	185	28	0	0	297
	GRUNDY	148	309	26	0	1	484
	HARRISON	108	352	41	1	2	504
	HOLT	47	120	15	0	1	183
	JOHNSON	564	1,117	84	1	5	1,771
	LAFAYETTE	431	916	88	4	5	1,444
	LINN	163	386	28	0	0	577
	LIVINGSTON	180	397	31	0	4	612
	MERCER	42	86	4	0	1	133
<u> </u>	NODAWAY	148	352	47	0	2	549
<u> </u>	PETTIS	718	1,824	127	0	5	2,674
	PUTNAM	50	132	19	0	0	2,074
	RAY	319	604	48	1	2	974
	SALINE	346	792	61	1	2	1,202
	SULLIVAN	122	225	11	0	1	359
	WORTH	27	63	6	0	0	96
	NW TOTAL	5,643	12,433	1,107	10	59	19,252
NE REGION	ADAIR	333	•	85	10	3	1,118
NE REGION			696 791		0	2	,
	AUDRAIN	394	_	68 381		12	1,255
	BOONE	1,623	3,795		2		5,813
	CALLAWAY	601	1,172	111	1	5	1,890
	CLARK	102	238	32	1	1	374
	COLE	894	1,873	164	1	10	2,942
	GASCONADE	178	414	39	0	1	632
	HOWARD	96	310	46	0	2	454
	KNOX	38	102	21	0	0	161
	LEWIS	101	281	25	0	2	409
	LINCOLN	811	1,514	138	2	3	2,468
	MACON	174	469	60	0	5	708
	MARION	430	1,037	74		2	,-
	MONITEAU	172	429	44			
	MONROE	115	258	31	0	1	405
	MONTGOMERY	186	353	36		1	578
	OSAGE	81	238	24		0	
	PIKE	240	544	44		1	832
	RALLS	86	246	25		2	359
	RANDOLPH	416	907	81	1	8	1,413
	SCHUYLER	67	156	15		2	240
	SCOTLAND	69	177	28		4	278
	SHELBY	83	217	21	0	0	321
	WARREN	498	939	81	0	4	1,522
	NE TOTAL	7,788	17,156	1,674		74	26,708
SE REGION	BOLLINGER	225	490	56		0	773
	BUTLER	1,087	1,969	156		9	3,222
	CAPE GIRARDEAU	993	2,103	166		6	
	CARTER	121	323	20		0	
	CRAWFORD	527	917	65		3	
	DENT	301	600	57	0	0	958
	DUNKLIN	977	1,743	75		0	2,795
	HOWELL	825	1,789	148	2	4	2,768
	IRON	198	437	32		0	667
	MADISON	222	497	42	1	1	763
	MARIES	111	217	10	1	0	339

#### TABLE 12 MHK, MHF AND TMH FAMILIES JUNE 2016

		11011 01 IID 01 III D	NON OUR		CLUD ALONE CLUD	OLUB ALON OLUB	TOTAL
		NON-CHIP CHILD AND PARENT	NON-CHIP CHILD ONLY	CHIP	CHIP/NON-CHIP CHILD AND	CHIP/NON-CHIP CHILD ONLY	TOTAL FAMILIES
		FAMILIES	FAMILIES	FAMILIES	PARENT FAMILIES	FAMILIES	RECEIVING
SE REGION	MISSISSIPPI	325	674	34	0	4	1,037
	NEW MADRID	399	842	46	2	5	1,294
	OREGON	231	496	48	0	2	777
	PEMISCOT	660	971	46	0	2	1,679
	PERRY	243	515	40	0	0	798
	PHELPS	677	1,385	98	1	5	2,166
	PULASKI	603	1,121	103	4	3	1,834
	REYNOLDS	109	246	20	0	0	375
	RIPLEY	355	689	58	0	2	1,104
	ST FRANCOIS	1,253	2,375	150	1	4	3,783
	STE GENEVIEVE	270	525	32	0	2	829
	SCOTT	958	1,786	96	3	3	2,846
	SHANNON	166	388	33	0	0	587
	STODDARD	530	1,152	122	6	3	1,813
	TEXAS	458	828	65	2	1	1,354
	WASHINGTON	552	1,094	61	3	0	1,710
	WAYNE	258	571	41	0	1	871
		448	857	80	0	1	
	WRIGHT	_					1,386
SW DECION	SE TOTAL	14,082	27,600	2,000 77	33	61	43,776
SW REGION	BARRY	573	1,391		1	5	2,047
	BARTON	197	462	35	0	1	695
	BATES	212	474	48	1	2	737
	BENTON	302	610	45	0	2	959
	CAMDEN	547	1,366	130	1	10	2,054
	CEDAR	227	534	42	0	2	805
	CHRISTIAN	974	2,443	277	4	13	3,711
	DADE	122	283	23	0	5	433
	DALLAS	268	569	73	0	1	911
	DOUGLAS	229	554	57	0	1	841
	GREENE	3,993	8,335	649	11	18	13,006
	HENRY	327	761	62	2	7	1,159
	HICKORY	154	272	29	0	1	456
	JASPER	1,952	4,715	263	5	17	6,952
	LACLEDE	650	1,442	120	3	11	2,226
	LAWRENCE	679	1,458	95	3	2	2,237
	MCDONALD	406	1,068	50	2	1	1,527
	MILLER	427	962	75	0	3	1,467
	MORGAN	325	742	73		4	1,145
	NEWTON	798	2,050	149		8	3,005
	OZARK	209	507	40		1	757
	POLK	480	1,053	87	2	3	1,625
	ST CLAIR	151	305	26		0	483
	STONE	416	916	83		3	1,420
	TANEY	825	2,287	210		9	3,334
	VERNON	303	733	66		2	1,104
	WEBSTER	540	1,251	102		1	1,896
	SW TOTAL	16,286	37,543	2,986		133	56,992
KC REGION	ANDREW	166	359	25		1	551
	BUCHANAN	1,704	3,045	177	5	6	4,937
	CLAY	2,275	4,759	426	8	18	7,486
	DE KALB	97	225	23		0	
	JACKSON	11,886	23,014	1,453	25	58	36,436
	PLATTE	751	1,445	135		7	2,341
	KC TOTAL	16,879	32,847	2,239	42	90	52,097
STL REGION	FRANKLIN	1,368	2,643	205	3	16	4,235
	JEFFERSON	2,762	5,117	472	11	19	8,381
	ST CHARLES	2,498	5,249	523	6	17	8,293
	ST LOUIS COUNTY	11,245	23,751	1,628	19	46	36,689
	ST LOUIS CITY	7,438	12,940	477	7	16	20,878
	STL TOTAL	25,311	49,700	3,305	46	114	78,476
UNKNOWN		105	92	4	0	0	201
STATEWIDE		86,094	177,371	13,315	191	531	277,502

# TABLE 13 FAMILY MO HEALTHNET CHILDREN JUNE 2016

		NON CHIP	CHIP	CHIP				TOTAL
		POVERTY	NON-PREMIUM	PREMIUM	MHF	TMH	NEWBORNS	CHILDREN
NW REGION	ATCHISON	230	0	22	100	0	54	406
	CALDWELL	517	1	54	227	0	107	906
	CARROLL	458	0	54	211	0	92	815
	CASS	4,428	15	499	2,463	0	918	8,323
	CHARITON	371	0	47	206	0	82	706
	CLINTON	837	0	80	515	0	189	1,621
	COOPER	986	0	92	394	0	175	1,647
	DAVIESS	533	0	53	271	0	120	977
	GENTRY GRUNDY	372	0	59	161	0	87	679
	HARRISON	567 644	0	51 78	278 241	0	156	1,052
	HOLT	236	1	23	79	0	136 44	1,099 383
	JOHNSON	2.024	3	165	1,128	0	444	3,764
	LAFAYETTE	1,676	8	174	901	0	346	3,704
	LINN	697	2	48	333	0	146	1,226
	LIVINGSTON	700	1	71	327	0	171	1,270
	MERCER	168	0	14	92	0	32	306
	NODAWAY	664	1	106	273	0	168	1,212
	PETTIS	3,374	3	258	1,682	0	706	6,023
	PUTNAM	260	1	28	119	0	62	470
	RAY	1,036	2	82	606	0	268	1,994
	SALINE	1,425	3	109	752	0	307	2,596
	SULLIVAN	378	0	19	240	0	92	729
	WORTH	101	0	15	48	0	17	181
	NW TOTAL	22,682	41	2,201	11,647	0	4,919	41,490
NE REGION	ADAIR	1,328	8	145	616	0	325	2,422
	AUDRAIN	1,425	6	125	752	0	352	2,660
	BOONE	6,764	14	679	3,441	0	1,647	12,545
	CALLAWAY	2,214	0	203	1,117	0	461	3,995
	CLARK	424	2	60	202	0	94	782
	COLE	3,259	15	308	2,058	0	775	6,415
	GASCONADE	830	3	72	326	0	168	1,399
	HOWARD	558	1	85	216	0	117	977
	KNOX	216	0	42	64	0	41	363
	LEWIS	503	1	49	186	0	104	843
	LINCOLN	2,728	15	241	1,679	0	651	5,314
	MACON	873	3	116	349	0	173	1,514
	MARION	1,846	9	142	872	0	432	3,301
	MONITEAU	848	4	82	334			1,418
	MONROE	441	2	53	232	0	115	843
	MONTGOMERY	651	0	70	379	0	136	1,236
	OSAGE PIKE	405 1,040	3	46 89	183 435		93 239	730 1,806
	RALLS	423	0	58	179	0	73	733
	RANDOLPH	1,627	3	178	820	0	358	2,986
	SCHUYLER	279	0	29	139	0	59	506
<u> </u>	SCOTLAND	305	0	53	147	0	59	556
	SHELBY	412	0	45	134	0	88	679
	WARREN	1,698	0	158	1,135	0	352	3,343
	NE TOTAL	31.097	92	3,128	15,995	0	7,054	57,366
SE REGION	BOLLINGER	895	2	104	477	0	183	1,661
	BUTLER	3,429	4	290	2,140	0	786	6,649
	CAPE GIRARDEAU	3,736	5	307	2,111	0	925	7,084
	CARTER	587	0	41	237	0	114	979
	CRAWFORD	1,689	0	136	1,012	0	378	3,215
	DENT	1,118	2	112	613	0	250	2,095
	DUNKLIN	2,860	1	140	2,376	0	720	6,097
	HOWELL	3,300	6	301	1,714	0	726	6,047
	IRON	778	0	54	399	0	171	1,402
	MADISON	912	2	82	452	0	160	1,608
	MARIES	409	2	24	214	0	82	731

# TABLE 13 FAMILY MO HEALTHNET CHILDREN JUNE 2016

	JUNE 2010											
		NON CHIP POVERTY	CHIP NON-PREMIUM	CHIP PREMIUM	MHF	TMH	NEWBORNS	TOTAL CHILDREN				
SE REGION	MISSISSIPPI	1,187	0	64	694	0	233	2,178				
	NEW MADRID	1,441	2	84	881	0	305	2,713				
	OREGON	910	1	85	520	0	196	1,712				
	PEMISCOT	1,672	6	76	1,472	0	442	3,668				
	PERRY	935	0	79	493	0	217	1,724				
	PHELPS	2,421	4	196	1,337	0	549	4,507				
	PULASKI	2,010	7	197	1,198	0	400	3,812				
	REYNOLDS	449	0	34	228	0	88	799				
	RIPLEY	1,237	3	97	707	0	284	2,328				
	ST FRANCOIS	4,064	7	257	2,510	0	858	7,696				
	STE GENEVIEVE	913	0	58	524	0	186	1,681				
	SCOTT	3,002	4	176	2,081	0	670	5,933				
	SHANNON	696	0	58	347	0	136	1,237				
	STODDARD	1,993	4	232	1,090	0	465	3,784				
	TEXAS	1,568	3	125	931	0	330	2,957				
	WASHINGTON	1,875	5	113	1,107	0	420	3,520				
	WAYNE	1,039	1	76	508	0	199	1,823				
	WRIGHT	1,640	2	176	921	0	327	3,066				
OW DEGICAL	SE TOTAL	48,765	73	3,774	29,294	0	10,800	92,706				
SW REGION	BARRY	2,680	0	147	1,248	0	550	4,625				
	BARTON	905	3	77	406	0	164	1,555				
	BATES BENTON	870 1,098	1	95 92	472 558	0	182 215	1,620				
	CAMDEN	2,532	2	236	1,047	0	484	1,965				
	CEDAR	2,532 1.070	4	236	1,047	0	484 189	4,302 1,789				
	CHRISTIAN	4,664	8	536	1,850	0	903	7,961				
	DADE	581	1	50	221	0	77	930				
	DALLAS	1,034	3	140	556	0	234	1,967				
	DOUGLAS	1,086	2	105	460	0	211	1,864				
	GREENE	15,226	40	1,227	7,737	0	3,659	27,889				
	HENRY	1,407	3	123	651	0	287	2,471				
	HICKORY	527	6	47	261	0	104	945				
	JASPER	8,419	12	482	4,337	0	2,008	15,258				
	LACLEDE	2,688	10	268	1,310	0	648	4,924				
	LAWRENCE	2,834	6	196	1,399	0	575	5,010				
	MCDONALD	2,145	3	109	956	0	397	3,610				
	MILLER	1,732	1	166	833	0	352	3,084				
	MORGAN	1,378	3	151	670		249	2,451				
	NEWTON	3,904	12	293	1,715	0	888	6,812				
	OZARK	926	0	76	385	0	160	1,547				
	POLK	2,077	9	170	979	0	408	3,643				
	ST CLAIR	576	0	48	300	0	97	1,021				
	STONE	1,767	6	168	773	0	280	2,994				
	TANEY	4,186	6	386	1,584	0	828	6,990				
	VERNON	1,351	0	129	639	0	316	2,435				
	WEBSTER	2,477	8	201	1,075	0	468	4,229				
	SW TOTAL	70,140	152	5,798	32,868	0	14,933	123,891				
KC REGION	ANDREW	641	1	50	344	0	143	1,179				
	BUCHANAN	5,237	9	325	3,633	0	1,486	10,690				
	CLAY	8,656	28	836	4,561	0	1,860	15,941				
	DE KALB	419	0	41	191	0	96	747				
	JACKSON	40,850	107	2,643	28,228	2	9,654	81,484				
	PLATTE	2,535	4	273	1,445	0	623	4,880				
	KC TOTAL	58,338	149	4,168	38,402	2	13,862	114,921				
STL REGION	FRANKLIN	4,812	10	402	2,602	0	1,205	9,031				
	JEFFERSON	9,067	23	847	5,055	0	2,124	17,116				
	ST CHARLES	9,370	29	967	4,827	0	2,092	17,285				
	ST LOUIS COUNTY	41,610	63	2,871	24,360	1	9,542	78,447				
	ST LOUIS CITY	21,905	25	804	17,312	0	5,357	45,403				
	STL TOTAL	86,764	150	5,891	54,156	1	20,320	167,282				
UNKNOWN		151	0	10			13	357				
STATEWIDE		317,937	657	24,970	182,545	3	71,901	598,013				

# TABLE 14 FAMILY MO HEALTHNET PARENTS/CARETAKERS JUNE 2016

NW REGION ATCHISON 72 0 32 29 9. 30 141  CARROLL 137 0 39 53 41  CARROLL 129 0 31 39 53 41  CARROLL 129 0 31 39 53 41  CARROLL 129 0 31 39 425 528  CHARITON 99 0 27 41 44 46  CLINTON 266 0 67 90 97  COOPER 222 0 661 93 142  DAVIESS 136 0 48 66 44  GENTRY 93 0 24 45 42  GRUNDV 167 0 62 63 53  HARRISON 129 0 66 65 59  HOLT 46 0 111 18 25  JOHNSON 628 0 114 200 258  LAFAYETTE 481 0 136 187 200  LINN 192 0 58 79 88  MERCER 49 0 13 11 11 19  NODAWAY 172 0 52 82 82 88  MERCER 49 0 13 11 11 19  NODAWAY 172 0 52 82 88 89  PETTIS 812 0 222 83 39 361  PUTNAM 57 0 24 27 22  RAY 356 0 96 119 140  NOLDAWAY 172 0 52 82 82 88  PETTIS 812 0 228 83 39 361  PUTNAM 57 0 24 117 117 151  SALINE 390 0 96 119 140  NORDAWAY 172 0 52 82 82 88  PETTIS 812 0 228 72 22  NERGION 135 117 151  SULLIVAN 135 0 31 142 142 142 142 142 142 143 143 155 0 31 11 19 19 156 185 143 155 156 159 159 159 159 159 159 150 150 150 150 150 150 150 150 150 150	TOTAL PARENTS/ CARETAKERS	UNINSURED WOMEN'S HEALTH	EXTENDED WOMEN'S HEALTH	MPW	ТМН	MHF		
CALDWELL 137 0 39 53 44 CARPOLL 129 0 31 33 39 70 CARROLL 129 0 31 31 39 70 CASS 1,306 0 319 425 528 CARROLL 129 0 327 41 46 CASS 1,306 0 319 425 528 CARROLL 129 0 327 41 46 CASS 1,306 0 370 CASS 1,306 0 370 A27 41 46 CASS 1,306 0 370 A27 41 46 CASS 1,306 0 370 A27 A27 41 A46 CASS 1,306 0 370 A27	150						LATCHISON	NW REGION
CARROLL 129 0 31 39 70 CASS 1,306 0 3919 425 528 CHARITON 99 0 27 41 46 CLINTON 286 0 877 90 97 CCOPER 222 0 61 987 90 97 CCOPER 222 0 61 98 79 97 CCOPER 222 0 61 98 79 97 CCOPER 222 0 61 98 79 98 CCOPER 222 0 70 98 79 CCOPER	270				_			TW REGION
CASS CHARITON CHARITON CHARITON CHARITON CHARITON CHARITON COPER CLINTON COOPER CLINTON	269				_		•··	
CHARITON   99	2,578							
CLINTON   266   0   87   90   97	213					,		
COOPER   222   0   61   93   142	540				0			
DAVIESS   135   0   48   56   44	518	142	93		0			
GRUNDY	283	44			0	135		
HARRISON	204	42	45	24	0	93	GENTRY	
HOLT	345	53	63	62	0	167	GRUNDY	
JOHNSON	308	58	65	56	0	129	HARRISON	
LIFAYETTE	100	25	18	11	0	46	HOLT	
LINN	1,231	258	200	145	0	628	JOHNSON	
LIVINGSTON   200	1,004	200	187	136	0	481	LAFAYETTE	
MERCER	403	77	76	58	0	192	LINN	
NODAWAY	426	88	79	59	0	200	LIVINGSTON	
PETTIS	92	19	11	13	0	49	MERCER	
PETTIS	394	88	82		0	172	NODAWAY	
PUTNAM	1,731			228	0			
SALINE   390   0   94   117   151	130	22	27	24	0	57	PUTNAM	
SULLIVAN	701	140	109	96	0	356	RAY	
WORTH	752	151	117	94	0	390	SALINE	
NW TOTAL	250	42	42	31	0	135	SULLIVAN	
NE REGION   ADAIR	57	10	10	6	0	31	WORTH	
AUDRAIN 415 0 119 156 185 BOONE 1,808 0 541 733 1,109 CALLAWAY 673 0 168 214 313 CLARK 117 0 30 45 49 COLE 992 0 314 357 477 GASCONADE 205 0 45 80 97 HOWARD 99 0 32 64 81 LEWIS 113 0 36 60 53 LINCOLN 929 0 235 292 371 MACON 191 0 63 95 109 MARION 479 0 166 209 278 MONITEAU 191 0 47 77 80 MONTGOMERY 208 0 46 49 81 OSAGE 97 0 23 40 60 RANDOLPH 474 0 19 173 267 SCHUYLER 76 0 25 33 3,292 SHELBY 100 0 125 SEREGION BOLLINGER 264 155 SEREGION BOLLINGER 1,257 SEREGION BOLLINGER 134 66 76 CARWFORD 616 0 109 192 198 BUTLER 1,257 0 321 598 DUNKLIN 1,104 0 199 192 198 DENT 356 0 169 199 192 198 DENT 356 0 169 199 199 199 DENT 356 0 169 199 199 199 DENT 356 0 169 199 199 DUNKLIN 1,1104 0 242 255 361	12,949	2,629	2,287	1,729	0	6,304	NW TOTAL	
BOONE	873	156	161	137	0	419	ADAIR	NE REGION
CALLAWAY 673 0 168 214 313  CLARK 117 0 30 45 49  COLE 9992 0 314 357 477  GASCONADE 205 0 45 80 97  HOWARD 99 0 32 64 81  KNOX 46 0 22 19 14  LEWIS 1113 0 36 60 53  LINCOLN 929 0 235 292 371  MACON 191 0 63 95 109  MARION 479 0 166 209 278  MONITEAU 191 0 47 77 80  MONTGOMERY 208 0 46 49 81  OSAGE 97 0 34 47 56  PIKE 264 0 97 119 138  RALLS 97 0 23 40 60  RANDOLPH 474 0 119 173 267  SCHUYLER 76 0 25 33 30  SCOTLAND 63 0 24 21 32  SHELBY 100 0 33 44 47  SEREGION BOLLINGER 264 0 59 80 125  WARREN 532 0 130 145 218  SEREGION BOLLINGER 264 0 59 80 125  WAREN 532 0 130 145 218  NE TOTAL 8,710 0 2,533 3,292 4,354  SEREGION BOLLINGER 264 0 59 80 125  BUTLER 1,257 0 321 364 415  CAPE GIRARDEAU 1,111 0 311 448 561  CARTER 134 0 31 60 76  CAPE GIRARDEAU 1,111 0 311 448 561  CARTER 134 0 31 60 76  CRAWFORD 616 0 109 192 198  DENT 356 0 86 125 137  DUNKLIN 1,104 0 242 255 361	875	185	156	119	0	415	AUDRAIN	
CLARK         117         0         30         45         49           COLE         992         0         314         357         477           GASCONADE         205         0         45         80         97           HOWARD         99         0         32         64         81           KNOX         46         0         22         19         14           LEWIS         113         0         36         60         53           LINCOLN         929         0         235         292         371           MACON         191         0         63         95         109           MARION         479         0         166         209         278           MONITEAU         191         0         47         77         80           MONTGOMERY         208         0         46         49         81           OSAGE         97         0         34         47         56           PIKE         264         0         97         119         138           RALLS         97         0         23         40         60           RANDOLPH	4,191	1,109	733	541	0	1,808	BOONE	
COLE 992 0 314 357 477 GASCONADE 205 0 45 80 97 HOWARD 99 0 32 64 81 KNOX 46 0 22 19 14 LEWIS 113 0 36 60 53 LINCOLN 929 0 235 292 371 MACON 191 0 63 95 109 MARION 479 0 166 209 278 MONITEAU 191 0 47 77 80 MONROE 122 0 47 60 58 MONTGOMERY 208 0 46 49 81 OSAGE 97 0 34 47 56 PIKE 264 0 97 119 138 RALLS 97 0 23 40 60 RANDOLPH 474 0 119 173 267 SCHUYLER 76 0 25 33 30 SCOTLAND 63 0 24 21 32 SHELBY 100 0 32 34 42 WARREN 532 0 130 145 218 NE TOTAL 8,710 0 2,533 3,292 4,354 SE REGION BOLLINGER 264 0 59 80 125 BUTLER 1,257 0 321 364 415 CAPE GIRARDEAU 1,111 0 311 448 561 CARTER 134 0 31 60 76	1,368	313	214	168	0	673	CALLAWAY	
GASCONADE   205   0   45   80   97   HOWARD   99   0   32   64   81   KNOX   46   0   22   19   14   LEWIS   113   0   36   60   53   LINCOLN   929   0   235   292   371   MACON   191   0   63   95   109   MARION   479   0   166   209   278   MONITEAU   191   0   47   77   80   MONROE   122   0   47   60   58   MONTGOMERY   208   0   46   49   81   0   50   60   60   60   60   60   60	241	49	45	30	0	117	CLARK	
HOWARD	2,140	477	357	314	0	992	COLE	
KNOX	427	97	80		0	205	GASCONADE	
LEWIS	276	81	64	32	0	99	HOWARD	
LINCOLN   929   0   235   292   371	101							
MACON         191         0         63         95         109           MARION         479         0         166         209         278           MONITEAU         191         0         47         77         80           MONROE         122         0         47         60         58           MONTGOMERY         208         0         46         49         81           OSAGE         97         0         34         47         56           PIKE         264         0         97         119         138           RALLS         97         0         23         40         60           RANDOLPH         474         0         119         173         267           SCHUYLER         76         0         25         33         30           SCOTLAND         63         0         24         21         32           SHELBY         100         0         33         43         42           WARREN         532         0         130         145         218           NE TOTAL         8,710         0         2,533         3,292         4,354	262					113	LEWIS	
MARION         479         0         166         209         278           MONITEAU         191         0         47         77         80           MONROE         122         0         47         60         58           MONTGOMERY         208         0         46         49         81           OSAGE         97         0         34         47         56           PIKE         264         0         97         119         138           RALLS         97         0         23         40         60           RANDOLPH         474         0         119         173         267           SCHUYLER         76         0         25         33         30           SCOTLAND         63         0         24         21         32           SHELBY         100         0         33         43         42           WARREN         532         0         130         145         218           NE TOTAL         8,710         0         2,533         3,292         4,354           SE REGION BOLLINGER         264         0         59         80         125	1,827	371	292		0	929		
MONITEAU	458							
MONROE         122         0         47         60         58           MONTGOMERY         208         0         46         49         81           OSAGE         97         0         34         47         56           PIKE         264         0         97         119         138           RALLS         97         0         23         40         60           RANDOLPH         474         0         119         173         267           SCHUYLER         76         0         25         33         30           SCOTLAND         63         0         24         21         32           SHELBY         100         0         33         43         42           WARREN         532         0         130         145         218           NE TOTAL         8,710         0         2,533         3,292         4,354           SE REGION BOLLINGER         264         0         59         80         125           BUTLER         1,257         0         321         364         415           CAPE GIRARDEAU         1,111         0         311         448         561 <td>1,132</td> <td></td> <td></td> <td></td> <td></td> <td></td> <td></td> <td></td>	1,132							
MONTGOMERY         208         0         46         49         81           OSAGE         97         0         34         47         56           PIKE         264         0         97         119         138           RALLS         97         0         23         40         60           RANDOLPH         474         0         119         173         267           SCHUYLER         76         0         25         33         30           SCOTLAND         63         0         24         21         32           SHELBY         100         0         33         43         42           WARREN         532         0         130         145         218           NE TOTAL         8,710         0         2,533         3,292         4,354           SE REGION BOLLINGER         264         0         59         80         125           BUTLER         1,257         0         321         364         415           CAPE GIRARDEAU         1,111         0         311         448         561           CARTER         134         0         31         60         76 <td>395</td> <td></td> <td></td> <td></td> <td></td> <td></td> <td></td> <td></td>	395							
OSAGE         97         0         34         47         56           PIKE         264         0         97         119         138           RALLS         97         0         23         40         60           RANDOLPH         474         0         119         173         267           SCHUYLER         76         0         25         33         30           SCOTLAND         63         0         24         21         32           SHELBY         100         0         33         43         42           WARREN         532         0         130         145         218           NE TOTAL         8,710         0         2,533         3,292         4,354           SE REGION BOLLINGER         264         0         59         80         125           BUTLER         1,257         0         321         364         415           CAPE GIRARDEAU         1,111         0         311         448         561           CARTER         134         0         31         60         76           CRAWFORD         616         0         109         192         198 </td <td>287</td> <td></td> <td></td> <td></td> <td>_</td> <td></td> <td></td> <td></td>	287				_			
PIKE         264         0         97         119         138           RALLS         97         0         23         40         60           RANDOLPH         474         0         119         173         267           SCHUYLER         76         0         25         33         30           SCOTLAND         63         0         24         21         32           SHELBY         100         0         33         43         42           WARREN         532         0         130         145         218           NE TOTAL         8,710         0         2,533         3,292         4,354           SE REGION BOLLINGER         264         0         59         80         125           BUTLER         1,257         0         321         364         415           CAPE GIRARDEAU         1,111         0         311         448         561           CARTER         134         0         31         60         76           CRAWFORD         616         0         109         192         198           DENT         356         0         86         125         137	384				_			
RALLS         97         0         23         40         60           RANDOLPH         474         0         119         173         267           SCHUYLER         76         0         25         33         30           SCOTLAND         63         0         24         21         32           SHELBY         100         0         33         43         42           WARREN         532         0         130         145         218           NE TOTAL         8,710         0         2,533         3,292         4,354           SE REGION BOLLINGER         264         0         59         80         125           BUTLER         1,257         0         321         364         415           CAPE GIRARDEAU         1,111         0         311         448         561           CARTER         134         0         31         60         76           CRAWFORD         616         0         109         192         198           DENT         356         0         86         125         137           DUNKLIN         1,104         0         242         255         <	234							
RANDOLPH         474         0         119         173         267           SCHUYLER         76         0         25         33         30           SCOTLAND         63         0         24         21         32           SHELBY         100         0         33         43         42           WARREN         532         0         130         145         218           NE TOTAL         8,710         0         2,533         3,292         4,354           SE REGION BOLLINGER         264         0         59         80         125           BUTLER         1,257         0         321         364         415           CAPE GIRARDEAU         1,111         0         311         448         561           CARTER         134         0         31         60         76           CRAWFORD         616         0         109         192         198           DENT         356         0         86         125         137           DUNKLIN         1,104         0         242         255         361           HOWELL         950         0         269         377	618							
SCHUYLER         76         0         25         33         30           SCOTLAND         63         0         24         21         32           SHELBY         100         0         33         43         42           WARREN         532         0         130         145         218           NE TOTAL         8,710         0         2,533         3,292         4,354           SE REGION BOLLINGER         264         0         59         80         125           BUTLER         1,257         0         321         364         415           CAPE GIRARDEAU         1,111         0         311         448         561           CARTER         134         0         31         60         76           CRAWFORD         616         0         109         192         198           DENT         356         0         86         125         137           DUNKLIN         1,104         0         242         255         361           HOWELL         950         0         269         377         345	220							
SCOTLAND         63         0         24         21         32           SHELBY         100         0         33         43         42           WARREN         532         0         130         145         218           NE TOTAL         8,710         0         2,533         3,292         4,354           SE REGION BOLLINGER         264         0         59         80         125           BUTLER         1,257         0         321         364         415           CAPE GIRARDEAU         1,111         0         311         448         561           CARTER         134         0         31         60         76           CRAWFORD         616         0         109         192         198           DENT         356         0         86         125         137           DUNKLIN         1,104         0         242         255         361           HOWELL         950         0         269         377         345	1,033							
SHELBY         100         0         33         43         42           WARREN         532         0         130         145         218           NE TOTAL         8,710         0         2,533         3,292         4,354           SE REGION BOLLINGER         264         0         59         80         125           BUTLER         1,257         0         321         364         415           CAPE GIRARDEAU         1,111         0         311         448         561           CARTER         134         0         31         60         76           CRAWFORD         616         0         109         192         198           DENT         356         0         86         125         137           DUNKLIN         1,104         0         242         255         361           HOWELL         950         0         269         377         345	164							
WARREN         532         0         130         145         218           NE TOTAL         8,710         0         2,533         3,292         4,354           SE REGION         BOLLINGER         264         0         59         80         125           BUTLER         1,257         0         321         364         415           CAPE GIRARDEAU         1,111         0         311         448         561           CARTER         134         0         31         60         76           CRAWFORD         616         0         109         192         198           DENT         356         0         86         125         137           DUNKLIN         1,104         0         242         255         361           HOWELL         950         0         269         377         345	140				_			
NE TOTAL         8,710         0         2,533         3,292         4,354           SE REGION BOLLINGER         264         0         59         80         125           BUTLER         1,257         0         321         364         415           CAPE GIRARDEAU         1,111         0         311         448         561           CARTER         134         0         31         60         76           CRAWFORD         616         0         109         192         198           DENT         356         0         86         125         137           DUNKLIN         1,104         0         242         255         361           HOWELL         950         0         269         377         345	218				_		-	
SE REGION         BOLLINGER         264         0         59         80         125           BUTLER         1,257         0         321         364         415           CAPE GIRARDEAU         1,111         0         311         448         561           CARTER         134         0         31         60         76           CRAWFORD         616         0         109         192         198           DENT         356         0         86         125         137           DUNKLIN         1,104         0         242         255         361           HOWELL         950         0         269         377         345	1,025				_			
BUTLER         1,257         0         321         364         415           CAPE GIRARDEAU         1,111         0         311         448         561           CARTER         134         0         31         60         76           CRAWFORD         616         0         109         192         198           DENT         356         0         86         125         137           DUNKLIN         1,104         0         242         255         361           HOWELL         950         0         269         377         345	18,889		·					0E BE0:0::
CAPE GIRARDEAU     1,111     0     311     448     561       CARTER     134     0     31     60     76       CRAWFORD     616     0     109     192     198       DENT     356     0     86     125     137       DUNKLIN     1,104     0     242     255     361       HOWELL     950     0     269     377     345	528							SE KEGION
CARTER     134     0     31     60     76       CRAWFORD     616     0     109     192     198       DENT     356     0     86     125     137       DUNKLIN     1,104     0     242     255     361       HOWELL     950     0     269     377     345	2,357							
CRAWFORD         616         0         109         192         198           DENT         356         0         86         125         137           DUNKLIN         1,104         0         242         255         361           HOWELL         950         0         269         377         345	2,431							
DENT         356         0         86         125         137           DUNKLIN         1,104         0         242         255         361           HOWELL         950         0         269         377         345	301				_			
DUNKLIN         1,104         0         242         255         361           HOWELL         950         0         269         377         345	1,115				_			
HOWELL 950 0 269 377 345	704				_			
	1,962							
ן וואטוא ן 244ן טן 501 /41 9/1	1,941							
	465							
MADISON 261 0 66 72 110   MARIES 124 0 29 38 40	509 231							

# TABLE 14 FAMILY MO HEALTHNET PARENTS/CARETAKERS JUNE 2016

					EXTENDED WOMEN'S	UNINSURED WOMEN'S	TOTAL PARENTS/
		MHF	TMH	MPW	HEALTH	HEALTH	CARETAKERS
SE REGION	MISSISSIPPI	354	0	95	113	186	748
	NEW MADRID	447	0	132	140	182	901
	OREGON	278	0	70	85	108	541
	PEMISCOT	710	0	137	173	216	1,236
	PERRY	278	0	75	95	118	566
	PHELPS	781	0	166	253	295	1,495
	PULASKI	689	0	185	202	271	1,347
	REYNOLDS	122	0	29	42	51	244
	RIPLEY	404	0	120	130	125	779
	ST FRANCOIS	1,432	0	334	424	549	2,739
	STE GENEVIEVE	261	0	67	85	117	530
	SCOTT	1,051	0	256	295	419	2,021
	SHANNON	200	0	58	54	108	420
	STODDARD	607	0	156	211	281	1,255
	TEXAS	542	0	120	170	201	1,033
	WASHINGTON	651	0	160	186	248	1,245
	WAYNE	304	0	92	108	139	643
	WRIGHT	515	0	119	155	213	1,002
OW BEOLON	SE TOTAL	16,047	0	3,944	5,006	6,292	31,289
SW REGION	BARRY	668	0	187	254	245	1,354
	BARTON	218	0	47	75	87	427
	BATES	251 341	0	50 66	93 97	117	511
	BENTON CAMDEN	640	0	154	215	121 275	625 1,284
	CEDAR	253	0	81	85	110	529
	CHRISTIAN	1,098	0	339	504	568	2,509
	DADE	136	0	29	41	46	252
	DALLAS	340	0	83	108	108	639
	DOUGLAS	292	0	102	93	135	622
	GREENE	4,537	0	1,439	1,880	2,263	10,119
	HENRY	375	0	98	141	186	800
	HICKORY	173	0	33	51	64	321
	JASPER	2,175	0	714	836	1,003	4,728
	LACLEDE	746	0	241	307	283	1,577
	LAWRENCE	759	0	221	292	281	1,553
	MCDONALD	454	0	152	154	138	898
	MILLER	466	0	123	173	205	967
	MORGAN	380	0	88	136	144	748
	NEWTON	873	0	278	410	404	1,965
	OZARK	190	0	53	89	97	429
	POLK	572	0	155	173	245	1,145
	ST CLAIR	176	0	49	49	61	335
	STONE	484	0	117	154	168	923
	TANEY	940	0	348	433	497	2,218
	VERNON	341	0	116	141	137	735
	WEBSTER	605	0	185	257	263	1,310
	SW TOTAL	18,483	0	5,548	7,241	8,251	39,523
KC REGION	ANDREW	178	0	45	75	58	356
	BUCHANAN	1,905	0	476	637	675	3,693
	CLAY	2,500	1	677	950	990	5,118
	DE KALB	111	0	36	44	41	232
	JACKSON	12,920	0	3,067	3,953	5,042	24,982
	PLATTE	815	2	213	273	309	1,612
CTL DECION	KC TOTAL	18,429	3	4,514	5,932	7,115	35,993
STL REGION	FRANKLIN	1,527	0	391	558	603	3,079
-	JEFFERSON ST CHADLES	3,105 2,745	0	785 727	1,059 998	1,364	6,313
-	ST CHARLES					1,239	5,709
-	ST LOUIS COUNTY ST LOUIS CITY	12,089 7,810	4 0	3,209 1,761	4,218 2,264	7,251 4,845	26,771 16,680
	STL TOTAL	7,810 27,276	4	6,873	2,264 9,097	15,302	58,552
UNKNOWN	OIL IOIAL	114	0	0,073	9,097	15,302	152
STATEWIDE		95,363		25,143	32,862	43,972	
OI/VIEVVIDE		30,000	,	20, 140	32,002	40,312	191,041

# TABLE 15 MHABD NON-BLIND APPLICATIONS FOR PERSONS < 65 YEARS OF AGE JUNE 2016

						DAYS	S FOR APPI	I ICATION F	RESOLUTION	ON	Ι	
		#	#	PERCENT	TOTAL	30 DAYS	31-45	46-90	91-105	OVER	% OVER	AVERAGE
	T. =	APPROVED	REJECTED	REJECTED		OR LESS	DAYS	DAYS	DAYS	105 DAYS		DAYS
NW REGION		1	6	85.7%	7	1	2	3	1			
	CALDWELL	4	1	20.0%	5	3	1	1	0			
	CARROLL	8	9	52.9%	17	10	4	2	1	0		_
	CASS	43	56	56.6%	99	33	36	20	1			
	CHARITON	2	5	71.4%	7	2	1	1	0	_		77
	CLINTON	5	20	80.0%	25	11	4	5	1	4		
	COOPER	8	16	66.7%	24	6	8	6	1			
	DAVIESS	6	12	66.7%	18	4	9	4	0			44 62
	GENTRY	1	3	75.0%	4	2	1	0	0			
	GRUNDY	8	13	61.9%	21	9	6	5	0			41 74
	HARRISON	4	11	73.3%	15	3 1	1	3	2			1
	HOLT JOHNSON	24	1 36	50.0% 60.0%	2 60	26	15	9	0 5			
	LAFAYETTE	28	33	54.1%	61	28	15	10	2			
-	LINN	9	16	64.0%	25		7	4	0			
	LIVINGSTON	10	17	63.0%	25 27	14 11	7	7	1	1		41
	MERCER	4	2	33.3%	6	1	2	3	0			54
	NODAWAY	11	18	62.1%	29	14	5	5	1	4		•
	PETTIS	43	66	60.6%	109	37	42	19	3			
-	PUTNAM	2	13	86.7%	109	37	9	2	0			
	RAY	12	21	63.6%	33	8	14	7	1	3		50
	SALINE	14	34	70.8%	48	24	11	9	0	ł – – – – – – – – – – – – – – – – – – –		43
	SULLIVAN	9	7	43.8%	16	10	4	1	0		0.070	36
	WORTH	2	3	60.0%	5	10	2	2	0		0.070	44
	NW TOTAL	259	419	61.8%	678	262	210	128	20			
NE REGION	ADAIR	18	18	50.0%	36	15	10	8	2			
IVE REGION	AUDRAIN	17	34	66.7%	51	18	20	9	0		0.070	46
	BOONE	84	130	60.7%	214	73	75	38	7		13.1%	
	CALLAWAY	31	35	53.0%	66	21	21	12	7			51
	CLARK	4	8	66.7%	12	6	3	1	1	1		43
	COLE	38	37	49.3%	75	28	21	16	3			1
	GASCONADE	11	11	50.0%	22	13	3	4	1			
	HOWARD	0	5	100.0%	5	0	3	1	1	0		59
	KNOX	4	1	20.0%	5	3	2	0	0			
	LEWIS	7	8	53.3%	15	11	3	1	0			18
	LINCOLN	30	35	53.8%	65	21	21	16	1	6		47
	MACON	12	17	58.6%	29	14	10	4	0	1		
	MARION	22	34			30	16		1	2		
	MONITEAU	3	13	81.3%	16	9	4	2	0		1	
	MONROE	4	7	63.6%	11	4	2	4	1	0	9.1%	
	MONTGOMERY	8	17	68.0%	25	12	10	2	0	1	4.0%	
	OSAGE	6	3	33.3%	9	2	2	4	0			
	PIKE	13	16		29	15	8	6	0	0	0.0%	
	RALLS	9	9	50.0%	18	10	5	2	1	0	5.6%	
	RANDOLPH	20	19	48.7%	39	20	9		0	3	7.7%	
	SCHUYLER	1	2	66.7%	3	3	0	0	0			-
	SCOTLAND	2	2	50.0%	4	2	2	0	0	0	0.0%	
	SHELBY	1	4	80.0%	5	1	3	1	0	0	0.0%	
	WARREN	17	34	66.7%	51	18	13	9	6	5	21.6%	
	NE TOTAL	362	499	58.0%	861	349	266	154	32	60	10.7%	•
SE REGION	BOLLINGER	13	19	59.4%	32	9	14	3	2	4	18.8%	
	BUTLER	52	66	55.9%	118	58	32	14	4	10	11.9%	
	CAPE GIRARDEAU	31	66	68.0%	97	37	27	11	3	19	22.7%	57
	CARTER	5	6	54.5%	11	5	3	1	1	1	18.2%	
	CRAWFORD	24	38	61.3%	62	15	23	15	3	6	14.5%	55
	DENT	13	19	59.4%	32	14	10	5	1	2	9.4%	35
	DUNKLIN	38	78	67.2%	116	59	36	13	2	6	6.9%	36
	HOWELL	54	61	53.0%	115	62	26	11	3	13	13.9%	44
	IRON	8	15	65.2%	23	8	9	1	0	5	21.7%	61
	MADISON	16	24	60.0%	40	13	9	7	1	10	27.5%	
	MARIES	4	11	73.3%	15	8	3	2	1	1	13.3%	41

# TABLE 15 MHABD NON-BLIND APPLICATIONS FOR PERSONS < 65 YEARS OF AGE JUNE 2016

						DAYS	S FOR APPL	ICATION F	RESOLUTION	ON		
		#	#	PERCENT	TOTAL	30 DAYS	31-45	46-90	91-105	OVER	% OVER	AVERAGE
		APPROVED	REJECTED	REJECTED	RESOLVED	OR LESS	DAYS	DAYS	DAYS	105 DAYS	90 DAYS	DAYS
SE REGION	MISSISSIPPI	16	23	59.0%	39	15	11	8	1	4		
	NEW MADRID	24	23	48.9%	47	19	8	7	6	7	27.7%	
	OREGON	12	17	58.6%	29	11	11	5	0	2		
	PEMISCOT	33	45	57.7%	78	34	26	9	1	8		42
	PERRY	8	25	75.8%	33	8	16	5	0	4		
	PHELPS	32	48	60.0%	80	27	24	18	3	8		
	PULASKI	30	36	54.5%	66	25	23	12	0	6		
	REYNOLDS	7	7	50.0%	14	7	2	5	0	0		36
	RIPLEY	11	25	69.4%	36	18	8	5	1	4	13.9%	
	ST FRANCOIS	58	58	50.0%	116	43	41	18	1	13	12.1%	
	STE GENEVIEVE	8	16	66.7%	24	12	7	4	0	1	4.2%	36
	SCOTT	31	53	63.1%	84	27	21	21	2	13		
	SHANNON	5	10	66.7%	15	6	5	4	0	0	0.070	
	STODDARD	27	40	59.7%	67	25	23	10	5	4		44
	TEXAS	17	28	62.2%	45	19	14	5	3	4		50
	WASHINGTON	25	43	63.2%	68	38	12	8	3	7		46
	WAYNE	11	15	57.7%	26	8	10	4	3	1	15.4%	50
	WRIGHT	11	32	74.4%	43	19	11	6	2	160	, .	
CW DECION	SE TOTAL	624	947	60.3%	1,571	649	465	237	52	168		48 45
SW REGION	BARRY	25 11	49	66.2%	74	33	23 11	10	2 1	6 4		45 62
	BARTON		15	57.7% 60.0%	26	5		5	1			
	BATES BENTON	10 19	15 40		25 59	13 25	8 15	1	2	2 6		35 51
	CAMDEN	19	43	67.8% 75.4%	59 57	25 19	15	11 13	2	8		54
	CEDAR	8	18	69.2%	26	19	5	2	0	5		1
	CHRISTIAN	34	62	64.6%	96	35	36	19	2	4		
	DADE	2	7	77.8%	96		1	0	0	1	11.1%	•
	DALLAS	22	22	50.0%	44	21	9	5	2	7	20.5%	•
	DOUGLAS	13	18	58.1%	31	17	6	6	0	2	6.5%	38
	GREENE	184	344	65.2%	528	205	161	107	17	38	10.4%	45
	HENRY	19	35	64.8%	54	203	17	12	0	4	7.4%	1
	HICKORY	9	6	40.0%	15	5	3	2	1	4		69
	JASPER	68	179	72.5%	247	97	91	38	5	16		41
	LACLEDE	23	45	66.2%	68	20	26	12	3	7	14.7%	1
	LAWRENCE	32	45	58.4%	77	27	25	11	5	9		48
	MCDONALD	15	27	64.3%	42	15	16	6	3	2	11.9%	43
	MILLER	15	34	69.4%	49	19	17	7	0	6		
	MORGAN	18	20		38	18	6	11	3	<b>-</b>		
	NEWTON	40	64	61.5%	104	36	36	21	1	10		1
	OZARK	15	9	37.5%	24	15	2	1	1	5		
	POLK	22	32	59.3%	54	22	18	4	2	8		
	ST CLAIR	11	8	42.1%	19	5	8	5	1	0		
	STONE	29	22	43.1%	51	23	17	3	1	7	15.7%	
	TANEY	36	62	63.3%	98	39	29	14	5	11	16.3%	1
	VERNON	24	19	44.2%	43	16	14	10	0	3		
	WEBSTER	14	34	70.8%	48	18	8	18	2	2	8.3%	
	SW TOTAL	732	1,274	63.5%	2,006	790	623	354	62	177	11.9%	
KC REGION	ANDREW	11	9	45.0%	20	11	2	3	1	3	20.0%	
	BUCHANAN	79	109	58.0%	188	92	51	29	4	12	8.5%	1
	CLAY	80	155	66.0%	235	86	86	38	6	19	10.6%	•
	DE KALB	6	10	62.5%	16	9	2	4	0	1	6.3%	41
	JACKSON	421	690	62.1%	1,111	413	337	223	40	98		
	PLATTE	21	58	73.4%	79	26	27	18	2	6	10.1%	47
	KC TOTAL	618	1,031	62.5%	1,649	637	505	315	53	139	11.6%	
STL REGION	FRANKLIN	59	76	56.3%	135	54	35	31	4	11	11.1%	
	JEFFERSON	98	141	59.0%	239	103	66	39	7	24	13.0%	1
	ST CHARLES	82	174	68.0%	256	108	78	48	8	14	8.6%	1
	ST LOUIS COUNTY	646	640	49.8%	1,286	679	344	157	35	71	8.2%	
	ST LOUIS CITY	676	510	43.0%	1,186	687	300	131	28	40	5.7%	
	STL TOTAL	1,561	1,541	49.7%	3,102	1,631	823	406	82	160	7.8%	
STATEWIDE		4,156	5,711	57.9%	9,867	4,318	2,892	1,594	301	762	10.8%	1

# TABLE 16 MHABD NON-BLIND APPLICATIONS FOR PERSONS 65+ YEARS OF AGE JUNE 2016

						DAY	S FOR APF	DUCATION	BESOLUT	TON		
		#	#	PERCENT	TOTAL	30 DAYS	31-45	46-90	91-105	OVER	% OVER	AVERAGE
		APPROVED	REJECTED	-	RESOLVED	OR LESS	DAYS	DAYS	DAYS	105 DAYS		DAYS
NW REGION	ATCHISON	0	1	100.0%	1	0	1	0	0	0	0.0%	34
	CALDWELL	1	4	80.0%	5	3	2	0	0	0	0.0%	23
	CARROLL	2	3	60.0%	5	2	3	0	0	0	0.0%	28
	CASS	24	13	35.1%	37	24	8	5	0	0	13.5%	23
	CHARITON	2	0	0.0%	2	2	0	0	0	0	0.0%	18
	CLINTON	4	0	0.0%	4	2	1	1	0	0	25.0%	33
	COOPER	4	4	50.0%	8	6	2	0	0	0	0.0%	20
	DAVIESS	1	0	0.0%	1	1	0	0	0	0	0.0%	20
	GENTRY	3	2	40.0%	5	2	3	0	0	0	0.0%	30
	GRUNDY	6	1	14.3%	7	5	1	1	0	0	14.3%	21
	HARRISON	3	3	50.0%	6	2	4	0	0	0	0.0%	32
	HOLT	1	0	0.0%	1	1	0	0	0	0	0.0%	9
	JOHNSON	6	7	53.8%	13	6	6	1	0	0	7.7%	30
	LAFAYETTE	8	7	46.7%	15	6	8	1	0	0	6.7%	30
	LINN	6	2	25.0%	8	6	1	1	0	0	12.5%	22
	LIVINGSTON	5	3	37.5%	8	5	3	0	0	0	0.0%	21
	MERCER	0	1	100.0%	1	0	1	0	0	0	0.0%	43
	NODAWAY	2	2	50.0%	4	3	1	0	0	0		16
	PETTIS	9	10	52.6%	19	8	10	1	0			30
	PUTNAM	0	1	100.0%	1	1	0	0	0	0		23
	RAY	1	3	75.0%	4	4	0	0	0	0	0.0%	14
	SALINE	4	3		7	5	2	0	0			19
	SULLIVAN	3	2		5	3	1	0	0	·		43
	WORTH	0	0		0	0	0	0	0			0
	NW TOTAL	95	72	43.1%	167	97	58	11	0			26
NE REGION	ADAIR	6	4	40.0%	10	6	4	0	0			22
THE REGION	AUDRAIN	8	9		17	6	7	4	0		0.070	34
	BOONE	23	25	52.1%	48	24	19	3	0	·		33
	CALLAWAY	12	11	47.8%	23	15	4	2	2	ł – – – – – – – – – – – – – – – – – – –		26
	CLARK	0	4	100.0%	4	0	4	0	0		,	41
	COLE	17	10	37.0%	27	9	15	3	0			33
	GASCONADE	4	2		6	4	2	0	0		, ,	27
	HOWARD	4	4		8	5	3	0	0	·	0.0.0	24
	KNOX	1	2		3	1	2	0	0			32
	LEWIS	2	0		2	1	1	0	0	·		26
	LINCOLN	9	13	59.1%	22	14	7	1	0			26
	MACON	3	5		8	7	1	0	0			15
	MARION	13					6		0			
	MONITEAU	3	3			3	2	1	0			
	MONROE	3				5	1	0	0			
	MONTGOMERY	3	4		7	3	4	0	0			
	OSAGE	2	0			1	0	1	0			37
	PIKE	4	6		10	7	3	0	0			
	RALLS	0	1		10	0	1	0	0	·		
	RANDOLPH	7	6			11	1	1	0			
<b>—</b>	SCHUYLER	0	0			0	0		0			
	SCOTLAND	0	0		0	0	0		0			
<b>—</b>	SHELBY	2	3		5	2	1	1	1			
<b>—</b>	WARREN	3	5		8	4	3	0	1			34
<b>—</b>	NE TOTAL	129	127	49.6%	256	142	91	17	4			28
SE REGION	BOLLINGER	4	2		6	3	2	17	0			
OL INCOION	BUTLER	20	10			17	11	2	0			
	CAPE GIRARDEAU	17	21	55.3%	38	28	10	0	0			
-	CARTER	7	0		7	4	2	1	0			
-	CRAWFORD	5	6		11	6	5	0	0			25
-	DENT	3	4		7	6	1	0	0			
-	DUNKLIN	18	13		31	18	10	3	0			
-	HOWELL	18	13		31	21	10	0	0			
	IRON	4	2			4	2	0	0			
-	MADISON	2	9		11	6	5	0	0			
	MARIES	1	1		2	2	0		0	ł – – – – – – – – – – – – – – – – – – –		4
	INIVILO	1	1	50.0%			U	U	U	1 0	0.0%	4

# TABLE 16 MHABD NON-BLIND APPLICATIONS FOR PERSONS 65+ YEARS OF AGE JUNE 2016

						DAY	S FOR APF	DI ICATIONI	BESOLUT	TION		
		#	#	PERCENT	TOTAL	30 DAYS	31-45	46-90	91-105	OVER	% OVER	AVERAGE
		APPROVED	REJECTED	REJECTED	RESOLVED	OR LESS	DAYS	DAYS	DAYS	105 DAYS	45 DAYS	DAYS
SE REGION	MISSISSIPPI	16	3	15.8%	19	15	3	1	0	0	5.3%	18
	NEW MADRID	3	2	40.0%	5	3	2	0	0	0	0.0%	24
	OREGON	6	5	45.5%	11	4	5	2	0	0	18.2%	34
	PEMISCOT	7	6	46.2%	13	8	5	0	0	0	0.0%	25
	PERRY	4	3	42.9%	7	3	4	0	0	0	0.0%	28
	PHELPS	15	7	31.8%	22	11	8	3	0	0	13.6%	28
	PULASKI	10	6	37.5%	16	12	3	1	0	0	6.3%	22
	REYNOLDS	2	2	50.0%	4	4	0	0	0	0	0.0%	10
	RIPLEY	6	7	53.8%	13	9	4	0	0	0	0.0%	25
	ST FRANCOIS	19	14	42.4%	33	19	12	2	0	0	6.1%	24
	STE GENEVIEVE	5	3	37.5%	8	7	1	0	0	0	0.0%	19
	SCOTT	11	12	52.2%	23	12	9	2	0	0	8.7%	26
	SHANNON	2	2	50.0%	4	2	2	0	0	0	0.0%	31
	STODDARD	9	4	30.8%	13	8	5	0	0	0	0.0%	23
	TEXAS	6	9	60.0%	15	11	3	1	0	0	6.7%	21
	WASHINGTON	7	9	56.3%	16	12	2	2	0	0	12.5%	25
	WAYNE	6	2	25.0%	8	4	4	0	0	0	0.0%	25
	WRIGHT	6	2	25.0%	8	5	2	0	0	1		•
	SE TOTAL	239	179	42.8%	418	264	132	21	0			24
SW REGION	BARRY	14	17	54.8%	31	20	9	2	0	0		23
	BARTON	4	4	50.0%	8	4	4	0	0	0	0.0%	22
	BATES	5	3	37.5%	8	3	5	0	0			33
	BENTON	11	9	45.0%	20	17	3	0	0	·		16
	CAMDEN	8	2	20.0%	10	5	2	3	0	·	0.0.0	31
	CEDAR	4	4	50.0%	8	7	1	0	0			12
	CHRISTIAN	21	5	19.2%	26	22	4	0	0			
	DADE	2	0		2	2	0	0	0			6
	DALLAS	12	5	29.4%	17	11	4	2	0	·	0.0.0	23
	DOUGLAS	4	6	60.0%	10	7	2	1	0			23
	GREENE	75	44	37.0%	119	69	45	5	0	·		27
	HENRY	73	5	41.7%	113	7	3	2	0			27
	HICKORY	3	2	40.0%	5	5	0	0	0		, .	12
	JASPER	46	27	37.0%	73	54	14	4	0	·	0.070	22
	LACLEDE	14	14	50.0%	28	18	8	2	0		0.070	20
	LAWRENCE	13	14	51.9%	27	16	7	4	0	·	,	28
	MCDONALD	12	6	33.3%	18	10	7	1	0		,	26
	MILLER	9	7	43.8%	16	9	7	0	0			
	MORGAN	12	4				6	2	0			
	NEWTON	36	21	36.8%	57	37	17	3	0			
	OZARK	3	4			5	2	0	0			
	POLK	9	3		12	11	1	0	0			
	ST CLAIR	3	1	25.0%	4	1	2	1	0			1
	STONE	10	7	41.2%	17	12	4	1	0			
	TANEY	19	14	42.4%	33	24	6	3	0	·		
	VERNON	5	3			5	2	1	0			1
	WEBSTER	6	7	53.8%	13	8	4	1	0			
	SW TOTAL	367	238	39.3%	605	396	169	38	0			
KC REGION	ANDREW	307	0		3	2	103	0	0			
KESION	BUCHANAN	30	9		39	28	9	2	0			
	CLAY	23	22	48.9%	45	29	16	0	0			•
	DE KALB	23	4	66.7%	6	3	2	1	0			
	JACKSON	167	146		313	177	107	28	0			
	PLATTE	8	140		18	9	5	20	0			
	KC TOTAL	233	191	45.0%	424	248	140	33	0			
STL REGION		13	11	45.8%	24	13	140	1	0			
OTE KEGION	JEFFERSON	38	27	41.5%	65	37	25	2	0			1
	ST CHARLES	56	29	34.1%	85	54	28	2	0			
	ST LOUIS COUNTY	204	136	40.0%	340	187	133	17	0			
	ST LOUIS COUNTY	119	86	40.0%	205	139	62	3	0			•
<del>                                     </del>	STL TOTAL	430	289	42.0%	719	430	258	25	0			
STATEWIDE	OIL IOIAL	1,493	1,096	40.2%	2,589	1,577	848	145	4	ł – – – – – – – – – – – – – – – – – – –		1
SIMIEWIDE		1,493	1,096	42.3%	2,569	1,377	040	140	4	15	0.3%	

# TABLE 17 MHABD BLIND APPLICATIONS JUNE 2016

						DAY	'S FOR API	PLICATION	I RESOLU	TION		
		#	#	PERCENT	TOTAL	30 DAYS	31-45	46-90	91-105	OVER	% OVER	AVERAGE
		APPROVED	REJECTED		RESOLVED		DAYS	DAYS	DAYS	105 DAYS	90 DAYS	DAYS
NW REGION		0	0		0	0	0	0	0	0		
	CALDWELL	0	0	0.0%	0	0	0	0	0	0		
	CARROLL	0	0	0.0%	0	0	0	0	0	0		
	CASS	1	1	50.0%	2	1	1	0	0	0		
	CHARITON	0	0	0.0%	0	0	0	0	0	0	0.0%	
	CLINTON	0	0		0	0	0	0	0	0		
	COOPER	0	0	0.0%	0	0	0	0	0	0	0.0%	0
	DAVIESS	0	0	0.0%	0	0	0	0	0	0	0.0%	0
	GENTRY	0	0	0.0%	0	0	0	0	0	0		
	GRUNDY	0	0	0.0%	0	0	0	0	0	0	0.0%	0
	HARRISON	0	0	0.0%	0	0	0	0	0	0	0.0%	0
	HOLT	0	0	0.0%	0	0	0	0	0	0		
	JOHNSON	0	0		0	0	0	0	0	0		
	LAFAYETTE	0	0	0.0%	0	0	0	0	0	0	0.0%	0
	LINN	0	0	0.0%	0	0	0	0	0	0	0.0%	0
	LIVINGSTON	0	0	0.0%	0	0	0	0	0	0	0.0%	0
	MERCER	0	0	0.0%	0	0	0	0	0	0	0.0%	0
	NODAWAY	0	0	0.0%	0	0	0	0	0	0	0.0%	
	PETTIS	0	3	100.0%	3	1	2	0	0	0	0.0%	31
	PUTNAM	0	0	0.0%	0	0	0	0	0	0	0.0%	0
	RAY	0	0	0.0%	0	0	0	0	0	0	0.0%	
	SALINE	0	1	100.0%	1	0	1	0	0	0	0.0%	42
	SULLIVAN	0	0	0.0%	0	0	0	0	0	0	0.0%	0
	WORTH	0	0	0.0%	0	0	0	0	0	0	0.0%	0
	NW TOTAL	1	5	83.3%	6	2	4	0	0	0	0.0%	30
NE REGION	ADAIR	0	0	0.0%	0	0	0	0	0	0	0.0%	0
	AUDRAIN	0	0	0.0%	0	0	0	0	0	0	0.0%	0
	BOONE	1	2	66.7%	3	1	1	0	0	1	33.3%	61
	CALLAWAY	0	3	100.0%	3	0	2	0	1	0	33.3%	60
	CLARK	0	0	0.0%	0	0	0	0	0	0	0.0%	0
	COLE	0	3	100.0%	3	0	3	0	0	0	0.0%	44
	GASCONADE	0	0	0.0%	0	0	0	0	0	0	0.0%	0
	HOWARD	0	0	0.0%	0	0	0	0	0	0	0.0%	0
	KNOX	0	0	0.0%	0	0	0	0	0	0	0.0%	0
	LEWIS	0	0	0.0%	0	0	0	0	0	0	0.0%	0
	LINCOLN	0	0	0.0%	0	0	0	0	0	0		0
	MACON	0	1	100.0%	1	0	0	0	0	1	100.0%	161
	MARION	0	0	0.0%	0			0		0		_
	MONITEAU	0			0	0		0	0	0		
	MONROE	0			0	0	0	0	0	0		
	MONTGOMERY	0			0	0		0	0	0		
	OSAGE	0			0	0	0	0	0	0		
	PIKE	0			0	0	0	0	0	0		
	RALLS	0			0	0	0	0	0	0		
	RANDOLPH	1	0		1	1	0	0	0	0		
	SCHUYLER	0			0	0	0	0	0	0		4
	SCOTLAND	0			0	0		0	0	0		
	SHELBY	0			0	0		0	0	0		
	WARREN	1	0		1	0		0	0	1	100.0%	
	NE TOTAL	3			12	2	6	0	1	3		•
SE REGION	BOLLINGER	0			0	0		0	0	0		
<u></u>	BUTLER	0			0	0		0	0	0		
	CAPE GIRARDEAU	0			0	0	0	0	0	0		4
	CARTER	0			0	0		0	0	0		
	CRAWFORD	0			0	0	0	0	0	0		
	DENT	0			0	0	0	0	0	0		
	DUNKLIN	0			0	0		0	0	0		4
	HOWELL	0		100.0%	2	0	0	1	0	1		
	IRON	0		100.0%	1	0		0	0	1		
	MADISON	1	0		1	0		0	0	1		4
	MARIES	0		100.0%	1	0		1	0	0		1
	IVIAINILO	U	1	100.0%	1	U	U	I	U	U	0.0%	04

# TABLE 17 MHABD BLIND APPLICATIONS JUNE 2016

						DAY	S FOR API	PLICATION	I RESOLU	TION		
		#	#	PERCENT	TOTAL	30 DAYS	31-45	46-90	91-105	OVER	% OVER	AVERAGE
05.0501011	Lucaicainni	APPROVED	REJECTED				DAYS	DAYS	DAYS		90 DAYS	DAYS
SE REGION	MISSISSIPPI	0	0		0	0	0	0	0	0		
	NEW MADRID	0	0	0.0%	0	0	0	0	0	0		
	OREGON	0	0	0.0%	0	0	0	0	0	0	0.070	
	PEMISCOT	0	1	100.0%	1	0	0	1	0	0		83
	PERRY	0	0		0	0	0	0	0	0		
	PHELPS	0	1	100.0%	1	0	1	0	0	0		
	PULASKI	0	2	100.0%	2		1	0		1		
	REYNOLDS	0	0		0	0	0	0	0	0		
	RIPLEY ST FRANCOIS	0	1	100.0% 100.0%	1	0	1	0	0	0		44 58
	STE GENEVIEVE	0	0		0	0	0	1 0	0	0		1
	SCOTT	0	2	100.0%	2	0	2	0	0	0		
	SHANNON	0	0		0	0	0	0	0	0		-
	STODDARD	0	1	100.0%	1	0	1	0	0	0		
	TEXAS	0	0	0.0%	0	0	0	0	0	0		
	WASHINGTON	0	1	100.0%	1	0	0	1	0	0		53
	WAYNE	0	0		0	0	0	0	0	0		0
	WRIGHT	0	0	0.0%	0	0	0	0	0	0	0.070	
	SE TOTAL	1	14	93.3%	15	0	6	5	0	4	0.070	
SW REGION		0	0		0	0	0	0	0	0		0
JW KLGION	BARTON	0	0	0.0%	0	0	0	0	0	0		0
	BATES	0	0	0.0%	0	0	0	0	0	0		0
	BENTON	0	0		0	0	0	0	0	0		0
	CAMDEN	1	4	80.0%	5	0	0	3	2	0	0.070	
	CEDAR	1	1	50.0%	2	1	0	0	0	1		
	CHRISTIAN	0	1	100.0%	1	0	0	0	0	1		392
	DADE	0	2	100.0%	2	0	2	0	0	0		42
	DALLAS	0	0	0.0%	0	0	0	0	0	0		0
	DOUGLAS	0	0	0.0%	0	0	0	0	0	0		0
	GREENE	0	10	100.0%	10	1	7	1	0	1	0.070	56
	HENRY	0	1	100.0%	1	0	0	1	0	0		1
	HICKORY	0	0		0	0	0	0	0	0		0
	JASPER	0	5	100.0%	5	0	2	3	0	0		
	LACLEDE	0	0	0.0%	0	0	0	0	0	0		0
	LAWRENCE	1	1	50.0%	2	0	1	0	0	1		118
	MCDONALD	0	0	0.0%	0	0	0	0	0	0		0
	MILLER	0	2	100.0%	2	0	2	0	0	0	0.0%	44
	MORGAN	0		0.0%	0	0	_	0	0	0		_
	NEWTON	0	2	100.0%	2	0	1	1	0	0		
	OZARK	0	2	100.0%	2	0	2	0	0	0	0.0%	
	POLK	0	0	0.0%	0	0	0	0	0	0	0.0%	
	ST CLAIR	0	0		0	0	0	0	0	0		
	STONE	0	0		0	0	0	0	0	0		
	TANEY	0	1	100.0%	1	0	0	0	0	1	100.0%	239
	VERNON	0	0	0.0%	0	0	0	0	0	0	0.0%	1
	WEBSTER	0	0	0.0%	0	0	0	0	0	0	0.0%	0
	SW TOTAL	3	32	91.4%	35	2	17	9	2	5	20.0%	74
KC REGION	ANDREW	0	0	0.0%	0	0	0	0	0	0	0.0%	0
	BUCHANAN	1	3	75.0%	4	0	2	1	0	1	25.0%	66
	CLAY	0	5		5	1	3	1	0	0		•
	DE KALB	0	0	0.0%	0	0	0	0	0	0	0.0%	0
	JACKSON	3	18	85.7%	21	2	6	4	1	8	42.9%	109
	PLATTE	0	0	0.0%	0	0	0	0	0	0	0.0%	0
	KC TOTAL	4	26	86.7%	30	3	11	6	1	9	33.3%	92
STL REGION	FRANKLIN	0	0	0.0%	0	0	0	0	0	0	0.0%	0
	JEFFERSON	1	0	0.0%	1	0	0	0	0	1	100.0%	139
	ST CHARLES	1	0	0.0%	1	0	0	0	0	1	100.0%	262
	ST LOUIS COUNTY	2	8	80.0%	10	2	2	3	0	3	30.0%	94
	ST LOUIS CITY	3	12	80.0%	15	1	8	1	1	4	33.3%	
	STL TOTAL	7	20	74.1%	27	3	10	4	1	9	37.0%	
STATEWIDE		19	106	84.8%	125	12	54	24	5	30	28.0%	82

# TABLE 18 MO HEALTHNET FOR THE AGED, BLIND AND DISABLED JUNE 2016

LINN LIVING MERC NODA PETTI PUTN. RAY SALIN SULLI WORT NW TO NE REGION ADAIR AUDR BOON CALLA CLARI COLE GASC HOWA	WELL ROLL RITON TON PER ESS TRY NDY RISON JSON YETTE	0 0 0 0 0 0 0 0 0 0 1 1	10 9 5 6 8 3	128 189 265 1,337 185 287 446 199 188	16 24 41 200 23 54 75 30	1 0 0 6 0 0	3 2 1 22 1 4 6	65 57 75 556 166 140 146	215 277 386 2,171 380 495 683
CARR CASS CHAR CLINT COOP DAVIE GENT GRUN HARR HOLT JOHNS LAFAN LINN LIVINC MERC NODA PETTI PUTN RAY SALIN SULLI' WORT NW TO NE REGION ADAIR AUDR BOON CALLA CLARI COLE GASC	ROLL RITON FON PER ESS FRY NDY RISON PSON YETTE	0 0 0 0 0 0 0 0 1 1	4 50 5 10 9 5 6 8	265 1,337 185 287 446 199 188	41 200 23 54 75 30	0 6 0 0	1 22 1 4 6	75 556 166 140	386 2,171 380 495
CASS CHAR CLINT COOP DAVIE GENT GRUN HARR HOLT JOHN: LAFAY LINN LIVINC MERC NODA PETTI PUTN, RAY SALIN SULLI' WORT NW TO NE REGION ADAIR AUDR BOON CALLA CLARI COLE GASC	RITON FON PER ESS TRY NDY RISON SON YETTE	0 0 0 0 0 0 1 1	50 5 10 9 5 6 8	1,337 185 287 446 199 188	200 23 54 75 30	6 0 0	22 1 4 6	556 166 140	2,171 380 495
CHAR CLINT COOP DAVIE GENT GRUN HARR HOLT JOHN: LAFAY LINN LIVING MERC NODA PETTI PUTN, RAY SALIN SULLI' WORT NW TO NE REGION ADAIR AUDR BOON CALLA CLARI COLE GASC HOWA	RITON FON PER ESS FRY NDY RISON SON YETTE	0 0 0 0 0 0 1 1 0	5 10 9 5 6 8	185 287 446 199 188	23 54 75 30	0 0 1	1 4 6	166 140	380 495
CLINT COOP DAVIE GENT GRUN HARR HOLT JOHN: LAFAY LINN LIVING MERC NODA PETTI PUTN, RAY SALIN SULLI WORT NW TO NE REGION ADAIR AUDR BOON CALLA CLARI COLE GASC HOWA	TON PER ESS TRY NDY RISON PSON YETTE	0 0 0 0 1 1 0	10 9 5 6 8 3	287 446 199 188	54 75 30	0 1	4	140	495
COOP DAVIE GENT GRUN HARR HOLT JOHN: LAFAY LINN LIVING MERC NODA PETTI PUTN, RAY SALIN SULLI WORT NW TO NE REGION ADAIR AUDR BOON CALLA CLARI COLE GASC	PER ESS FRY NDY RISON PSON YETTE	0 0 0 1 1 0	9 5 6 8 3	446 199 188	75 30	1	6		
DAVIE GENT GRUN HARR HOLT JOHN: LAFAY LINN LIVING MERC NODA PETTI PUTN, RAY SALIN SULLI WORT NW TG NE REGION ADAIR AUDR BOON CALLA CLARI COLE GASC	ESS FRY NDY RISON FSON YETTE	0 0 1 1 0	5 6 8 3	199 188	30	L		146	683
GENT GRUN HARR HOLT JOHN: LAFAY LINN LIVING MERC NODA PETTI PUTN, RAY SALIN SULLI WORT NW TG NE REGION ADAIR AUDR BOON CALLA CLARI COLE GASC	RY NDY RISON ISON YETTE	0 1 1 0	6 8 3	188		1			
GRUN HARR HOLT JOHN: LAFAY LINN LIVING MERC NODA PETTI PUTN, RAY SALIN SULLI WORT NW TG NE REGION ADAIR AUDR BOON CALLA CLARI COLE GASC	ISON YETTE	1 0 0	8		36	. '1	1	34	270
HARR HOLT JOHN: LAFAY LINN LIVING MERC NODA PETTI PUTN, RAY SALIN SULLI WORT NW TG NE REGION ADAIR AUDR BOON CALLA CLARI COLE GASC HOWA	ISON ISON YETTE	1 0 0	3	344	30	7	4	68	309
HOLT JOHN: LAFAY LINN LIVING MERC NODA PETTI PUTN, RAY SALIN SULLI WORT NW TG NE REGION ADAIR BOON CALLA CLARI COLE GASC HOWA	ISON YETTE GSTON	0			52	0	5	165	575
JOHN: LAFAY LINN LIVINC MERC NODA PETTI PUTN, RAY SALIN SULLI' WORT NW TC NE REGION ADAIR AUDR BOON CALLA CLARI COLE GASC	SON YETTE GSTON	0	,	285	47	1	4	82	423
LAFAY LINN LIVINC MERC NODA PETTI PUTN, RAY SALIN SULLI' WORT NW TO NE REGION ADAIR BOON CALLA CLARI COLE GASC	YETTE		5	95	12	0	1	43	156
LINN LIVINC MERC NODA PETTI PUTN. RAY SALIN SULLI' WORT NW TO NE REGION ADAIR BOON CALLA CLARI COLE GASC HOWA	GSTON	1	21	784	90	2	9	237	1,143
LIVING MERC NODA PETTI PUTN. RAY SALIN SULLI' WORT NW TO NE REGION ADAIR BOON CALLA CLARI COLE GASC HOWA		1	19	755	147	1	6	299	1,228
MERC NODA PETTI PUTN. RAY SALIN SULLI' WORT NW TO NE REGION ADAIR BOON CALLA CLARI COLE GASC HOWA		0	2	395	45	0	2	145	589
NODA PETTI PUTN, RAY SALIN SULLI WORT NW TO NE REGION ADAIR BOON CALLA CLARI COLE GASC HOWA		0	14	419	64	3	9	244	753
PETTI PUTN, RAY SALIN SULLI WORT NW TO NE REGION ADAIR AUDR BOON CALLA CLARI COLE GASC HOWA	ER	0	1	90	15	0	1	39	146
PUTN, RAY SALIN SULLI WORT NW TO NE REGION ADAIR AUDR BOON CALLA CLARI COLE GASC HOWA	AWAY	1	7	346	72	2	3	118	549
RAY SALIN SULLI WORT NW TO NE REGION ADAIR AUDR BOON CALLA CLARI COLE GASC HOWA	IS	0	37	1,387	152	7	9	500	2,092
SALIN SULLI' WORT NW TO NE REGION ADAIR BOON CALLA CLARI COLE GASC HOWA	IAM	0	4	145	18	0	0	46	213
SULLI WORT NW TO NE REGION ADAIR AUDR BOON CALLA CLARI COLE GASC HOWA		0	15	489	77	3	4	166	754
WORT NW TO NE REGION ADAIR AUDR BOON CALLA CLARI COLE GASC	IE .	0	16	733	130	1	8	246	1,134
NW TO NE REGION ADAIR AUDR BOON CALLA CLARI COLE GASC	IVAN	0	3	208	24	0	2	134	371
NE REGION ADAIR AUDR BOON CALLA CLARI COLE GASC	TH	0	1	44	6	1	0	18	70
AUDR BOON CALLA CLARI COLE GASC	OTAL	4	252	9,743	1,450	37	107	3,789	15,382
BOON CALLA CLARI COLE GASC HOWA	₹	2	22	796	126	1	17	169	1,133
CALLA CLARI COLE GASC HOWA	RAIN	2	22	702	93	0	7	190	1,016
CLARI COLE GASC HOWA	IE .	0	65	3,139	430	10	56	495	4,195
COLE GASC HOWA		1	15	1,025	98	1	12	245	1,397
GASC HOWA	K	0	_	179	18	2	3	34	241
HOWA		0		1,466	180	2	28	353	2,082
	ONADE	0	8	368	42	0	2	166	586
		0		294	34	1	0	112	448
KNOX		0		97	9	0	0	67	174
LEWIS		0	3	229	28	1	2	104	367
LINCO		8	20	1,090	135	6	10	439	1,708
MACO		0		405	59	4	10	145	635
MARIO		3		1,099	119		23	595	1,859
MONI		0		-	39	1	1	102	439
MONR		0		206	33	0	3	103	352
	rgomery	0			41	0	0	185	609
OSAG	iE	0			24	3	4	78	310
PIKE		0			92	1	9	133	777
RALLS		1	4		46	0	4	85	346
RAND		1	25		95	0	3	377	1,481
SCHU		0			17	0	0	37	188
SCOT		0			13	1	0	34	134
SHELE		0			23	1	3	68	241
WARR		0			106	3	12	102	978
NE TO		18		,	1,900	39	209	4,418	21,696
	INGER	0			89	0	1	196	829
BUTLE		2		,	317	3	11	678 673	3,590
	GIRARDEAU	0			241	5	12	673	2,811
CART		0			53	1	2	87	526
DENT	VFORD	0			109 95	1	5 6	302 170	1,422
DUNK	-	1	40		253	2	3	673	1,063
HOWE		0							3,394 2,774
IRON	(LIN	( )		2 024	202	, 41	·	400	
MADIS	(LIN ELL			2,031	202	4	7	499	
MARIE	(LIN ELL	1 0	12	602	202 80 98	4 2 1	7 2 1	499 324 306	1,023 980

# TABLE 18 MO HEALTHNET FOR THE AGED, BLIND AND DISABLED JUNE 2016

				SSI, MHABD				NC,	TOTAL
		SSI-SP,	BP,	NON-	MHABD	TWHA	TWHA	VENDOR	PERSONS
SE REGION	MISSISSIPPI	SP ONLY 0	SAB 12	850	109	NON-PREMIUM 1	PREMIUM 3	CASES 246	RECEIVING 1,221
OE REGION	NEW MADRID	1	18	1.037	151	0	0	351	1,558
	OREGON	0	6	699	80	0	2	120	907
	PEMISCOT	0	25	1,464	178	0	4	296	1,967
	PERRY	0	7	459	75	5	18	164	728
	PHELPS	1	26	1,435	149	1	13	369	1,994
	PULASKI	0	19	1,007	94	1	3	176	1,300
	REYNOLDS	0	7	348	60	0	2	92	509
	RIPLEY	0	18	985	136	1	1	231	1,372
	ST FRANCOIS	1	81	2,876	332	3	9	1,064	4,366
	STE GENEVIEVE	0	7	388	56	3	5	145	604
	SCOTT	0	36	1,996	255	1	12	539	2,839
	SHANNON	0	7	496	47	0	1	85	636
	STODDARD	0	27	1,405	218	2	5	428	2,085
	TEXAS	0	15	1,010	116	1	2	199	1,343
	WASHINGTON	1	29	1,523	152	1	2	273	1,981
	WAYNE	1	25	870	134	1	4	165	1,200
	WRIGHT	1	16	1,009	92	2		190	1,311
SW REGION	SE TOTAL BARRY	11 0	595 20	32,756 1,225	4,007 121	44	137 1	9,119 258	46,669 1,626
SW REGION	BARTON	0	7	397	45	0	2	122	573
	BATES	1	13	516	60	0	2	146	738
	BENTON	1	22	754	80	1	3	215	1,076
	CAMDEN	0	13	985	136	5	7	161	1,307
	CEDAR	0	9	588	69	0	4	152	822
	CHRISTIAN	0	28	1,289	146	0	5	433	1,901
	DADE	0	4	239	22	0	1	53	319
	DALLAS	0	8	686	65	0	3	167	929
	DOUGLAS	1	5	608	65	2	2	89	772
	GREENE	6	178	8,014	828	9	67	1,819	10,921
	HENRY	0	21	914	89	1	8	231	1,264
	HICKORY	0	7	352	42	0	0	72	473
	JASPER	0	74	3,701	474	5	27	631	4,912
	LACLEDE	0	32	1,400	129	2	4	280	1,847
	LAWRENCE	0	19	1,123	164	1	4	232	1,543
	MCDONALD	0	12	665	77	1	5	113	873
	MILLER	2	12	814	83	0	9	250	1,170
	MORGAN	0							
	NEWTON	0	39	1,445	179	2	10	414	2,089
	OZARK POLK	0 2	10 10	389	30 126		2	126 399	557
		0		1,016 406			8	71	1,561 526
	ST CLAIR STONE	0	13 12	709	36 78		3	193	995
<u> </u>	TANEY	0	33	1,477	133		16	298	1,959
	VERNON	0	13	827	103		6	232	1,181
	WEBSTER	0	16	928	100	2	1	185	1,232
	SW TOTAL	13	649	32,332	3,558	34	209	7,528	44,323
KC REGION	ANDREW	0	5	261	28		0	101	395
	BUCHANAN	0	55	2,905	338	4	21	676	3,999
	CLAY	1	120	2,887	505	5	28	728	4,274
	DE KALB	0	8	219	39	0	2	132	400
	JACKSON	4	716	17,364	1,911	23	124	4,266	24,408
	PLATTE	0	25	728	100	1	18	289	1,161
	KC TOTAL	5	929	24,364	2,921	33	193	6,192	34,637
STL REGION	FRANKLIN	0	44	2,039	257	7	19	571	2,937
	JEFFERSON	0	95	3,750	537	1	24	1,416	5,823
	ST CHARLES	1	102	3,273	593	14	49	923	4,955
	ST LOUIS COUNTY	5	595	17,692	2,275	29	176	5,933	26,705
	ST LOUIS CITY	8	326	17,559	1,435		76	3,224	22,633
OTATEVA/IDE	STL TOTAL	14	1,162	44,313	5,097	56	344	12,067	63,053
STATEWIDE		65	3,935	158,272	18,933	243	1,199	43,113	225,760

# TABLE 19 QUALIFIED MEDICARE BENEFICIARY JUNE 2016

		QMB ONLY PERSONS	QMB ONLY % OF TOTAL	QMB & MHABD PERSONS	QMB & MHABD % OF TOTAL	TOTAL QMB PERSONS
NW REGION	ATCHISON	17	15.5%	93	84.5%	110
	CALDWELL	28	19.0%	119	81.0%	147
	CARROLL	34	18.6%	149	81.4%	183
	CASS	139	14.8%	800	85.2%	939
	CHARITON	21	11.3%	165	88.7%	186
	CLINTON	34	16.4%	173	83.6%	207
	COOPER	43	13.0%	287	87.0%	330
	DAVIESS	27	20.6%	104	79.4%	131
	GENTRY	15	9.4%	144	90.6%	159
	GRUNDY	32	12.7%	220	87.3%	252
	HARRISON	30	15.0%	170	85.0%	200
	HOLT	11	17.5%	52	82.5%	63
	JOHNSON	84	16.7%	419	83.3%	503
	LAFAYETTE	73	13.7%	461	86.3%	534
	LINN	65	21.6%	236	78.4%	301
	LIVINGSTON	47	13.4%	305	86.6%	352
	MERCER	9	11.5%	69	88.5%	78
	NODAWAY	92	31.7%	198	68.3%	290
	PETTIS	142	14.0%	875	86.0%	1,017
	PUTNAM	18	15.7%	97	84.3%	115
	RAY	51	16.4%	260	83.6%	311
	SALINE	62	11.3%	488	88.7%	550
	SULLIVAN	16	8.9%	163	91.1%	179
	WORTH	15	34.9%	28	65.1%	43
NE DECION	NW TOTAL	1,105	15.4%	6,075	84.6%	7,180
NE REGION	ADAIR AUDRAIN	72	13.0%	481 392	87.0%	553 473
	BOONE	81 275	17.1% 15.4%	1,510	82.9% 84.6%	1,785
	CALLAWAY	125	18.5%	551	81.5%	676
	CLARK	23	17.3%	110	82.7%	133
	COLE	141	15.4%	775	84.6%	916
	GASCONADE	42	15.4%	230	84.6%	272
	HOWARD	30	12.9%	203	87.1%	233
	KNOX	16	16.2%	83	83.8%	99
	LEWIS	20	10.1%	178	89.9%	198
	LINCOLN	125	16.7%	625	83.3%	750
	MACON	34	11.7%	257	88.3%	291
	MARION	79	9.3%	768	90.7%	847
	MONITEAU	33	17.2%	159	82.8%	192
	MONROE	30	16.0%	158	84.0%	188
	MONTGOMERY	44	15.4%	241	84.6%	285
	OSAGE	27	18.8%	117	81.3%	144
	PIKE	45	12.5%	315	87.5%	360
	RALLS	19	11.0%	154	89.0%	173
	RANDOLPH	101	14.4%	600	85.6%	701
	SCHUYLER	13	12.7%	89	87.3%	102
	SCOTLAND	14	17.1%	68	82.9%	82
	SHELBY	13	11.6%	99	88.4%	112
	WARREN	81	18.4%	359	81.6%	440
	NE TOTAL	1,483	14.8%	8,522	85.2%	10,005
SE REGION	BOLLINGER	41	10.1%	363	89.9%	404
	BUTLER	190	10.9%	1,558	89.1%	1,748
	CAPE GIRARDEAU	141	10.6%	1,187	89.4%	1,328
	CARTER	24	9.3%	233	90.7%	257
	CRAWFORD	99	15.1%	558	84.9%	657
	DENT	56	11.3%	438	88.7%	494
	DUNKLIN	171	10.3%	1,495	89.7%	1,666
	HOWELL	237	16.1%	1,232	83.9%	1,469
	IRON	39	8.6%	417	91.4%	456
	MADISON	36	8.7%	380	91.3%	416
	MARIES	34	19.0%	145	81.0%	179

# TABLE 19 QUALIFIED MEDICARE BENEFICIARY JUNE 2016

		QMB ONLY PERSONS	QMB ONLY % OF TOTAL	QMB & MHABD PERSONS	QMB & MHABD % OF TOTAL	TOTAL QMB PERSONS
SE REGION	MISSISSIPPI	65	10.7%	543	89.3%	608
	NEW MADRID	61	8.1%	693	91.9%	754
	OREGON	53	11.0%	429	89.0%	482
	PEMISCOT	70	7.2%	897	92.8%	967
	PERRY	36	11.0%	292	89.0%	328
	PHELPS	143	15.6%	775	84.4%	918
	PULASKI	85	15.1%	477	84.9%	562
	REYNOLDS	19	8.1%	216	91.9%	235
	RIPLEY	67	10.7%	558	89.3%	625
	ST FRANCOIS	221	11.8%	1,647	88.2%	1,868
	STE GENEVIEVE	31	11.5%	238	88.5%	269
	SCOTT	162	11.8%	1,209	88.2%	1,371
	SHANNON	40	10.9%	327	89.1%	367
	STODDARD	128	12.0%	940	88.0%	1,068
	TEXAS	135	18.9%	580	81.1%	715
	WASHINGTON	107	12.6%	744	87.4%	851
	WAYNE	59	10.1%	523	89.9%	582
	WRIGHT	127	18.1%	576	81.9%	703
	SE TOTAL	2,677	12.0%	19,670	88.0%	22,347
SW REGION	BARRY	131	16.2%	679	83.8%	810
	BARTON	38	13.8%	238	86.2%	276
	BATES	67	19.6%	274	80.4%	341
	BENTON	102	19.9%	411	80.1%	513
	CAMDEN	113	17.5%	532	82.5%	645
	CEDAR	61	16.4%	311	83.6%	372
	CHRISTIAN	150	16.7%	746	83.3%	896
	DADE	40	23.0%	134	77.0%	174
	DALLAS	95	20.9%	360	79.1%	455
	DOUGLAS	74	18.0%	336	82.0%	410
	GREENE	827	16.4%	4,222	83.6%	5,049
	HENRY	68	12.0%	498	88.0%	566
	HICKORY	48	17.8%	222	82.2%	270
	JASPER	337	14.5%	1,981	85.5%	2,318
	LACLEDE	156	17.4%	741	82.6%	897
	LAWRENCE	151	18.5%	665	81.5%	816
	MCDONALD	63	15.0%	356	85.0%	419
	MILLER	105	17.7%	488	82.3%	593
	MORGAN	106	19.2%	446	80.8%	552
	NEWTON	152	15.7%	817	84.3%	969
	OZARK	55	20.3%	216	79.7%	271
	POLK	123	16.9%	605	83.1%	728
	ST CLAIR	50	17.7%	232	82.3%	282
	STONE	76	15.8%	405	84.2%	481
	TANEY VERNON	192	18.7% 13.0%	834 457	81.3% 87.0%	1,026
		68				525
	WEBSTER SW TOTAL	144 3,592	22.3% 16.9%	503 17,709	77.7% 83.1%	647 21,301
KC REGION	ANDREW		15.7%	140		
KC REGION	BUCHANAN	26 247			84.3% 85.5%	166
			14.5%	1,460		1,707
	CLAY DE KALB	311 33	17.1% 16.3%	1,505 170	82.9% 83.7%	1,816 203
	JACKSON PLATTE	1,618 78	15.6%	8,726 368	84.4%	10,344
<b> </b>	KC TOTAL	2,313	17.5% 15.8%	12,369	82.5% 84.2%	446 14,682
STI DECION	FRANKLIN					
STL REGION		225	16.6%	1,129	83.4%	1,354
	JEFFERSON ST. CHARLES	445	17.2%	2,149	82.8%	2,594
	ST CHARLES ST LOUIS COUNTY	364	18.1% 13.4%	1,647	81.9% 86.6%	2,011
	ST LOUIS COUNTY ST LOUIS CITY	1,492		9,630		11,122
	STL TOTAL	1,090 3,616	11.4% 13.6%	8,494 23,049	88.6% 86.4%	9,584 26,665
QTATE\A/IDE	OIL IOIAL					
STATEWIDE		14,786	14.5%	87,394	85.5%	102,18

#### TABLE 20 SPECIFIED LOW-INCOME MEDICARE BENEFICIARY JUNE 2016

		SLMB ONLY PERSONS	SLMB ONLY % OF TOTAL	SLMB & MHABD PERSONS	SLMB & MHABD % OF TOTAL	TOTAL SLMB PERSONS
NW REGION	ATCHISON	29	58.0%	21	42.0%	50
TW REGION	CALDWELL	44	77.2%	13	22.8%	57
	CARROLL	47	61.8%	29	38.2%	76
	CASS	294	71.4%	118	28.6%	412
	CHARITON	28	49.1%	29	50.9%	57
	CLINTON	70	72.9%	26	27.1%	96
	COOPER	77	67.0%	38	33.0%	115
	DAVIESS	58	90.6%	6	9.4%	64
	GENTRY	29	60.4%	19	39.6%	48
	GRUNDY	53	63.1%	31	36.9%	84
	HARRISON	64	76.2%	20	23.8%	84
	HOLT	19	59.4%	13	40.6%	32
	JOHNSON	151	73.3%	55	26.7%	206
	LAFAYETTE	132	63.5%	76	36.5%	208
	LINN	63	60.6%	41	39.4%	104
	LIVINGSTON	67	58.3%	48	41.7%	115
	MERCER	15	68.2%	7	31.8%	22
	NODAWAY	62	64.6%	34	35.4%	96
	PETTIS	221	68.0%	104	32.0%	325
	PUTNAM	37	69.8%	16	30.2%	53
	RAY	85	63.0%	50	37.0%	135
	SALINE	112	62.9%	66	37.1%	178
	SULLIVAN	37	69.8%	16	30.2%	53
	WORTH	12	75.0%	4	25.0%	16
	NW TOTAL	1,806	67.2%	880	32.8%	2,686
NE REGION	ADAIR	105	63.3%	61	36.7%	166
	AUDRAIN	98	70.0%	42	30.0%	140
	BOONE	413	67.0%	203	33.0%	616
	CALLAWAY	175	76.4%	54	23.6%	229
	CLARK	44	78.6%	12	21.4%	56
	COLE	199	67.0%	98	33.0%	297
	GASCONADE	84	68.3%	39	31.7%	123
	HOWARD	45	63.4%	26	36.6%	71
	KNOX	27	69.2%	12	30.8%	39
	LEWIS	37	58.7%	26	41.3%	63
	LINCOLN	225	70.5%	94	29.5%	319
	MACON	75	69.4%	33	30.6%	108
	MARION	157	59.2%	108	40.8%	265
	MONITEAU	46	57.5%	34	42.5%	80
	MONROE	41	57.7%	30	42.3%	71
	MONTGOMERY	79	73.1%	29	26.9%	108
	OSAGE	39	69.6%	17	30.4%	56
	PIKE	88	70.4%	37	29.6%	125
	RALLS	33	64.7%	18	35.3%	51
	RANDOLPH	162	68.1%	76	31.9%	238
	SCHUYLER	24	80.0%	6	20.0%	30
	SCOTLAND	17	65.4%	9	34.6%	26
	SHELBY	26	61.9%	16	38.1%	42
	WARREN	118	70.7%	49	29.3%	167
	NE TOTAL	2,357	67.6%	1,129	32.4%	3,486
SE REGION	BOLLINGER	79	63.7%	45	36.3%	124
	BUTLER	313	62.4%	189	37.6%	502
	CAPE GIRARDEAU	293	61.0%	187	39.0%	480
	CARTER	56	65.9%	29	34.1%	85
	CRAWFORD	192	71.4%	77	28.6%	269
	DENT	109	66.9%	54	33.1%	163
	DUNKLIN	255	56.2%	199	43.8%	454
	HOWELL	413	75.5%	134	24.5%	547
	IRON	91	63.2%	53	36.8%	144
	MADISON	96	57.1%	72	42.9%	168
	MARIES	38	74.5%	13	25.5%	51

#### TABLE 20 SPECIFIED LOW-INCOME MEDICARE BENEFICIARY JUNE 2016

		SLMB ONLY PERSONS	SLMB ONLY % OF TOTAL	SLMB & MHABD PERSONS	SLMB & MHABD % OF TOTAL	TOTAL SLMB PERSONS
SE REGION	MISSISSIPPI	90	52.9%	80	47.1%	170
	NEW MADRID	129	53.1%	114	46.9%	243
	OREGON	103	72.5%	39	27.5%	142
	PEMISCOT	138	52.3%	126	47.7%	264
	PERRY	60	56.1%	47	43.9%	107
	PHELPS	230	66.7%	115	33.3%	345
	PULASKI	117	74.1%	41	25.9%	158
	REYNOLDS	47	63.5%	27	36.5%	74
	RIPLEY	133	57.1%	100	42.9%	233
	ST FRANCOIS	452	68.3%	210	31.7%	662
	STE GENEVIEVE	62	71.3%	25	28.7%	87
	SCOTT	293	63.1%	171	36.9%	464
	SHANNON	72	75.0%	24	25.0%	96
	STODDARD	225	61.3%	142	38.7%	367
	TEXAS	197	69.6%	86	30.4%	283
	WASHINGTON	196	66.9%	97	33.1%	293
	WAYNE	115	59.9%	77	40.1%	192
	WRIGHT	183	78.9%	49	21.1%	232
	SE TOTAL	4,777	64.6%	2,622	35.4%	7,399
SW REGION	BARRY	255	83.9%	49	16.1%	304
	BARTON	74	74.0%	26	26.0%	100
	BATES	96	75.0%	32	25.0%	128
	BENTON	156	78.0%	44	22.0%	200
	CAMDEN	200	78.7%	54	21.3%	254
	CEDAR	129	70.5%	54	29.5%	183
	CHRISTIAN	339	77.2%	100	22.8%	439
	DADE	60	82.2%	13	17.8%	73
	DALLAS	152	84.9%	27	15.1%	179
	DOUGLAS	128	83.7%	25	16.3%	153
	GREENE	1,235	72.3% 74.5%	473	27.7% 25.5%	1,708
	HENRY HICKORY	172 85	74.5%	59 22	20.6%	231 107
	JASPER	595	73.3%	217	26.7%	812
	LACLEDE	245	78.3%	68	21.7%	313
	LAWRENCE	244	77.7%	70	22.3%	314
	MCDONALD	132	79.0%	35	21.0%	167
	MILLER	168	75.3%	55	24.7%	223
	MORGAN	158	73.8%	56	26.2%	214
	NEWTON	284	73.6%	102	26.4%	386
	OZARK	83	76.1%	26	23.9%	109
	POLK	192	72.2%	74	27.8%	266
	ST CLAIR	77	82.8%	16	17.2%	93
	STONE	166	78.3%	46	21.7%	212
	TANEY	317	80.7%	76	19.3%	393
	VERNON	124	66.7%	62	33.3%	186
	WEBSTER	215	83.0%	44	17.0%	259
	SW TOTAL	6,081	76.0%	1,925	24.0%	8,006
KC REGION	ANDREW	47	68.1%	22	31.9%	69
	BUCHANAN	441	73.1%	162	26.9%	603
	CLAY	525	70.9%	215	29.1%	740
	DE KALB	48	63.2%	28	36.8%	76
	JACKSON	2,648	72.4%	1,009	27.6%	3,657
	PLATTE	136	68.7%	62	31.3%	198
	KC TOTAL	3,845	72.0%	1,498	28.0%	5,343
STL REGION	FRANKLIN	473	78.2%	132	21.8%	605
	JEFFERSON	711	71.0%	291	29.0%	1,002
	ST CHARLES	636	71.4%	255	28.6%	891
	ST LOUIS COUNTY	2,387	65.4%	1,262	34.6%	3,649
	ST LOUIS CITY	1,585	64.7%	866	35.3%	2,451
	STL TOTAL	5,792	67.4%	2,806	32.6%	8,598
STATEWIDE		24,658	69.4%	10,860	30.6%	35,518

Figure 4
Missouri MO HealthNet Recipients
60-Month Trend through June 2016

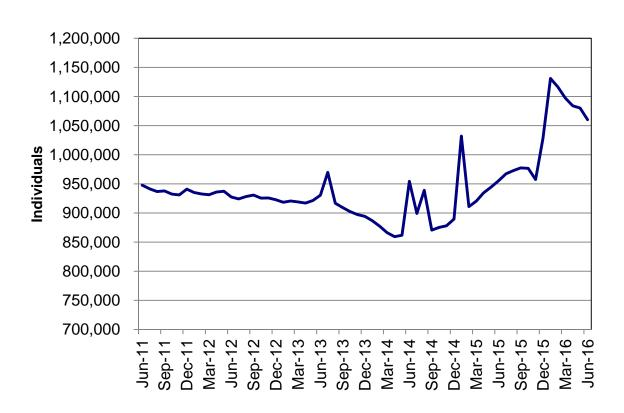
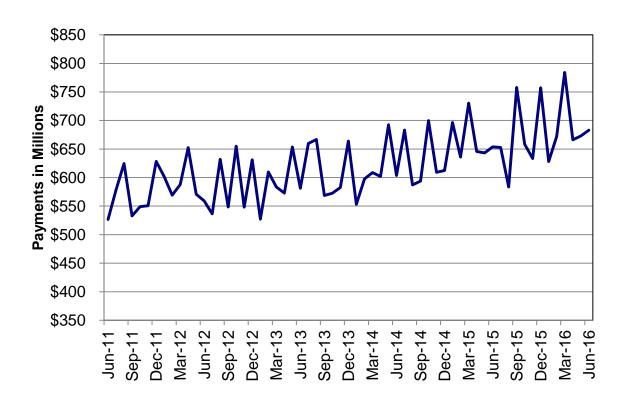


Figure 5
Missouri MO HealthNet Payments
60-Month Trend through June 2016



TOTAL (1.04-02) FORCE   HEALTH   HALTH   MAYER   WANCER   WANCER   SERVICES				ADULT DAY	ADULT DAY	AIDS	AIDS	AGED/DISARI ED	AGED/DISARI ED	AMBIII ANCE	AMBULANCE
STATE TOTAL		TOTAL	TOTAL		_	_	_				
ADAIR				RECIPIENTS						RECIPIENTS	
ANDREWY 1.848 \$994.619 0 50 0 50 8 \$551 30 \$13.866 ALDRAIN 7.00 \$2.00 50 0 50 4 \$752 8 \$3.00 ALDRAIN 4.746 \$2.229.878 0 50 0 50 50 519.898 35 \$12.715 BARRY 7.447 \$3.329.778 0 50 0 50 50 50 519.898 35 \$12.715 BARRY 7.447 \$3.329.778 0 50 0 50 0 50 50 519.898 35 \$12.715 BARRY 7.447 \$3.329.778 0 50 0 50 0 50 50 \$19.898 35 \$12.715 BARTON 2.514 \$1.229.8794 0 50 0 50 50 5 \$1.259 17.75 BARTON 3.986 \$2.526.411 0 50 0 50 0 50 5 \$1.245 17.75 BENTON 3.986 \$2.556.411 0 50 0 50 0 50 61 \$12.90 \$20 31.866 BENTON 3.986 \$2.556.411 0 50 0 0 50 61 \$12.90 \$20 31.866 BENTON 3.986 \$2.556.411 0 50 0 0 50 64 \$7 \$10.005 20 \$11.866 BOONE 22.421 \$15.834.112 8 \$21.022 0 50 10 50 50 55 \$32.005 22 \$1.866 BOONE 22.421 \$15.834.112 8 \$21.022 0 50 10 50 55 \$32.00  22 \$30 80.005 BUILDER 12.002 \$8.281.270 2 \$2.278 0 50 0 50 55 \$32.00  22 \$30 80.005 BUILDER 12.002 \$8.281.270 2 \$2.278 0 50 0 50 55 \$32.00  22 \$30 80.005 BUILDER 12.002 \$8.281.270 2 \$2.278 0 50 0 50 55 \$32.00  22 \$30 80.005 BUILDER 12.002 \$8.281.270 2 \$2.278 0 50 0 50 55 \$84.898 219 \$86.200 CALDWELL 7.203 \$3.750.002 0 50 0 50 50 55 \$84.898 219 \$86.200 CAREGIRADEAU 11.901 \$7.703.892 16 \$19.005 0 50 50 46 \$73.000 6 2 \$40.000 CAREGIRADEAU 11.901 \$7.703.892 16 \$19.005 0 50 50 40 \$77.000 6 2 \$40.000 CAREGIRADEAU 11.901 \$7.703.892 16 \$19.005 0 50 50 188 \$78.646 142 \$89.400 CARROLL 1.400 \$10.000.340 1 \$1.657.000 0 50 50 44 \$77.700 1 \$10.000 50 6 \$40 \$77.700 1 \$10.000 50 6 \$40 \$77.700 1 \$10.000 50 6 \$40 \$77.700 1 \$10.000 50 6 \$40 \$10.000 50 \$40 \$10.000 50 \$40 \$10.000 50 \$40 \$10.000 50 \$40 \$10.000 50 \$40 \$10.000 50 \$40 \$10.000 50 \$40 \$10.000 50 \$40 \$10.000 50 \$40 \$10.000 50 \$40 \$40 \$10.000 50 \$40 \$40 \$40 \$40 \$40 \$40 \$40 \$40 \$40 \$4				,				,		,	\$4,736,736
ATCHEISON 740 S479.062 0 50 0 50 4 575 8 33.00 ATCHEISON 740 S479.062 0 50 0 50 5 519.050 35 513.050 ATCHEISON 740 S479.062 0 50 0 50 5 519.050 35 519.050						_			. ,	_	
ALDRAIN		· · ·									\$13,582
BARRY 7,447 \$3.937,766 0 \$0 \$0 \$0 72 \$44,673 96 \$80,846 BARTON 2,514 \$1,229,374 0 \$0 \$0 \$0 \$0 72 \$44,673 96 \$80,846 BARTON 2,514 \$1,229,374 0 \$0 \$0 \$0 \$0 \$72 \$81,267 96 \$80,846 BARTON 3,686 \$2,385,244 0 \$0 \$0 \$0 \$0 \$0 \$1 \$72 \$81,600 2 \$1 \$			. ,	_		_			·		¥ - ,
BARTON	_	,	. ,	_					. ,		+ , -
BATES 3,089 \$2,336,294 0 \$0 0 \$0 24 \$7.499 21 \$8,200 EBRITON 0 \$0.00 \$0 24 \$7.499 21 \$8,200 \$30.285 EBRITON 0 \$0.00 \$0 \$0 61 \$15,205 38 \$30.285 EBRITONER 2,286 \$17,858,386 0 \$0 \$0 \$0 \$0 \$0 47 \$15,605 20 \$11,858 50 \$10.0		,		_							
BENTON		,	. , ,								
BOLLINGER  2, 2,865  \$1,785,865  0, 90  0, 90  47  \$19,60,55  20  \$11,803  \$11,782,865  BUCHANAN  17,739  \$11,782,822  0, 90  90  90  90  90  90  90  90  90  90		,	. , ,	_							
BOONE 22.421 \$15,334,312 8 \$21,022 0 \$0 102 \$33,501 77 \$31,324 BUCHANAN 17,793 \$11,782,922 0 \$0 \$0 \$0 \$5 \$7 \$32,108 233 \$86,335 BUTLEE 12,302 \$62,812.70 2 \$2,278 0 \$5 \$0 \$255 \$94,860 219 \$96,507 \$62,000 \$1 \$1,000 \$1 \$1,000 \$1 \$1,000 \$1 \$1,000 \$1 \$1,000 \$1 \$1,000 \$1 \$1,000 \$1 \$1,000 \$1 \$1,000 \$1 \$1,000 \$1 \$1,000 \$1 \$1,000 \$1 \$1,000 \$1 \$1,000 \$1		,	. , ,								
BUCHANAN   17,793   \$11,768,282   0   \$0   \$0   \$5   \$7   \$32,108   233   \$86,308   BUTLER   12,302   \$6,807   22   \$22.78   \$0   \$0   \$0   \$0   \$25   \$94,809   219   \$86,807   22   \$22.78   \$0   \$0   \$0   \$0   \$0   \$0   \$0   \$			. , , ,	_					. ,		
BUTLER 12.302 \$6.261270 2 \$2.278 0 \$0 \$0 255 \$94.869 210 \$0.6507 CALDWELL 1.425 \$730,751 0 \$0.00 \$0.00 \$0.00 \$0.00 \$1.00			- , , ,	_		_			. ,		
CALDWELL 1.425		,		_				_			
CALLAWAY 7.253		,	. , ,						. ,		
CAMDEN 7.329 S3,780.002 0 S0 0 S0 40 S17.322 46 S19.002 CARE GIRARDEAU 11,901 S7,703,892 18 S19.095 0 S0 186 S78,648 142 S59,046 CARROLL 1,430 S1,009,349 0 S0 0 S0 21 S2,753 22 S11,306 CARTER 1,763 S1,090,554 1 S1,637 0 S0 36 S24,750 18 S19,032 CARTER 1,763 S1,090,554 1 S1,637 0 S0 36 S24,750 18 S19,032 CARTER 1,763 S1,090,554 1 S1,637 0 S0 36 S24,750 18 S19,032 CEDAR 3,299 S2,133,007 1 S465 0 S0 44 S7,779 17 S14,475 CEDAR 3,299 S2,133,007 1 S465 0 S0 44 S7,779 17 S14,475 CHARITON 1,373 S1,209,44 0 S0 0 S0 27 S5,924 20 S7,444 CHRISTIAN 11,866 S4,904,330 4 S1,463 0 S0 68 S14,494 88 S44,138 CLAZY 27,668 S15,849,437 4 S4,283 0 S0 68 S14,494 88 S44,138 CLAY 27,668 S15,849,437 4 S4,283 0 S0 86 S24,884 160 S4,633 CLINTON 2,599 S1,609,550 0 S0 0 S0 67 S24,884 160 S4,633 CLINTON 2,599 S1,609,550 0 S0 0 S0 0 S0 10 S1,154 31 S1,295 COOPER 2,946 S2,349,666 0 S0 0 S0 0 S0 17 S1,954 11 S1,294,000 COOPER 2,946 S2,349,666 0 S0 0 S0 0 S0 17 S1,954 11 S1,209,000 COOPER 2,946 S2,349,666 0 S0 0 S0 0 S0 17 S1,954 21 S1,239 DALLAS 3,422 S1,916,029 6 S7,000 S0 0 S0 S1 S1,444 S1,242 S1,242 DALLAS 3,442 S1,916,029 6 S7,000 S0 0 S0 S1 S1,444 S1,242 S1,242 DALLAS 3,442 S1,916,029 6 S7,000 S0 S0 S1 S1,444 S1,442 S1,242 DEKALB 1,470 S670,584 0 S0 0 S0 50 S1 S1,444 S1,442 S1,242 DEKALB 1,344 S354,049 0 S0 0 S0 50 S1 S1,444 S1,442 S1,444 S1		,								_	
CAPE GIRARDEAU 11.901 \$7.703.802 16 \$19,005 0 \$0 106 \$76,648 142 \$59,046 CARROLL 1,430 \$1,009,345 0 \$0 \$0 \$0 \$21 \$2,753 23 \$13,000 CARTER 1,753 \$1,009,345 1 \$16,657 0 \$0 86 \$24,750 18 \$19,035 CARS 1,4,097 \$82,210,177 9 \$10,600 0 \$0 48 \$12,167 120 \$41,275 CARS 1,4,097 \$82,210,177 9 \$10,600 0 \$0 48 \$12,167 120 \$41,275 CARS 1,4,097 \$82,20,177 9 \$10,600 0 \$0 48 \$12,167 120 \$41,275 CARS 1,4,097 \$82,20,964 0 \$0 \$0 \$0 \$0 \$27 \$5,924 20 \$7,244 CARS 1,1,1,1,1,1,1,1,1,1,1,1,1,1,1,1,1,1,1,		,	. , ,								
CARPOLL 1.430 \$1,009.343 0 \$0 0 \$0 21 \$2.753 23 \$1.100 CARTER 1.753 \$1,009.554 1 \$1,637 0 \$0 86 \$24,750 18 \$19,035 CASS 14,097 \$8,210,177 9 \$10,600 0 \$0 48 \$12,167 120 \$41,275 CEDAR 3,299 \$2,155,507 1 \$465 0 \$0 \$0 44 \$72,79 17 \$44,475 CEDAR 3,3,999 \$2,155,507 1 \$465 0 \$0 \$0 44 \$72,79 17 \$44,475 CEDAR 11,866 \$4,904,430 4 \$1,463 0 \$0 \$0 68 \$14,494 88 \$44,135 CARK 1,118 \$955,692 0 \$0 \$0 0 \$0 17 \$4,414 13 \$95,625 CLAY 27,668 \$15,494,437 4 \$42,83 0 \$0 68 \$14,494 88 \$44,135 CLAY 27,668 \$15,494,437 4 \$42,83 0 \$0 68 \$14,494 11 13 \$9,825 CLAY 27,668 \$15,494,437 4 \$42,83 0 \$0 80 85 \$24,984 160 \$43,435 CLOTON 2,599 \$1,609,800 0 \$0 0 \$0 10 \$1,154 13 \$12,995 CLOLE 11,767 \$7,280,762 11 \$11,284 0 \$0 \$0 50 \$15,540 116 \$49,400 COOPER 2,946 \$2,349,668 0 \$0 0 \$0 0 \$0 \$1,154 13 \$12,995 COOPER 2,946 \$2,349,668 0 \$0 0 \$0 0 \$0 \$21 \$11,438 24 \$11,200 COOPER 1,470 \$870,594 0 \$0 \$0 \$0 \$21 \$11,438 24 \$11,200 DALLAS 3,422 \$1,916,028 6 \$7,490 0 \$0 0 \$0 17 \$1,942 21 \$14,239 DALLAS 3,422 \$1,916,028 6 \$7,490 0 \$0 0 \$0 \$7,490 0 \$0 \$1,400 \$1,		,	. , ,		* -						
CARTER 1,753 S1,090,554 1 \$1,837 0 \$0 86 \$24,750 18 \$1,900,500 CASS 14,007 \$8,210,177 9 \$10,600 0 \$0 48 \$22,167 120 \$41,275 CEDAR 3,290 \$2,153,507 1 \$465 0 \$0 \$0 44 \$7,279 17 \$14,475 CHARITON 1,373 \$1,220,964 0 \$0 0 \$0 0 \$27 \$5,924 20 \$7,244 CHARITON 1,373 \$1,220,964 0 \$0 0 \$0 0 \$27 \$5,924 20 \$7,244 61,875 120 \$44,475 20 \$44,475									. ,		+,
CASS 14,097 \$8,210,177 9 \$10,600 0 \$0 48 \$12,167 120 \$41,276 CEDAR 3,299 \$2,153,507 1 \$466 0 \$0 \$0 44 \$7,279 17 \$14,476 CHARITON 1,373 \$1,220,684 0 \$0 0 \$0 0 \$0 27 \$5,5924 20 \$7,244 CHRISTIAN 11,666 \$4,904,430 4 \$1,463 0 \$0 68 \$14,494 88 \$44,138 CLARK 1,218 \$555,692 0 \$0 \$0 0 \$0 17 \$4,411 13 \$95,65692 0 \$0 \$0 0 \$0 17 \$4,411 13 \$95,625 CLAY 27,668 \$116,849,437 4 \$4,283 0 \$0 86 \$24,4984 160 \$43,633 CLAY 27,668 \$116,849,437 4 \$4,283 0 \$0 86 \$24,4984 160 \$43,633 CLAY 27,668 \$116,849,437 4 \$4,283 0 \$0 80 10 \$1,154 31 \$12,990 COLE 11,376 \$7,280,752 11 \$11,284 0 \$0 \$0 50 50 \$19,540 116 \$49,403 COOPER 2,946 \$2,349,668 0 \$0 0 \$0 0 \$0 17 \$1,4143 24 \$11,200 COOPER 2,946 \$2,349,668 0 \$0 0 \$0 0 \$0 21 \$11,438 24 \$11,200 COOPER 2,946 \$2,349,668 0 \$0 0 \$0 0 \$0 69 \$27,123 86 \$58,565 DADE 1,470 \$670,584 0 \$0 0 \$0 69 \$27,123 86 \$58,565 DADE 1,470 \$670,584 0 \$0 0 \$0 69 \$27,123 86 \$58,565 DADE 1,470 \$670,584 0 \$0 0 \$0 69 \$27,123 86 \$58,565 DADE 1,470 \$670,584 0 \$0 0 \$0 69 \$27,123 86 \$58,565 DADE 1,470 \$670,584 0 \$0 0 \$0 69 \$27,123 86 \$58,565 DADE 1,470 \$670,584 0 \$0 0 \$0 69 \$27,123 86 \$58,565 DADE 1,470 \$670,584 0 \$0 0 \$0 69 \$27,123 86 \$58,565 DADE 1,470 \$670,584 0 \$0 0 \$0 6 6 \$1,302 14 \$4,433 DOUGLAS 3,137 \$13,40,006 0 \$0 0 \$0 0 \$0 75 \$29,496 47 \$4,933 DOUGLAS 3,137 \$13,40,006 0 \$0 0 \$0 0 \$0 75 \$29,496 47 \$4,935 DOUGLAS 3,137 \$1,340,806 0 \$0 0 \$0 0 \$0 75 \$29,496 47 \$4,935 DOUGLAS 3,137 \$1,340,806 0 \$0 0 \$0 0 \$0 75 \$29,496 47 \$4,935 DOUGLAS 3,137 \$1,340,806 0 \$0 0 \$0 0 \$0 75 \$29,496 47 \$4,935 DOUGLAS 3,137 \$1,340,806 0 \$0 0 \$0 0 \$0 0 \$0 75 \$29,496 47 \$4,935 DOUGLAS 3,137 \$1,340,806 0 \$0 0 \$0 0 \$0 0 \$0 \$13,372 \$223 \$124,361 \$6,600 \$1,302 \$1,302 \$14 \$4,493 \$1,300,806 \$1,302 \$1,300 \$10,306 \$19 \$11,200 \$1,300 \$10,306 \$19 \$11,200 \$1,300 \$1,300 \$10,306 \$19 \$11,200 \$1,30			+ ,,-	0		_			. ,		
CEDAR 3.299 \$2,153.507		· · ·		1							+ -,
CHARITION 1,373 \$1,220,964 0 \$0 0 \$0 27 \$5,924 20 \$7,244 CHRISTIAN 11,866 \$4,904,430 4 \$1,463 0 \$0 \$0 68 \$14,494 88 \$44,138 CLARK 1,218 \$555,692 0 \$0 0 \$0 0 \$0 17 \$4,141 13 \$8,925 CLAY 27,668 \$15,849,437 4 \$4,283 0 \$0 85 \$24,984 160 \$43,633 CLAY 27,668 \$15,849,437 4 \$4,283 0 \$0 85 \$24,984 160 \$43,633 CLAY 27,668 \$15,849,437 4 \$4,283 0 \$0 85 \$24,984 160 \$43,633 CLINTON 2,599 \$1,609,950 0 \$0 0 \$0 10 \$1,154 31 \$12,299 COLE 11,376 \$7,280,752 11 \$11,284 0 \$0 \$0 50 10 \$1,154 31 \$12,299 COLE 11,376 \$7,280,752 11 \$11,284 0 \$0 \$0 50 \$19,540 116 \$49,403 COOPER 2,946 \$2,349,688 0 \$0 0 \$0 0 \$0 0 \$0 21 \$11,438 24 \$11,200 COOPER 2,946 \$2,349,688 0 \$0 0 \$0 0 \$0 69 \$27,123 66 \$58,567 DADE 11,470 \$670,584 0 \$0 0 \$0 0 \$0 69 \$27,123 66 \$58,567 DADE 11,470 \$670,584 0 \$0 0 \$0 0 \$0 17 \$1,942 21 \$14,237 DALLAS 3,422 \$1,916,028 6 \$7,490 0 \$0 0 \$0 17 \$1,942 21 \$14,237 DALLAS 3,422 \$1,916,028 6 \$7,490 0 \$0 0 \$0 50 53 \$18,140 42 \$30,989 DAVIESS 1,491 \$614,049 0 \$0 0 \$0 0 \$0 6 \$13,302 14 \$44,983 DENT 3,768 \$2,425,161 \$5 3,924 0 \$0 0 \$0 6 \$1,302 14 \$4,493 DENT 3,768 \$2,425,161 \$5 3,924 0 \$0 0 \$0 75 \$29,496 47 \$49,495 DENT 3,768 \$2,425,161 \$5 3,924 0 \$0 0 \$0 47 \$9,193 27 \$15,162 DOUGLAS 3,137 \$1,340,806 0 \$0 0 \$0 0 \$0 47 \$9,193 27 \$15,162 DOUGLAS 3,137 \$1,340,806 0 \$0 0 \$0 0 \$0 75 \$29,496 47 \$49,351 DOUGLAS 3,137 \$1,340,806 0 \$0 0 \$0 0 \$0 47 \$9,193 27 \$15,162 GREENE 47,541 \$27,554,77 0 \$0 0 \$0 0 \$0 30 \$10,366 19 \$11,200 \$68,177 \$1,92 \$1,345,759 \$0 0 \$0 0 \$0 30 \$10,366 19 \$11,200 \$68,177 \$1,92 \$1,345,759 \$0 \$0 0 \$0 0 \$0 \$76 \$17,446 40 \$2,260,800 \$10,366 \$1 \$1,302 \$14,300,400 \$1,400		,		9	+ -,						
CHRISTIAN 11,866 \$4,904,430 4 \$1,463 0 \$0 68 \$14,494 88 \$44,138 CLARK 1,218 \$555,692 0 \$0 0 \$0 17 \$4,141 13 \$8,825 CLAY 27,668 \$15,849,437 4 \$4,283 0 \$0 50 85 \$24,984 160 \$43,633 CLINTON 2,599 \$1,609,950 0 \$0 0 \$0 10 \$1,154 31 \$12,990 CODER 1,376 \$7,280,762 111 \$11,284 0 \$0 \$0 50 \$19,540 116 \$49,403 CODER 2,946 \$2,349,668 0 \$0 \$0 \$0 \$0 \$0 \$10 \$1,154 31 \$12,990 CODER 2,946 \$2,349,668 0 \$0 \$0 \$0 \$0 \$0 \$11 \$11,438 24 \$11,200 CODER 2,946 \$2,349,668 0 \$0 \$0 \$0 \$0 \$0 \$11 \$11,438 24 \$11,200 CODER 2,946 \$2,349,668 0 \$0 \$0 \$0 \$0 \$0 \$12 \$11,438 24 \$11,200 CRAWFORD 5,652 \$3,146,455 0 \$0 \$0 \$0 \$0 \$9 \$27,123 86 \$55,650 DADE 1,470 \$670,584 0 \$0 \$0 \$0 \$0 \$17 \$1,942 21 \$14,439 DALLAS 3,422 \$1,916,028 6 \$7,490 0 \$0 \$0 \$17 \$1,942 21 \$13,430 DALLAS 3,422 \$1,916,028 6 \$7,490 0 \$0 \$0 \$17 \$1,942 21 \$13,430 DALLAS 3,442 \$33,894 0 \$0 \$0 \$0 \$0 \$2 \$1331 9 \$4,422 DALLAS 3,444 \$939,864 0 \$0 \$0 \$0 \$0 \$0 \$2 \$1331 9 \$4,422 DENT 3,768 \$2,425,161 5 \$3,924 0 \$0 \$0 \$75 \$29,496 47 \$49,361 DOLGLAS 3,137 \$1,340,806 0 \$0 \$0 \$0 \$75 \$29,496 47 \$49,361 DOLGLAS 3,137 \$1,340,806 0 \$0 \$0 \$0 \$0 \$75 \$29,496 47 \$49,361 DOLGLAS 3,137 \$1,340,806 0 \$0 \$0 \$0 \$0 \$79 \$31,373 130 \$51,011 \$1,020 \$7,591,745 0 \$0 \$0 \$0 \$0 \$0 \$79 \$31,373 130 \$51,011 \$1,010 \$1,020 \$7,591,745 0 \$0 \$0 \$0 \$0 \$0 \$79 \$31,373 130 \$51,011 \$1,020		,	. , ,	1	· ·						
CLARK 1,218 \$555,692 0 \$0 \$0 \$0 17 \$4,141 13 \$9,825 CLAY 27,668 \$15,849,437 4 \$4,283 0 \$0 65 \$24,984 160 \$43,635 CLINTON 2,599 \$1,609,950 0 \$0 \$0 \$0 \$0 10 \$1,154 31 \$12,995 COLE 11,376 \$7,280,752 11 \$11,284 0 \$0 \$0 50 \$19,540 116 \$49,400 COLE 11,376 \$7,280,752 11 \$11,284 0 \$0 \$0 50 \$19,540 116 \$49,400 COLE 11,376 \$7,280,752 11 \$11,284 0 \$0 \$0 50 \$19,540 116 \$49,400 COLE 11,376 \$7,280,752 11 \$11,284 0 \$0 \$0 50 \$19,540 116 \$49,400 COLE 11,376 \$7,280,752 11 \$11,284 0 \$0 \$0 50 \$19,540 116 \$49,400 COLE 11,376 \$7,280,752 11 \$11,284 0 \$0 \$0 \$0 \$1,11,438 2 \$4 \$11,000 CRAWFORD \$5,652 \$3,146,455 0 \$0 \$0 \$0 \$0 \$0 \$12 \$11,438 2 \$4 \$11,000 CRAWFORD \$5,652 \$3,146,455 0 \$0 \$0 \$0 \$0 \$0 \$17 \$1,942 21 \$14,257 DALLAS 3,422 \$1,916,028 6 \$7,490 0 \$0 \$0 \$50 \$53 \$18,140 \$42 \$30,900 DALLAS 3,422 \$1,916,028 6 \$7,490 0 \$0 \$0 \$50 \$53 \$18,140 \$42 \$30,900 DALLAS 3,422 \$1,916,028 6 \$7,490 0 \$0 \$0 \$0 \$50 \$18,140 \$42 \$30,900 DALLAS 3,432 \$1,916,028 6 \$7,490 0 \$0 \$0 \$0 \$50 \$18,140 \$42 \$30,900 DALLAS 3,434 \$393,864 0 \$0 \$0 \$0 \$0 \$0 \$0 \$2 \$1313 9 \$4,426 \$10,140 \$10				_					. ,		
CLAY 27,668 \$15,849,437 4 \$4,283 0 \$0 85 \$24,984 160 \$43,633 CLINTON 2,599 \$1,609,950 0 \$0 0 \$0 10 \$11,54 31 \$12,980 COLE 11,376 \$7,280,752 11 \$11,284 0 \$0 \$0 50 \$19,540 116 \$49,403 COOPER 2,946 \$2,349,668 0 \$0 \$0 0 \$0 21 \$11,438 24 \$11,200 COOPER 2,946 \$2,349,668 0 \$0 \$0 0 \$0 21 \$11,438 24 \$11,200 COOPER 1,470 \$670,684 0 \$0 \$0 0 \$0 21 \$11,438 24 \$11,200 COOPER 1,470 \$670,684 0 \$0 \$0 0 \$0 0 \$0 21 \$11,438 24 \$11,200 COOPER 1,470 \$670,684 0 \$0 \$0 0 \$0 \$0 17 \$1,942 21 \$14,433 DALLAS 3,422 \$1,916,028 6 \$7,490 0 \$0 \$0 51 \$15,140 42 \$33,693 DALLAS 3,422 \$1,916,028 6 \$7,490 0 \$0 \$0 53 \$18,140 42 \$33,693 DALLAS 3,422 \$1,916,028 6 \$7,490 0 \$0 \$0 \$53 \$18,140 42 \$33,693 DENT 3,768 \$22,425,161 5 \$3,924 0 \$0 \$0 \$0 \$75 \$29,496 47 \$44,935 DENT 3,768 \$2,425,161 5 \$3,924 0 \$0 \$0 \$75 \$29,496 47 \$44,935 DUNKLIN 11,302 \$7,591,745 0 \$0 \$0 \$0 \$0 \$75 \$29,496 47 \$44,935 DUNKLIN 11,302 \$7,591,745 0 \$0 \$0 \$0 \$0 \$79 \$31,372 223 \$124,361 GASCONADE 2,471 \$1,785,477 0 \$0 \$0 \$0 \$0 \$0 \$30 \$113,729 223 \$124,361 GASCONADE 2,471 \$1,785,477 0 \$0 \$0 \$0 \$0 \$0 \$0 \$13,303 \$13,373 \$13,305 61 9 \$11,205 GENTRY 1,129 \$1,385,758 0 \$0 \$0 \$0 \$0 \$0 \$0 \$0 \$0 \$0 \$0 \$0 \$0 \$		,	. , ,								
CLINTON 2,599 \$1,609,950 0 \$0 0 \$0 10 \$1,154 31 \$12,990 COLE 11,376 \$7,280,752 11 \$11,284 0 \$0 50 50 \$19,540 116 \$49,405 COLE 11,376 \$7,280,752 11 \$11,284 0 \$0 \$0 50 \$19,540 116 \$49,405 COLE \$11,436 \$24 \$2,349,668 0 \$0 \$0 0 \$0 \$0 21 \$11,438 24 \$11,200 CRAWFORD 5,652 \$3,146,455 0 \$0 \$0 0 \$0 \$0 69 \$27,123 86 \$58,567 DADE 1,470 \$670,584 0 \$0 \$0 0 \$0 17 \$1,942 21 \$14,235 DALLAS 3,422 \$1,916,028 6 \$7,490 0 \$0 50 17 \$1,942 21 \$14,235 DALLAS 3,422 \$1,916,028 6 \$7,490 0 \$0 \$0 53 \$18,140 42 \$30,690 DALLAS 3,422 \$1,916,028 6 \$7,490 0 \$0 \$0 53 \$18,140 42 \$30,690 DALLAS 3,422 \$1,916,028 6 \$7,490 0 \$0 \$0 53 \$18,140 42 \$30,690 DALLAS 3,422 \$1,916,028 6 \$7,490 0 \$0 \$0 53 \$18,140 42 \$30,690 DALLAS 3,422 \$1,916,028 6 \$7,490 0 \$0 \$0 \$0 \$13 \$18,140 42 \$30,690 DALLAS 3,425 \$1,491 \$614,049 0 \$0 \$0 0 \$0 \$0 \$0 \$2 \$1311 9 \$44,260 DEKALB 1,344 \$93,398,64 0 \$0 \$0 \$0 \$0 \$0 \$0 \$13 \$13,00 \$14 \$44,930 DENT 3,766 \$2,425,161 5 \$3,924 0 \$0 \$0 \$75 \$29,496 47 \$49,361 DOUGLAS 3,137 \$11,340,806 0 \$0 \$0 \$0 \$0 \$0 \$47 \$9,193 27 \$15,154 PRANKLIN 116,288 \$8,805,598 0 \$0 \$0 \$0 \$0 \$47 \$9,193 27 \$15,154 PRANKLIN 116,288 \$8,805,598 0 \$0 \$0 \$0 \$0 \$0 \$79 \$31,373 130 \$61,011 GASCONADE 2,471 \$1,755,477 0 \$0 \$0 \$0 \$0 \$0 \$3 \$113,729 223 \$124,361 GASCONADE 2,471 \$1,755,477 0 \$0 \$0 \$0 \$0 \$3 \$0 \$10,366 119 \$11,200 GRENTRY 1,1129 \$1,335,758 0 \$0 \$0 \$0 \$0 \$3 \$0 \$10,366 119 \$11,200 GRENTRY 1,1129 \$1,335,758 0 \$0 \$0 \$0 \$0 \$3 \$3 \$10,366 119 \$11,200 GRENTRY 1,129 \$1,355,758 0 \$0 \$0 \$0 \$0 \$3 \$3 \$10,366 119 \$11,200 GRENTRY 1,129 \$1,355,758 0 \$0 \$0 \$0 \$0 \$0 \$3 \$3 \$10,366 119 \$11,200 GRENTRY 1,129 \$1,355,758 0 \$0 \$0 \$0 \$0 \$0 \$0 \$0 \$0 \$0 \$0 \$0 \$0 \$		,		-						_	
COLE 11,376 \$7,280,752 11 \$11,284 0 \$0 \$0 \$50 \$19,540 116 \$49,400 COOPER 2,946 \$2,349,668 0 \$0 \$0 0 \$0 0 \$0 21 \$11,438 24 \$11,200 CRAWFORD 5,652 \$3,146,455 0 \$0 0 \$0 0 \$0 69 \$27,123 86 \$55,567 DADE 1,470 \$670,584 0 \$0 0 \$0 0 \$0 17 \$1,942 21 \$14,237 DALLAS 3,422 \$1,916,028 6 \$7,490 0 \$0 50 17 \$1,942 21 \$14,237 DALLAS 3,422 \$1,916,028 6 \$7,490 0 \$0 \$0 2 \$1313 9 \$4,425 DEKALB 1,441 \$5614,049 0 \$0 0 \$0 0 \$0 2 \$1313 9 \$4,425 DEKALB 1,344 \$939,864 0 \$0 0 \$0 0 \$0 6 \$1,302 14 \$4,493 DENT 3,786 \$2,25161 5 \$3,924 0 \$0 \$0 50 57 \$29,496 47 \$49,363 DOUGLAS 3,137 \$1,340,806 0 \$0 0 \$0 0 \$0 47 \$9,193 27 \$15,180 DUNKLIN 11,302 \$7,591,745 0 \$0 0 \$0 0 \$0 90 99 \$113,729 223 \$124,361 FRANKLIN 16,265 \$8,805,598 0 \$0 0 \$0 90 99 \$31,373 130 \$60,1011 GASCONADE 2,471 \$1,755,477 0 \$0 0 \$0 0 \$0 30 \$10,366 19 \$11,206 GENTRY 1,129 \$1,385,758 0 \$0 \$0 0 \$0 0 \$0 373 \$89,991 450 \$20,496 GRUNDY 1,919 \$1,634,759 0 \$0 \$0 \$0 \$0 \$0 \$33 \$89,991 450 \$20,496 HRANKLIN 16,265 \$8,805,798 0 \$0 \$0 \$0 \$0 \$0 \$373 \$89,991 450 \$20,496 HRANKLIN 16,265 \$8,805,798 0 \$0 \$0 \$0 \$0 \$0 \$30 \$10,366 19 \$11,206 GRUNDY 1,919 \$1,385,758 0 \$0 \$0 \$0 \$0 \$0 \$373 \$89,991 450 \$20,496 GRUNDY 1,919 \$1,634,759 0 \$0 \$0 \$0 \$0 \$373 \$89,991 450 \$20,496 HRANKLIN 16,265 \$8,805,799 0 \$0 \$0 \$0 \$0 \$373 \$89,991 450 \$20,496 HRANKLIN 16,265 \$8,805,799 0 \$0 \$0 \$0 \$0 \$373 \$89,991 450 \$20,496 HRANKLIN 16,265 \$8,805,799 0 \$0 \$0 \$0 \$0 \$0 \$373 \$89,991 450 \$20,496 HRANKLIN 16,265 \$8,805,799 0 \$0 \$0 \$0 \$0 \$0 \$0 \$0 \$0 \$0 \$0 \$0 \$0 \$		,		·							
COOPER 2,946 \$2,949,668 0 \$0 \$0 0 \$0 21 \$11,438 24 \$11,200 CRAWFORD 5.652 \$3,146,455 0 \$0 0 \$0 69 \$27,123 86 \$58,567 DADE 1,470 \$670,584 0 \$0 0 \$0 90 17 \$1,942 21 \$14,237 DALE 1,470 \$670,584 0 \$0 \$0 90 17 \$1,942 21 \$14,237 DALEAS 3.422 \$1,916,028 6 \$7,490 0 \$0 \$0 53 \$18,140 42 \$30,690 DAVIESS 1,491 \$614,049 0 \$0 0 \$0 0 \$0 2 \$131 9 \$4,426 DEKALB 1,344 \$939,864 0 \$0 0 \$0 0 \$0 6 \$1,302 14 \$4,493 DENT 3,768 \$2,425,161 5 \$3,924 0 \$0 \$0 75 \$29,496 47 \$49,361 DOUGLAS 3,137 \$1,340,806 0 \$0 0 \$0 0 \$0 47 \$9,193 27 \$15,180 DOUGLAS 3,137 \$1,340,806 0 \$0 0 \$0 0 \$0 47 \$9,193 27 \$15,180 DOUNKLIN 11,302 \$7,591,745 0 \$0 0 \$0 0 \$0 47 \$9,193 27 \$15,180 DOUNKLIN 11,302 \$7,591,745 0 \$0 0 \$0 0 \$0 369 \$113,729 223 \$124,361 \$FRANKLIN 16,285 \$8,805,598 0 \$0 \$0 \$0 \$0 \$79 \$31,373 130 \$61,011 \$GRENTY 1,129 \$1,386,759 0 \$0 0 \$0 \$0 2 \$167 17 \$8,112 GRENTY 1,129 \$1,386,759 0 \$0 0 \$0 \$0 2 \$167 17 \$8,112 GRENTY 1,129 \$1,386,759 0 \$0 0 \$0 \$0 30 \$10,366 19 \$11,206 GRENTY 1,129 \$1,364,759 0 \$0 0 \$0 \$0 373 \$89,691 450 \$29,428,44   29 \$24,035 HARRISON 1,782 \$10,961,95 1 \$1,310 0 \$0 0 \$0 \$6 \$17,446 40 \$28,733 HENRY 4,824 \$3,071,994 1 \$1,464 0 \$0 \$0 \$76 \$17,446 40 \$28,733 HENRY 4,824 \$3,071,994 1 \$1,464 0 \$0 \$0 \$0 \$0 \$0 \$70 \$51,446 40 \$28,733 HENRY 4,824 \$30,71,994 1 \$1,464 0 \$0 \$0 \$0 \$0 \$0 \$0 \$0 \$0 \$0 \$0 \$0 \$0 \$		· · ·		_					. ,		
CRAWFORD 5,652 \$3,146,455 0 \$0 0 \$0 69 \$27,123 86 \$58,567 DADE 1,470 \$670,584 0 \$0 0 \$0 17 \$1,942 21 \$14,237 DALLAS 3,422 \$1,916,028 6 \$7,490 0 \$0 53 131,140 42 \$30,989 DAVIESS 1,491 \$614,049 0 \$0 0 \$0 2 \$131 9 \$4,426 DEKALB 1,344 \$939,864 0 \$0 0 \$0 0 \$0 6 \$1,302 14 \$4,493 DEKALB 1,344 \$939,864 0 \$0 0 \$0 0 \$0 6 \$1,302 14 \$4,493 DENT 3,768 \$2,425,161 5 \$3,924 0 \$0 0 75 \$29,496 47 \$49,361 DOUGLAS 3,137 \$1,340,806 0 \$0 0 \$0 47 \$9,193 27 \$151,180 DUNKLIN 11,302 \$7,591,745 0 \$0 0 \$0 369 \$113,729 223 \$124,361 FRANKLIN 16,285 \$8,805,598 0 \$0 0 \$0 \$0 79 \$31,373 130 \$61,011 GASCONADE 2,471 \$1,785,477 0 \$0 0 \$0 30 \$79 \$31,373 130 \$61,011 GRENE 47,541 \$29,722,849 57 \$70,734 0 \$0 \$0 373 \$89,691 450 \$20,448 GRUNDY 1,919 \$1,634,759 0 \$0 0 \$0 8 \$424 29 \$24,033 HARRISON 1,782 \$1,096,195 1 \$1,310 0 \$0 \$0 \$6 \$5,461 12 \$26,004 HOLT 659 \$364,997 0 \$0 \$0 \$0 \$0 \$6 \$5,461 12 \$26,004 HOLT 659 \$36,807,194 1 \$1,464 0 \$0 \$0 \$0 \$77 \$27,935 59 \$33,212 JACKSON 140,296 \$35,806,114 175 \$198,378 4 \$3,266 523 \$270,146 1,382 \$467,465 JASPERSON 11,323 \$1,364,997 0 \$0 \$0 \$0 \$0 \$77 \$27,935 59 \$33,212 JACKSON 140,296 \$85,806,114 175 \$198,378 4 \$3,266 523 \$270,146 1,382 \$467,465 JASPER 24,780 \$13,389,790 0 \$0 \$0 \$0 \$0 \$77 \$27,935 59 \$33,212 JACKSON 140,296 \$85,806,114 175 \$198,378 4 \$3,266 523 \$270,146 1,382 \$467,465 JASPER 24,780 \$13,389,790 0 \$0 \$0 \$0 \$0 \$0 \$0 \$0 \$0 \$0 \$0 \$0 \$0			. , , ,						. ,		
DADE         1,470         \$670,584         0         \$0         \$0         \$17         \$1,942         21         \$14,237           DALLAS         3,422         \$1,916,028         6         \$7,490         0         \$0         53         \$18,140         42         \$30,696           DEKALB         1,491         \$614,049         0         \$0         0         \$0         2         \$131         9         \$4,425           DEKALB         1,344         \$939,864         0         \$0         0         \$0         6         \$1,302         14         \$4,425           DENT         3,768         \$2,425,161         5         \$3,924         0         \$0         75         \$29,496         47         \$49,361           DOUGLAS         3,137         \$1,340,806         0         \$0         \$0         \$0         369         \$113,729         223         \$124,361           DOUNKLIN         \$11,302         \$7,591,745         0         \$0         \$0         \$0         369         \$113,729         223         \$124,361           FRANKLIN         \$16,285         \$8,805,598         0         \$0         \$0         \$0         \$31,373         \$130 <th< td=""><td></td><td>,</td><td>. , ,</td><td>_</td><td></td><td></td><td></td><td></td><td></td><td></td><td></td></th<>		,	. , ,	_							
DALLAS         3,422         \$1,916,028         6         \$7,490         0         \$0         \$53         \$18,140         42         \$30,696           DAVIESS         1,491         \$614,049         0         \$0         0         \$0         2         \$131         9         \$4,425           DEKALB         1,344         \$393,864         0         \$0         0         \$0         6         \$1,302         14         \$4,493           DENT         3,768         \$2,425,161         5         \$3,924         0         \$0         75         \$2,9,496         47         \$49,361           DOUGLAS         3,137         \$1,340,806         0         \$0         \$0         47         \$9,193         27         \$15,186           DUINKLIN         \$11,302         \$7,591,745         0         \$0         \$0         \$0         \$79         \$31,372         223         \$12,436           FRANKLIN         \$16,285         \$8,805,598         0         \$0         \$0         \$0         \$79         \$31,373         \$13         \$66,011           GASCONADE         \$2,471         \$1,755,477         0         \$0         \$0         \$0         \$30         \$10,366		,	. , ,	_							
DAVIESS 1,491 \$614,049 0 \$0 \$0 0 \$0 2 \$131 9 \$4,426 DEKALB 1,344 \$939,864 0 \$0 0 0 \$0 6 \$1,302 14 \$4,436 DEKALB 1,344 \$939,864 0 \$0 0 \$0 0 \$0 6 \$1,302 14 \$4,436 DEKALB 1,3768 \$2,425,161 5 \$3,924 0 \$0 0 \$0 75 \$29,496 47 \$49,361 DOUGLAS 3,137 \$1,340,806 0 \$0 0 \$0 0 \$0 47 \$9,193 27 \$15,186 DOUGLAS 3,137 \$1,340,806 0 \$0 0 \$0 0 \$0 47 \$9,193 27 \$15,186 DUNKLIN 11,302 \$7,591,745 0 \$0 0 0 \$0 369 \$113,729 223 \$124,361 FRANKLIN 16,265 \$8,805,598 0 \$0 0 \$0 0 \$0 79 \$31,373 130 \$61,011 GASCONADE 2,471 \$1,755,477 0 \$0 \$0 0 \$0 30 79 \$31,373 130 \$61,011 GASCONADE 2,471 \$1,755,477 0 \$0 \$0 0 \$0 30 \$10,366 19 \$11,200 GENTRY 1,129 \$1,385,758 0 \$0 0 \$0 0 \$0 30 \$10,366 19 \$11,200 GENTRY 1,129 \$1,385,758 0 \$0 0 \$0 \$0 30 \$30 \$10,366 19 \$11,200 GENTRY 1,129 \$1,385,758 0 \$0 0 \$0 \$0 373 \$89,691 450 \$206,480 GREUNDY 1,919 \$1,634,759 0 \$0 0 \$0 8 \$424 29 \$24,035 HARRISON 1,762 \$1,096,195 1 \$1,310 0 \$0 5 5 \$758 14 \$9,361 HENRY 4,824 \$3,071,994 1 \$1,464 0 \$0 \$0 76 \$17,446 40 \$28,732 HICKORY 1,724 \$904,904 0 \$0 0 \$0 0 \$0 76 \$17,446 40 \$28,732 HICKORY 1,724 \$904,904 0 \$0 0 \$0 0 \$0 4 \$54,41 12 \$2,600 HOURARD 1,817 \$1,742,601 0 \$0 0 \$0 0 \$0 12 \$5,117 11 \$6,582 HOURARD 1,817 \$1,742,601 0 \$0 0 \$0 0 \$0 157 \$36,693 113 \$50,803 HOURARD 1,817 \$1,742,601 0 \$0 0 \$0 0 \$0 77 \$27,935 59 \$33,212 JACKSON 140,296 \$85,806,114 175 \$198,378 4 \$3,256 523 \$270,146 1,362 \$46,745 JACKSON 140,296 \$85,806,114 175 \$198,378 4 \$3,256 523 \$270,146 1,362 \$46,745 JACKSON 140,296 \$85,806,114 175 \$198,378 4 \$3,256 523 \$77,114 13 6 \$106,512 JACKSON 140,296 \$85,806,114 175 \$198,378 4 \$3,256 523 \$77,114 13 6 \$106,512 JACKSON 140,296 \$85,806,114 175 \$198,378 4 \$3,256 523 \$77,114 13 6 \$106,512 JACKSON 140,296 \$85,806,114 175 \$198,378 4 \$3,256 523 \$77,114 13 6 \$106,512 JACKSON 140,296 \$85,806,114 175 \$198,378 4 \$3,256 523 \$77,114 13 6 \$106,512 JACKSON 140,296 \$85,806,114 175 \$198,378 4 \$3,256 523 \$77,114 13 6 \$106,512 JACKSON 140,296 \$85,806,114 175 \$198,378 4 \$3,256 523 \$77,114 13 6 \$106,512 JACKSON 140,296 \$85,806,114 175 \$198,378 4 \$3,256 523 \$77,114 13 6 \$106,512 JACKSON 140,296				_	•						
DEKALB         1,344         \$939,864         0         \$0         \$0         \$0         \$1,302         14         \$4,493           DENT         3,768         \$2,425,161         5         \$3,924         0         \$0         75         \$29,496         47         \$49,361           DOUGLAS         3,137         \$1,340,806         0         \$0         0         \$0         47         \$9,193         27         \$15,180           DUNKLIN         \$11,302         \$7,591,745         0         \$0         0         \$0         369         \$113,729         223         \$124,361           FRANKLIN         \$16,285         \$8,805,598         0         \$0         0         \$0         79         \$31,373         \$130         \$61,011           GASCONADE         \$2,471         \$1,755,477         0         \$0         0         \$0         30         \$10,366         \$19         \$11,206           GENTRY         \$1,129         \$1,385,758         0         \$0         \$0         \$0         \$2         \$167         \$17         \$8,1120           GREENE         \$47,541         \$29,722,849         57         \$70,734         0         \$0         \$333         \$89,691<											
DENT         3,768         \$2,425,161         5         \$3,924         0         \$0         75         \$29,496         47         \$49,361           DOUGLAS         3,137         \$1,340,806         0         \$0         0         \$0         47         \$9,193         27         \$15,180           DUNKLIN         11,302         \$7,591,745         0         \$0         0         \$0         369         \$113,729         223         \$124,361           FRANKLIN         16,285         \$8,805,598         0         \$0         0         \$0         79         \$31,373         130         \$61,011           GASCONADE         2,471         \$1,755,477         0         \$0         0         \$0         30         \$10,366         19         \$11,206           GENTRY         1,129         \$1,385,758         0         \$0         0         \$0         373         \$89,691         450         \$206,480           GRUNDY         1,919         \$1,634,759         0         \$0         0         \$0         373         \$89,691         450         \$206,480           GRUNDY         1,919         \$1,634,732         \$1,734         0         \$0         \$0         \$0		,									+ , -
DOUGLAS         3,137         \$1,340,806         0         \$0         \$0         47         \$9,193         27         \$15,180           DUNKLIN         11,302         \$7,591,745         0         \$0         0         \$0         369         \$113,729         223         \$124,361           FRANKLIN         16,285         \$8,805,598         0         \$0         0         \$0         79         \$31,373         130         \$61,011           GASCONADE         2,471         \$1,755,477         0         \$0         0         \$0         30         \$10,366         19         \$11,206           GENTRY         1,129         \$1,385,758         0         \$0         0         \$0         2         \$167         17         \$8,112           GRENRE         47,541         \$29,722,849         57         \$70,734         0         \$0         373         \$89,691         450         \$20,648           GRUNDY         1,919         \$1,634,759         0         \$0         \$0         \$0         \$8         \$242         29         \$24,038           HARRISON         1,782         \$1,096,195         1         \$1,310         0         \$0         \$6         \$17,746			. ,	•				-			
DUNKLIN         11,302         \$7,591,745         0         \$0         \$0         369         \$113,729         223         \$124,361           FRANKLIN         16,285         \$8,805,598         0         \$0         0         \$0         79         \$31,373         130         \$61,011           GASCONADE         2,471         \$1,755,477         0         \$0         0         \$0         30         \$10,366         19         \$11,206           GENTRY         1,129         \$1,385,758         0         \$0         0         \$0         2         \$167         17         \$8,112,06           GRENER         47,541         \$29,722,849         57         \$70,734         0         \$0         373         \$89,691         450         \$206,480           GRUNDY         1,919         \$1,634,759         0         \$0         0         \$0         \$8         \$424         29         \$24,038           HARRISON         1,782         \$1,096,195         1         \$1,310         0         \$0         5         \$758         14         \$9,361           HECKORY         1,724         \$904,904         0         \$0         \$0         \$6         \$1,464         40											
FRANKLIN         16,285         \$8,805,598         0         \$0         0         \$0         79         \$31,373         130         \$61,011           GASCONADE         2,471         \$1,755,477         0         \$0         0         \$0         30         \$10,366         19         \$11,206           GENTRY         1,129         \$1,385,758         0         \$0         0         \$0         2         \$167         17         \$8,112           GREENE         47,541         \$29,722,849         57         \$70,734         0         \$0         373         \$89,691         450         \$206,480           GRUNDY         1,919         \$1,634,759         0         \$0         \$0         \$0         \$8         \$424         29         \$24,038           HARRISON         1,782         \$1,096,195         1         \$1,310         0         \$0         5         \$758         14         \$9,361           HENRY         4,824         \$3,071,994         1         \$1,464         0         \$0         76         \$17,446         40         \$28,732           HICKORY         1,724         \$904,904         0         \$0         0         \$0         26         \$5				·					. ,		
GASCONADE         2,471         \$1,755,477         0         \$0         0         \$0         30         \$10,366         19         \$11,206           GENTRY         1,129         \$1,385,758         0         \$0         0         \$0         2         \$167         17         \$8,112           GREENE         47,541         \$29,722,849         57         \$70,734         0         \$0         373         \$89,691         450         \$206,486           GRUNDY         1,919         \$1,634,759         0         \$0         0         \$0         8         \$424         29         \$24,035           GRUNDY         1,919         \$1,634,759         0         \$0         \$0         \$0         \$8         \$424         29         \$24,036           GRUNDY         1,919         \$1,634,759         0         \$0         \$0         \$0         \$5         \$758         14         \$9,361           HENRY         4,824         \$3,071,994         1         \$1,464         0         \$0         76         \$17,446         40         \$28,732           HICKORY         1,724         \$904,904         0         \$0         \$0         \$0         \$4         \$543	_	,	. , ,						¥ -, -		
GENTRY 1,129 \$1,385,758 0 \$0 \$0 0 \$0 2 \$167 17 \$8,112 GREENE 47,541 \$29,722,849 57 \$70,734 0 \$0 \$0 373 \$89,691 450 \$206,486 GRUNDY 1,919 \$1,634,759 0 \$0 0 \$0 8 \$4424 29 \$24,035 HARRISON 1,782 \$1,096,195 1 \$1,310 0 \$0 5 \$7558 14 \$9,361 HENRY 4,824 \$3,071,994 1 \$1,464 0 \$0 \$0 76 \$17,446 40 \$28,732 HICKORY 1,724 \$904,904 0 \$0 0 \$0 0 \$0 26 \$5,461 12 \$2,606 HOLT 659 \$364,997 0 \$0 0 \$0 0 \$0 4 \$543 10 \$4,644 HOWARD 1,817 \$1,742,601 0 \$0 0 \$0 0 \$0 12 \$5,117 11 \$6,582 HOWELL 10,352 \$5,699,529 0 \$0 0 \$0 0 \$0 12 \$5,117 11 \$6,582 HOWELL 10,352 \$5,699,529 0 \$0 0 \$0 157 \$36,593 113 \$50,803 JACKSON 140,296 \$85,806,114 175 \$198,378 4 \$3,256 523 \$270,146 1,382 \$467,455 JASPER 24,780 \$13,869,769 0 \$0 \$0 \$0 \$0 \$0 \$10 \$35,030 246 \$99,475 JEFFERSON 31,323 \$18,812,097 18 \$18,202 2 \$11,658 163 \$78,711 316 \$106,512 JOHNSON 6,630 \$4,087,902 0 \$0 0 \$0 \$0 10 \$2,355 5 \$1,801 LACLEDE 8,978 \$4,334,469 1 \$550 0 \$0 \$0 \$0 \$4 \$24,278 17 \$93,985 LEWIS 1,402 \$880,905 0 \$0 \$0 \$0 \$4 \$24,278 17 \$93,985 LEWIS 1,402 \$880,905 0 \$0 \$0 \$0 \$0 \$0 \$0 \$0 \$0 \$0 \$0 \$0 \$0 \$				_		0					
GREENE         47,541         \$29,722,849         57         \$70,734         0         \$0         373         \$89,691         450         \$206,480           GRUNDY         1,919         \$1,634,759         0         \$0         0         \$0         8         \$424         29         \$24,039           HARRISON         1,782         \$1,096,195         1         \$1,310         0         \$0         5         \$758         14         \$9,361           HENRY         4,824         \$3,071,994         1         \$1,464         0         \$0         76         \$17,446         40         \$28,732           HICKORY         1,724         \$904,904         0         \$0         0         \$0         26         \$5,461         12         \$2,606           HICKORY         1,724         \$904,904         0         \$0         0         \$0         4         \$543         10         \$4,644           HOWELT         659         \$364,997         0         \$0         0         \$0         4         \$543         10         \$4,654           HOWELL         10,352         \$5,699,529         0         \$0         0         \$0         157         \$36,593						0					
GRUNDY         1,919         \$1,634,759         0         \$0         0         \$0         8         \$424         29         \$24,038           HARRISON         1,782         \$1,096,195         1         \$1,310         0         \$0         5         \$758         14         \$9,361           HENRY         4,824         \$3,071,994         1         \$1,464         0         \$0         76         \$17,446         40         \$28,732           HICKORY         1,724         \$904,904         0         \$0         0         \$0         26         \$5,461         12         \$2,606           HOLT         659         \$364,997         0         \$0         0         \$0         4         \$543         10         \$4,644           HOWARD         1,817         \$1,742,601         0         \$0         \$0         12         \$5,117         11         \$6,582           HOWELL         10,352         \$5,699,529         0         \$0         \$0         157         \$36,593         113         \$50,803           IRON         2,856         \$2,535,370         1         \$1,110         0         \$0         77         \$27,935         59         \$33,212 <td></td> <td></td> <td></td> <td>_</td> <td>* -</td> <td></td> <td></td> <td></td> <td></td> <td></td> <td></td>				_	* -						
HARRISON         1,782         \$1,096,195         1         \$1,310         0         \$0         5         \$758         14         \$9,361           HENRY         4,824         \$3,071,994         1         \$1,464         0         \$0         76         \$17,446         40         \$28,732           HICKORY         1,724         \$904,904         0         \$0         0         \$0         26         \$5,461         12         \$2,606           HOLT         659         \$364,997         0         \$0         0         \$0         4         \$543         10         \$4,644           HOWARD         1,817         \$1,742,601         0         \$0         0         \$0         12         \$5,117         11         \$6,582           HOWELL         10,352         \$5,699,529         0         \$0         0         \$0         157         \$36,593         113         \$50,803           IRON         2,856         \$2,535,370         1         \$1,110         0         \$0         77         \$27,935         59         \$33,212           JACKSON         140,296         \$85,806,114         175         \$198,378         4         \$3,256         523         \$270,1		,									
HENRY 4,824 \$3,071,994 1 \$1,464 0 \$0 \$0 76 \$17,446 40 \$28,732 HICKORY 1,724 \$904,904 0 \$0 \$0 0 \$0 26 \$5,461 12 \$2,606 HOLT 659 \$364,997 0 \$0 0 \$0 0 \$0 4 \$543 10 \$4,644 HOWARD 1,817 \$1,742,601 0 \$0 0 \$0 0 \$0 12 \$5,117 11 \$6,582 HOWELL 10,352 \$5,699,529 0 \$0 0 \$0 0 \$0 157 \$36,593 113 \$50,803 HRON 2,856 \$2,535,370 1 \$1,110 0 \$0 77 \$27,935 59 \$33,212 JACKSON 140,296 \$85,806,114 175 \$198,378 4 \$3,256 523 \$270,146 1,382 \$467,450 JASPER 24,780 \$13,869,769 0 \$0 0 \$0 0 \$0 100 \$35,030 246 \$99,475 JAFFRESON 31,323 \$18,812,097 18 \$18,202 2 \$11,658 163 \$78,711 316 \$106,512 KNOX 639 \$4,087,902 0 \$0 0 \$0 0 \$0 10 \$2,355 5 \$18,877 KNOX 639 \$426,951 0 \$0 0 \$0 0 \$0 10 \$2,355 5 \$18,801 LACLEDE 8,978 \$4,334,469 1 \$50 0 \$0 0 \$0 0 \$0 44 \$24,214 92 \$58,715 LAWRENCE 8,032 \$3,692,717 0 \$0 0 0 \$0 0 \$0 20 \$4,278 17 \$9,398 LEWIS 1,402 \$880,905 0 \$0 0 \$0 0 \$0 20 \$4,278 17 \$9,398 LEWIS 1,402 \$880,905 0 \$0 0 \$0 0 \$0 20 \$4,278 17 \$9,398 LEWIS 1,402 \$880,905 0 \$0 0 \$0 0 \$0 20 \$4,278 17 \$9,398 LEWIS 1,402 \$880,905 0 \$0 0 \$0 0 \$0 20 \$4,278 17 \$9,398 LEWIS 1,402 \$880,905 0 \$0 0 \$0 0 \$0 20 \$4,278 17 \$9,398 LEWIS 1,402 \$880,905 0 \$0 0 \$0 0 \$0 20 \$4,278 17 \$9,398 LEWIS 1,402 \$880,905 0 \$0 0 \$0 0 \$0 20 \$4,278 17 \$9,398 LEWIS 1,402 \$880,905 0 \$0 0 \$0 0 \$0 0 \$0 20 \$4,278 17 \$9,398 LEWIS 1,402 \$880,905 0 \$0 0 \$0 0 \$0 0 \$0 0 \$0 0 \$0 0 \$0 0											
HICKORY 1,724 \$904,904 0 \$0 0 \$0 26 \$5,461 12 \$2,606 HOLT 659 \$364,997 0 \$0 0 \$0 4 \$543 10 \$4,644 HOWARD 1,817 \$1,742,601 0 \$0 0 \$0 12 \$5,117 11 \$6,582 HOWELL 10,352 \$5,699,529 0 \$0 0 \$0 157 \$36,593 113 \$50,803 IRON 2,856 \$2,535,370 1 \$1,110 0 \$0 \$0 77 \$27,935 59 \$33,212 JACKSON 140,296 \$85,806,114 175 \$198,378 4 \$3,256 523 \$270,146 1,382 \$467,450 JASPER 24,780 \$13,869,769 0 \$0 0 \$0 100 \$35,030 246 \$99,475 JEFFERSON 31,323 \$18,812,097 18 \$18,202 2 \$11,658 163 \$78,711 316 \$106,512 JOHNSON 6,630 \$4,087,902 0 \$0 \$0 0 \$0 10 \$2,355 5 \$1,801 LACLEDE 8,978 \$4,334,469 1 \$50 0 \$0 \$0 \$0 \$0 \$0 \$0 \$0 \$0 \$0 \$0 \$0 \$0									·		
HOLT 659 \$364,997 0 \$0 0 \$0 0 \$0 4 \$543 10 \$4,644 HOWARD 1,817 \$1,742,601 0 \$0 0 \$0 12 \$5,117 11 \$6,582 HOWELL 10,352 \$5,699,529 0 \$0 \$0 0 \$0 157 \$36,593 113 \$50,803 IRON 2,856 \$2,535,370 1 \$1,110 0 \$0 77 \$27,935 59 \$33,212 JACKSON 140,296 \$85,806,114 175 \$198,378 4 \$3,256 523 \$270,146 1,382 \$467,450 JASPER 24,780 \$13,869,769 0 \$0 0 \$0 100 \$35,030 246 \$99,475 JEFFERSON 31,323 \$18,812,097 18 \$18,202 2 \$11,658 163 \$78,711 316 \$106,512 JOHNSON 6,630 \$4,087,902 0 \$0 0 \$0 0 \$0 35 \$7,360 59 \$18,770 KNOX 639 \$426,951 0 \$0 \$0 0 \$0 10 \$2,355 5 \$1,801 LACLEDE 8,978 \$4,334,469 1 \$50 0 \$0 \$0 36 \$8,637 54 \$18,221 LAWRENCE 8,032 \$3,692,717 0 \$0 0 0 \$0 0 \$0 20 \$4,278 17 \$9,398 LEWIS 1,402 \$880,905 0 \$0 0 \$0 0 \$0 20 \$4,278 17 \$9,398 LEWIS 1,402 \$880,905 0 \$0 0 \$0 0 \$0 20 \$4,278 17 \$9,398 LEWIS 1,402 \$880,905 0 \$0 0 \$0 0 \$0 20 \$4,278 17 \$9,398 LEWIS 1,402 \$880,905 0 \$0 0 \$0 0 \$0 20 \$4,278 17 \$9,398 LEWIS 1,402 \$880,905 0 \$0 0 \$0 0 \$0 0 \$0 20 \$4,278 17 \$9,398 LEWIS 1,402 \$880,905 0 \$0 0 \$0 0 \$0 0 \$0 20 \$4,278 17 \$9,398 LEWIS 1,402 \$880,905 0 \$0 0 \$0 0 \$0 0 \$0 0 \$0 0 \$0 0 \$0 0									. ,		
HOWARD         1,817         \$1,742,601         0         \$0         0         \$0         12         \$5,117         11         \$6,582           HOWELL         10,352         \$5,699,529         0         \$0         0         \$0         157         \$36,593         113         \$50,803           IRON         2,856         \$2,535,370         1         \$1,110         0         \$0         77         \$27,935         59         \$33,212           JACKSON         140,296         \$85,806,114         175         \$198,378         4         \$3,256         523         \$270,146         1,382         \$467,450           JASPER         24,780         \$13,869,769         0         \$0         0         \$0         100         \$35,030         246         \$99,479           JEFFERSON         31,323         \$18,812,097         18         \$18,202         2         \$11,658         163         \$78,711         316         \$106,512           JOHNSON         6,630         \$4,087,902         0         \$0         0         \$0         35         \$7,360         59         \$18,770           KNOX         639         \$426,951         0         \$0         0         \$0											
HOWELL         10,352         \$5,699,529         0         \$0         0         \$0         157         \$36,593         113         \$50,803           IRON         2,856         \$2,535,370         1         \$1,110         0         \$0         77         \$27,935         59         \$33,212           JACKSON         140,296         \$85,806,114         175         \$198,378         4         \$3,256         523         \$270,146         1,382         \$467,450           JASPER         24,780         \$13,869,769         0         \$0         0         100         \$35,030         246         \$99,479           JEFFERSON         31,323         \$18,812,097         18         \$18,202         2         \$11,658         163         \$78,711         316         \$106,512           JOHNSON         6,630         \$4,087,902         0         \$0         0         \$0         35         \$7,360         59         \$18,770           KNOX         639         \$426,951         0         \$0         0         \$0         10         \$2,355         5         \$1,801           LACLEDE         8,978         \$4,334,469         1         \$50         0         \$0         76											
IRON         2,856         \$2,535,370         1         \$1,110         0         \$0         77         \$27,935         59         \$33,212           JACKSON         140,296         \$85,806,114         175         \$198,378         4         \$3,256         523         \$270,146         1,382         \$467,450           JASPER         24,780         \$13,869,769         0         \$0         0         100         \$35,030         246         \$99,479           JEFFERSON         31,323         \$18,812,097         18         \$18,202         2         \$11,658         163         \$78,711         316         \$106,512           JOHNSON         6,630         \$4,087,902         0         \$0         0         \$0         35         \$7,360         59         \$18,770           KNOX         639         \$426,951         0         \$0         0         \$0         10         \$2,355         5         \$1,801           LACLEDE         8,978         \$4,334,469         1         \$50         0         \$0         76         \$32,420         99         \$66,486           LAFAYETTE         5,755         \$5,745,140         1         \$285         0         \$0         36											
JACKSON         140,296         \$85,806,114         175         \$198,378         4         \$3,256         523         \$270,146         1,382         \$467,450           JASPER         24,780         \$13,869,769         0         \$0         0         100         \$35,030         246         \$99,479           JEFFERSON         31,323         \$18,812,097         18         \$18,202         2         \$11,658         163         \$78,711         316         \$106,512           JOHNSON         6,630         \$4,087,902         0         \$0         0         \$0         35         \$7,360         59         \$18,770           KNOX         639         \$426,951         0         \$0         0         \$0         10         \$2,355         5         \$1,801           LACLEDE         8,978         \$4,334,469         1         \$50         0         \$0         76         \$32,420         99         \$66,486           LAFAYETTE         5,755         \$5,745,140         1         \$285         0         \$0         36         \$8,637         54         \$18,221           LAWRENCE         8,032         \$3,692,717         0         \$0         0         \$0         84											
JASPER         24,780         \$13,869,769         0         \$0         0         \$0         100         \$35,030         246         \$99,479           JEFFERSON         31,323         \$18,812,097         18         \$18,202         2         \$11,658         163         \$78,711         316         \$106,512           JOHNSON         6,630         \$4,087,902         0         \$0         0         \$0         35         \$7,360         59         \$18,770           KNOX         639         \$426,951         0         \$0         0         10         \$2,355         5         \$1,801           LACLEDE         8,978         \$4,334,469         1         \$50         0         \$0         76         \$32,420         99         \$66,486           LAFAYETTE         5,755         \$5,745,140         1         \$285         0         \$0         36         \$8,637         54         \$18,221           LAWRENCE         8,032         \$3,692,717         0         \$0         0         \$0         84         \$24,214         92         \$58,719           LEWIS         1,402         \$880,905         0         \$0         \$0         20         \$4,278         17											
JEFFERSON         31,323         \$18,812,097         18         \$18,202         2         \$11,658         163         \$78,711         316         \$106,512           JOHNSON         6,630         \$4,087,902         0         \$0         0         \$0         35         \$7,360         59         \$18,770           KNOX         639         \$426,951         0         \$0         0         10         \$2,355         5         \$1,801           LACLEDE         8,978         \$4,334,469         1         \$50         0         \$0         76         \$32,420         99         \$66,486           LAFAYETTE         5,755         \$5,745,140         1         \$285         0         \$0         36         \$8,637         54         \$18,221           LAWRENCE         8,032         \$3,692,717         0         \$0         0         \$0         84         \$24,214         92         \$58,719           LEWIS         1,402         \$880,905         0         \$0         \$0         20         \$4,278         17         \$9,398											
JOHNSON         6,630         \$4,087,902         0         \$0         0         \$0         35         \$7,360         59         \$18,770           KNOX         639         \$426,951         0         \$0         0         \$0         10         \$2,355         5         \$1,801           LACLEDE         8,978         \$4,334,469         1         \$50         0         \$0         76         \$32,420         99         \$66,486           LAFAYETTE         5,755         \$5,745,140         1         \$285         0         \$0         36         \$8,637         54         \$18,221           LAWRENCE         8,032         \$3,692,717         0         \$0         0         \$0         84         \$24,214         92         \$58,719           LEWIS         1,402         \$880,905         0         \$0         0         \$0         20         \$4,278         17         \$9,398											
KNOX         639         \$426,951         0         \$0         0         \$0         10         \$2,355         5         \$1,801           LACLEDE         8,978         \$4,334,469         1         \$50         0         \$0         76         \$32,420         99         \$66,486           LAFAYETTE         5,755         \$5,745,140         1         \$285         0         \$0         36         \$8,637         54         \$18,221           LAWRENCE         8,032         \$3,692,717         0         \$0         0         84         \$24,214         92         \$58,719           LEWIS         1,402         \$880,905         0         \$0         0         20         \$4,278         17         \$9,398											
LACLEDE     8,978     \$4,334,469     1     \$50     0     \$0     76     \$32,420     99     \$66,486       LAFAYETTE     5,755     \$5,745,140     1     \$285     0     \$0     36     \$8,637     54     \$18,221       LAWRENCE     8,032     \$3,692,717     0     \$0     0     \$0     84     \$24,214     92     \$58,719       LEWIS     1,402     \$880,905     0     \$0     \$0     20     \$4,278     17     \$9,398											
LAFAYETTE     5,755     \$5,745,140     1     \$285     0     \$0     36     \$8,637     54     \$18,221       LAWRENCE     8,032     \$3,692,717     0     \$0     0     \$0     84     \$24,214     92     \$58,719       LEWIS     1,402     \$880,905     0     \$0     \$0     20     \$4,278     17     \$9,398											
LAWRENCE     8,032     \$3,692,717     0     \$0     0     \$0     84     \$24,214     92     \$58,719       LEWIS     1,402     \$880,905     0     \$0     0     \$0     20     \$4,278     17     \$9,398									. ,		
LEWIS 1,402 \$880,905 0 \$0 0 \$0 20 \$4,278 17 \$9,398									. ,		
	LINCOLN	9,624	\$6,077,490		\$1,035				\$54,962		\$43,366

			ADULT DAY	ADULT DAY	AIDS	AIDS	AGED/DISABI ED	AGED/DISABLED	AMRI II ANCE	AMBULANCE
	TOTAL	TOTAL	HEALTH	HEALTH	WAIVER	WAIVER	WAIVER	WAIVER	SERVICES	SERVICES
	RECIPIENTS	PAYMENTS	RECIPIENTS	PAYMENTS	RECIPIENTS	PAYMENTS	RECIPIENTS	PAYMENTS	RECIPIENTS	PAYMENTS
LINN	2,366	\$1,597,393	0	\$0	0	\$0	4	\$1,397	15	\$4,305
LIVINGSTON	2,357	\$1,850,995	10	\$10,118	0	\$0	7	\$2,363	51	\$25,584
MCDONALD	5,406	\$2,122,636	0	\$0	0	\$0	24	\$9,025	42	\$33,124
MACON	2,767	\$1,752,947	0	\$0	0	\$0	34	\$12,830	17	\$15,087
MADISON	3,389	\$3,372,090	0	\$0	0	\$0	86	\$32,548	50	\$14,323
MARIES	1,356	\$852,088	0	\$0	0	\$0	21	\$8,934	23	\$9,760
MARION	6,700	\$5,620,754	1	\$988	0	\$0 \$0	95	\$31,074	81	\$30,929
MERCER	551	\$357,539	0	\$0	0	\$0	1	\$487	6	+ , -
MILLER	5,494	\$3,036,980	0	\$0	0	\$0	55	\$16,832	35	\$13,279
MISSISSIPPI	4,038	\$2,548,196	0	\$0 \$0	0	\$0 \$0	200	\$78,074	81	\$42,951
MONITEAU MONROE	2,359	\$1,363,674	0	\$0 \$0	0	\$0 \$0	16 18	\$9,064	26 14	\$10,026
MONTGOMERY	1,595 2,432	\$963,067 \$1,574,366	0		0	\$0	17	\$7,253 \$4,577	32	\$4,700 \$12,684
MORGAN	4,622	\$2,454,842	0	\$0	0	\$0 \$0	45	\$4,577 \$19,033	44	\$17,068
NEW MADRID	5,119	\$3,403,387	1	\$1,573	0	\$0	189	\$90,203	76	\$31,852
NEWTON	10,642	\$5,137,667	0	\$0	0	\$0	37	\$16,707	131	\$62,675
NODAWAY	2,107	\$1,428,173	0	\$0	0	\$0	4	\$559	32	\$16,947
OREGON	3,051	\$1,855,133	0	\$0	0	\$0	87	\$25,473	38	\$21,728
OSAGE	1,349	\$784,596	2	\$1,851	0	\$0	12	\$4,931	14	\$5,153
OZARK	2,261	\$1,120,362	0	\$0	0	\$0	21	\$3,314	29	\$25,658
PEMISCOT	6,652	\$3,973,383	0	\$0	0	\$0	316	\$108,796	95	\$57,686
PERRY	3,143	\$2,224,552	0		0	\$0	60	\$24,048	31	\$11,912
PETTIS	10,264	\$6,735,299	1	\$563	0	\$0	88	\$17,628	84	\$34,325
PHELPS	8,681	\$5,860,883	0		0	\$0	83	\$27,534	56	\$23,076
PIKE	3,365	\$2,417,479	0	\$0	0	\$0	45	\$25,134	14	\$18,750
PLATTE	8,228	\$4,697,428	0	\$0	0	\$0	12	\$8,918	54	\$17,234
POLK	6,849	\$4,940,158	7	\$11,101	0	\$0	55	\$13,075	41	\$25,386
PULASKI	6,951	\$3,796,893	10	\$8,557	0	\$0	53	\$21,524	78	\$49,879
PUTMAN	826	\$510,571	0	\$0	0	\$0	8	\$1,816	9	\$4,565
RALLS	1,401	\$914,166	3	\$5,581	0	\$0	21	\$4,950	8	\$3,233
RANDOLPH	5,889	\$4,016,141	0	\$0	0	\$0	92	\$25,357	46	\$29,653
RAY	3,699	\$2,456,370	0	\$0	0	\$0	28	\$6,791	32	\$15,324
REYNOLDS	1,569	\$1,235,246	0	\$0	0	\$0	67	\$26,636	18	\$13,613
RIPLEY	4,476	\$2,861,283	0	\$0	0	\$0	209	\$68,440	59	\$49,078
ST. CHARLES	29,570	\$20,389,193	11	\$12,104	1	\$6,231	96	\$66,299	233	\$80,044
ST. CLAIR	2,013	\$1,051,573	0	\$0	0	\$0	42	\$6,724	13	\$15,528
ST. FRANCOIS	15,656	\$10,847,112	23	\$21,601	0	\$0	235	\$86,653	233	\$97,970
STE.GENEVIEVE	2,949			φο,σσσ		\$0		\$16,815		
ST. LOUIS COUNTY		\$91,113,704		\$411,587	2	\$9,937	1,306	\$1,098,838		\$335,833
SALINE	4,784	\$4,375,686		\$0		\$0		\$14,315		\$17,487
SCHUYLER	838	\$364,247	0			\$0		\$5,950		
SCOTLAND	773	\$349,760				\$0	14	\$2,542	5	+ ,
SCOTT SHANNON	10,433 2,242	\$7,108,216		\$7,700 \$0		\$0 \$0	285 50	\$136,029 \$12,262	168	\$83,808 \$35,963
	· '	\$1,148,975							41	
SHELBY STODDARD	1,223 7,024	\$746,074 \$4,521,270	0	* -	0	\$0 \$0	21 209	\$7,349 \$93,005		\$3,906 \$56,288
STONE	4,824	\$2,384,660				\$0		\$11,625		
SULLIVAN	1,331	\$1,101,025	0	\$0	0	\$0	7	\$2,013		\$5,649
TANEY	10,716	\$4,434,046		\$1,154	0	\$0	94	\$23,967	121	\$66,154
TEXAS	5,299	\$2,530,960		\$841	0	\$0	71	\$23,907	47	\$60,337
VERNON	4,619	\$5,221,675				\$0		\$10,025		\$25,497
WARREN	5,677	\$3,407,899				\$0		\$9,366		
WASHINGTON	7,106	\$4,532,690		\$1,025	0	\$0		\$47,935		\$32,221
WAYNE	3,578	\$2,266,614	1	\$784	0	\$0		\$49,858		\$36,719
WEBSTER	6,544	\$2,856,743	6	\$6,311	0	\$0	70	\$21,655	54	\$36,774
WORTH	296	\$147,323			0	\$0	0	\$0		\$2,741
WRIGHT	5,279	\$2,436,264	1	\$985		\$0		\$25,882	64	
ST. LOUIS CITY	86,151	\$60,168,402	287	\$253,739		\$135,785		\$957,268		
INVALID COUNTY	1,517	\$1,496,291	0			\$0		\$0		

	AUDIOLOGY SERVICES	AUDIOLOGY SERVICES	CASE MGMT	CASE MGMT	CLINIC SERVICES	CLINIC SERVICES	COMMUNITY SUPPORT	COMMUNITY	COMPREHENSIVE DAY REHAB	COMPREHENSIVE DAY REHAB
	RECIPIENTS		-	_	RECIPIENTS		RECIPIENTS	PAYMENTS	RECIPIENTS	PAYMENTS
STATE TOTAL	418	\$40,605	520		145,430		1,859	\$3,397,872	0	\$0
ADAIR	5	\$72	0	\$0	965	\$195,333	11	\$19,352	0	\$0
ANDREW	0	\$0	1	-	374	\$67,857	5	\$5,581	0	\$0
ATCHISON	0	\$0	0	\$0	166	\$17,582	0	\$0	0	\$0
AUDRAIN	0	\$0	0	\$0	438	\$127,305	5	\$7,622	0	\$0
BARRY	4	\$65	14	\$310	1,334	\$174,670	16	\$19,113	0	\$0
BARTON	3	\$150	0	\$0	495	\$71,991	2	\$4,222	0	\$0
BATES	0	\$0	0	\$0	309	\$42,096	3	\$4,112	0	\$0
BENTON	0	\$0	0	\$0	508	\$114,132	11	\$19,140	0	\$0
BOLLINGER	0	\$0	2	\$90	693	\$73,705	6	\$4,795	0	\$0
BOONE	6	\$150	20	\$160	2,502	\$1,023,008	66	\$86,690	0	\$0
BUCHANAN	1	\$32	83	\$1,772	3,872	\$615,475	47	\$74,486	0	\$0
BUTLER	2	\$44	11	\$244	2,774	\$354,136	26	\$30,567	0	\$0
CALDWELL	1	\$25	4	\$98	226	\$39,987	2	\$823	0	\$0
CALLAWAY	0	\$0	0	\$0	777	\$264,695	17	\$42,693	0	\$0
CAMDEN	1	\$7	0	\$0	735	\$126,465	13	\$22,089	0	\$0
CAPE GIRARDEAU	8	\$129	10	\$103	2,646	\$311,340	52	\$125,163	0	\$0
CARROLL	0	\$0	0	\$0	286	\$74,530	0	\$0	0	\$0
CARTER	3	\$49	8	\$182	367	\$53,548	2	\$3,571	0	\$0
CASS	1	\$7	0	\$0	1,153	\$177,050	9	\$22,914	0	\$0
CEDAR	0	\$0	0	\$0	362	\$62,065	0	\$0	0	\$0
CHARITON	0	\$0	0	\$0	213	\$46,530	2	\$4,107	0	\$0
CHRISTIAN	9	\$173	6	\$40	1,946	\$254,206	39	\$51,274	0	\$0
CLARK	1	\$3	0	\$0	242	\$45,996	2	\$1,753	0	\$0
CLAY	2	\$57	1	\$8	2,582	\$429,828	57	\$122,619	0	\$0
CLINTON	0	\$0	0	\$0	462	\$81,548	6	\$8,414	0	\$0
COLE	2	\$965	1	\$8	1,362	\$318,326	19	\$32,925	0	\$0
COOPER	1	\$20	0	\$0	319	\$79,559	9	\$8,681	0	\$0
CRAWFORD	3	\$66	0	\$0	1,203	\$178,287	1	\$1,032	0	\$0
DADE	0	\$0	0	\$0	288	\$49,807	1	\$592	0	\$0
DALLAS	4	\$55	0	\$0	570	\$98,102	1	\$1,630	0	\$0
DAVIESS	0	\$0	1	\$30	252	\$38,081	2	\$9,563	0	\$0
DEKALB	1	\$485	2	\$60	295	\$35,739	2	\$483	0	\$0
DENT	4	\$138	0	\$0	914	\$153,999	6	\$8,911	0	\$0
DOUGLAS	1	\$32	15	\$350	506	\$75,307	6	\$6,669	0	\$0
DUNKLIN	11	\$2,832	20	\$204	2,478	\$301,799	16	\$21,052	0	\$0
FRANKLIN	4	\$87	0		1,656	\$259,330	40	\$45,339	0	\$0
GASCONADE	0	\$0	0			\$59,310	1	\$2,508	0	\$0
GENTRY	0	\$0		ΨΟΟ		\$36,364	1	\$565	0	\$0
GREENE	51	\$12,760		•	10,043	\$1,496,330	100	\$174,096	0	\$0
GRUNDY	1	\$120		T -		\$73,740	2	\$936	0	\$0
HARRISON	1	\$19		T -		\$42,391	6	\$5,472	0	\$0
HENRY	0	\$0				\$119,303	3	\$5,038	0	\$0
HICKORY	0	\$0		T -		\$49,911	2	\$3,579	0	\$0
HOLT	1	\$50	0	T -		\$13,888	0	\$0	0	\$0
HOWARD	0	\$0		, ,		\$68,891	4	\$5,695	0	\$0
HOWELL	10	\$1,003	4		2,060	\$264,156	13	\$22,384	0	\$0
IRON	2	\$1,490				\$84,416	1	\$710	0	\$0
JACKSON	8	\$2,627	0			\$3,584,167	142	\$287,697	0	\$0
JASPER	28	\$743	11			\$829,116	37	\$79,331	0	\$0
JEFFERSON	7	\$943		T -		\$595,700	57	\$129,060	0	\$0
JOHNSON	0	\$0		+ -		\$97,416	17	\$23,758	0	\$0
KNOX	0	\$0				\$22,032	4	\$7,820	0	\$0
LACLEDE	1	\$19		+ -		\$125,844	4	\$7,661	0	\$0
LAFAYETTE	1	\$11	0	T -		\$99,233	10	\$10,218	0	\$0
LAWRENCE	9	\$1,497	11		1,441	\$209,700	22	\$33,305	0	\$0
LEWIS	1	\$13		· ·		\$45,773	4	\$8,297	0	\$0
LINCOLN	3	\$40	0	\$0	1,153	\$212,612	26	\$92,796	0	\$0

	ALIDIOL COV	ALIDIOL COV	0405	0405	OLINIO.				OOMBREHENON/E	OOMBREI IENON/E
	AUDIOLOGY SERVICES	AUDIOLOGY SERVICES	CASE MGMT	CASE MGMT	CLINIC SERVICES	CLINIC SERVICES	COMMUNITY SUPPORT	SUPPORT	COMPREHENSIVE DAY REHAB	DAY REHAB
	RECIPIENTS		-	_	RECIPIENTS		RECIPIENTS	PAYMENTS	RECIPIENTS	PAYMENTS
LINN	3	\$542	0	\$0	251	\$73,760	4	\$7,315	0	\$0
LIVINGSTON	3	\$508	0	\$0	539	\$80,279	9	\$12,815	0	\$0
MCDONALD	1	\$0	14	\$156	832	\$125,403	5	\$8,620	0	\$0
MACON	1	\$36	0	\$0	270	\$76,269	5	\$2,631	0	\$0
MADISON	3	\$559	2	\$16	537	\$96,786	19	\$50,503	0	\$0
MARIES	0	\$0	0	\$0	208	\$27,309	1	\$1,241	0	\$0
MARION	1	\$7	0	\$0	1,027	\$168,111	28	\$49,299	0	\$0
MERCER	0	\$0	0	\$0	91	\$19,779	0	\$0	0	\$0
MILLER	4	\$114	1	\$30	623	\$127,934	4	\$4,292	0	\$0
MISSISSIPPI	3	\$29	16	\$414	901	\$138,395	14	\$30,091	0	\$0
MONITEAU	1	\$52	0	\$0	235	\$32,042	4	\$6,835	0	\$0
MONROE	1	\$31	0	\$0	188	\$45,268	5	\$16,067	0	\$0
MONTGOMERY	2	\$29	0	\$0	245	\$52,565	5	\$7,503	0	\$0
MORGAN	2	\$201	0	\$0	639	\$101,944	4	\$4,207	0	\$0
NEW MADRID	7	\$2,720	29	\$1,734	1,034	\$143,010	9	\$19,437	0	\$0
NEWTON	7	\$483	1	\$8	2,098	\$362,775	17	\$27,752	0	\$0
NODAWAY	2	\$78	0	\$0	390	\$65,856	5	\$2,737	0	\$0
OREGON	2	\$30	0	\$0	518	\$68,123	4	\$6,134	0	\$0
OSAGE	0	\$0	0	\$0	177	\$32,030	6	\$9,912	0	\$0
OZARK	4	\$45	10	\$250	362	\$50,048	0	\$0	0	\$0
PEMISCOT	2	\$19	0	\$0	1,149	\$141,793	10	\$19,522	0	\$0
PERRY	0	\$0	5	\$40	374	\$49,508	18	\$72,070	0	\$0
PETTIS	1	\$10	0	T -	1,262	\$180,846	20	\$38,925	0	\$0
PHELPS	1	\$14	0		1,147	\$194,582	4	\$9,071	0	\$0
PIKE	0	\$0	0	\$0	329	\$76,811	10	\$15,172	0	\$0
PLATTE	0	\$0	0	+ -	670	\$167,743	24	\$39,361	0	\$0
POLK	1	-\$95	1	\$8	682	\$114,060	7	\$9,737	0	\$0
PULASKI	0	\$0	0	T -	643	\$120,826	25	\$20,686	0	\$0
PUTMAN	1	\$10	0		161	\$19,839	6	\$18,251	0	\$0
RALLS	1	\$27	0	T -		\$32,839	4	\$1,856	0	\$0
RANDOLPH	2	\$513	0	T -	968	\$221,400	14	\$28,485	0	\$0
RAY	0	\$0	0	* -	400	\$62,702	17	\$23,150	0	\$0
REYNOLDS	3	\$51	1	**	322	\$51,727	2	\$1,571	0	\$0
RIPLEY	2	\$44	21	\$608	977	\$176,847	11	\$13,082	0	\$0
ST. CHARLES	5	\$78	2		2,567	\$435,786	138	\$320,689	0	\$0
ST. CLAIR	2	\$39	0	T -	214	\$41,793	1	\$1,924	0	\$0
ST. FRANCOIS	5	\$69	0	* -	2,563	\$418,964	13	\$18,631	0	\$0
STE.GENEVIEVE	2	ψ.,,σσσ								
ST. LOUIS COUNTY	50	\$3,385			13,998	\$2,597,968	221	\$418,472		\$0 \$0
SALINE	0	\$0 \$25				\$115,596	9	\$24,223		\$0
SCHUYLER SCOTLAND	0	\$25				\$18,822	1	\$1,838 \$2,642		\$0
SCOTLAND	9	\$0 \$119	29			\$15,169 \$270,102	3 25	\$2,642 \$34,180	0	\$0
SHANNON	0	\$119			2,287 472	\$64,504	1	\$34,160 \$1,667	0	\$0
SHELBY	0	\$0				\$21,082	2	\$5,865		\$0
STODDARD	9	\$657				\$186,224	20	\$30,099	_	\$0
STONE	3	\$38				\$148,164	1	\$50,099 \$598		\$0
SULLIVAN	2	\$36				\$46,347	2	\$6,234	0	\$0
TANEY	4	\$66			1,912	\$274,896	15	\$30,142	0	\$0
TEXAS	8	\$401	6		938	\$147,940	4	\$4,678		\$0
VERNON	2	\$190				\$91,813	6	\$9,409		\$0
WARREN	3	\$20				\$138,341	13	\$18,521	0	\$0
WASHINGTON	1	\$490				\$156,658	19	\$32,681	0	\$0
WAYNE	2	\$27	2		798	\$92,445	8	\$6,937	0	\$0
WEBSTER	8	\$332	1			\$174,322	8	\$16,93 <i>1</i>	0	\$0
WORTH	0	\$332				\$174,322	0	\$10,971		\$0
WRIGHT	4	\$85				\$11,542	8	\$6,662	0	\$0
ST. LOUIS CITY	35	\$447	43		10,825	\$126,410	47	\$68,388		\$0
INVALID COUNTY	0	\$447				\$46,166	3	\$00,300 \$3,171	0	\$0
HANALID COOKI I	L U	\$0	ı	φ38	∠35	φ40,100	3	φ <b>3</b> ,171	Ü	ΦU

CRNA				CCTAD	CCTAD	CCTAD	COTAD	DENTAL	DENTAL	FOD	FOD
SCIPTICT   1		CRNA	CRNA	CSTAR PRIVATE	CSTAR PRIVATE	CSTAR	CSTAR	DENTAL SERVICES	DENTAL SERVICES	FSD CASE MGMT	FSD CASE MGMT
STATE TOTAL  1											
ANDREW  O  S0  S0  S0  S0  S0  S0  S15  S14,568  S0  S0  ALDRAIN  O  S0  S0  S0  S0  S0  S0  S0  S1  S1  S1	STATE TOTAL	1						9,036	\$1,348,917	1,604	
AICHISON 0 \$0 0 \$0 0 \$0 0 \$0 15 \$1.91.058 0 \$0 \$0 \$0 \$0 \$1.5 \$1.958 0 \$0 \$0 \$0 \$0 \$0 \$0 \$0 \$0 \$0 \$0 \$0 \$0 \$	ADAIR	0	\$0	56	\$106,860	0	\$0	17	\$4,160	18	\$70,724
AICHISON 0 \$0 0 \$0 0 \$0 0 \$0 15 \$1.91.058 0 \$0 \$0 \$0 \$0 \$1.5 \$1.958 0 \$0 \$0 \$0 \$0 \$0 \$0 \$0 \$0 \$0 \$0 \$0 \$0 \$	ANDREW	0	\$0	8	\$6,668	0	\$0	17	\$5,940	0	\$0
ALDPARIN	ATCHISON	0		0	\$0	0	\$0	15	\$1,958	0	\$0
BARRY 0 90 93 33 \$15,884 0 90 122 \$17,944 0 950 80 80 80 172 \$17,944 0 950 80 80 80 950 950 950 950 950 950 950 950 950 95	AUDRAIN	0	\$0	29	\$19,435	0	\$0	6	\$2,833	0	\$0
BARTON	BARRY	0	\$0	33	\$15,884	0	\$0	123	\$17,944	0	\$0
BATES 0 0 S0 34 \$27.277 0 50 15 \$1,264 1 \$6,216 BENTON 0 0 \$0 \$7 \$18,896 0 50 17 \$18,61 1 \$9,216 BENTON 0 \$0 \$0 \$7 \$18,896 0 \$0 \$0 \$96 \$10,839 0 \$0 \$0 \$96 \$10,839 0 \$0 \$0 \$0 \$0 \$0 \$10,839 0 \$0 \$0 \$0 \$0 \$0 \$0 \$0 \$0 \$0 \$0 \$0 \$0 \$	BARTON	0		14	\$34,761	0		78	\$10,288	0	
BENTON 0 SO 37 \$18,896 O SO 17 \$1,841 1 \$7,349 BOLLINGER 0 \$0 \$0 \$10 \$21,568 0 \$0 \$0 \$10 \$21,568 0 \$0 \$0 \$10 \$21,568 0 \$0 \$0 \$13 \$22,122 72 \$229,638 BOONE 0 \$0 \$131 \$79,320 0 \$0 \$0 \$13 \$22,122 72 \$229,638 BUCHARAN 0 \$0 \$0 \$0 \$107,458 0 \$0 \$0 \$0 \$88 \$16,454 1 \$57.44 \$1 \$1 \$57.44 \$1 \$57.44 \$1 \$1 \$57.44 \$1 \$1 \$57.44 \$1 \$1 \$57.44 \$1 \$1 \$57.44 \$1 \$1 \$57.44 \$1 \$1 \$57.44 \$1 \$1 \$57.44 \$1 \$1 \$57.44 \$1 \$1 \$57.44 \$1 \$1 \$57.44 \$1 \$1 \$57.44 \$1 \$1 \$57.44 \$1 \$1 \$57.44 \$1 \$1 \$57.44 \$1 \$1 \$57.44 \$1 \$1 \$57.44 \$1 \$1 \$57.44 \$1 \$1 \$1 \$57.44 \$1 \$1 \$1 \$57.44 \$1 \$1 \$1 \$1 \$1 \$1 \$1 \$1 \$1 \$1 \$1 \$1 \$1	BATES	0	\$0	34	\$27,277	0		15	\$1,264	1	\$6,216
BOLINGER  0 \$0 \$19 \$221,568 0 \$0 \$0 \$6 \$10,339 0 \$0 \$5 \$2222,232 839 BICHANAN  0 \$0 \$0 \$107,458 0 \$0 \$0 \$18 \$15,242 72 \$222,639 BICHANAN  0 \$0 \$0 \$109 \$107,458 0 \$0 \$0 \$16 \$15 \$20,578 0 \$0 \$0 \$0 \$16 \$15 \$20,578 \$0 \$0 \$0 \$0 \$16 \$15 \$20,578 \$0 \$0 \$0 \$0 \$15 \$20,578 \$0 \$0 \$0 \$0 \$15 \$20,578 \$0 \$0 \$0 \$0 \$15 \$20,578 \$0 \$0 \$0 \$0 \$0 \$15 \$20,578 \$0 \$0 \$0 \$0 \$0 \$0 \$0 \$0 \$0 \$0 \$0 \$0 \$0	BENTON	0	\$0	37	\$18,896	0	\$0	17	\$1,841	1	
BOONE         0         SO         131         \$79.200         0         50         13         \$2.122         72         \$22.95.93           BUTLER         0         SO         109         \$107.458         0         \$0         151         \$20.578         0         \$51         \$51.828         1         \$54.81         1         \$54.81         1         \$54.81         1         \$54.81         1         \$54.81         1         \$54.81         1         \$54.81         1         \$54.81         1         \$54.82         2         \$65.681	BOLLINGER	0		19	\$21,568	0	\$0	96	\$10.839	0	\$0
BUCHANN  0	BOONE	0		131		0		13	\$2,122	72	\$229,639
BUTLER	BUCHANAN	0		109	\$107,458	0		88	\$16,454	1	
CALDWELL  O  S0  S1  S3.284  O  S0  28  S3.192  O  S0  CAMDEN  O  S0  S2  S3.1432  O  S0  CAPE GIRARDEAU  O  S0  S0  S2  S3.172  O  S0  CAPE GIRARDEAU  O  S0  S0  S0  S0  S0  S0  S0  S0  S0	BUTLER	0		80	\$100,215	0		151	\$20,578	0	\$0
CALLAWAY O S0 27 S31,432 O S0 14 S2,892 25 S66,881 CAPE GIRANDEAU O S0 S0 S0 S2 S23,172 O S0 S0 S4 S5,402 O S0 CAPE GIRANDEAU O S0 S0 S9 S13,713 O S0 S0 S1 S24,474 O S0 CARTER O S0	CALDWELL	0	\$0	5	\$3,284	0	\$0	28	\$3,192	0	
CAPE GIRADEAU  O \$0 62 \$98,130 O \$0 187 \$24,474 O \$50 CARROLL  O \$0 9 \$13,713 O \$0 33 \$3,53,56 O \$50 CARTER  O \$0 6 \$9,593 O \$0 24 \$2,832 O \$50 CASS  O \$0 88 \$58,725 O \$0 \$0 49 \$9,739 15 \$48,120 CASS  CASS  O \$0 14 \$9,120 O \$0 14 \$997,39 15 \$48,120 CARROLL  O \$0 14 \$997,39 15 \$48,120 CASS  CASS  O \$0 80 \$58,725 O \$0 14 \$997,39 15 \$48,120 CASS  CHARITON  O \$0 19 \$31,430 O \$0 12 \$1,560 1 \$6,839 CHRISTIAN  O \$0 19 \$31,430 O \$0 16 \$1,160 1 \$2,735 CLAY  O \$0 101 \$93,633 O \$0 50 15 \$1,160 1 \$2,735 CLAY  O \$0 101 \$93,633 O \$0 50 74 \$91,170 O \$0 COLE  O \$0 104 \$188,858 O \$0 74 \$91,170 O \$0 COLE  O \$0 9 \$8,719 O \$0 16 \$3,655 CAPY  O \$0 9 \$9,791 O \$0 16 \$3,655 CAPY  O \$0 9 \$1,719 O \$0 12 \$22,855 CAPY  O \$0 \$0 9 \$3,719 O \$0 12 \$22,855 CAPY  O \$0 \$0 \$0 \$1 \$4,944 O \$0 \$0 12 \$22,855 CAPY  O \$0 \$0 \$0 \$1 \$1,941,944 O \$0 \$0 \$12 \$23,855 CAPY  O \$0 \$0 \$0 \$1 \$1,941,944 O \$0 \$0 \$12 \$23,855 CAPY  O \$0 \$0 \$0 \$0 \$1 \$3,719 O \$0 \$0 \$12 \$23,855 CAPY  O \$0 \$0 \$0 \$0 \$1 \$3,771 O \$0 CALLAR  O \$0 \$0 \$0 \$1 \$1,941,944 O \$0 \$0 \$12 \$23,855 CAPY  O \$0 \$0 \$0 \$0 \$1 \$1,941,944 O \$0 \$0 \$12 \$23,855 CAPY  O \$0 \$0 \$0 \$0 \$0 \$1 \$1,941,944 O \$0 \$0 \$12 \$23,855 CAPY  O \$0 \$0 \$0 \$0 \$0 \$1 \$1,771 O \$0 \$0 CALLAR  O \$0 \$0 \$0 \$0 \$0 \$0 \$0 \$0 \$1 \$2,771 O \$0 \$0 CALLAR  O \$0 \$0 \$0 \$0 \$0 \$0 \$0 \$0 \$0 \$0 \$0 \$0 \$0	CALLAWAY	0		27		0		14		25	
CARROLL  O  S0  9  \$13,713  O  \$0  30  33  \$3,526  O  \$0  \$0  CARTER  O  \$0  \$0  6  \$9,593  O  \$0  \$0  24  \$2,832  O  \$30  15  \$46,120  CEDAR  O  \$0  \$0  \$0  14  \$972  1  \$812  1  \$81,100  CEDAR  O  \$0  \$0  \$0  14  \$972  1  \$81,100  CEDAR  O  \$0  \$0  \$0  \$0  14  \$972  1  \$81,100  CEDAR  O  \$0  \$0  \$0  \$0  14  \$972  1  \$81,100  CEDAR  O  \$0  \$0  \$0  \$0  14  \$972  1  \$81,100  CEDAR  O  \$0  \$0  \$0  \$0  \$0  14  \$972  1  \$81,100  CEDAR  O  \$0  \$0  \$0  \$0  14  \$972  1  \$81,100  1  \$81,300  O  \$0  \$0  \$0  14  \$972  1  \$81,100  1  \$81,300  CHRISTIAN  O  \$0  \$0  \$0  \$0  \$0  \$15  \$1,100  1  \$2,100  CLARK  1  \$75  8  \$13,804  O  \$0  \$0  \$0  \$0  \$15  \$1,1102  1  \$2,755  CLAY  O  \$0  \$0  \$10  \$10  \$13,430  O  \$0  \$0  \$0  \$15  \$1,1102  1  \$2,755  CLAY  O  \$0  \$0  \$10  \$10  \$13,800  O  \$0  \$0  \$0  \$15  \$1,1102  1  \$2,755  CLAY  O  \$0  \$10  \$10  \$13,800  O  \$0  \$0  \$0  \$15  \$1,1102  1  \$2,755  CLAY  O  \$0  \$0  \$10  \$10  \$13,800  O  \$0  \$0  \$10  \$15  \$1,1102  1  \$2,755  CLAY  O  \$0  \$0  \$10  \$10  \$10  \$10  \$10  \$1	CAMDEN	0	\$0	32	\$23,172	0	\$0	24	\$5,492	0	\$0
CARROLL  O  S0  9  \$13,713  O  \$0  30  33  \$3,526  O  \$0  \$0  CARTER  O  \$0  \$0  6  \$9,593  O  \$0  \$0  24  \$2,832  O  \$30  15  \$46,120  CEDAR  O  \$0  \$0  \$0  14  \$972  1  \$812  1  \$81,100  CEDAR  O  \$0  \$0  \$0  14  \$972  1  \$81,100  CEDAR  O  \$0  \$0  \$0  \$0  14  \$972  1  \$81,100  CEDAR  O  \$0  \$0  \$0  \$0  14  \$972  1  \$81,100  CEDAR  O  \$0  \$0  \$0  \$0  14  \$972  1  \$81,100  CEDAR  O  \$0  \$0  \$0  \$0  \$0  14  \$972  1  \$81,100  CEDAR  O  \$0  \$0  \$0  \$0  14  \$972  1  \$81,100  1  \$81,300  O  \$0  \$0  \$0  14  \$972  1  \$81,100  1  \$81,300  CHRISTIAN  O  \$0  \$0  \$0  \$0  \$0  \$15  \$1,100  1  \$2,100  CLARK  1  \$75  8  \$13,804  O  \$0  \$0  \$0  \$0  \$15  \$1,1102  1  \$2,755  CLAY  O  \$0  \$0  \$10  \$10  \$13,430  O  \$0  \$0  \$0  \$15  \$1,1102  1  \$2,755  CLAY  O  \$0  \$0  \$10  \$10  \$13,800  O  \$0  \$0  \$0  \$15  \$1,1102  1  \$2,755  CLAY  O  \$0  \$10  \$10  \$13,800  O  \$0  \$0  \$0  \$15  \$1,1102  1  \$2,755  CLAY  O  \$0  \$0  \$10  \$10  \$13,800  O  \$0  \$0  \$10  \$15  \$1,1102  1  \$2,755  CLAY  O  \$0  \$0  \$10  \$10  \$10  \$10  \$10  \$1		0				0			\$24,474		\$0
CARTER  O SO 6 S9,593 O SO 24 \$2,832 O \$50 CASS O SO 88 \$568,725 O \$0 \$0 \$49 \$9,739 15 \$48,120 CEDAR O \$0 144 \$9,120 O \$0 144 \$972 1 \$8,1350 CHARTION O \$0 144 \$9,120 O \$0 144 \$972 1 \$8,033 CHARTION O \$0 19 \$31,430 O \$0 \$0 12 \$1,560 1 \$6,839 CHARTION O \$0 19 \$31,430 O \$0 \$0 459 \$86,998 18 \$594 CLARK 1 \$75 8 \$31,430 O \$0 \$0 459 \$86,998 18 \$594 CLARK 1 \$75 8 \$131,430 O \$0 \$0 155 \$1,182 1 \$2,755 CLAY O \$0 \$0 101 \$93,633 O \$0 \$0 15 \$1,182 1 \$2,2755 CLAY O \$0 \$0 101 \$93,633 O \$0 \$0 15 \$1,182 1 \$2,2755 CLAY O \$0 \$0 101 \$93,633 O \$0 \$0 74 \$9,917 O \$0 \$2,286 CLINTON O \$0 \$0 6 \$2,708 O \$0 \$0 74 \$9,917 O \$0 \$2,286 CLOLE O \$0 \$0 104 \$188,868 O \$0 \$0 16 \$3,655 8 \$1,8815 COOPER O \$0 9 \$9,719 O \$0 \$0 3 \$610 O \$0 CRAWFORD O \$0 \$0 \$1 \$41,944 O \$0 \$0 122 \$32,855 1 \$3,801 DADE O \$0 \$0 \$5 \$3,216 O \$0 \$0 38 \$4,977 O \$0 DALLAS O \$0 \$0 \$8 \$7,845 O \$0 30 \$32,740 1 \$8,911 DAVIESS O \$0 \$0 \$8 \$7,845 O \$0 30 \$32,740 1 \$8,911 DAVIESS O \$0 \$0 \$4 \$2,2474 O \$0 \$0 33 \$4,160 1 \$1,742 DAVIESS O \$0 \$0 \$4 \$2,2474 O \$0 \$0 47 \$8,026 O \$0 DENT O \$0 \$0 \$1 \$13,065 O \$0 \$0 \$34 \$3,257,1 7 \$19,818 DOUGLAS O \$0 \$0 \$1 \$8,93,449 O \$0 \$0 \$3 \$4,160 1 \$1,742 DOUGLAS O \$0 \$0 \$1 \$8,93,44 O \$0 \$0 \$3 \$3 \$4,160 1 \$1,742 DOUGLAS O \$0 \$0 \$1 \$8,93,44 O \$0 \$0 \$3 \$3 \$4,160 1 \$1,742 DOUGLAS O \$0 \$0 \$1 \$8,93,44 O \$0 \$0 \$3 \$4,160 1 \$1,742 DOUGLAS O \$0 \$0 \$1 \$8,93,44 O \$0 \$0 \$0 \$3 \$4,160 1 \$1,742 DOUGLAS O \$0 \$0 \$1 \$8,93,44 O \$0 \$0 \$0 \$3 \$4,160 1 \$1,742 DOUGLAS O \$0 \$0 \$1 \$8,93,44 O \$0 \$0 \$0 \$3 \$4,160 1 \$1,742 DOUGLAS O \$0 \$0 \$1 \$8,53,209 O \$0 \$0 \$2,40 \$3,509 3 \$2,315 GASCONADE O \$0 \$0 \$1 \$8,53,209 O \$0 \$0 \$2,40 \$3,509 3 \$2,315 GASCONADE O \$0 \$0 \$1 \$8,53,209 O \$0 \$0 \$2,40 \$3,509 3 \$2,315 GASCONADE O \$0 \$0 \$1 \$8,53,209 O \$0 \$0 \$2,40 \$3,509 3 \$2,315 GASCONADE O \$0 \$0 \$1 \$8,53,309 O \$0 \$0 \$1,747 \$115,203 108 \$355,173 GASCONADE O \$0 \$0 \$1 \$8,53,309 O \$0 \$0 \$1,747 \$115,203 108 \$355,173 GASCONADE O \$0 \$0 \$1 \$8,53,309 O \$0 \$0 \$1,747 \$115,203 108 \$355,173 GASCONADE O \$0 \$0 \$1 \$8,53,309 O \$0 \$0 \$0 \$1,747 \$115,203 108 \$355,173 GASCONADE O \$0 \$0 \$1,747 \$115,203 \$10 \$3,500 \$10 \$3,500 \$1										_	\$0
CASS 0 SO 88 \$58,725 0 \$0 \$49 \$9,739 15 \$48,120 CEDAR 0 \$0 \$14 \$9,1739 15 \$48,120 CEDAR 0 \$0 \$14 \$9,1720 1 \$812 CEDAR 1 \$0 \$0 \$0 \$15 \$8,200 0 \$0 \$12 \$1,560 1 \$8,200 CHARITON 0 \$0 \$0 \$5 \$6,530 0 \$0 \$0 \$12 \$1,560 1 \$8,839 CHRISTIAN 0 \$0 \$0 \$19 \$31,430 0 \$0 \$0 459 \$56,998 18 \$59,412 CLARK 1 \$75 8 \$13,804 0 \$0 \$0 \$15 \$1,162 1 \$2,755 CLAY 0 \$0 \$0 \$101 \$93,633 0 \$0 \$0 55 \$6,907 6 \$52,606 CLINTON 0 \$0 \$0 \$104 \$18,858 0 \$0 \$0 \$0 \$74 \$9,117 0 \$0 \$0 \$0 \$104 \$18,858 0 \$0 \$0 \$0 \$14 \$9,117 0 \$0 \$0 \$0 \$104 \$18,858 0 \$0 \$0 \$0 \$14 \$9,117 0 \$0 \$0 \$0 \$0 \$104 \$18,858 0 \$0 \$0 \$0 \$14 \$3,3655 \$1 \$1,801 \$0 \$0 \$0 \$0 \$0 \$0 \$0 \$0 \$0 \$0 \$0 \$0 \$0									. ,		\$0
CEDAR         0         \$0         14         \$3,120         0         \$0         14         \$972         1         \$812           CHARITON         0         \$0         \$5         \$6,530         0         \$0         \$12         \$1,560         1         \$6,839           CHARK         1         \$75         8         \$13,804         0         \$0         \$49         \$56,989         18         \$56,989           CLARK         1         \$75         8         \$13,804         0         \$0         \$1,162         1         \$2,775           CLARY         0         \$0         101         \$30,803         0         \$0         \$5         \$1,162         1         \$2,776           CLINTON         0         \$0         6         \$2,708         0         \$0         74         \$9,117         0         \$0           COLE         0         \$0         \$0         \$104         \$188,858         0         \$0         16         \$3,655         8         \$18,816           COLE         0         \$0         \$0         \$1,744         0         \$0         \$0         \$2,2474         0         \$0         \$0         \$18,144 </td <td></td> <td>0</td> <td></td> <td>88</td> <td>\$58,725</td> <td>0</td> <td></td> <td></td> <td></td> <td>15</td> <td>\$48,120</td>		0		88	\$58,725	0				15	\$48,120
CHARITON  O  SO  SO  SS  SS,530  O  SO  12  S1,560  1 SS,839  18  SS,830  CHRISTIAN  O  SO  SS  SS,6989  18  SS,6989  18  SS,6989  18  SS,775  CLAY  O  SO  SO  SS  SS,990  SS  CLAY  O  SO  SO  SS  SS,907  SS  SS,688  CLINTON  O  SO  SO  SS  SS,688  CLINTON  O  SO  SO  SS  SS,688  COOPER  O  SO  SO  SS  SS,688  COOPER  O  SO  SO  SS  SS,688  COOPER  O  SO  SS  SS,708  O  SO  SS  SS,688  COOPER  O  SS  SS  SS  SS  SS  SS  SS  SS  SS	CEDAR	0			. ,	0				1	
CHRISTIAN  O \$0 19 \$31,430 0 \$0 459 \$56,998 18 \$59,412 CLARK  1 \$75 8 \$13,804 0 \$0 15 \$1,162 1 \$2,755 CLAY  O \$0 101 \$93,633 0 \$0 50 58 \$6,907 6 \$52,698 CLINTON  O \$0 16 \$2,708 0 \$0 50 74 \$9,117 0 \$0 \$0 \$0 \$0 \$0 \$0 \$0 \$0 \$0 \$0 \$0 \$0 \$	CHARITON	0		5	. ,	0		12		1	·
CLARK         1         \$75         8         \$13,804         0         \$0         15         \$1,162         1         \$2,755           CLAY         0         \$0         101         \$33,633         0         \$0         58         \$6,907         6         \$52,686           CLINTON         0         \$0         6         \$2,708         0         \$0         74         \$9,117         0         \$0           COLE         0         \$0         104         \$188,888         0         \$0         16         \$3,655         8         \$18,815           COLPER         0         \$0         \$0         \$141,944         0         \$0         \$3         \$610         0         \$0           CRAWFORD         0         \$0         \$5         \$3,216         0         \$0         38         \$4,977         0         \$0           DADE         0         \$0         \$0         \$5         \$3,216         0         \$0         38         \$4,977         0         \$0           DAULAS         0         \$0         \$0         \$3         \$3,216         0         \$0         33         \$4,977         0         \$0      <	CHRISTIAN	0			. ,			459		18	
CLINTON 0 \$0 \$6 \$2,708 0 \$0 \$74 \$9,117 0 \$0  COLE 0 \$0 \$0 104 \$188,858 0 \$0 \$0 16 \$3,655 8 \$18,815  COOPER 0 \$0 \$0 9 \$9,719 0 \$0 3 \$610 0 \$0  CRAWFORD 0 \$0 \$0 51 \$41,944 0 \$0 \$0 122 \$32,855 1 \$355  DADE 0 \$0 \$0 \$8 \$7,845 0 \$0 \$0 38 \$4,977 0 \$0  DALLAS 0 \$0 \$0 8 \$7,845 0 \$0 \$0 38 \$4,977 0 \$0  DALLAS 0 \$0 \$0 8 \$7,845 0 \$0 \$0 38 \$4,977 0 \$0  DEVALUAS 0 \$0 \$0 \$1 \$2 \$1,771 0 \$0 \$0 26 \$3,511 0 \$6,911  DAVIESS 0 \$0 \$0 \$4 \$2,474 0 \$0 \$0 47 \$8,026 0 \$0  DEVALUAS 0 \$0 \$0 \$3 \$32,097 0 \$0 \$143 \$25,721 7 \$19,818  DOUGLAS 0 \$0 \$0 \$1 \$33,065 0 \$0 \$0 33 \$4,160 1 \$11,742  DUNKLIN 0 \$0 \$0 \$1 \$86,341 0 \$0 \$0 \$144 \$30,261 0 \$0  FRANKLIN 0 \$0 \$0 \$18 \$13,138 0 \$0 \$0 \$2 \$169 0 \$0  GREENE 0 \$0 \$0 \$18 \$13,138 0 \$0 \$0 \$2 \$169 0 \$0  GREENE 0 \$0 \$0 \$0 \$18 \$33,138 0 \$0 \$0 \$2 \$169 0 \$0  GREENE 0 \$0 \$0 \$0 \$18 \$22,421 0 \$0 \$0 \$43 \$5,525 0 \$0  GREINY 0 \$0 \$0 \$6 \$6,924 0 \$0 \$0 \$9,288 0 \$0  HENRY 0 \$0 \$0 \$6 \$6,924 0 \$0 \$0 \$9 \$9,288 0 \$0  HENRY 0 \$0 \$0 \$6 \$6,924 0 \$0 \$0 \$9 \$9,288 0 \$0  HOLT 0 \$0 \$0 \$10 \$10,760 0 \$0  HENRY 0 \$0 \$0 \$2 \$3,527 0 \$0 \$0 \$0 \$3,500 0 \$0  HENRY 0 \$0 \$0 \$6 \$6,924 0 \$0 \$0 \$9 \$9,288 0 \$0  HOLT 0 \$0 \$0 \$10 \$10,760 0 \$0 \$0  HOLT 0 \$0 \$0 \$12 \$3,527 0 \$0 \$0 \$0 \$141 \$20,778 28 \$66,894  HOLT 0 \$0 \$0 \$0 \$12 \$3,527 0 \$0 \$0 \$0 \$141 \$20,778 28 \$66,894  HOLT 0 \$0 \$0 \$0 \$12 \$3,527 0 \$0 \$0 \$0 \$141 \$20,778 28 \$66,894  HOLT 0 \$0 \$0 \$0 \$12 \$36,371 0 \$0 \$0 \$141 \$20,778 28 \$66,894  HOLT 0 \$0 \$0 \$0 \$12 \$36,371 0 \$0 \$0 \$141 \$20,778 28 \$66,894  HOLT 0 \$0 \$0 \$0 \$12 \$36,371 0 \$0 \$0 \$141 \$20,778 28 \$66,894  HOLT 0 \$0 \$0 \$0 \$12 \$36,371 0 \$0 \$0 \$141 \$20,778 28 \$66,894  HOLT 0 \$0 \$0 \$0 \$12 \$36,371 0 \$0 \$0 \$141 \$20,778 28 \$66,894  HOLT 0 \$0 \$0 \$0 \$12 \$36,371 0 \$0 \$0 \$141 \$20,778 28 \$66,894  HOLT 0 \$0 \$0 \$0 \$12 \$36,994 0 \$0 \$0 \$0 \$141 \$20,778 28 \$66,894  HOLT 0 \$0 \$0 \$0 \$12 \$36,994 0 \$0 \$0 \$0 \$141 \$20,778 28 \$66,894  HOLT 0 \$0 \$0 \$0 \$12 \$36,994 0 \$0 \$0 \$0 \$141 \$20,778 28 \$66,894  HOLT 0 \$0 \$0 \$0 \$12 \$36,994 0 \$0 \$0 \$0 \$141 \$20,778 28 \$66,894  HOLT 0 \$0 \$0 \$0 \$12 \$36,994 0 \$0 \$0 \$0 \$141 \$20,778 28 \$66,894  HOLT 0 \$0 \$0 \$0 \$12 \$36,994 0 \$0 \$0 \$0 \$16 \$1,13	CLARK	1				0					
CLINTON 0 \$0 \$6 \$2,708 0 \$0 \$74 \$9,117 0 \$0  COLE 0 \$0 \$0 104 \$188,858 0 \$0 \$0 16 \$3,655 8 \$18,815  COOPER 0 \$0 \$0 9 \$9,719 0 \$0 3 \$610 0 \$0  CRAWFORD 0 \$0 \$0 51 \$41,944 0 \$0 \$0 122 \$32,855 1 \$355  DADE 0 \$0 \$0 \$8 \$7,845 0 \$0 \$0 38 \$4,977 0 \$0  DALLAS 0 \$0 \$0 8 \$7,845 0 \$0 \$0 38 \$4,977 0 \$0  DALLAS 0 \$0 \$0 8 \$7,845 0 \$0 \$0 38 \$4,977 0 \$0  DEVALUAS 0 \$0 \$0 \$1 \$2 \$1,771 0 \$0 \$0 26 \$3,511 0 \$6,911  DAVIESS 0 \$0 \$0 \$4 \$2,474 0 \$0 \$0 47 \$8,026 0 \$0  DEVALUAS 0 \$0 \$0 \$3 \$32,097 0 \$0 \$143 \$25,721 7 \$19,818  DOUGLAS 0 \$0 \$0 \$1 \$33,065 0 \$0 \$0 33 \$4,160 1 \$11,742  DUNKLIN 0 \$0 \$0 \$1 \$86,341 0 \$0 \$0 \$144 \$30,261 0 \$0  FRANKLIN 0 \$0 \$0 \$18 \$13,138 0 \$0 \$0 \$2 \$169 0 \$0  GREENE 0 \$0 \$0 \$18 \$13,138 0 \$0 \$0 \$2 \$169 0 \$0  GREENE 0 \$0 \$0 \$0 \$18 \$33,138 0 \$0 \$0 \$2 \$169 0 \$0  GREENE 0 \$0 \$0 \$0 \$18 \$22,421 0 \$0 \$0 \$43 \$5,525 0 \$0  GREINY 0 \$0 \$0 \$6 \$6,924 0 \$0 \$0 \$9,288 0 \$0  HENRY 0 \$0 \$0 \$6 \$6,924 0 \$0 \$0 \$9 \$9,288 0 \$0  HENRY 0 \$0 \$0 \$6 \$6,924 0 \$0 \$0 \$9 \$9,288 0 \$0  HOLT 0 \$0 \$0 \$10 \$10,760 0 \$0  HENRY 0 \$0 \$0 \$2 \$3,527 0 \$0 \$0 \$0 \$3,500 0 \$0  HENRY 0 \$0 \$0 \$6 \$6,924 0 \$0 \$0 \$9 \$9,288 0 \$0  HOLT 0 \$0 \$0 \$10 \$10,760 0 \$0 \$0  HOLT 0 \$0 \$0 \$12 \$3,527 0 \$0 \$0 \$0 \$141 \$20,778 28 \$66,894  HOLT 0 \$0 \$0 \$0 \$12 \$3,527 0 \$0 \$0 \$0 \$141 \$20,778 28 \$66,894  HOLT 0 \$0 \$0 \$0 \$12 \$3,527 0 \$0 \$0 \$0 \$141 \$20,778 28 \$66,894  HOLT 0 \$0 \$0 \$0 \$12 \$36,371 0 \$0 \$0 \$141 \$20,778 28 \$66,894  HOLT 0 \$0 \$0 \$0 \$12 \$36,371 0 \$0 \$0 \$141 \$20,778 28 \$66,894  HOLT 0 \$0 \$0 \$0 \$12 \$36,371 0 \$0 \$0 \$141 \$20,778 28 \$66,894  HOLT 0 \$0 \$0 \$0 \$12 \$36,371 0 \$0 \$0 \$141 \$20,778 28 \$66,894  HOLT 0 \$0 \$0 \$0 \$12 \$36,371 0 \$0 \$0 \$141 \$20,778 28 \$66,894  HOLT 0 \$0 \$0 \$0 \$12 \$36,371 0 \$0 \$0 \$141 \$20,778 28 \$66,894  HOLT 0 \$0 \$0 \$0 \$12 \$36,994 0 \$0 \$0 \$0 \$141 \$20,778 28 \$66,894  HOLT 0 \$0 \$0 \$0 \$12 \$36,994 0 \$0 \$0 \$0 \$141 \$20,778 28 \$66,894  HOLT 0 \$0 \$0 \$0 \$12 \$36,994 0 \$0 \$0 \$0 \$141 \$20,778 28 \$66,894  HOLT 0 \$0 \$0 \$0 \$12 \$36,994 0 \$0 \$0 \$0 \$141 \$20,778 28 \$66,894  HOLT 0 \$0 \$0 \$0 \$12 \$36,994 0 \$0 \$0 \$0 \$141 \$20,778 28 \$66,894  HOLT 0 \$0 \$0 \$0 \$12 \$36,994 0 \$0 \$0 \$0 \$16 \$1,13	CLAY	0		101	. ,	0		58		6	\$52,686
COLE         0         \$0         104         \$188,858         0         \$0         16         \$3,655         8         \$18,815           COOPER         0         \$0         \$9         \$9,719         0         \$0         3         \$610         0         \$0           CRAWFORD         0         \$0         \$0         \$1         \$41,944         0         \$0         122         \$32,855         1         \$35           DADE         0         \$0         \$0         \$5         \$3,216         0         \$0         38         \$4,977         0         \$0           DALLAS         0         \$	CLINTON	0			. ,						\$0
COOPER         0         \$0         9         \$9,719         0         \$0         3         \$610         0         \$0           CRAWFORD         0         \$0         \$1         \$41,944         0         \$0         122         \$32,855         1         \$35           DADE         0         \$0         \$0         \$5         \$3,216         0         \$0         38         \$4,977         0         \$0           DAVIESS         0         \$0         \$0         \$0         \$0         \$26         \$3,511         0         \$0           DEKALB         0         \$0         \$0         \$2         \$1,771         0         \$0         \$26         \$3,511         0         \$0           DENT         0         \$0         \$0         \$4         \$2,474         0         \$0         \$47         \$8,026         0         \$0           DENT         0         \$0         \$3         \$32,097         0         \$0         \$43,0261         0         \$0           DUNKLIN         0         \$0         \$5         \$13,065         0         \$0         33         \$4,160         1         \$11,742           DUNKLIN						_			. ,	_	
CRAWFORD         0         \$0         \$1         \$41,944         0         \$0         \$122         \$32,855         1         \$35           DADE         0         \$0         \$0         \$5         \$3,216         0         \$0         33         \$4,977         0         \$0           DALLAS         0         \$0         8         \$7,845         0         \$0         30         \$2,740         1         \$6,911           DAVIESS         0         \$0         2         \$1,771         0         \$0         26         \$3,511         0         \$0           DEKALB         0         \$0         4         \$2,474         0         \$0         47         \$8,026         0         \$0           DENT         0         \$0         33         \$32,097         0         \$0         143         \$25,721         7         \$19,818           DOUGLAS         0         \$0         5         \$13,065         0         \$0         33         \$4,160         1         \$11,742           DUNKLIN         0         \$0         76         \$58,299         0         \$0         24         \$3,509         3         \$2,315						_		_			
DADE         0         \$0         \$3,3216         0         \$0         38         \$4,977         0         \$0           DALLAS         0         \$0         \$0         8         \$7,845         0         \$0         30         \$2,740         1         \$6,911           DAVIESS         0         \$0         \$0         \$2         \$1,771         0         \$0         26         \$3,511         0         \$0           DEKALB         0         \$0         4         \$2,474         0         \$0         47         \$8,026         0         \$0           DENT         0         \$0         33         \$32,097         0         \$0         143         \$25,721         7         \$19,818           DOUGLAS         0         \$0         \$0         \$0         \$0         \$14         \$30,261         0         \$0           DUINKLIN         0         \$0         \$0         \$0         \$0         \$14         \$30,261         0         \$0           GASCONADE         0         \$0         \$18         \$13,138         0         \$0         \$2         \$169         0         \$0           GENTRY         0         \$0 </td <td></td> <td>0</td> <td></td> <td>51</td> <td>. ,</td> <td></td> <td></td> <td></td> <td></td> <td>1</td> <td></td>		0		51	. ,					1	
DALLAS         0         \$0         \$0         \$0         \$0         \$2,740         1         \$6,911           DAVIESS         0         \$0         2         \$1,771         0         \$0         26         \$3,511         0         \$0           DEKALB         0         \$0         4         \$2,474         0         \$0         47         \$8,026         0         \$0           DENT         0         \$0         4         \$2,474         0         \$0         47         \$8,026         0         \$0           DENT         0         \$0         33         \$32,097         0         \$0         143         \$25,721         7         \$19,818           DOUGLAS         0         \$0         51         \$96,341         0         \$0         194         \$30,261         0         \$0           DUNKLIN         0         \$0         56         \$56,299         0         \$0         24         \$3,509         3         \$2,311           GASCONADE         0         \$0         18         \$13,138         0         \$0         22         \$169         0         \$0           GENTRY         0         \$0         5		0								0	\$0
DAVIESS         0         \$0         2         \$1,771         0         \$0         26         \$3,511         0         \$0           DEKALB         0         \$0         4         \$2,474         0         \$0         47         \$8,026         0         \$0           DENT         0         \$0         \$33         \$32,097         0         \$0         143         \$25,721         7         \$19,818           DOUGLAS         0         \$0         \$0         \$133         \$4,160         1         \$11,742           DUNKLIN         0         \$0         \$51         \$96,341         0         \$0         \$194         \$30,261         0         \$0           FRANKLIN         0         \$0         76         \$58,299         0         \$0         24         \$3,509         3         \$2,315           GASCONADE         0         \$0         \$18         \$13,138         0         \$0         \$2         \$169         0         \$0           GENTRY         0         \$0         \$0         \$5         \$9,348         0         \$0         \$2         \$169         \$0           GENERNE         0         \$0         \$0	DALLAS	0	\$0	8	\$7,845	0	\$0	30	\$2,740	1	\$6,911
DEKALB         0         \$0         4         \$2,474         0         \$0         47         \$8,026         0         \$0           DENT         0         \$0         33         \$32,097         0         \$0         143         \$25,721         7         \$19,818           DOUGLAS         0         \$0         \$5         \$13,065         0         \$0         33         \$4,160         1         \$11,742           DUNKLIN         0         \$0         51         \$96,341         0         \$0         194         \$30,261         0         \$0           FRANKLIN         0         \$0         76         \$58,299         0         \$0         24         \$3,509         3         \$2,315           GASCONADE         0         \$0         18         \$13,138         0         \$0         2         \$169         0         \$0           GENTRY         0         \$0         5         \$9,348         0         \$0         58         \$8,805         0         \$0         \$0           GENTRY         0         \$0         5         \$9,348         0         \$0         58         \$8,805         0         \$0           <	DAVIESS	0		2	\$1,771	0	\$0	26	\$3,511	0	\$0
DOUGLAS         0         \$0         \$13,065         0         \$0         33         \$4,160         1         \$11,742           DUNKLIN         0         \$0         51         \$96,341         0         \$0         194         \$30,261         0         \$0           FRANKLIN         0         \$0         76         \$58,299         0         \$0         24         \$3,509         3         \$2,315           GASCONADE         0         \$0         \$0         \$18         \$13,138         0         \$0         2         \$169         0         \$0           GENTRY         0         \$0         \$0         \$5         \$9,348         0         \$0         \$5         \$80         \$0 </td <td>DEKALB</td> <td>0</td> <td></td> <td>4</td> <td>\$2,474</td> <td>0</td> <td></td> <td>47</td> <td>\$8,026</td> <td>0</td> <td>\$0</td>	DEKALB	0		4	\$2,474	0		47	\$8,026	0	\$0
DOUGLAS         0         \$0         \$13,065         0         \$0         33         \$4,160         1         \$11,742           DUNKLIN         0         \$0         51         \$96,341         0         \$0         194         \$30,261         0         \$0           FRANKLIN         0         \$0         76         \$58,299         0         \$0         24         \$3,509         3         \$2,315           GASCONADE         0         \$0         \$0         \$0         \$2         \$169         0         \$0           GENTRY         0         \$0	DENT	0	\$0	33	\$32,097	0	\$0	143	\$25,721	7	\$19,818
DUNKLIN         0         \$0         \$1         \$96,341         0         \$0         \$194         \$30,261         0         \$0           FRANKLIN         0         \$0         76         \$58,299         0         \$0         24         \$3,509         3         \$2,315           GASCONADE         0         \$0         \$18         \$13,138         0         \$0         \$2         \$169         0         \$0           GENTRY         0         \$0         5         \$9,348         0         \$0         58         \$8,805         0         \$0           GREENE         0         \$0         231         \$204,936         0         \$0         747         \$115,263         108         \$358,173           GRUNDY         0         \$0         18         \$22,421         0         \$0         43         \$5,525         0         \$0           HARRISON         0         \$0         6         \$6,924         0         \$0         69         \$9,288         0         \$0           HEINRY         0         \$0         50         \$58,500         0         \$0         35         \$2,604         1         \$3,066           HOLT	DOUGLAS	0	\$0	5	\$13,065	0	\$0	33	\$4,160	1	
GASCONADE         0         \$0         18         \$13,138         0         \$0         2         \$169         0         \$0           GENTRY         0         \$0         5         \$9,348         0         \$0         58         \$8,805         0         \$0           GREENE         0         \$0         231         \$204,936         0         \$0         747         \$115,263         108         \$358,173           GRUNDY         0         \$0         18         \$22,421         0         \$0         43         \$5,525         0         \$0           HARRISON         0         \$0         6         \$6,924         0         \$0         69         \$9,288         0         \$0           HENRY         0         \$0         50         \$58,500         0         \$0         35         \$2,604         1         \$3,080           HICKORY         0         \$0         4         \$2,369         0         \$0         9         \$1,783         0         \$0           HOWARD         0         \$0         10         \$10,766         0         \$0         7         \$350         0         \$0         \$0           HO	DUNKLIN	0		51	\$96,341	0		194	\$30,261	0	\$0
GASCONADE         0         \$0         18         \$13,138         0         \$0         2         \$169         0         \$0           GENTRY         0         \$0         5         \$9,348         0         \$0         58         \$8,805         0         \$0           GREENE         0         \$0         231         \$204,936         0         \$0         747         \$115,263         108         \$358,173           GRUNDY         0         \$0         18         \$22,421         0         \$0         43         \$5,525         0         \$0           HARRISON         0         \$0         6         \$6,924         0         \$0         69         \$9,288         0         \$0           HENRY         0         \$0         50         \$58,500         0         \$0         35         \$2,604         1         \$3,080           HICKORY         0         \$0         4         \$2,369         0         \$0         9         \$1,783         0         \$0           HOWARD         0         \$0         10         \$10,766         0         \$0         7         \$350         0         \$0         \$0           HO	FRANKLIN	0	\$0	76	\$58,299	0	\$0	24	\$3,509	3	\$2,315
GENTRY         0         \$0         \$         \$9,348         0         \$0         58         \$8,805         0         \$0           GREENE         0         \$0         231         \$204,936         0         \$0         747         \$115,263         108         \$358,173           GRUNDY         0         \$0         18         \$22,421         0         \$0         43         \$5,525         0         \$0           HARRISON         0         \$0         6         \$6,924         0         \$0         69         \$9,288         0         \$0           HENRY         0         \$0         50         \$58,500         0         \$0         35         \$2,604         1         \$3,066           HICKORY         0         \$0         4         \$2,369         0         \$0         9         \$1,783         0         \$0           HOUT         0         \$0         2         \$3,527         0         \$0         7         \$493         0         \$0           HOWARD         0         \$0         10         \$10,766         0         \$0         7         \$350         0         \$0           HOWELL         0 <td>GASCONADE</td> <td>0</td> <td></td> <td>18</td> <td>\$13,138</td> <td>0</td> <td>\$0</td> <td>2</td> <td>\$169</td> <td>0</td> <td>\$0</td>	GASCONADE	0		18	\$13,138	0	\$0	2	\$169	0	\$0
GRUNDY         0         \$0         18         \$22,421         0         \$0         43         \$5,525         0         \$0           HARRISON         0         \$0         6         \$6,924         0         \$0         69         \$9,288         0         \$0           HENRY         0         \$0         50         \$58,500         0         \$0         35         \$2,604         1         \$3,066           HICKORY         0         \$0         4         \$2,369         0         \$0         9         \$1,783         0         \$0           HOLT         0         \$0         2         \$3,527         0         \$0         7         \$493         0         \$0           HOWARD         0         \$0         10         \$10,766         0         \$0         7         \$350         0         \$0           HOWELL         0         \$0         45         \$85,188         0         \$0         94         \$16,374         2         \$25,820           IRON         0         \$0         12         \$6,371         0         \$0         141         \$20,778         28         \$66,894           JASPER         0 <td></td> <td>0</td> <td>\$0</td> <td>5</td> <td></td> <td></td> <td>\$0</td> <td></td> <td></td> <td></td> <td>\$0</td>		0	\$0	5			\$0				\$0
HARRISON         0         \$0         6         \$6,924         0         \$0         69         \$9,288         0         \$0           HENRY         0         \$0         \$0         \$55,500         0         \$0         35         \$2,604         1         \$3,066           HICKORY         0         \$0         4         \$2,369         0         \$0         9         \$1,783         0         \$0           HOLT         0         \$0         2         \$3,527         0         \$0         7         \$493         0         \$0           HOWARD         0         \$0         10         \$10,766         0         \$0         7         \$350         0         \$0           HOWELL         0         \$0         45         \$85,188         0         \$0         94         \$16,374         2         \$25,820           IRON         0         \$0         12         \$6,371         0         \$0         141         \$20,778         28         \$66,894           JACKSON         0         \$0         490         \$436,904         0         \$0         496         \$185,257         268         \$896,616           JASPER	GREENE	0		231	\$204,936	0	\$0	747	\$115,263	108	\$358,173
HENRY         0         \$0         \$0         \$50         \$58,500         0         \$0         \$35         \$2,604         1         \$3,066           HICKORY         0         \$0         4         \$2,369         0         \$0         9         \$1,783         0         \$0           HOLT         0         \$0         2         \$3,527         0         \$0         7         \$493         0         \$0           HOWARD         0         \$0         10         \$10,766         0         \$0         7         \$350         0         \$0           HOWELL         0         \$0         45         \$85,188         0         \$0         94         \$16,374         2         \$25,820           IRON         0         \$0         12         \$6,371         0         \$0         141         \$20,778         28         \$66,894           JACKSON         0         \$0         490         \$436,904         0         \$0         496         \$185,257         268         \$896,616           JASPER         0         \$0         139         \$173,045         0         \$0         925         \$114,199         72         \$277,551	GRUNDY	0	\$0	18	\$22,421	0	\$0	43	\$5,525	0	\$0
HENRY         0         \$0         \$0         \$50         \$58,500         0         \$0         \$35         \$2,604         1         \$3,066           HICKORY         0         \$0         4         \$2,369         0         \$0         9         \$1,783         0         \$0           HOLT         0         \$0         2         \$3,527         0         \$0         7         \$493         0         \$0           HOWARD         0         \$0         10         \$10,766         0         \$0         7         \$350         0         \$0           HOWELL         0         \$0         45         \$85,188         0         \$0         94         \$16,374         2         \$25,820           IRON         0         \$0         12         \$6,371         0         \$0         141         \$20,778         28         \$66,894           JACKSON         0         \$0         490         \$436,904         0         \$0         496         \$185,257         268         \$896,616           JASPER         0         \$0         139         \$173,045         0         \$0         925         \$114,199         72         \$277,551	HARRISON	0		6		0		69			\$0
HICKORY         0         \$0         4         \$2,369         0         \$0         9         \$1,783         0         \$0           HOLT         0         \$0         2         \$3,527         0         \$0         7         \$493         0         \$0           HOWARD         0         \$0         10         \$10,766         0         \$0         7         \$350         0         \$0           HOWELL         0         \$0         45         \$85,188         0         \$0         94         \$16,374         2         \$25,820           IRON         0         \$0         45         \$85,188         0         \$0         94         \$16,374         2         \$25,820           IRON         0         \$0         \$0         \$0         \$0         \$141         \$20,778         28         \$66,894           JACKSON         0         \$0         \$496         \$185,257         268         \$896,616         \$86,894           JASPER         0         \$0         \$139         \$173,045         0         \$0         \$925         \$114,199         72         \$277,551           JEFFERSON         0         \$0         \$0	HENRY	0		50		0		35		1	\$3,066
HOLT         0         \$0         2         \$3,527         0         \$0         7         \$493         0         \$0           HOWARD         0         \$0         10         \$10,766         0         \$0         7         \$350         0         \$0           HOWELL         0         \$0         45         \$85,188         0         \$0         94         \$16,374         2         \$25,820           IRON         0         \$0         45         \$85,188         0         \$0         94         \$16,374         2         \$25,820           IRON         0         \$0         12         \$6,371         0         \$0         141         \$20,778         28         \$66,894           JACKSON         0         \$0         490         \$436,904         0         \$0         496         \$185,257         268         \$896,616           JASPER         0         \$0         139         \$173,045         0         \$0         925         \$114,199         72         \$277,551           JEFFERSON         0         \$0         180         \$204,894         0         \$0         70         \$12,127         3         \$34,778	HICKORY	0		4		0				0	\$0
HOWARD         0         \$0         10         \$10,766         0         \$0         7         \$350         0         \$0           HOWELL         0         \$0         45         \$85,188         0         \$0         94         \$16,374         2         \$25,820           IRON         0         \$0         \$0         \$12         \$6,371         0         \$0         \$141         \$20,778         28         \$66,894           JACKSON         0         \$0         \$490         \$436,904         0         \$0         \$496         \$185,257         268         \$896,616           JASPER         0         \$0         \$139         \$173,045         0         \$0         925         \$114,199         72         \$277,551           JEFFERSON         0         \$0         \$180         \$204,894         0         \$0         70         \$12,127         3         \$34,778           JOHNSON         0         \$0         \$0         \$0         \$0         \$0         \$16         \$1,132         3         \$11,455           KNOX         0         \$0         \$0         \$0         \$0         \$0         \$0         \$0         \$0 <tr< td=""><td>HOLT</td><td>0</td><td>\$0</td><td>2</td><td></td><td>0</td><td></td><td></td><td>\$493</td><td>0</td><td>\$0</td></tr<>	HOLT	0	\$0	2		0			\$493	0	\$0
HOWELL         0         \$0         45         \$85,188         0         \$0         94         \$16,374         2         \$25,820           IRON         0         \$0         12         \$6,371         0         \$0         141         \$20,778         28         \$66,894           JACKSON         0         \$0         490         \$436,904         0         \$0         496         \$185,257         268         \$896,616           JASPER         0         \$0         139         \$173,045         0         \$0         925         \$114,199         72         \$277,551           JEFFERSON         0         \$0         180         \$204,894         0         \$0         70         \$12,127         3         \$34,778           JOHNSON         0         \$0         26         \$28,416         0         \$0         16         \$1,132         3         \$11,455           KNOX         0         \$0         \$0         \$0         \$0         \$0         \$0         \$0         \$0           LACLEDE         0         \$0         31         \$23,965         0         \$0         \$0         \$15         \$11,313         0         \$0	HOWARD	0	\$0	10	\$10,766	0	\$0	7	\$350	0	\$0
JACKSON         0         \$0         490         \$436,904         0         \$0         496         \$185,257         268         \$896,616           JASPER         0         \$0         139         \$173,045         0         \$0         925         \$114,199         72         \$277,551           JEFFERSON         0         \$0         180         \$204,894         0         \$0         70         \$12,127         3         \$34,778           JOHNSON         0         \$0         26         \$28,416         0         \$0         16         \$1,132         3         \$11,455           KNOX         0         \$0         0         \$0         0         \$0         3         \$205         0         \$0           LACLEDE         0         \$0         31         \$23,965         0         \$0         21         \$2,071         1         \$3,359           LAFAYETTE         0         \$0         35         \$31,136         0         \$0         15         \$11,313         0         \$0           LAWRENCE         0         \$0         24         \$12,803         0         \$0         261         \$40,431         19         \$42,305	HOWELL	0		45	\$85,188	0		94	\$16,374	2	\$25,820
JACKSON         0         \$0         490         \$436,904         0         \$0         496         \$185,257         268         \$896,616           JASPER         0         \$0         139         \$173,045         0         \$0         925         \$114,199         72         \$277,551           JEFFERSON         0         \$0         180         \$204,894         0         \$0         70         \$12,127         3         \$34,778           JOHNSON         0         \$0         26         \$28,416         0         \$0         16         \$1,132         3         \$11,455           KNOX         0         \$0         0         \$0         0         \$0         3         \$205         0         \$0           LACLEDE         0         \$0         31         \$23,965         0         \$0         21         \$2,071         1         \$3,359           LAFAYETTE         0         \$0         35         \$31,136         0         \$0         15         \$11,313         0         \$0           LAWRENCE         0         \$0         24         \$12,803         0         \$0         261         \$40,431         19         \$42,305	IRON	0	\$0	12	\$6,371	0	\$0	141	\$20,778	28	\$66,894
JASPER         0         \$0         139         \$173,045         0         \$0         925         \$114,199         72         \$277,551           JEFFERSON         0         \$0         180         \$204,894         0         \$0         70         \$12,127         3         \$34,778           JOHNSON         0         \$0         26         \$28,416         0         \$0         16         \$1,132         3         \$11,455           KNOX         0         \$0         0         \$0         3         \$205         0         \$0           LACLEDE         0         \$0         31         \$23,965         0         \$0         21         \$2,071         1         \$3,359           LAFAYETTE         0         \$0         35         \$31,136         0         \$0         15         \$11,313         0         \$0           LAWRENCE         0         \$0         24         \$12,803         0         \$0         261         \$40,431         19         \$42,305           LEWIS         0         \$0         8         \$9,676         0         \$0         16         \$3,198         1         \$1,033	JACKSON	0		490		0		496			\$896,616
JEFFERSON         0         \$0         180         \$204,894         0         \$0         70         \$12,127         3         \$34,778           JOHNSON         0         \$0         26         \$28,416         0         \$0         16         \$1,132         3         \$11,455           KNOX         0         \$0         \$0         0         \$0         3         \$205         0         \$0           LACLEDE         0         \$0         31         \$23,965         0         \$0         21         \$2,071         1         \$3,359           LAFAYETTE         0         \$0         35         \$31,136         0         \$0         15         \$11,313         0         \$0           LAWRENCE         0         \$0         24         \$12,803         0         \$0         261         \$40,431         19         \$42,305           LEWIS         0         \$0         8         \$9,676         0         \$0         16         \$3,198         1         \$1,033		0				0					\$277,551
JOHNSON         0         \$0         26         \$28,416         0         \$0         16         \$1,132         3         \$11,455           KNOX         0         \$0         0         \$0         0         \$0         3         \$205         0         \$0           LACLEDE         0         \$0         31         \$23,965         0         \$0         21         \$2,071         1         \$3,359           LAFAYETTE         0         \$0         35         \$31,136         0         \$0         15         \$11,313         0         \$0           LAWRENCE         0         \$0         24         \$12,803         0         \$0         261         \$40,431         19         \$42,305           LEWIS         0         \$0         8         \$9,676         0         \$0         16         \$3,198         1         \$1,033		0						70			\$34,778
KNOX         0         \$0         0         \$0         3         \$205         0         \$0           LACLEDE         0         \$0         31         \$23,965         0         \$0         21         \$2,071         1         \$3,359           LAFAYETTE         0         \$0         35         \$31,136         0         \$0         15         \$11,313         0         \$0           LAWRENCE         0         \$0         24         \$12,803         0         \$0         261         \$40,431         19         \$42,305           LEWIS         0         \$0         8         \$9,676         0         \$0         16         \$3,198         1         \$1,033	JOHNSON	0		26	\$28,416	0	\$0	16		3	\$11,455
LACLEDE       0       \$0       31       \$23,965       0       \$0       21       \$2,071       1       \$3,359         LAFAYETTE       0       \$0       35       \$31,136       0       \$0       15       \$11,313       0       \$0         LAWRENCE       0       \$0       24       \$12,803       0       \$0       261       \$40,431       19       \$42,305         LEWIS       0       \$0       8       \$9,676       0       \$0       16       \$3,198       1       \$1,033	KNOX	0	\$0	0				3			\$0
LAFAYETTE         0         \$0         35         \$31,136         0         \$0         15         \$11,313         0         \$0           LAWRENCE         0         \$0         24         \$12,803         0         \$0         261         \$40,431         19         \$42,305           LEWIS         0         \$0         8         \$9,676         0         \$0         16         \$3,198         1         \$1,033	LACLEDE	0		31	\$23,965	0		21	\$2,071	1	\$3,359
LEWIS 0 \$0 8 \$9,676 0 \$0 16 \$3,198 1 \$1,033	LAFAYETTE	0		35	\$31,136	0	\$0	15	\$11,313	0	\$0
	LAWRENCE	0	\$0	24	\$12,803	0	\$0	261	\$40,431	19	\$42,305
	LEWIS	0	\$0	8	\$9,676	0	\$0	16	\$3,198	1	\$1,033
	LINCOLN	0	\$0	59	\$49,607	0		23	\$3,179	1	\$738

	ODNIA	ODMA	CSTAR	CSTAR	CSTAR	CSTAR	DENTAL	DENTAL	FSD	FSD
	CRNA RECIPIENTS	CRNA PAYMENTS	PRIVATE RECIPIENTS	PRIVATE PAYMENTS	PUBLIC RECIPIENTS	PUBLIC PAYMENTS	SERVICES RECIPIENTS		CASE MGMT RECIPIENTS	PAYMENTS
LINN	0	\$0	17	\$17,386	0	\$0	12	\$3,400	1	\$6,551
LIVINGSTON	0	\$0	15	\$17,716	0	\$0	26	\$2,569	1	\$212
MCDONALD	0		23	\$19,106	0	\$0	123	\$14,107	0	\$0
MACON	0	\$0	16	\$12,387	0	\$0	2	\$150	0	\$0
MADISON	0	\$0	11	\$15,033	0	\$0	5	\$439	82	\$199,923
MARIES	0	\$0	11	\$16,079	0	\$0	6	\$1,059	4	\$11,725
MARION	0	\$0	52	\$43,253	0	\$0	12	\$8,548	0	\$0
MERCER	0	\$0	5	\$7,649	0	\$0	17	\$2,374	0	\$0
MILLER	0	\$0	17	\$17,731	0	\$0	25	\$4,974	0	\$0
MISSISSIPPI	0	\$0	16	\$23,560	0	\$0	93	\$9,370	0	\$0
MONITEAU	0	\$0	13	\$7,917	0	\$0	5	\$508	0	\$0
MONROE	0	\$0	2	\$686	0	\$0	4	\$714	0	\$0
MONTGOMERY	0	\$0	28	\$29,368	0	\$0	5	\$576	0	\$0
MORGAN	0		10	\$12,694	0	\$0	8	\$1,495	0	\$0
NEW MADRID	0	\$0	18	\$31,325	0	\$0	111	\$11,669	0	\$0
NEWTON	0	\$0	47	\$27,499	0	\$0	365	\$43,390	3	\$7,436
NODAWAY	0	\$0	7	\$2,075	0	\$0	48	\$8,185	0	\$0
OREGON	0	\$0	5	\$10,429	0	\$0	54	\$8,338	2	\$11,548
OSAGE	0	\$0	12	\$10,315	0	\$0	1	\$140	0	\$0
OZARK	0	\$0	2	\$5,173	0	\$0	16	\$2,547	1	\$2,261
PEMISCOT	0	\$0	39	\$40,804	0	\$0	184	\$23,754	0	\$0
PERRY	0	\$0	27	\$16,712	0	\$0	16	\$3,009	0	\$0
PETTIS	0	\$0	56	\$55,276	0	\$0	33	\$4,151	17	\$55,261
PHELPS	0	\$0	77	\$73,066	0	\$0	74	\$12,533	120	\$340,756
PIKE	0	\$0	18	\$15,788	0	\$0	13	\$1,134	0	\$0
PLATTE	0	\$0	33	\$36,272	0	\$0	25	\$4,703	1	\$10,049
POLK	0	\$0	25	\$25,229	0	\$0	50	\$3,608	137	\$490,730
PULASKI	0	\$0	33	\$45,851	0	\$0	17	\$3,703	70	\$395,068
PUTMAN	0	\$0	3	\$10,607	0	\$0	12	\$1,256	0	\$0
RALLS	0	\$0	6	\$1,066	0	\$0	5	\$1,633	0	\$0
RANDOLPH	0	\$0	36	\$51,247	0	\$0	9	\$985	2	\$1,990
RAY	0	\$0	23	\$13,209	0	\$0	9	\$2,475	1	\$8,920
REYNOLDS	0	\$0	3	\$7,024	0	\$0	42	\$4,475	43	\$122,403
RIPLEY	0	\$0	23	\$24,825	0	\$0	45	\$4,201	0	\$0
ST. CHARLES	0	\$0	179	\$290,559	0	\$0	34	\$7,077	17	\$47,693
ST. CLAIR	0	\$0	11	\$6,461	0	\$0	6	\$446	0	\$0
ST. FRANCOIS	0		95	\$93,888	0	\$0	95	\$9,083	40	\$151,184
STE.GENEVIEVE	0	\$0	17	\$20,836	0	\$0	11	\$683	0	\$0
ST. LOUIS COUNTY	0	\$0	578	\$490,414	0	\$0	444	\$49,272	250	\$719,725
SALINE	0	\$0	19	\$39,630	0	\$0	29	\$2,378	58	\$162,275
SCHUYLER	0	\$0	3	\$7,860	0	\$0	12	\$805	1	\$6,794
SCOTLAND	0		5	\$2,161	0	\$0	8	\$1,683	0	\$0
SCOTT	0	* -	54	\$65,417	0	\$0	209	\$21,687	0	\$0
SHANNON	0	\$0	3	\$3,261	0	\$0	20	\$4,634	0	\$0
SHELBY	0	· ·	8	\$11,813	0	\$0	0	\$0		\$0
STODDARD	0	\$0	31	\$20,822	0	\$0	83	\$9,252	2	\$17,955
STONE	0		15	\$9,557	0	\$0	125	\$16,598		\$31,174
SULLIVAN	0	* -	10	\$9,941	0	\$0	6	\$1,329	0	\$0
TANEY	0	* -	41	\$45,195	0	\$0	83	\$16,532	4	\$11,030
TEXAS	0	\$0	33	\$17,862	0	\$0	99	\$16,061	4	\$14,799
VERNON	0	* -	55	\$78,476		\$0	22	\$2,514	29	\$138,833
WARREN	0	· ·	39	\$29,073		\$0	6	\$2,511		\$0
WASHINGTON	0			\$38,712	0	\$0	29	\$5,121		\$0
WAYNE	0		17	\$4,526	0	\$0	54	\$8,199		\$0
WEBSTER	0	\$0	20	\$34,343	0	\$0	83	\$11,682		\$13,734
WORTH	0	* -	2	\$1,573	0	\$0	6	\$387	0	\$0
WRIGHT	0		20	\$21,495	0	\$0	50	\$4,637	0	\$0
ST. LOUIS CITY	0			\$499,733		\$0		\$57,516		\$27,313
INVALID COUNTY	0	\$0	13	\$10,794	0	\$0	22	\$3,004	2	\$20,312

	DISEASE MGMT	DISEASE MONT	DME	DME	EDEDT SERV	EPSDT SERV	LDODT DEE	EPSDT REF.	EPSDT	EPSDT
	TRAINING	TRAINING	SERVICES		SCREENINGS		_	SERVICES	TCM	TCM
	RECIPIENTS	PAYMENTS	RECIPIENTS		RECIPIENTS	PAYMENTS	RECIPIENTS	PAYMENTS	RECIPIENTS	PAYMENTS
STATE TOTAL	43	\$1,052	27,472	\$4,957,358	6,669	\$587,956	55,319	\$12,840,245	1,016	\$110,220
ADAIR	0	\$0	230	\$26,139	108	\$14,512	786	\$123,037	0	\$0
ANDREW	0	\$0	60	\$6,229	56	\$3,575	310	\$25,383	0	\$0
ATCHISON	0	\$0	26	\$7,902	20	\$1,504	68	\$5,631	0	\$0
AUDRAIN	0	\$0	152	\$18,207	6	\$1,322	131	\$68,836	1	\$110
BARRY	0	\$0	224	\$38,435	87	\$9,000	512	\$81,428	0	\$0
BARTON	0	\$0	89	\$14,880	39	\$5,105	283	\$50,611	0	\$0
BATES	0	\$0	98	\$14,344	0	\$0	58	\$26,938	0	\$0
BENTON	1	\$19	167	\$17,147	2	\$868	70	\$35,614	4	\$440
BOLLINGER	0	\$0	152	\$40,391	5	\$364	259	\$51,072	0	\$0
BOONE	0	\$0	461	\$126,633	47	\$6,209	546	\$308,053	7	\$770
BUCHANAN	2	\$39	571	\$87,442	545	\$34,146	2,744	\$336,086	7	\$770
BUTLER	0	\$0	580	\$64,743	3	\$250	1,073	\$220,693	0	\$0
CALDWELL	0	\$0	40	\$6,021	28	\$2,946	186	\$29,300	1	\$110
CALLAWAY	0	\$0	181	\$20,000	8	\$890	247	\$65,435	0	\$0
CAMDEN	0	\$0	199	\$29,817	16	\$2,357	144	\$115,075	0	\$0
CAPE GIRARDEAU	6	\$176	410	\$55,536	59	\$4,106	1,150	\$193,904	0	\$0
CARROLL	0	\$0	43	\$5,267	17	\$1,069	103	\$49,106		\$0
CARTER	0	\$0	113	\$8,810	1	\$151	243	\$37,471	0	\$0
CASS	0	\$0	215	\$38,481	22	\$1,522	396	\$140,231	47	\$5,170
CEDAR	1	\$12	103	\$13,996	2	\$255	41	\$3,868		\$0
CHARITON	0	\$0	54	\$5,974	1	-\$47	57	\$7,563	0	\$0
CHRISTIAN	0	\$0	267	\$82,301	457	\$29,597	2,018	\$373,159		\$0
CLARK	0	\$0	42	\$4,599	10	\$753	168	\$17,368		\$0
CLAY	0	\$0	419	\$75,321	49	\$4,533	486	\$302,514		\$6,160
CLINTON	0	\$0	65	\$12,164	49	\$3,178	378	\$62,589		\$220
COLE	0	\$0	255	\$59,360	11	\$745	263	\$99,888		\$0
COOPER	1	\$2	79	\$14,558	4	\$846	69	\$67,855		\$0
CRAWFORD	0	\$0	203	\$45,053	64	\$6,147	478	\$65,559		\$0
DADE	2	\$103	43	\$9,042	31	\$1,865		\$31,156		\$0
DALLAS	1	\$19	150	\$60,387	57	\$3,022	326	\$70,503		\$0
DAVIESS	0	\$0	53	\$20,322	16	\$1,809	180	\$16,506		\$0
DEKALB	0	\$0	60	\$8,823	33	\$2,148	178	\$19,453		\$220
DENT	0	\$0	172	\$23,736	7	\$921	295	\$39,914		\$0 \$0
DOUGLAS	0	\$0	132	\$15,394 \$73.497	30	\$1,959	345	\$35,261	0	\$0
DUNKLIN FRANKLIN	0	\$0 \$0	619 344	\$73,497 \$51,204	0 17	\$0 \$2,585	1,103 315	\$128,890 \$206,931	0	\$0
GASCONADE	0	\$0			1/			. ,	-	\$0
GENTRY	0	\$0 \$0	38	\$14,884	14	\$1,682	125	\$37,400 \$15,119		\$110
GREENE	4	\$250	1,248	\$304,053	1,483	\$1,082		\$1,115,998		\$440
GRUNDY	0	\$0		\$11,945	37	\$3.942		\$32,741		\$0
HARRISON	0	\$0	68	\$8,162	22	\$2,135		\$15,831	0	\$0
HENRY	4	\$42	170	\$16,492	1	\$2,133		\$24,281		\$110
HICKORY	2	\$30	85	\$7,861	18	\$2,090		\$23,492		\$110
HOLT	0	\$0	26	\$1,874	18	\$1,623	74	\$6,173		\$110
HOWARD	0	\$0		\$2,863	1	\$140		\$8,418		\$110
HOWELL	1	\$19		\$54,975	93	\$10,887	934	\$193,671		\$0
IRON	0	\$0	197	\$17,884	20	\$1,445		\$46,577		\$0
JACKSON	1	\$45	2,054	\$409,113	265	\$27,988		\$1,303,616		\$91,190
JASPER	1	ψ+3 \$1	812	\$139,248	829	\$78,984		\$437,343		\$550
JEFFERSON	0	\$0		\$152,843	28	\$1,806	•	\$260,783		\$330
JOHNSON	0	\$0		\$23,249	9	\$725		\$63,985		\$1,540
KNOX	0	\$0	35	\$3,161	13	\$1,792		\$8,776		\$0
LACLEDE	1	\$8	214	\$25,364	2	\$414	133	\$72,905		\$0
LAFAYETTE	1	\$8	155	\$18,598	4	\$303	190	\$68,430		\$880
LAWRENCE	0	\$0	221	\$36,012	198	\$13,556		\$197,481		\$0
LEWIS	0	\$0		\$8,456	10	\$1,033	-	\$15,569		\$0
LINCOLN	0	\$0			10			\$100,205		\$0

	DISEASE MONT	DISEASE MGMT	DME	DME	EDSDT SERV	EPSDT SERV	EDSDT REE	EPSDT REF.	EPSDT	EPSDT
	TRAINING	TRAINING	SERVICES	SERVICES	SCREENINGS		-	SERVICES	TCM	TCM
	RECIPIENTS	PAYMENTS	RECIPIENTS	PAYMENTS	RECIPIENTS	PAYMENTS	RECIPIENTS	PAYMENTS	RECIPIENTS	PAYMENTS
LINN	0	* -	68		0	\$0	65	\$15,507	0	\$0
LIVINGSTON	0	* -	101	\$8,360	44	\$6,662	182	\$21,562	0	\$0
MCDONALD	0		139	\$18,717	102	\$15,847	512	\$69,795	0	\$0
MACON	0		100	\$9,841	0	\$0	64	\$29,235	0	\$0
MADISON	0	T -	162	\$14,576	1	\$180	141	\$59,655	0	\$0
MARIES	0	T -	63	\$25,422	0	\$0	17	\$5,436	0	\$0
MARION	0	* -	317	\$33,488	0	\$0	134	\$83,628	0	\$0
MERCER	0		17	\$12,293	4	\$413	59	\$11,397	0	\$0
MILLER	0		176	+ -,	5	\$701	118	\$26,470		\$0
MISSISSIPPI	1	400	234	\$20,806	6	\$499	283	\$49,223	0	\$0
MONITEAU	0		63	+ -,	3	\$148	61	\$12,938	1	\$1,870
MONROE	0	* -	56	+-,	3	\$318	70	\$13,491	0	\$0 \$0
MONTGOMERY	0	* -	84	\$11,866 \$10,334	1	\$154	71	\$13,367	0	\$0 \$0
MORGAN NEW MADRID	0		196		1	\$61	79 511	\$37,918	0	\$0 \$0
NEWTON	0		306 297	\$33,362 \$47,386	26 287	\$1,576 \$32,806	511 1,360	\$89,013 \$197,337	0	\$0 \$0
NODAWAY	0					. ,	1,360	\$28.053	0	\$0 \$0
OREGON	0	* -	64 151	\$4,342 \$54,480	63 25	\$9,002 \$3,246	257	\$28,053 \$36,749	_	\$0 \$0
OSAGE	0		39		1	\$3,246 \$61	32	\$36,749	0	\$0 \$0
OZARK	0	* -	87	\$13,035	21	\$1,781	271	\$51,914	0	\$0 \$0
PEMISCOT	2		299	\$52,643	7	\$616	418	\$74,342	0	\$0 \$0
PERRY	0		76		0	\$0	100	\$35,048	0	\$0
PETTIS	1	\$19	294	\$54,997	18	\$1,412	307	\$63,200	11	\$990
PHELPS	0		305	\$46,978	1	\$61	312	\$103,233	1	\$110
PIKE	0		157	\$24,886	1	\$61	57	\$38,772	0	\$0
PLATTE	0		102	\$14,517	17	\$1,477	141	\$137,769	10	\$1,100
POLK	2		208	\$35,241	10	\$712	241	\$70,066	_	\$660
PULASKI	0		129	\$24,542	1	\$335	211	\$67,508	0	\$0
PUTMAN	0		44	\$4,411	9	\$1,060	104	\$11,324	0	\$0
RALLS	0		42		0	\$0	30	\$16,282	0	\$0
RANDOLPH	0		293	\$44,743	2	\$643	274	\$49,888	0	\$0
RAY	0		78	\$18,487	10	\$727	70	\$52,269	2	\$220
REYNOLDS	0	\$0	96	\$6,814	7	\$881	200	\$73,096	0	\$0
RIPLEY	0	\$0	262	\$20,472	1	\$175	435	\$69,979	0	\$0
ST. CHARLES	0	\$0	406	\$136,882	48	\$3,513	969	\$404,533	0	\$0
ST. CLAIR	1	\$17	66	\$4,792	0	\$0	20	\$2,533	0	\$0
ST. FRANCOIS	0	\$0	644	\$107,484	5	\$303	275	\$89,178	1	\$110
STE.GENEVIEVE	0	\$0	57	\$5,453	1	\$130	85	\$19,282	0	\$0
ST. LOUIS COUNTY	0	\$0	2,174	\$520,624	150	\$12,096	3,169	\$1,420,852	3	\$330
SALINE	0	¥ -		\$25,419	6	\$602	166	\$46,340	8	\$880
SCHUYLER	0	\$0	35	\$3,097	13	\$1,740	99	\$9,886	0	\$0
SCOTLAND	0	\$0	27	\$10,683	6	\$474	74	\$10,119	0	\$0
SCOTT	0	\$0	507	\$55,579	17	\$1,030	865	\$130,687	0	\$0
SHANNON	0	* -		\$14,676	12	\$1,430	212	\$31,699	0	\$0
SHELBY	0	\$0	54	\$3,942	1	\$61	43	\$5,943	0	\$0
STODDARD	2	·		\$51,749		\$273	607	\$90,176	0	\$0
STONE	0				87	\$8,333	512	\$103,311	0	\$0
SULLIVAN	0	T -		+-,		\$2,372	141	\$13,487	0	\$0
TANEY	1	\$19	347	. ,		\$32,547	1,177	\$162,905		\$0
TEXAS	1	\$20	227	\$39,871	47	\$5,461	376	\$61,612	0	\$0
VERNON	0	7 -		. ,		\$180	113	\$30,228		\$220
WARREN	0	* -				\$770	114	\$43,151	0	\$0
WASHINGTON	0				3	\$292	162	\$24,061	0	\$0
WAYNE	0	* -			7	\$739	307	\$47,890		\$0
WEBSTER	1	\$20	143			\$10,613	1,068	\$135,951	0	\$0
WORTH	0					\$121	13	\$1,782		\$0
WRIGHT	1	\$19		. ,		\$5,148	584	\$80,917		\$0
ST. LOUIS CITY	0				90	\$9,688	1,417	\$560,609		\$0
INVALID COUNTY	1	\$19	13	\$3,250	7	\$509	101	\$13,555	0	-\$5,610

	EARAH V	EARAH V	FED QUAL	FED QUAL	HOME	LIOME				
	FAMILY PLANNING	FAMILY PLANNING		HEALTH CLINIC		HOME HEALTH	HOSPICE	HOSPICE	ICF/MR	ICF/MR
	RECIPIENTS	PAYMENTS	RECIPIENTS	PAYMENTS	RECIPIENTS	PAYMENTS	RECIPIENTS	PAYMENTS	RECIPIENTS	
STATE TOTAL	19,310	\$1,924,302	23,273	\$6,875,049	806	\$381,035	1,968	\$7,977,397	342	\$7,047,081
ADAIR	105	\$8,889	396	\$127,554	13	\$1,255	2	\$7,410	0	\$0
ANDREW	49	\$2,193	127	\$25,218	4	\$2,442	11	\$29,602	0	\$0
ATCHISON	18	\$887	18	\$3,353	0	\$0	0	\$0	0	\$0
AUDRAIN	89	\$4,914	73	\$20,321	1	\$1,325	14	\$79,246	0	\$0
BARRY	143	\$15,736	300	\$88,234	2	\$747	19	\$83,734	0	\$0
BARTON	61	\$3,648	57	\$18,579	0	\$0	6	\$17,817	0	
BATES	68	\$4,335	32	\$8,233	1	\$312	7	\$25,426	0	T -
BENTON	73	\$6,301	46	\$10,254	0	\$0	9	\$43,673	0	\$0
BOLLINGER	66	\$6,143	172	\$51,063	1	\$983	2	\$7,309	0	\$0
BOONE	425	\$34,796	359	\$84,554	13	\$6,851	38	\$129,124	0	\$0
BUCHANAN	392	\$38,041	1,230	\$243,901	52	\$30,749	61	\$235,676	0	\$0
BUTLER	281	\$50,970	383	\$175,796	11	\$2,556	17	\$125,092	28	\$393,491
CALDWELL	33	\$4,831	123	\$49,674	2	\$730	6	\$13,827	0	\$0
CALLAWAY	148	\$13,398	49	\$22,429	4	\$1,513	14	\$75,888	0	T -
CAMDEN	132	\$11,809	108	\$28,441	4	\$1,714	11	\$77,780	0	
CAPE GIRARDEAU	305	\$33,665	613	\$187,219	13	\$3,738	21	\$66,939	0	¥ -
CARROLL	30	\$9,557	35	\$15,883	5	\$6,509	11	\$70,457	0	¥ -
CARTER	48	\$4,492	94	\$29,324	0	\$0	5	\$34,654	0	
CASS	271	\$24,857	37	\$8,016	11	\$4,419	37	\$114,421	0	
CEDAR	74	\$7,777	37	\$7,183	1	-\$518	1	\$2,978	0	
CHARITON	39	\$2,044	20	\$5,088	1	\$618	5	\$10,009	0	
CHRISTIAN	270	\$37,905	288	\$87,630	5	\$2,137	11	\$40,025	0	
CLARK	29	\$3,214	38	\$15,229	1	\$411	0	\$0	0	T -
CLAY	417	\$35,689	234	\$49,859	16	\$9,986	58	\$218,960	0	
CLINTON	65	\$8,613	49	\$11,371	0	\$0	10	\$61,008	0	¥ -
COLE	212	\$20,664	114	\$48,895	6	\$2,617	21	\$60,085	0	
COOPER	55	\$3,107	22	\$5,629	1	\$1,415	6	\$30,181	0	
CRAWFORD	120	\$11,416	41	\$9,465	7	\$2,582	0	\$0		
DADE	43	\$4,730	18	\$7,149	1	\$312	4	\$6,400		T -
DALLAS	75	\$11,346	81	\$34,825	1	\$156	9	\$42,907	0	
DAVIESS	30	\$2,909	34	\$10,140	1	\$78	5	\$18,473	<b>.</b>	* -
DEKALB	26	\$2,030	45	\$9,600	3	\$1,646	5	\$24,752	0	¥ -
DENT	94	\$12,376	18	\$6,318	7	\$2,200	2	\$6,611	0	¥ -
DOUGLAS	71	\$6,407	287	\$75,006	2	\$6,361	10	\$45,164		¥ -
DUNKLIN	227	\$38,413	275	\$111,193	19	\$6,605	18	\$79,688	<b>.</b>	T -
FRANKLIN	371	\$19,207	177	\$39,174	14	\$5,182	26	\$78,397		T -
GASCONADE	47	\$9,641	5	\$621		\$723		+ ,		Ψΰ
GENTRY	26	\$2,041	20	\$2,436		\$390		\$20,465		
GREENE	952	\$115,663	2,554	\$738,039		\$12,488		\$400,685	1	
GRUNDY	40	\$10,400	23	\$4,988		\$234		\$14,509		
HARRISON	41	\$2,572	19	\$4,294		\$0		\$10,967		
HENRY	105	\$8,155	92	\$29,148		\$3,443	17	\$36,310		
HICKORY	43	\$4,043	151	\$30,474	1	\$234	8	\$45,777		
HOLT HOWARD	12 37	\$1,251 \$2,591	39	\$9,305 \$1,736		\$42 \$156	0	\$0 \$0,236		
			9					\$8,336		
HOWELL IRON	256 59	\$19,126 \$10,393	477 88	\$132,956 \$27,661	11	\$6,101 \$1,453	7	\$25,051 \$29,493	1	
JACKSON JASPER	2,030 558	\$210,761 \$69,779	3,265 631	\$1,239,898 \$203,080		\$50,900 \$7,241	242 30	\$915,499 \$180,207		
JEFFERSON	636	\$38,366	340	\$203,080 \$116,827	24	\$12,129		\$180,297 \$164,146		
JOHNSON	123	\$38,300	340	\$116,827		\$12,129		\$164,146		
KNOX	123	\$9,094 \$843	64	\$7,625 \$15,104		\$398 \$0		\$74,904 \$0		
LACLEDE	155	\$9,555	101	\$15,104		\$2,808	19	\$80,864		
LAFAYETTE	101	\$9,626	84	\$24,776		\$2,000 \$1,448		\$144,925		
LAWRENCE	189	\$30,178	123	\$19,343 \$41,928		\$2,631	17	\$52,220		
LEWIS		\$30,178 \$4,965	40	\$41,928 \$13,786						
LINCOLN	44 170					\$1,056 \$2,570		\$4,231 \$25,469		
LINCOLN	170	\$12,595	116	\$25,161	7	\$3,579	11	\$25,468	0	\$0

	FAMILY	FAMILY	FED QUAL	FED QUAL	HOME	HOME				
	PLANNING	PLANNING		HEALTH CLINIC		HEALTH	HOSPICE	HOSPICE	ICF/MR	ICF/MR
	RECIPIENTS	PAYMENTS	RECIPIENTS	PAYMENTS	RECIPIENTS	PAYMENTS	RECIPIENTS	PAYMENTS	RECIPIENTS	PAYMENTS
LINN	56	\$3,239	26	\$4,455	2	\$568	4	\$31,679	0	\$0
LIVINGSTON	64	\$7,623	54	\$10,637	0	\$0	9	\$42,684	0	\$0
MCDONALD	104	\$9,690	278	\$78,496	3	\$2,479	5	\$18,050		\$0
MACON	51	\$5,041	48	\$15,200	2	\$164	11	\$102,266		\$0
MADISON	51	\$4,884	16	\$5,354	8	\$3,386	8	\$39,050		\$0
MARIES	27	\$1,485	13	\$3,861	0	\$0	0	\$0	0	\$0
MARION	119	\$17,950	24	\$3,376	2	\$750	10	\$24,482	0	\$0
MERCER	12	\$1,090	14	\$2,222	0	\$0	1	\$141	0	\$0
MILLER	97	\$6,459	46	\$16,210	3	\$1,376	19	\$61,386	<b>.</b>	\$0
MISSISSIPPI	114	\$12,714	88	\$40,011	9	\$3,841	6	\$13,927	0	\$0
MONITEAU	42	\$1,742	20	\$12,922	2	\$623	16	\$55,155		\$0
MONROE	29	\$1,633	8	\$2,430	1	\$390	5	\$14,883	<b>.</b>	\$0
MONTGOMERY	48	\$3,937	14	\$3,627	2	\$490	10	\$38,634	0	\$0
MORGAN	69	\$2,954	54	\$8,876	3	\$857	18	\$84,055	<b>.</b>	\$0
NEW MADRID	155	\$13,823	151	\$65,462	9	\$2,585	6	\$16,344	<b>.</b>	\$0
NEWTON	223	\$22,220	211	\$83,508	4	\$479	29	\$109,318	<b>.</b>	\$0
NODAWAY	52	\$11,811	38	\$11,204	1	\$468	17	\$34,379		\$0
OREGON	79	\$4,778	94	\$18,668	3	\$2,232	8	\$24,132		\$0
OSAGE	25	\$1,877	12	\$5,558	2	\$723	7	\$8,807	0	\$0
OZARK	37	\$6,292	111	\$30,236	1	\$159	15	\$109,045		\$0
PEMISCOT	128	\$28,537	147	\$68,326	10	\$5,407	3	\$13,921	0	\$0
PERRY	52	\$4,131	32	\$11,381	2	\$1,883	5	\$18,082	0	\$0
PETTIS	184	\$16,468	103	\$18,715	1	\$312	21	\$90,948		\$0
PHELPS	163	\$9,994	42	\$10,003	8	\$3,375	4	\$5,248	0	\$0
PIKE	56	\$3,049	8	\$1,750	0	\$0	2	\$6,167	0	\$0
PLATTE	128	\$8,138	45	\$8,590	1	\$598	20	\$55,105		\$0
POLK	106	\$7,712	44	\$9,115	2	\$617	12	\$52,516		\$0
PULASKI	118	\$8,798	75	\$13,192	5	\$1,013	11	\$33,941	0	\$0
PUTMAN	18	\$2,664	33	\$6,962	1	\$156	2	\$3,503		\$0
RALLS	25	\$914	7	\$5,047	1	\$1,935	2	\$10,824	0	\$0
RANDOLPH	115	\$10,918	43	\$9,692	4	\$1,286	21	\$238,464	<b>.</b>	\$0
RAY	59	\$6,151	25	\$6,899	2	\$1,285	20	\$80,223		\$0
REYNOLDS	48	\$4,951	109	\$44,320	2	\$857	1	\$1,787	0	\$0
RIPLEY	103	\$24,268	120	\$43,523	8	\$4,843	0	\$0		\$0
ST. CHARLES	518	\$41,691	345	\$80,180	19	\$8,643	30	\$77,929	ł	\$1,159,589
ST. CLAIR	52	\$2,701	39	\$11,521	1	\$1,287	8	\$34,050	<b>.</b>	\$0
ST. FRANCOIS	331	\$24,907	95	\$26,671	27	\$12,981	37	\$159,241		\$0
STE.GENEVIEVE	77	\$5,709	16			\$535	3	\$9,383		\$0
ST. LOUIS COUNTY	2,068	\$173,726	1,092	\$233,169		\$32,585		\$937,799		
SALINE	79	\$4,517	41	\$14,688		\$156	13	\$42,602	<u> </u>	
SCHUYLER	32	\$2,353	59	\$14,922		\$0		\$0	<b>.</b>	\$0
SCOTLAND	23	\$2,440	42	\$13,638		\$0		\$0		\$0
SCOTT	280	\$24,637	482	\$194,762		\$2,292	13	\$63,865		\$375,210
SHANNON	69	\$4,893	99	\$37,484		\$0	1	\$304		\$0
SHELBY	20	\$1,167	9	\$2,231	0	\$0	5	\$61,338		\$0
STODDARD	193	\$35,479	259	\$85,821	5	\$2,588	16	\$56,865		\$0
STONE	101	\$8,300	252	\$71,663	3	\$1,247	11	\$39,531		\$0
SULLIVAN	25	\$1,681	75	\$16,180		\$623	0	\$0		\$0
TANEY	198	\$29,545	585	\$173,328		\$4,999	24	\$85,646		\$0
TEXAS	142	\$11,577	121	\$35,292		\$3,184	7	\$39,280		\$0
VERNON	83	\$2,420	10	\$3,741	1	\$121	14	\$149,822		\$0
WARREN	103	\$6,067	117	\$23,187	4	\$2,649	6	\$17,645		\$0
WASHINGTON	153	\$7,353	93	\$12,055		\$4,650	11	\$48,315	1	\$0
WAYNE	102	\$33,444	108	\$35,903		\$531	2	\$2,291	1	\$0
WEBSTER	126	\$19,829	433	\$115,272		\$78	7	\$43,028	1	\$0
WORTH	7	\$321	5	\$1,848		\$0	1	\$2,833		\$0
WRIGHT	119	\$18,774	289	\$86,964		\$3,502	11	\$70,609		\$0
ST. LOUIS CITY	995	\$88,992	2,100	\$466,448		\$37,703	80	\$370,079		\$54,074
INVALID COUNTY	61	\$4,897	51	\$13,331	2	\$464	0	\$0	0	\$0

	INDEPENDENT	INDEPENDENT	INPATIENT	INPATIENT	LAB & X-RAY	LAB & X-RAY	MANAGED	MANAGED	MENTAL	MENTAL
		LIVING WAIVER	HOSPITAL	HOSPITAL	SERVICES	SERVICES	CARE	CARE	HOSPITAL	HOSPITAL
	RECIPIENTS	PAYMENTS	RECIPIENTS	PAYMENTS	RECIPIENTS	PAYMENTS	RECIPIENTS	PAYMENTS	RECIPIENTS	PAYMENTS
STATE TOTAL	129	\$119,068	7,630	\$44,388,807	33,056	\$2,907,404	565,015	\$114,130,216	1	\$13,851
ADAIR	0	\$0	41	\$189,308	353	\$21,810	106	\$88,701	C	
ANDREW	0	\$0	20	\$56,151	60	\$9,085	15	\$11,491	C	
ATCHISON	0	\$0	9	\$51,128	10	\$286	5	\$2,955	C	\$0
AUDRAIN	0	\$0	21	\$33,880	119	\$6,043	3,554	\$758,588	C	\$0
BARRY	0	\$0	78	\$316,674	271	\$23,366	18	\$10,001	C	
BARTON	0	\$0	17	\$69,836	87	\$6,123	25	\$14,616	C	
BATES	1	\$626	6	\$14,419	62	\$11,860	2,273	\$419,033	C	
BENTON	0	\$0	15	\$139,392	120	\$7,603	2,647	\$457,363	C	\$0
BOLLINGER	0	\$0	23	\$127,749	249	\$16,289	28	\$21,349	C	\$0
BOONE	4	\$6,416	116	\$844,568	353	\$22,421	17,491	\$3,356,875	C	
BUCHANAN	2	\$1,458	292	\$1,561,913	643	\$48,535	177	\$126,538	C	
BUTLER	0	\$0	149	\$656,972	1,513	\$79,594	76	\$50,433	C	
CALDWELL	1	\$2,907	19	\$100,843	34	\$3,718	39	\$18,009	C	
CALLAWAY	0	\$0	39	\$217,321	179	\$12,166	5,597	\$1,017,662	. C	
CAMDEN	0	\$0	14	\$57,593	175	\$19,394	5,843	\$1,020,077	C	\$0
CAPE GIRARDEAU	4	\$2,962	134	\$663,435	942	\$87,611	139	\$98,888	C	
CARROLL	0	\$0	16	\$74,494	35	\$2,233	34	\$20,014	· C	· ·
CARTER	0	\$0	18	\$95,600	172	\$9,078	8	\$5,108	C	
CASS	6	\$3,718	51	\$340,083	250	\$19,417	11,572	\$2,279,345	C	
CEDAR	0	\$0	22	\$95,646	71	\$6,600	2,423	\$419,580	C	
CHARITON	0	\$0	8	\$104,602	58	\$2,456	964	\$168,684	. 0	
CHRISTIAN	0	\$0	118	\$472,642	514	\$48,579	72	\$40,038	C	
CLARK	0	\$0	13	\$75,329	20	\$839	23	\$15,987	C	
CLAY	2	\$1,131	119	\$762,711	397	\$31,218	22,738	\$4,523,562	2	+ -
CLINTON	0	\$0	31	\$141,372	89	\$5,756	71	\$43,485	C	· ·
COLE	0	\$0	40	\$437,418	296	\$19,785	9,008	\$1,786,290	C	
COOPER	1	\$1,142	13	\$77,491	61	\$3,240	2,195	\$428,917	C	
CRAWFORD	1	\$100	63	\$489,108	210	\$19,404	165	\$92,949	C	
DADE	0	\$0	17	\$53,093	49	\$5,495	27	\$21,621	C	
DALLAS	0	\$0	46	\$140,365	121	\$8,362	62	\$36,206	C	
DAVIESS	0	\$0	18	\$114,381	25	\$2,245	30	\$10,019	C	
DEKALB	0	\$0	18	\$95,856	36	\$4,591	18	\$15,915		
DENT	1	\$83	38	\$117,127	90	\$13,612	54	\$31,017		· ·
DOUGLAS	1	\$759	26	\$67,148	171	\$12,647	11	\$530		
DUNKLIN	3	\$967	124	\$615,943	1,123	\$88,389		\$21,146		
FRANKLIN	2	\$1,074	70	\$302,766	446	\$30,398		\$2,797,012		
GASCONADE	0	ΨΟ				\$5,698				Ψ
GENTRY	0	\$0	13	\$53,157	22	\$1,485		\$3,117		
GREENE	3	\$2,059	635	\$2,466,629	2,327	\$234,902		\$291,153		
GRUNDY	0	\$0	30		23	\$3,788		\$30,408		
HARRISON	0	\$0	24	\$80,244	29	\$1,671		\$19,430		<u> </u>
HENRY	0	\$0	28	\$218,154	79	\$7,717	•	\$642,406		
HICKORY	0	\$0	15		89	\$6,871	28	\$33,495		· ·
HOLT	0	\$0	8		21	\$1,297		\$3,036		· ·
HOWARD	0	\$0	11	\$140,328	26	\$1,568		\$238,417		· ·
HOWELL	1	\$658	101	\$422,227	390	\$34,254		\$41,729		·
IRON	1	\$57	30	\$120,730		\$33,528		\$92,335		+ -
JACKSON	20	\$21,291	860	\$6,757,623	2,161	\$205,139	,	\$19,421,409		+ -,
JASPER	0	\$0	342	\$1,479,446	742	\$73,130		\$75,212		+ -
JEFFERSON	1	\$201	177	\$1,082,078		\$95,487	•	\$5,436,880		
JOHNSON	1	\$4,686	22	\$120,540		\$7,469				
KNOX	0	\$0	11	\$17,699	45	\$2,182		\$1,110		
LACLEDE	1	\$377	46	\$188,051	126	\$22,477		\$1,372,405		·
LAFAYETTE	0	\$0	29		156	\$10,372		\$851,383		
LAWRENCE	0	\$0	80		287	\$28,913		\$27,829		
LEWIS	0	\$0		\$58,452	60	\$4,020		\$13,265		
LINCOLN	1	\$585	47	\$378,819	296	\$19,439	7,491	\$1,615,617	C	\$0

							ī			
	INDEPENDENT	INDEPENDENT	INPATIENT HOSPITAL	INPATIENT	LAB & X-RAY SERVICES	LAB & X-RAY	MANAGED	MANAGED	MENTAL	MENTAL
	LIVING WAIVER RECIPIENTS	PAYMENTS	RECIPIENTS	HOSPITAL PAYMENTS	RECIPIENTS	SERVICES PAYMENTS	CARE RECIPIENTS	CARE PAYMENTS	HOSPITAL RECIPIENTS	HOSPITAL PAYMENTS
LINN	0	\$0	12	\$225,310	78	\$10,232	1,691	\$314,807		
LIVINGSTON	0	\$0	24	\$181,532	31	\$2,011	51	\$42,693	0	
MCDONALD	0	\$0	55	\$248,918	166	\$13,616	30	\$23,399		
MACON	0	\$0	6	\$27,866	70	\$2,599	2,073	\$388,442		
MADISON	0	\$0	21	\$232,195	180	\$13,237	2,330	\$447,015		
MARIES	0	\$0	7	\$16,522	42	\$2,912	962	\$187,885		
MARION	0	\$0	24	\$137,132	97	\$9,410	4,680	\$945,586	0	
MERCER	0	\$0	4	\$37,253	9	\$524	4	\$4,902	. 0	
MILLER	1	\$3,798	18	\$118,181	150	\$10,133	4,142	\$876,698	0	
MISSISSIPPI	0	\$0	43	\$167,698	228	\$22,176	13	\$13,155	0	
MONITEAU	0	\$0	10	\$43,000	47	\$3,391	1,838	\$337,024	. 0	
MONROE	0	\$0	4	\$67,349	33	\$1,584	1,181	\$234,759	0	
MONTGOMERY	1	\$135	9	\$82,075	65	\$3,154	1,769	\$336,775	0	
MORGAN	0	\$0	9	\$33,010	129	\$8,491	3,348	\$672,080	0	
NEW MADRID	0	\$0	52	\$299,399	279	\$32,087	26	\$11,115	0	
NEWTON	1	\$568	109	\$375,382	266	\$20,517	38	\$18,725	0	
NODAWAY	0	\$0	27	\$166,049	39	\$2,984	13	\$4,118	0	
OREGON	2	\$702	26	\$121,826	107	\$9,084	9	\$8,761	0	
OSAGE	0	\$0	9	\$28,905	50	\$2,670	1,015	\$186,081	0	
OZARK	0	\$0	22	\$66,438	96	\$7,970	4	\$2,868	0	
PEMISCOT	0	\$0	67	\$241,816	432	\$42,935	13	\$8,878	0	
PERRY	1	\$114	10	\$67,679	50	\$5,612	2,356	\$503,766	0	\$0
PETTIS	1	\$346	44	\$199,767	392	\$16,576	7,854	\$1,524,915	0	\$0
PHELPS	0	\$0	37	\$238,382	114	\$9,619	6,420	\$1,240,986	0	\$0
PIKE	0	\$0	13	\$135,956	50	\$3,333	2,513	\$591,025	0	\$0
PLATTE	0	\$0	38	\$294,766	124	\$8,341	6,813	\$1,427,412	. 0	\$0
POLK	0	\$0	34	\$257,817	171	\$12,003	5,123	\$889,367	0	\$0
PULASKI	0	\$0	27	\$176,057	88	\$12,782	5,465	\$1,014,141	0	\$0
PUTMAN	1	\$895	7	\$154,350	31	\$3,168	12	\$11,163	0	T -
RALLS	0	\$0	2	\$7,000	22	\$632	1,029	\$142,495	0	\$0
RANDOLPH	1	\$1,351	26	\$177,885	306	\$10,916	4,186	\$724,072	. 0	T -
RAY	0	\$0	21	\$65,634	72	\$4,390	2,815	\$571,650	0	
REYNOLDS	0	\$0	13	\$113,335	106	\$8,683	19	\$7,225	0	¥ -
RIPLEY	0	\$0	50	\$364,367	498	\$25,693	13	\$8,274	. 0	
ST. CHARLES	13	\$14,542	128	\$850,283	472	\$55,207	23,844	\$5,310,230	0	
ST. CLAIR	0	\$0	10	\$20,499	29	\$3,624	1,432	\$265,730	0	
ST. FRANCOIS	3	\$309	87	\$504,136	664	\$79,949	10,919	\$2,140,529	0	
STE.GENEVIEVE	0		7	\$48,514						
ST. LOUIS COUNTY	23	\$26,230	683	\$4,717,374	3,307	\$313,501	108,224	\$22,937,655		7.
SALINE	0	\$0	20	\$176,327	172	\$10,435	· ·	\$673,221		T -
SCHUYLER	0	\$0	3	-\$2,000	49	\$1,789		\$805		
SCOTLAND	0	\$0	1	\$8,274	15			\$28,589	1	
SCOTT	2	\$1,855	111	\$593,678	677	\$68,539		\$39,675		¥ -
SHANNON	0	\$0	28	\$135,013	63		15	\$10,418		
SHELBY	0	\$0	3	\$18,299	16	. ,	945	\$172,112		
STODDARD	2	\$1,105	68	\$356,858		\$40,087	43	\$20,863		
STONE	0	\$0	53	\$261,694	152	\$16,424	33	\$19,953		
SULLIVAN	0	\$0	10	\$9,483	87	\$5,321	22	\$16,785		
TANEY	0	\$0	134	\$468,835	327	\$26,962		\$72,565		
TEXAS	1	\$506	55	\$155,089	136	\$10,877	50	\$30,276		
VERNON	2	\$1,506	34	\$177,159		\$9,966		\$652,027		
WARREN	1	\$550	36	\$209,173	112	\$9,052	4,575	\$995,402		T -
WASHINGTON	4	\$393	40	\$227,357	320	\$41,010	· · · · · · · · · · · · · · · · · · ·	\$1,101,366		¥ -
WAYNE	0	\$0	26	\$99,625	419	\$30,267	31	\$18,846		¥ -
WEBSTER	0	\$0	70	\$219,159	251	\$24,887	53	\$49,296		
WORTH	0	\$0	3	\$15,367	7	\$639		\$3,740		
WRIGHT	0	\$0	41	\$119,433	240	\$29,836		\$28,962		
ST. LOUIS CITY	10		676	\$5,332,241	2,448			\$13,657,886		
INVALID COUNTY	1	\$325	20	\$125,040	70	\$7,373	306	-\$127,722	. 0	\$0

	MENTAL HOSPITAL TCM	MENTAL HOSPITAL TCM	MR/DD WAIVER	MR/DD WAIVER	NON-EMERG. TRANSPORT.	NON-EMERG. TRANSPORT.	NON-PART. PROVIDERS	NON-PART. PROVIDERS
	RECIPIENTS	PAYMENTS	RECIPIENTS		RECIPIENTS	PAYMENTS	RECIPIENTS	
STATE TOTAL	14,850	\$5,336,132	10,150	\$62,674,800	947,591	\$3,122,060	49	\$2,903
ADAIR	229	\$72,222	136	\$756,205	4,032	\$18,963	0	\$0
ANDREW	20	\$5,944	7	\$16,113	1,752	\$7,216	0	\$0
ATCHISON	10	\$3,059	7	\$47,280	699	\$3,781	0	\$0
AUDRAIN	19	\$2,726	67	\$367,446	4,120	\$15,760	0	\$0
BARRY	88	\$28,868	44	\$181,919	7,149	\$29,281	0	\$0
BARTON	26	\$8,467	12	\$39,639	2,403	\$10,323	0	\$0
BATES	34	\$7,445	25	\$200,990	2,657	\$11,143	0	\$0
BENTON	4	\$2,436	25	\$149,840	3,416	\$15,811	0	\$0
BOLLINGER	3	\$915	13	\$29,347	2,773	\$13,796	0	\$0
BOONE	868	\$251,265	485	\$3,280,090	19,286	\$64,802	0	\$0
BUCHANAN	308	\$88,318	216	\$1,486,554	16,905	\$71,705	0	\$0
BUTLER	2	\$570	109	\$613,040	11,747	\$60,511	0	
CALDWELL	18	\$3,862	3	\$18,965	1,359	\$5,084		\$0
CALLAWAY	137	\$46,317	87	\$676,902	6,264	\$21,110		\$0
CAMDEN	194	\$40,463	103	\$322,111	6,337	\$19,536		\$0
CAPE GIRARDEAU	302	\$83,739	140	\$784,502	11,345	\$49,152	1	\$15
CARROLL	0	\$0	16	\$81,879	1,353	\$6,654		\$0
CARTER	0	\$0	3	-\$21	1,674	\$8,878		
CASS	183	\$54,697	115	\$535,876	12,085	\$20,348		\$0
CEDAR	50	\$15,984	36	\$160,034	2,892	\$12,016		\$0
CHARITON	27	\$10,256	17	\$24,199	1,186	\$5,679		\$0
CHRISTIAN	245	\$86,711	78	\$24,199	11,323	\$37,393		\$0
		. ,		+ -,	,			
CLARK CLAY	17	\$2,436	3	\$9,670	1,145	\$4,304		\$0
	597	\$217,771	355	\$2,001,737	23,336	\$38,900		
CLINTON	74	\$20,287	33	\$150,067	2,472	\$8,671	0	\$0
COLE	193	\$64,821	111	\$636,918	9,879	\$31,348		· ·
COOPER	119	\$46,049	89	\$506,928	2,518	\$10,048		\$0
CRAWFORD	40	\$10,912	3	\$2,552	5,389	\$24,339		\$0
DADE	16	\$3,984	4	\$8,626	1,388	\$5,701	0	
DALLAS	4	\$1,174	13	\$40,392	3,236	\$15,922	0	\$0
DAVIESS	9	\$3,482	3	\$10,196	1,437	\$5,123		\$0
DEKALB	24	\$5,746	13	\$65,853	1,286	\$6,527	3	
DENT	88	\$27,467	48	\$218,546	3,575	\$18,168		\$7
DOUGLAS	4	\$579	15	\$91,485	2,999	\$13,246		
DUNKLIN	1	\$60	42	\$155,482	10,816	\$56,215		\$0
FRANKLIN	371	\$130,404	159	\$662,190	14,009	\$31,797	2	\$461
GASCONADE	42	\$10,019	17	\$34,212	2,179			
GENTRY	107	\$30,871	95	\$644,542	1,049	\$5,347	0	\$0
GREENE	1,165	\$455,515	655	\$4,709,680	45,517	\$194,315	1	\$21
GRUNDY	36	\$5,892	11	\$47,459	1,796	\$9,400	0	\$0
HARRISON	52	\$17,323	39	\$195,087	1,685	\$7,701	2	\$49
HENRY	46	\$13,369	27	\$178,011	4,191	\$19,203	0	\$0
HICKORY	5	\$776	11	\$50,815	1,631	\$7,883	0	\$0
HOLT	5	\$1,236	0	\$0	623	\$2,888	0	\$0
HOWARD	95	\$26,530	95	\$703,012	1,514	\$6,704	0	\$0
HOWELL	212	\$77,873	97	\$637,125	9,881	\$47,483	1	\$31
IRON	50	\$14,705	33	\$107,681	2,723	\$16,722	0	\$0
JACKSON	1,776	\$831,857		\$7,254,335	122,663	\$224,638		\$5
JASPER	584	\$265,482		\$1,626,068	23,716	\$91,362		
JEFFERSON	490	\$188,276		\$1,612,487	27,141	\$63,251		
JOHNSON	143	\$53,332		\$516,928		\$10,709		
KNOX	18	\$6,385		\$1,838		\$3,056		
LACLEDE	59	\$18,991	36	\$167,301	7,773	\$28,037		\$0
LAFAYETTE	183	\$50,596		\$924,723	4,943	\$20,037 \$11,589		
LAWRENCE	124	\$39,589		\$105,694	7,684	\$28,405		
LEWIS	16 202	\$4,864 \$101,315		\$8,573 \$771,744	1,334 8,300	\$6,334 \$28,611		

	MENTAL HOSPITAL TCM	MENTAL HOSPITAL TCM	MR/DD WAIVER	MR/DD WAIVER	NON-EMERG. TRANSPORT.	NON-EMERG. TRANSPORT.	NON-PART. PROVIDERS	NON-PART. PROVIDERS
	RECIPIENTS	PAYMENTS	RECIPIENTS		RECIPIENTS	PAYMENTS	RECIPIENTS	PAYMENTS
LINN	47	\$7,586	10	\$12,810		\$8,912	0	\$0
LIVINGSTON	74	\$16,822	21	\$76,886	2,205	\$12,505	0	\$0
MCDONALD	39	\$17,721	24	\$151,989	5,222	\$17,100	0	\$0
MACON	57	\$17,816	33	\$68,925	2,332	\$9,155	0	\$0
MADISON	80	\$34,016	47	\$406,228	3,000	\$14,506	0	\$0
MARIES	15	\$2,367	4	\$3,646	1,221	\$5,339	0	\$0
MARION	191	\$71,461	119	\$531,863	5,818	\$28,162	0	\$0
MERCER	5	\$674	2	\$927	526	\$2,482	1	\$7
MILLER	90	\$32,443	30	\$42,145	4,742	\$18,140	0	\$0
MISSISSIPPI	43	\$15,438	13	\$82,740	3,836	\$19,841	0	\$0
MONITEAU	31	\$13,988	18	\$143,086	2,025	\$6,854	0	\$0
MONROE	39	\$16,078	22	\$79,930	1,370	\$5,525	0	\$0
MONTGOMERY	7	\$511	17	\$56,799	2,088	\$9,101	0	\$0
MORGAN	84	\$24,780	47	\$224,813	3,974	\$16,959	0	\$0
NEW MADRID	50	\$19,716	7	\$59,833	4,907	\$26,373	0	\$0
NEWTON	147	\$55,773	62	\$275,871	10,173	\$38,515	2	\$71
NODAWAY	59	\$18,516	41	\$215,342	1,944	\$9,296	0	\$0
OREGON	17	\$6,565	56	\$494,385	2,963	\$15,482	0	\$0
OSAGE	42	\$12,658	16	\$30,693	1,149	\$4,625	0	\$0
OZARK	22	\$6,244	4	\$2,913	2,170	\$9,666	0	\$0
PEMISCOT	22	\$8,847	2	\$3,653	6,406	\$32,349	0	\$0
PERRY	98	\$36,323	55	\$375,636	2,754	\$11,126	0	\$0
PETTIS	7	\$1,279	129	\$774,809	9,098	\$31,888	0	\$0
PHELPS	265	\$99,576	203	\$992,259	7,584	\$29,875	0	\$0
PIKE	139	\$57,313	75	\$403,943	2,937	\$11,628	0	\$0
PLATTE	11	\$4,182	121	\$465,948	7,033	\$11,429	0	\$0
POLK	149	\$52,713	91	\$638,110	6,092	\$23,466	0	\$0
PULASKI	88	\$22,075	18	\$65,868	6,045	\$20,028	0	\$0
PUTMAN	14	\$3,361	1	\$6,382	782	\$3,621	0	\$0
RALLS	40	\$18,343	26	\$100,649	1,195	\$5,314	0	\$0
RANDOLPH	154	\$53,387	69	\$141,164	5,125	\$23,081	0	\$0
RAY	60	\$21,738	56	\$245,164	3,227	\$6,818	0	\$0
REYNOLDS	1	\$86	8	\$33,315	1,515	\$8,500	0	\$0
RIPLEY	1	\$307	17	\$101,409	4,304	\$23,134	1	\$7
ST. CHARLES	724	\$301,977	612	\$4,070,195	25,418	\$54,277	0	\$0
ST. CLAIR	5	\$2,004	1	\$399	1,776	\$7,980	0	\$0
ST. FRANCOIS	154	\$56,908	84	\$237,919	14,034	\$64,233	0	\$0
STE.GENEVIEVE	74	\$15,614	37	\$138,313	2,597	\$9,166	0	\$0
ST. LOUIS COUNTY	107	\$46,477		\$7,922,274		\$285,579	6	\$761
SALINE	14	\$1,711	165	\$1,571,167	4,257	\$17,080	0	\$0
SCHUYLER	16	\$3,370	7	\$12,332	811	\$3,402	0	\$0
SCOTLAND	11	\$4,234	2	\$815	701	\$2,502	1	\$10
SCOTT	163	\$54,440	82	\$827,631	10,012	\$48,312	0	\$0
SHANNON	16	\$7,266	6	\$45,802	2,142	\$10,870	0	\$0
SHELBY	39	\$7,448	10	\$9,178	1,060	\$3,609	0	\$0
STODDARD	142	\$37,278	98	\$508,378	6,624	\$34,749	0	\$0
STONE	30	\$8,225	8	\$7,900	4,626	\$18,668	0	\$0
SULLIVAN	24	\$7,906	10	\$25,547	1,277	\$6,377	0	\$0
TANEY	122	\$36,969	44	\$139,686	10,200	\$37,152	0	\$0
TEXAS	73	\$26,847	35	\$161,041	5,052	\$23,634	0	\$0
VERNON	135	\$51,674		\$2,109,359		\$17,581	3	\$27
WARREN	134	\$42,526		\$655,606		\$14,276		\$0
WASHINGTON	102	\$19,277		\$165,509		\$29,997	1	\$15
WAYNE	40			\$69,284		\$19,402	0	\$0
WEBSTER	106			\$149,497	6,259	\$22,998		\$0
WORTH	3			\$238		\$1,173		\$0
WRIGHT	25	\$7,283	16	\$88,622	5,057	\$23,327	0	\$0
		. ,		\$675,995		\$242,610	13	
ST. LOUIS CITY	590	Φ100,000	192	φ013,993	11,002	Ψ2 <del>4</del> 2,010	13	Ψ323

	NURSE	NURSE PRACTITIONER	NURSING FACILITY	NURSING FACILITY	OPTOMETRIC SERVICES	OPTOMETRIC SERVICES	OUTPATIENT HOSPITAL	OUTPATIENT HOSPITAL	PERSONAL	PERSONAL CARE
	RECIPIENTS	PAYMENTS	RECIPIENTS	PAYMENTS	RECIPIENTS	PAYMENTS	RECIPIENTS		RECIPIENTS	-
STATE TOTAL	207	\$10,997	23,982	\$91,331,808	11,146	\$682,088	109,686	\$52,896,483		\$53,054,750
ADAIR	1	\$39	94	\$345,029	80	\$5,574	587	\$313,871	162	\$111,546
ANDREW	0		80	\$293.520	29	\$1,914	388	\$116,633	56	\$51,704
ATCHISON	0	· ·	47	\$153,685	9	\$558	127	\$69,870	46	\$29,198
AUDRAIN	0	· ·	82	\$294,318	37	\$2,265	538	\$156,136	133	\$77,870
BARRY	0		124	\$502,053	134	\$8,356	1,032	\$634,644	230	\$170,433
BARTON	0		72	\$290,663	112	\$6,309	448	\$140,438	88	\$70,604
BATES	0	\$0	103	\$374,916	18	\$966	357	\$177,860	112	\$100,858
BENTON	0	\$0	116	\$422,040	54	\$2,720	482	\$217,994	248	\$235,074
BOLLINGER	0	\$0	59	\$196,650	60	\$3,604	450	\$208,661	259	\$210,658
BOONE	0		275	\$997,766	141	\$6,722	2,463	\$1,095,082	480	\$380,389
BUCHANAN	1	\$12	335	\$1,229,317	336	\$24,083	3,938	\$1,949,193	697	\$634,781
BUTLER	16		265	\$903,283	289	\$19,466	1,697	\$1,159,180	1,008	\$898,451
CALDWELL	0		40	\$148,278	23	\$1,667	244	\$130,024	40	\$25,595
CALLAWAY	0	\$0	115	\$370,300	42	\$2,426	758	\$294,250	167	\$86,730
CAMDEN	0	\$0	103	\$406,883	36	\$2,021	597	\$260,940	146	\$80,337
CAPE GIRARDEAU	0		309	\$1,201,485	284	\$16,979	1,816	\$806,549	679	\$557,334
CARROLL	0		42	\$155,637	54	\$3,358	272	\$128,084	50	\$39,157
CARTER	7	\$562	16	\$50,767	22	\$1,435	229	\$179,773	227	\$220,699
CASS	0		416	\$1,490,097	44	\$2,270	809	\$770,974	286	\$272,604
CEDAR	0		78	\$263,870	29	\$2,055	373	\$221,820	163	\$106,226
CHARITON	0	\$0	128	\$481,498	20	\$892	121	\$53,579	57	\$50,963
CHRISTIAN	0		124	\$495,179	225	\$14,575	1,445	\$595,011	370	\$222,449
CLARK	0		20	\$71,257	18	\$1,407	153	\$76,542	41	\$23,948
CLAY	0		399	\$1,457,064	111	\$6,761	1,784	\$1,352,476	663	\$659,826
CLINTON	0	\$0	114	\$412,020	52	\$3,839	538	\$256,876	64	\$62,214
COLE	0		222	\$887,434	59	\$3,818	934	\$329,734	261	\$164,235
COOPER	0		104	\$388,301	45	\$2,437	332	\$98,121	64	\$57,354
CRAWFORD	0	\$0	88	\$332,558	124	\$7,474	911	\$436,533	370	\$276,588
DADE	0	\$0	33	\$116,089	39	\$2,427	190	\$117,467	39	\$28,106
DALLAS	0	\$0	102	\$366,769	82	\$5,077	535	\$210,408	157	\$112,700
DAVIESS	0	\$0	20	\$70,433	27	\$1,360	275	\$105,536	19	\$11,630
DEKALB	0	\$0	72	\$274,961	33	\$2,462	333	\$93,988	74	\$51,379
DENT	0	\$0	86	\$326,999	67	\$4,482	711	\$302,498	356	\$365,371
DOUGLAS	1	\$75	45	\$157,091	77	\$4,970	297	\$265,429	112	\$76,847
DUNKLIN	5	\$296	305	\$1,128,046	321	\$19,298	2,081	\$867,941	1,323	\$1,289,586
FRANKLIN	5	\$148	344	\$1,263,134	71	\$3,866	1,253	\$565,163	418	\$278,205
GASCONADE	0	\$0	112	\$438,533	10	\$726	208	\$74,388	100	\$52,241
GENTRY	0	\$0	58	\$217,586	35	\$2,196	247	\$131,166	20	\$15,696
GREENE	0	\$0	1,072	\$4,130,231	732	\$46,452	7,049	\$3,144,489	1,427	\$1,006,132
GRUNDY	0	\$0	114	\$398,022	59	\$3,216	419	\$247,097	92	\$59,312
HARRISON	0	\$0	58	\$192,174	33	\$2,143	412	\$193,060	54	\$37,054
HENRY	0	\$0	110	\$396,698	41	\$2,510	613	\$206,302	279	\$214,738
HICKORY	0	\$0	41	\$156,404	35	\$2,319	265	\$91,634	70	\$58,858
HOLT	0	\$0	32	\$115,864	7	\$333	120	\$80,780	30	\$23,884
HOWARD	0	\$0	54	\$194,388	25	\$1,746	208	\$56,146	61	\$31,189
HOWELL	0	\$0	320	\$1,254,376	222	\$15,580	1,561	\$640,302	501	\$333,231
IRON	0	\$0	154	\$624,628	46	\$2,460	493	\$249,839	334	\$348,701
JACKSON	1	\$12	2,665	\$10,909,636	412	\$22,458	12,191	\$8,024,839	5,173	\$6,820,352
JASPER	0	\$0	319	\$1,172,131	485	\$34,370	4,595	\$2,504,610	848	\$648,141
JEFFERSON	38	\$1,814	860	\$3,034,106	213	\$11,829	2,015	\$800,206	976	\$835,561
JOHNSON	0	\$0	168	\$661,215	43	\$2,715	613	\$221,350	169	\$166,151
KNOX	1	\$54	12	\$82,584	23	\$1,637	89	\$55,636	62	\$28,437
LACLEDE	0	\$0	129	\$467,924	122	\$6,063	707	\$263,945	287	\$161,424
LAFAYETTE	0	\$0	178	\$658,092	32	\$2,133	479	\$266,765	168	\$179,710
LAWRENCE	0	\$0	128	\$500,043	152	\$10,290	1,126	\$537,488	238	\$188,164
LEWIS	0	\$0	89	\$339,685	28	\$2,139	155	\$90,263	37	\$22,160
LINCOLN	12	\$493	203	\$717,151	65	\$3,315	899	\$288,214	309	\$216,668

	NURSE	NURSE	NURSING	NURSING	OPTOMETRIC	OPTOMETRIC	OLITPATIENT	OUTPATIENT	PERSONAL	PERSONAL
		PRACTITIONER	FACILITY	FACILITY	SERVICES	SERVICES	HOSPITAL	HOSPITAL	CARE	CARE
LININI	RECIPIENTS	PAYMENTS	RECIPIENTS	PAYMENTS	RECIPIENTS	PAYMENTS	RECIPIENTS		RECIPIENTS	
LINN	1	\$54	112	\$373,870	37	\$1,221	240	\$109,258	70	\$50,351
LIVINGSTON	0	\$0	122	\$563,356	77	\$4,697	552	\$243,927	108	\$63,402
MCDONALD	0	· ·	69	\$253,422	74	\$5,316	649	\$368,277	147	\$117,264
MACON	7	\$432	103	\$416,635	20	\$1,067	233	\$114,085	90	\$60,695
MADISON	0		146	\$655,681	44	\$2,641	350	\$150,769	262	\$256,660
MARIES	0		58	\$215,841	12	\$835	106	\$36,774	50	\$32,990
MARION	1	\$21	351	\$1,409,346	90	\$5,347	443	\$171,284	374	\$227,333
MERCER	0	* -		\$98,288 \$676,737	20	\$1,277	90	\$63,459	23	\$11,408
MILLER				,, -	29	\$1,837	444	\$169,184	129	\$70,465
MISSISSIPPI	0		104	\$366,594	93	\$5,511 \$4,204	604	\$213,174	513	\$501,725
MONITEAU MONROE	1	\$17	78	\$271,967	20	\$1,304 \$592	181	\$77,478	47 80	\$28,948
MONTGOMERY	1	·	39	\$138,419	17	· ·	119	\$70,958 \$70,530	40	\$46,623
	0	\$96 \$0	152	\$549,556	26	\$1,345	201	\$79,529		\$31,855
MORGAN NEW MADRID	9	, ,	115	\$429,990 \$564.030	61	\$5,437	413 787	\$107,846	152	\$85,528 \$595.148
NEW MADRID NEWTON	0		174	\$1.001.057	109 160	\$6,570 \$12,382		\$341,066 \$880,649	613 295	+, -
			257	* , ,			1,679			\$231,704
NODAWAY	0		87	\$324,890	25	\$2,072	360	\$177,748	64	\$43,086
OREGON	0	\$691	51	\$176,641	54	\$3,422	442	\$125,516	217	\$168,870
OSAGE				\$213,111	11	\$684	117	\$52,814	35	\$18,664
OZARK	0			\$318,732	43	\$2,973	269	\$97,685	63	\$50,315
PEMISCOT	0		98	\$377,158	124	\$8,532	1,031	\$491,692	961	\$988,618
PERRY PETTIS	0	* -		\$220,415	50	\$2,227	290	\$163,910	139	\$117,385
	0		350	\$1,409,189	100	\$5,899	879	\$376,506	404	\$407,066
PHELPS	0	, ,	168	\$576,338	51	\$3,120	781	\$393,750	302	\$223,202
PIKE	1	\$39	83	\$299,330	64	\$3,658	326	\$109,206	134	\$122,539
PLATTE	0			\$635,906	32	\$1,477	516	\$346,255	162	\$145,050
POLK	0	· ·	225	\$741,327	79	\$3,743	739	\$211,477	251	\$140,395
PULASKI	0	+ -	118	\$421,903	36	\$2,035	431	\$180,015	160	\$128,027
PUTMAN	0	* -	11	\$6,676	22	\$1,521	146	\$71,595	44	\$28,192
RALLS	0	+ -	54	\$213,448	19	\$986	86	\$32,892	53	\$36,711
RANDOLPH	4		238	\$929,600	68	\$4,958	708	\$330,492	281	\$183,503
RAY	0		122	\$500,079	25	\$1,418	328	\$241,853	97	\$91,665
REYNOLDS	0	<b>T</b> -	25	\$88,168	21	\$1,072	211	\$120,037	236	\$248,436
RIPLEY	0	, ,	41	\$149,532	73	\$4,929	699	\$396,952	623	\$571,897
ST. CHARLES	21	\$973	559	\$1,969,043	111	\$7,121	1,814	\$552,640	476	\$467,764
ST. CLAIR	0	, ,	25	\$88,305	13	\$561	224	\$73,861	121	\$96,807
ST. FRANCOIS	4	\$198	432	\$1,504,022	173	\$9,313	,	\$767,174	1,147	\$1,044,673
STE.GENEVIEVE	6	\$367		\$198,526		\$1,641				\$133,547
ST. LOUIS COUNTY		\$1,289		\$14,271,422	778	\$38,969				
SALINE	0			\$438,459		\$1,995		\$187,135		\$166,872
SCHUYLER	0			\$100,134	15	\$1,252			23	\$12,928
SCOTLAND	0			\$80,169		\$774		\$50,309		\$12,260
SCOTT	0	· ·		\$745,631	196	\$11,317	1,707	\$783,199		\$786,132
SHANNON	0			\$137,443	48	\$3,307	368	\$194,513	154	\$127,196
SHELBY	4		44	\$161,634	13	\$1,052			39	\$22,583
STODDARD	3		169	\$566,112	184	\$11,680		\$440,372	617	\$543,448
STONE SULLIVAN	0			\$477,778		\$8,428		\$322,867	134	\$91,356
	0			\$384,861	28	\$1,677	205	. ,		\$42,628
TANEY	1	\$55		\$556,834	266	\$18,739		\$624,152	246	\$157,154
TEXAS	1	\$21	119	\$465,746	113	\$7,645		\$350,160		\$200,728
VERNON	0			\$494,568	53	\$2,918		\$144,627	249	\$205,292
WARREN	5			\$219,584	29	\$1,328		\$167,200		\$71,162
WASHINGTON	1	<del>+</del>		\$383,743		\$3,900				\$648,862
WAYNE	0			\$209,997	76	\$4,993		\$358,546		\$450,068
WEBSTER	0			\$422,807	155	\$9,967	764	\$348,780		\$128,153
WORTH	0			\$45,913	6	·				\$3,771
WRIGHT	0	<b>T</b> -		\$381,967	120	\$8,198		\$275,487	255	\$172,708
ST. LOUIS CITY	13			\$6,458,208		\$35,583		\$2,932,957		\$11,500,119
INVALID COUNTY	0	\$0	1	\$813	13	\$756	228	\$121,372	5	\$11,724

STATE TOTAL ADAIR	SERVICES RECIPIENTS	SERVICES	\\\\\\\\\\\\\\\\\\\\\\\\\\\\\\\\\\\\\\		0501/1050	05514050	0001/1000	
	KLCIFILINIS	PAYMENTS	WAIVER RECIPIENTS	WAIVER PAYMENTS	SERVICES RECIPIENTS	SERVICES PAYMENTS	SERVICES RECIPIENTS	SERVICES PAYMENTS
	273,658	\$98,106,834	RECIPIENTS 146	\$1,239,505	6,660	\$591,912	6,848	
ADAIN	1,389	\$533,048	0	\$1,239,303	64	\$7,317	47	\$900
ANDREW	570	\$198,687	0	\$0	15	\$1,638	23	
ATCHISON	213	\$57,292	0	\$0	3	\$582	4	\$74
AUDRAIN	1,438	\$477,836	1	\$8,541	75	\$3,064	5	
BARRY	1,436		0	\$0,541	23	\$2,260	32	\$1,287
BARTON		\$663,645	0	\$0	19	. ,	6	
	686 851	\$253,666	1		8	\$1,499 \$1.109	25	
BATES BENTON	1.066	\$693,859	1	\$15,465		+ ,	6	· ·
	,	\$407,039		\$8,868	43	\$2,172		*
BOLLINGER	955	\$329,218	1	\$9,590	28	\$2,271	50	+ , -
BOONE	5,637	\$1,915,328	7	\$79,006	49	\$2,066	89	\$7,698
BUCHANAN	5,218	\$1,866,690	4	\$25,459	161	\$20,874	191	\$6,865
BUTLER	4,332	\$1,441,986	0	\$0	129	\$8,880	222	\$11,940
CALDWELL	265	\$78,398	0	\$0	9	\$410	18	· ·
CALLAWAY	1,964	\$892,564	2	\$26,451	6	\$298	44	\$2,630
CAMDEN	1,866	\$788,987	1	\$4,891	10	\$463	23	\$1,128
CAPE GIRARDEAU	3,304	\$1,026,269	2	\$41,942	113	\$6,943	122	\$3,609
CARROLL	444	\$148,063	0	\$0	11	\$2,481	5	
CARTER	592	\$221,174	0	*-	22	\$1,581	19	+ ,
CASS	3,468	\$1,355,472	2	\$20,116	38	\$6,449	59	
CEDAR	957	\$369,470	0	\$0	1	\$47	1	\$35
CHARITON	393	\$176,459	0	\$0	12	\$773	8	,
CHRISTIAN	3,225	\$1,217,814	2	\$13,922	60	\$7,311	70	\$2,974
CLARK	387	\$105,382	0	\$0	4	\$546	5	\$189
CLAY	6,071	\$2,199,001	5	\$8,142	77	\$5,764	76	\$2,366
CLINTON	697	\$173,213	0	\$0	22	\$1,004	16	\$704
COLE	3,184	\$1,165,733	1	\$6,005	23	\$1,723	102	\$3,793
COOPER	716	\$264,040	0	\$0	12	\$374	19	\$367
CRAWFORD	1,832	\$652,889	1	\$5,717	77	\$4,068	74	\$2,917
DADE	405	\$131,739	1	\$3,661	9	\$715	2	\$42
DALLAS	1,099	\$389,494	1	\$14,719	4	\$306	8	\$539
DAVIESS	359	\$106,477	0	\$0	9	\$774	13	\$342
DEKALB	354	\$124,168	0	\$0	17	\$2,465	21	\$651
DENT	1,298	\$382,451	1	\$8,802	62	\$2,264	76	\$2,502
DOUGLAS	844	\$259,946	0	\$0	19	\$2,013	10	\$757
DUNKLIN	4,055	\$1,602,654	0	\$0	179	\$10,723	93	\$3,226
FRANKLIN	4,134	\$1,472,179	2	\$23,371	54	\$4,238	121	\$3,497
GASCONADE	715	\$267,864	0	\$0	1	\$23	38	\$1,777
GENTRY	380	\$130,099	0	\$0	23	\$2,172	12	\$249
GREENE	13,299	\$5,457,601	7	\$41,366	267	\$39,989	299	\$12,168
GRUNDY	590	\$239,340	0	\$0	12	\$831	28	\$914
HARRISON	548	\$159,135	0	\$0	18	\$1,315	22	·
HENRY	1,368	\$425,689	1	\$11,647	29	\$1,896	29	
HICKORY	504	\$231,751	1	\$12,325	4	\$224	2	
HOLT	166	\$55,235	0	\$0	4	\$284	4	\$312
HOWARD	504	\$169,643	0	\$0	4	\$170	4	1
HOWELL	2,862	\$904,872	0	·	101	\$13,859	48	\$1,249
IRON	1,062	\$427,179	0	\$0	20	\$1,751	23	
JACKSON	29,206	\$10,117,236	16	\$137,861	637	\$52,272	699	-
JASPER	6,842	\$2,315,272	0	\$0	273	\$33,395	184	
JEFFERSON	8,388	\$2,904,411	6	\$85,708	177	\$16,092	234	
JOHNSON	1,713	\$605,189	1	\$17,033	14	\$1,034	39	
KNOX	227	\$98,063	0		9	\$1,034	7	
LACLEDE	2,397	\$759,663	0	\$0	21	\$1,546		\$1,055
LAFAYETTE	1,550	\$526,682	1	\$10,866	17	\$1,051	21	\$418
LAWRENCE		\$526,682	1	\$10,866	35	\$1,051	44	·
	2,313							
LEWIS LINCOLN	389 2,558	\$124,100 \$872,652	0 4	\$0 \$34,260	41	\$919 \$3,132		

SERVICES   SERVICES   NAMED   NAMED   SERVICES   SERV									
DNN		_		PHYSICALLY DISABLED				-	
UNN									
LUNINGSTON 7.00 \$24.075 0 \$0 \$0 \$0 \$1.000 22 \$1.231 MCCON 1.000 \$2.000 \$1.000 \$2.77.16	LINN				-				
MCDONALD 1.272					*-				
MACON   800   \$27776   0   \$0   34   \$1672   13   \$861   MADISON   1,168   \$405,861   2   \$13.774   \$360   \$0   \$330   \$383   MARIES   398   \$187,126   0   \$0   10   \$15.402   29   \$10.775   \$22.506   MARIES   398   \$187,126   0   \$0   \$0   10   \$15.402   29   \$10.775   \$22.506   MARIES   150   \$577,2700   2   \$56.640   7   \$331   40   \$2.506   MARIES   150   \$572,700   2   \$56.640   7   \$331   40   \$2.506   MARIES   150   \$50.505   0   \$0   \$0   \$0   \$2   \$15.000   2   \$300   MRICER   14.02   \$525,500   0   \$0   \$0   \$2   \$15.000   2   \$300   MRICER   14.02   \$525,500   0   \$0   \$0   \$2   \$15.000   2   \$300   MRICER   14.02   \$322,308   0   \$0   \$0   \$2   \$330   40   \$2.280   MRISSISPIP   13.02   \$242,473   0   \$0   \$0   \$1   \$3330   40   \$2.280   MRISSISPIP   13.02   \$342,473   1   \$5.756   15   \$15.030   3   \$40   MARIEWA   562   \$223,308   0   \$50   \$2   \$3330   40   \$2.280   MARIEWA   570   \$300,477   1   \$5.756   15   \$15.030   3   \$40   MARIEWA   570   \$300,477   1   \$5.756   15   \$15.030   3   \$40   MARIEWA   570   \$300,477   1   \$5.756   15   \$15.030   3   \$40   MARIEWA   570   \$300,477   1   \$5.756   15   \$15.030   3   \$40   MARIEWA   570   \$300,477   1   \$5.756   15   \$15.030   3   \$40   MARIEWA   570		_	· · · · · ·		, -				
MADISON		· · · · · ·	· · · · · ·		¥ · · · ,= • ·				·
MARIES 398 \$187,126 0 30 10 \$1,843 29 \$1,077 MARIES 1986 \$187,1270 2 2 \$8,840 7 \$311 76 \$2.28 MERCER 160 \$54,015 0 30 5 \$1,640 2 \$0.00 MILER 1.452 \$525,980 0 5 30 21 \$1,600 41 \$2,500 MISSISSIPP 1.352 \$525,980 0 5 30 12 \$33,980 14 \$22,800 MISSISSIPP 1.352 \$524,273 0 0 30 12 \$33,98 16 \$522,800 MISSISSIPP 1.352 \$522,390 0 5 30 12 \$33,98 16 \$522,800 MISSISSIPP 1.352 \$522,390 0 5 30 12 \$33,98 16 \$522,800 MISSISSIPP 1.352 \$522,390 0 5 30 12 \$33,98 16 \$522,800 MISSISSIPP 1.352 \$522,390 0 5 30 12 \$33,98 16 \$522,800 MISSISSIPP 1.352 \$522,390 0 5 30 12 \$33,98 16 \$522,800 MISSISSIPP 1.352 \$522,390 0 5 30 12 \$33,98 16 \$522,800 MISSISSIPP 1.352 \$522,390 0 5 30 12 \$33,98 16 \$522,800 MISSISSIPP 1.352 \$500,850 0 5 50 14 \$500 14 \$500 13 \$100,900 MISSISSIPP 1.352 \$500,850 0 5 50 14 \$500 14 \$500 13 \$100,900 MISSISSIPP 1.352 \$500,850 0 5 50 14 \$500 14 \$500 13 \$100,900 MISSISSIPP 1.352 \$500,850 0 5 50 14 \$500 14 \$500 13 \$100,900 MISSISSIPP 1.352 \$500,850 0 5 50 14 \$500 14 \$500 13 \$100,900 MISSISSIPP 1.352 \$500,850 0 5 50 14 \$500 14 \$500 13 \$100,900 MISSISSIPP 1.352 \$500,850 0 5 50 14 \$500 17 \$100 14 \$100 1				-	T -				·
MARION 1.902 \$772.703 2 \$8.640 7 \$311 75 \$2.269 MRICER 160 \$S4.015 0 0 \$50 21 \$1.006 41 \$2.100 MRICER 1.452 \$525.906 0 \$50 21 \$1.006 41 \$2.100 MRISSISSIPP 1.352 \$404.273 0 0 \$50 21 \$1.006 41 \$2.100 MRISSISSIPP 1.352 \$404.273 0 0 \$50 2 1 \$3.30 10 \$50 \$2.100 MRISSISSIPP 1.352 \$404.273 0 0 \$50 2 1 \$3.30 10 \$50 \$2.100 MROTARIU 552 \$22.388 0 0 \$50 2 \$3.30 10 \$50 \$2.100 MROTARIU 552 \$22.388 0 0 \$50 2 \$3.30 10 \$50 \$2.100 MROTARIU 552 \$22.388 0 0 \$50 12 \$3.30 10 \$50 \$2.100 MROTARIU 552 \$22.388 0 0 \$50 12 \$3.30 10 \$50 \$2.100 MROTARIU 552 \$22.388 0 0 \$50 14 \$50.00 10 \$50 \$2.100 MROTARIU 1.778 \$192.525 0 0 \$50 14 \$50.00 10 \$50 \$2.100 MROTARIU 1.779 \$192.525 0 0 \$50 14 \$50.00 10 \$3.000 MRORGAN 1.779 \$192.525 0 0 \$50 14 \$50.00 10 \$3.000 MRORGAN 1.779 \$505.656 2 2 \$17.538 13 \$50.007 42 \$1.000 MROTARIU 1.779 \$505.656 2 2 \$17.538 13 \$50.007 42 \$1.000 MROTARIU 1.779 \$505.656 2 2 \$17.538 13 \$50.007 42 \$1.000 MROTARIU 1.779 \$505.656 2 2 \$17.538 13 \$50.007 42 \$1.000 MROTARIU 1.770 \$40.000 10 \$60 10 \$2.200 10 \$60 1		,			, ,		*		
MERCER 1.60 S\$4.015 0 30 5 S1.649 2 \$8.98 MILLER 1.452 \$825,936 0 3 30 21 \$1.649 2 \$8.98 MILLER 1.452 \$825,936 0 3 30 21 \$1.60 41 \$2.280 MISSISSIPPI 1.352 \$424.273 0 3 30 12 \$3.38 44 \$2.280 MISSISSIPPI 1.352 \$424.273 0 3 30 12 \$3.38 44 \$2.280 MISSISSIPPI 1.352 \$424.273 1 \$0 30 12 \$3.38 119 \$82.280 MISSISSIPPI 1.352 \$424.273 1 \$8.766 116 \$1.039 3 \$40 MISSISSIPPI 1.352 \$424.273 1 \$8.766 116 \$1.039 3 \$40 MISSISSIPPI 1.352 \$424.273 1 \$8.766 116 \$1.039 3 \$40 MISSISSIPPI 1.27 \$43.280 \$40 30 14 \$8.911 30 \$8.90 MISSISSIPPI 1.27 \$40.280 \$40 30 14 \$8.911 30 \$8.90 MISSISSIPPI 1.27 \$40.280 \$40 30 14 \$8.911 30 \$8.90 MISSISSIPPI 1.27 \$40.280 \$40 30 \$40 \$40 30 \$40 30 \$40 \$40 30 \$40 30 \$40 \$40 30 \$40 \$40 30 \$40 \$40 \$40 \$40 \$40 \$40 \$40 \$40 \$40 \$4				-	T -		. ,		
MILLER 1,462 \$525,938 0 \$0 \$0 2! \$1,006 44 \$2,106 \$2,200 MONITEAU 560 \$2,200 MONITEAU 560 \$2,2308 0 \$50 2 \$533 19 \$527 MONITEAU 560 \$2,2308 0 \$50 2 \$533 19 \$527 MONITEAU 560 \$2,2308 0 \$50 2 \$533 19 \$527 MONITEAU 560 \$2,2308 0 \$50 2 \$533 19 \$527 MONITEAU 560 \$2,2308 0 \$50 2 \$533 19 \$527 MONITEAU 560 \$2,2308 0 \$50 2 \$535 19 \$527 MONITEAU 560 \$2,230		,					* -		
MISSISIPIP 1, 3322 \$424.273 0 50 12 \$33.8 46 \$22.280 MISSISIPIP MISSISIPIP 1, 3522 \$25.388 0 0 50 12 \$33.8 46 \$22.280 MISSISIPIP MIS				-	T -		. ,	41	
MONITCAL    562   5223.388   0   90   2   583   19   5827		, -			·				
MONROE		· · · · · ·	· · · · · ·		· ·				
MONTGOMERY			· · · · · ·		·				
MORGAN					. ,		. ,	_	
NEW MADRID		_		-	T -		*		·
NEWTON 2,836 \$3932,968 2 \$14,791 76 \$33,300 78 \$3.768 NODAWAY 510 \$167,012 0 \$0 \$0 \$16 \$2.346 17 \$540 NODAWAY 510 \$167,012 0 \$0 \$0 \$16 \$2.346 17 \$540 NODAWAY 510 \$167,012 0 \$0 \$0 \$16 \$2.346 17 \$540 NODAWAY 510 \$167,017 0 \$0 \$0 \$11 \$13 \$1 \$16 \$608 NODAWAY 510 \$104,757 0 \$0 \$0 \$11 \$13 \$1 \$16 \$608 NODAWAY 510 \$2,341 \$12,845 \$104,757 0 \$0 \$0 \$17 \$13,245 \$12,84		,			• ,				
NODAWAY		,					. ,		. ,
OREGON         934         \$308,298         0         \$0         30         \$2,551         23         \$437           OSAGE         372         \$104,757         0         \$0         1         \$13         18         \$658           CAZARK         548         \$205,293         0         \$0         17         \$2,381         28         \$491           PEMISCOT         2,622         \$715,238         0         \$0         174         \$15,268         15         \$683           PERRY         943         \$314,093         1         \$16,999         6         \$649         17         \$521           PETTIS         2,622         \$1,111,882         3         \$31,377         89         \$4,009         68         \$1,674           PIKE         862         \$337,005         1         \$8,579         10         \$728         27         \$488           PLATE         1,747         \$486,647         1         \$7,571         47         \$3,151         34         \$1,199           PULASIN         1,749         \$624,517         1         \$2,505         35         \$2,651         30         \$961           PULTMAN         266         \$9,976		,			' '	_		_	¥ - 7,
OSAGE 372 \$104.757 0 \$0 1 \$13 18 \$558 COZARK 548 \$205.293 0 \$0 \$0 17 \$2,381 28 \$491 PEMISCOT 2,262 \$715,239 0 \$0 \$174 \$15,268 15 \$633 PERRY 943 \$314,093 1 \$16,959 6 \$649 17 \$523 PERRY 943 \$314,093 1 \$16,959 6 \$649 17 \$523 PERRY 943 \$314,093 1 \$16,959 6 \$649 17 \$523 PERRY 943 \$314,093 1 \$15,959 6 \$649 17 \$522 PETTIS 2,262 \$111,1682 3 \$31,377 88 \$40,09 68 \$1,674 PHELPS 2,269 \$903,528 0 \$0 \$0 99 \$6,654 107 \$6,054 PHELPS 2,269 \$903,528 0 \$0 \$0 99 \$6,654 107 \$6,054 PHELPS 8,269 \$903,528 1 \$85,79 10 \$728 27 \$458 PLATITE 1,747 \$486,647 1 \$7,771 47 \$3,151 34 \$1,198 POLK 1,399 \$868,039 1 \$62,22 6 \$401 43 \$1,950 PULASKI 1,719 \$224,517 1 \$2,505 36 \$2,651 30 \$661 PUTMAN 266 \$99,796 0 \$0 \$0 10 \$428 11 \$1,950 PUTMAN 266 \$99,796 0 \$0 \$0 10 \$428 11 \$1950 PUTMAN 266 \$99,796 0 \$0 \$0 5 \$1,036 14 \$777 RANDOLPH 1,737 \$574,861 0 \$0 \$0 44 \$3,901 35 \$1,440 RAY 1,027 \$308,140 1 \$8,571 7 \$325 12 \$468 REYNOLDS 589 \$172,147 0 \$50 \$4 \$3,901 35 \$1,440 REYNOLDS 589 \$172,147 0 \$50 \$2 \$1 \$3,883 22 \$325 ST. CHARLES 7,325 \$2,419,616 9 \$84,523 190 \$8,409 131 \$4,741 ST. CHAIRES 7,325 \$2,419,616 9 \$84,523 190 \$8,409 131 \$4,741 ST. CHAIRES 7,325 \$2,419,616 9 \$84,523 190 \$8,409 131 \$4,741 ST. CHAIRES 7,325 \$2,419,616 9 \$84,523 190 \$8,409 131 \$4,741 ST. CHAIRES 7,325 \$2,419,616 9 \$84,523 190 \$8,409 131 \$4,741 ST. CHAIRES 7,325 \$2,419,616 9 \$84,523 190 \$8,409 131 \$4,741 ST. CHAIRES 7,325 \$2,419,616 9 \$84,523 190 \$8,409 131 \$4,741 ST. CHAIRES 7,325 \$2,419,616 9 \$34,523 190 \$8,409 131 \$4,741 ST. CHAIRES 7,325 \$2,419,616 9 \$34,523 190 \$8,409 131 \$4,741 ST. CHAIRES 7,325 \$2,419,616 9 \$34,523 190 \$8,409 131 \$4,741 ST. CHAIRES 7,325 \$2,419,616 9 \$34,523 190 \$8,409 131 \$4,741 ST. CHAIRES 7,325 \$2,419,616 9 \$34,523 190 \$8,409 131 \$4,741 ST. CHAIRES 7,325 \$2,419,616 9 \$34,523 190 \$8,409 131 \$4,741 ST. CHAIRES 7,325 \$2,419,616 9 \$34,523 190 \$8,409 131 \$4,741 ST. CHAIRES 7,325 \$2,419,616 9 \$34,523 190 \$8,409 131 \$4,741 ST. CHAIRES 7,325 \$2,419,616 9 \$34,523 190 \$8,409 131 \$4,741 ST. CHAIRES 7,325 \$2,419,616 9 \$34,523 190 \$4,428 190 \$4,428 190 \$4,429 190 \$4,429 19			· · · · · ·		T -		+ /		
OZARK         548         \$205,293         0         \$0         17         \$2,381         28         \$491           PEMISCOT         2,262         \$715,239         0         \$0         174         \$15,268         15         \$688           PERTIS         943         \$314,033         1         \$16,959         6         \$5449         17         \$527           PETTIS         2,622         \$1,111,682         3         \$31,377         89         \$40,009         66         \$16,764         17         \$527           PIKE         822         \$337,005         1         \$8,579         10         \$728         27         \$458         \$47         \$11         \$7,771         47         \$31,511         34         \$1,198         \$45,1198         \$41,198         \$41,199         \$45,1198         \$41,199         \$44,119         \$41,199         \$44,119         \$41,199         \$44,119         \$41,199         \$44,119         \$41,199         \$44,119         \$41,199         \$44,119         \$41,199         \$44,119         \$41,199         \$44,119         \$44,119         \$44,119         \$44,119         \$44,119         \$44,119         \$44,119         \$44,119         \$44,119         \$44,119         \$44,119         <			· · · · · ·		· ·				·
PEMISCOT 2,262 \$715,239 0 \$0 \$0 174 \$15,268 15 \$685 PERRY 943 \$314,033 1 \$15,999 6 \$5449 17 \$52.7 PETITS 2,262 \$11,11682 3 \$31,377 88 \$40,09 68 \$1,674 PHELPS 2,629 \$903,528 0 \$50 99 \$6,664 107 \$6,054 PHELPS 2,629 \$903,528 0 \$50 99 \$6,664 107 \$6,054 PHELPS 8,269 \$903,528 0 \$50 99 \$6,664 107 \$6,054 PHELPS 1,747 \$486,847 1 \$7,571 47 \$3,151 34 \$1,198 POLK 1,939 \$66,039 1 \$5,579 10 \$728 27 \$458 PLATTE 1,747 \$486,847 1 \$7,571 47 \$3,151 34 \$1,198 POLK 1,939 \$66,039 1 \$6,222 6 \$401 43 \$1,930 POLK 1,939 \$66,039 1 \$6,222 6 \$401 43 \$1,930 POLK 1,939 \$66,039 1 \$6,222 6 \$401 43 \$1,930 POLK 1,939 \$66,039 1 \$6,222 6 \$401 43 \$1,930 POLK 1,939 \$66,039 1 \$6,222 6 \$401 43 \$1,930 POLK 1,939 \$66,039 1 \$6,222 6 \$401 43 \$1,930 POLK 1,939 \$66,039 1 \$6,222 6 \$401 43 \$1,930 POLK 1,939 \$66,039 1 \$6,222 6 \$401 43 \$1,930 POLK 1,939 \$66,039 1 \$6,22 6 \$401 43 \$1,930 POLK 1,939 \$66,039 1 \$6,222 6 \$401 43 \$1,930 POLK 1,939 \$66,039 1 \$6,222 6 \$401 43 \$1,930 POLK 1,939 \$66,039 1 \$6,224 6 \$1,034		_		-				_	·
PERRY			+,	-	T -				
PETTIS 2,622 \$1,111,682 3 \$31,377 89 \$4,009 68 \$1,674 PHELPS 2,629 \$903,528 0 \$0 \$0 99 \$6,664 107 \$6,054 PIKE 882 \$337,005 1 \$8,079 10 \$728 27 \$458 PIKE 882 \$337,005 1 \$8,079 10 \$728 27 \$458 PIKE 882 \$337,005 1 \$8,079 10 \$728 27 \$458 PIKE 1,747 \$486,847 1 \$7,71 47 \$3,151 34 \$1,198 PIKE 1,747 \$486,847 1 \$7,751 47 \$3,151 34 \$1,198 PIKE 1,747 \$486,847 1 \$7,000 \$1 \$6,022 6 \$401 43 \$1,198 PIKE 1,747 \$486,847 1 \$2,005 35 \$2,051 30 \$661 PIKE 1,747 \$468,847 1 \$2,005 35 \$2,051 30 \$661 PIKE 1,747 \$6,000 \$1 \$2,005 \$1,000 \$1 \$1,000 \$		,	+ -,						
PHELPS 2,629 \$903,528 0 \$0 \$0 99 \$6,654 107 \$6,054 PIKE 882 \$337,005 1 \$8,679 10 \$728 27 \$458 PIKE 882 \$337,005 1 \$8,679 10 \$728 27 \$458 PIKE 1,747 \$486,647 1 \$7,571 47 \$3,151 34 \$1,158 POLK 1,939 \$888,039 1 \$868,039 1 \$86,222 6 \$401 43 \$1,950 PULASKI 1,719 \$624,517 1 \$2,505 35 \$2,651 30 \$561 PULMAN 266 \$99,796 0 \$0 10 \$428 11 \$191 RALLS 374 \$147,895 0 \$0 \$0 10 \$428 11 \$191 RALLS 374 \$147,895 0 \$0 \$0 5 5 \$1,036 14 \$71,400 RAY 1,027 \$308,140 1 \$8,571 7 \$325 12 \$466 REYNOLDS 599 \$172,147 0 \$0 21 \$3,863 22 \$66 \$250,272 \$0 \$0 41 \$2,452 \$0 \$2,952 \$1.04 \$13,863 \$2,251 \$1.05 \$					' '				
PIKE 882 \$337,005 1 \$8,579 10 \$728 27 \$458 PLATITE 1,747 \$486,647 1 \$7,571 47 \$3,151 34 \$1,198 POLK 1,999 \$868,039 1 \$6,225 6 \$401 43 \$1,998 PULASKI 1,719 \$624,517 1 \$5,2505 35 \$2,651 30 \$661 PUTMAN 266 \$99,796 0 \$0 10 \$42,505 35 \$2,651 30 \$661 PUTMAN 266 \$99,796 0 \$0 10 \$42,811 \$11 \$191 \$7,717 \$1,000 \$14,000	_	,-			' '				
PLATTE 1,747 \$486,847 1 \$7.571 47 \$3.151 34 \$1.198 POLK 1,939 \$666,039 1 \$6,222 6 \$401 43 \$1,950 PULASK 1,719 \$2505 35 \$2,651 30 \$661 PUTMAN 266 \$99,796 0 \$0 \$0 10 \$428 11 \$11 \$191 RALLS 374 \$147,895 0 \$0 \$50 10 \$428 11 \$191 RALLS 374 \$147,895 0 \$0 \$50 5 \$1,036 14 \$771 RANDOLPH 1,737 \$574,861 0 \$50 84 \$3,901 35 \$1,400 RAY 1,027 \$308,140 1 \$8,571 7 \$325 12 \$466 REYNOLDS 569 \$172,147 0 \$50 21 \$3,883 22 \$825 RIPLEY 1,779 \$527,299 0 \$0 \$0 41 \$2,452 60 \$2,932 ST. CHARLES 7,325 \$2,419,616 9 \$84,523 190 \$8,409 131 \$4,741 ST. CLAIR 566 \$250,272 0 \$0 2 \$133 6 \$121 ST. FRANCOIS 5,033 \$2,192,745 0 \$0 \$0 \$1 \$4,453 123 \$52,244 STE.GENEVIEVE 894 \$271,214 0 \$50 \$1 \$4,543 123 \$52,254 ST. LOUIS COUNTY 30,958 \$10,414,617 29 \$237,547 811 \$56,430 841 \$24,901 SALINE 1,459 \$602,137 0 \$0 \$0 \$7 \$862 13 \$133 SCOTLAND 230 \$56,511 0 \$0 \$0 \$7 \$862 13 \$133 SCOTLAND 230 \$56,511 0 \$0 \$0 \$1 \$1,816 13 \$13 \$4,741 SCOTLAND 369 \$10,414,617 29 \$237,547 811 \$56,430 841 \$24,901 SALINE 1,459 \$602,137 0 \$0 \$0 \$7 \$862 13 \$133 SCOTLAND 230 \$56,511 0 \$0 \$0 \$7 \$862 13 \$133 SCOTLAND 230 \$56,511 0 \$0 \$0 \$1 \$1,829 12 \$148 SCOTLAND 230 \$56,511 0 \$0 \$0 \$1 \$1,829 12 \$148 SCOTLAND 230 \$56,511 0 \$0 \$0 \$1 \$1,829 12 \$148 SCOTLAND 230 \$56,511 0 \$0 \$0 \$1 \$1,830 841 \$24,901 STEAR \$1,900 \$1,900 \$1 \$1,900 \$1 \$1,900 \$1 \$1,900 \$1,900 \$1 \$1,900		,			* -		. ,		. ,
POLK 1,939 \$868,039 1 \$62,22 6 \$401 43 \$1,950 PULASKI 1,719 \$624,517 1 \$2,505 35 \$2,651 30 \$661 PUTMAN 266 \$99,796 0 \$0 \$0 10 \$428 11 \$191 PATMAN 266 \$99,796 0 \$0 \$0 10 \$428 11 \$191 PATMAN 266 \$99,796 0 \$0 \$0 10 \$428 11 \$191 PATMAN 266 \$99,796 0 \$0 \$0 5 \$1,036 14 \$771 PATMAN 261 \$147,895 0 \$0 \$0 \$5 \$1,036 14 \$771 PATMAN 261 \$147,895 0 \$0 \$0 \$5 \$1,036 14 \$771 PATMAN 261 \$191 PATMAN 261 \$1,027 \$308,140 1 \$8,571 7 \$325 12 \$466 PATMAN 261 PAT				·	<b>4</b> 0,0.0				
PULASKI         1,719         \$624,517         1         \$2,505         35         \$2,651         30         \$661           PUTMAN         266         \$99,796         0         \$0         50         10         \$428         11         \$191           RALLS         374         \$147,895         0         \$0         \$0         \$5         \$1,036         14         \$771           RANDOLPH         1,737         \$574,861         0         \$0         84         \$3,901         35         \$1,440           RAY         1,027         \$308,140         1         \$8,571         7         \$325         12         \$466           REVNOLDS         \$598         \$172,147         0         \$0         21         \$3,883         22         \$825           RIPLEY         1,779         \$527,299         0         \$0         41         \$2,452         60         \$2,932           ST. CHARLES         7,325         \$2,419,616         9         \$84,523         190         \$8,409         131         \$4,741           ST. CLIR         \$66         \$250,272         0         \$0         2         \$133         6         \$121           ST. CHARLES		,	· · · · · ·		Ţ.,				
PUTMAN 266 \$99,796 0 \$0 \$0 10 \$428 11 \$191 RALLS 374 \$147,895 0 \$0 \$0 \$5 \$1,036 14 \$771 RALLS 374 \$147,895 0 \$0 \$0 \$4 \$3,901 35 \$1,440 RAY 1,027 \$308,140 1 \$8,571 7 \$325 12 \$466 REYNOLDS 589 \$172,147 0 \$0 \$0 21 \$3,883 22 \$825 RIPLEY 1,779 \$527,299 0 \$0 \$0 41 \$2,452 60 \$2,932 \$1.04		· · · · · ·	· · · · · ·		¥ - /				
RALLS 374 \$147,895 0 \$0 \$0 \$5 \$1,036 14 \$771 RANDOLPH 1,737 \$574,861 0 \$0 \$0 84 \$3,901 35 \$1,440 RAY 1,027 \$308,140 1 \$8,571 7 \$325 12 \$466 REYNOLDS 589 \$172,147 0 \$0 \$0 21 \$3,883 22 \$825 RIPLEY 1,779 \$527,299 0 \$0 \$0 41 \$2,452 60 \$2,932 \$1.041 \$1		,			• ,		. ,		·
RANDOLPH 1,737 \$574,861 0 \$0 \$0 84 \$3,901 35 \$1,440 RAY 1,027 \$308,140 1 \$8,571 7 \$325 12 \$466 REYNOLDS 589 \$172,147 0 \$0 \$0 21 \$3,883 22 \$825 RIPLEY 1,779 \$527,299 0 \$0 \$0 41 \$2,452 60 \$2,932 ST. CHARLES 7,325 \$2,419,616 9 \$84,523 190 \$84,09 131 \$4,741 ST. CLAIR 566 \$250,272 0 \$0 \$0 \$2 \$133 6 \$121 \$3,883 52 \$355 \$1.05 \$1.				-	T -		* -		
RAY 1,027 \$308,140 1 \$8,571 7 \$325 12 \$466 REYNOLDS 599 \$172,147 0 \$0 21 \$3,883 22 \$825 RIPLEY 1,779 \$527,299 0 \$0 \$0 41 \$2,452 60 \$2,932 ST. CHARLES 7,325 \$2,419,616 9 \$84,623 190 \$3,409 131 \$4,741 ST. CLAIR 566 \$250,272 0 \$0 50 2 \$133 6 \$121 \$7. FRANCOIS 5,033 \$2,192,745 0 \$0 51 \$4,543 123 \$6,254 \$7. FRANCOIS 5,033 \$2,192,745 0 \$0 \$0 4 \$176 13 \$736 \$7. CLAIR 566 \$250,272 0 \$0 \$0 51 \$4,543 123 \$6,254 \$7. E.GENEVIEVE 894 \$271,214 0 \$0 \$0 4 \$176 13 \$736 \$7. LOUIS COUNTY 30,958 \$10,414,617 29 \$237,547 811 \$56,430 841 \$24,901 \$1. LOUIS COUNTY 30,958 \$10,414,617 29 \$237,547 811 \$56,430 841 \$24,901 \$1. LOUIS COUNTY 81,459 \$502,137 0 \$0 16 \$1,229 12 \$148 \$1.000 \$10 \$1. \$1. \$1. \$1. \$1. \$1. \$1. \$1. \$1. \$1.				-					•
REYNOLDS 589 \$172,147 0 \$0 \$0 21 \$3,883 22 \$825 RIPLEY 1,779 \$527,299 0 \$0 \$0 41 \$2,452 60 \$2,932 ST. CHARLES 7,325 \$2,419,616 9 \$84,523 190 \$8,409 131 \$4,741 ST. CLAIR 566 \$250,272 0 \$0 \$0 2 \$133 6 \$121 ST. CLAIR 566 \$250,272 0 \$0 \$0 2 \$133 6 \$121 ST. FRANCOIS 5,033 \$2,192,745 0 \$0 \$0 51 \$4,543 123 \$6,254 STE.GENEVIEVE 894 \$271,214 0 \$0 \$0 4 \$176 13 \$736 ST. LOUIS COUNTY 30,958 \$10,414,617 29 \$237,547 811 \$56,430 841 \$24,901 SALINE 1,459 \$502,137 0 \$0 16 \$1,229 12 \$148 SCHUYLER 247 \$67,284 0 \$0 7 \$962 13 \$139 SCOTLAND 230 \$58,511 0 \$0 \$0 7 \$962 13 \$139 SCOTLAND 230 \$58,511 0 \$0 \$0 3 \$1113 1 \$8 SCOTT 3,264 \$1,052,858 3 \$2,068 54 \$3,086 151 \$4,412 SHANNON 689 \$190,101 0 \$0 \$0 16 \$1,362 19 \$967 SHELBY 331 \$112,898 1 \$1,18,150 12 \$510 10 \$1,617 \$TODDARD 2,514 \$758,861 0 \$0 \$0 \$41 \$3,026 112 \$3,892 STONE 1,223 \$447,753 1 \$167 20 \$4,803 12 \$506 SULLIVAN 381 \$279,144 0 \$0 \$0 \$13 \$2,141 3 \$50 TANEY 2,539 \$844,405 2 \$13,849 36 \$4,278 57 \$1,713 \$124 \$148 \$1,449 \$		,		-		_			
RIPLEY 1,779 \$527,299 0 \$0 \$0 41 \$2,452 60 \$2,932 ST. CHARLES 7,325 \$2,419,616 9 \$84,523 190 88,409 131 \$4,741 ST. CLAIR 566 \$250,272 0 \$0 2 \$133 6 \$121 ST. FRANCOIS 5,033 \$2,192,745 0 \$0 50 2 \$133 6 \$121 ST. FRANCOIS 5,033 \$2,192,745 0 \$0 \$0 4 \$176 13 \$62,545 STE.GENEVIEVE 894 \$271,214 0 \$0 \$0 4 \$176 13 \$736 ST. LOUIS COUNTY 30,958 \$10,414,617 29 \$237,547 811 \$56,430 841 \$24,901 SALINE 1,459 \$502,137 0 \$0 16 \$1,229 12 \$148 SCHUYLER 247 \$67,284 0 \$0 \$0 7 \$962 13 \$139 SCOTLAND 230 \$58,511 0 \$0 \$0 3 \$113 1 \$88 SCOTL 3,264 \$1,052,858 3 \$2,92,455 \$10 \$13 \$1,052,858 \$10,101 0 \$0 \$1 \$1,362 \$19 \$967 SHELBY 331 \$112,898 1 \$1 \$18,150 12 \$510 10 \$1,617 STODDARD 2,514 \$758,861 0 \$0 \$0 \$41 \$3,026 112 \$3,892 STONE 1,223 \$447,753 1 \$167 20 \$4,803 12 \$506 SULLIVAN 381 \$27,9144 0 \$0 \$0 \$41 \$3,026 112 \$3,892 STONE 1,223 \$447,753 1 \$167 20 \$4,803 12 \$506 SULLIVAN 381 \$27,9144 0 \$0 \$0 \$13 \$2,141 3 \$50 SULLIVAN 381 \$27,9144 0 \$0 \$0 \$13 \$2,141 3 \$50 SULLIVAN 381 \$27,9144 0 \$0 \$0 \$44 \$3,026 \$112 \$3,892 STONE 1,223 \$444,753 1 \$1677 20 \$4,803 12 \$506 SULLIVAN 381 \$27,9144 0 \$0 \$0 \$13 \$2,141 3 \$50 SULLIVAN 381 \$27,9144 0 \$0 \$0 \$13 \$2,141 3 \$50 SULLIVAN 381 \$27,9144 0 \$0 \$0 \$13 \$2,141 3 \$50 SULLIVAN 381 \$412,898 1 \$1 \$3,894 36 \$42,278 \$57 \$1,713 TEXAS 1,486 \$456,787 0 \$0 \$0 \$44 \$2,288 \$69 \$2,258 \$0 SULLIVAN 1,292 \$433,691 1 \$3,424 32 \$2,199 19 \$366 \$0 \$0 \$0 \$2,258 \$0 \$0 \$0 \$0 \$3 \$2,510 17 \$2,256 \$0 \$0 \$0 \$0 \$3 \$2,510 17 \$2,256 \$0 \$0 \$0 \$0 \$3 \$2,510 17 \$2,256 \$0 \$0 \$0 \$0 \$0 \$0 \$0 \$0 \$1,799 \$44 \$2,289 \$0 \$0 \$0 \$0 \$0 \$0 \$1,799 \$44 \$2,289 \$0 \$1,299 \$41,283 \$0 \$0 \$0 \$0 \$0 \$1,799 \$44 \$2,289 \$0 \$1,000 \$0 \$0 \$1,799 \$44 \$2,289 \$0 \$1,000 \$0 \$1,		,							·
ST. CHARLES         7,325         \$2,419,616         9         \$84,523         190         \$6,409         131         \$4,741           ST. CLAIR         566         \$250,272         0         \$0         2         \$133         6         \$121           ST. FRANCOIS         5,033         \$2,192,745         0         \$0         51         \$4,543         123         \$6,254           STE.GENEVIEVE         894         \$271,214         0         \$0         4         \$176         13         \$736           ST. LOUIS COUNTY         30,958         \$10,414,617         29         \$237,547         811         \$56,430         841         \$24,901           SALINE         1,459         \$502,137         0         \$0         16         \$1,229         12         \$148           SCHUYLER         247         \$67,284         0         \$0         7         \$962         13         \$139           SCOTLAND         230         \$58,511         0         \$0         3         \$113         1         \$8           SCOTT         3,264         \$1,052,858         3         \$20,638         54         \$3,086         151         \$4,412           SHANNON					, -				
ST. CLAIR         566         \$250,272         0         \$0         2         \$133         6         \$121           ST. FRANCOIS         5,033         \$2,192,745         0         \$0         51         \$4,543         123         \$6,254           STE.GENEVIEVE         894         \$271,214         0         \$0         4         \$176         13         \$736           ST. LOUIS COUNTY         30,958         \$10,414,617         29         \$237,547         811         \$56,430         841         \$24,901           SALINE         1,459         \$502,137         0         \$0         16         \$1,229         12         \$148           SCHUYLER         247         \$67,284         0         \$0         7         \$962         13         \$139           SCOTLAND         230         \$58,511         0         \$0         3         \$113         1         \$8           SCOTT         3,264         \$1,052,858         3         \$20,638         54         \$3,086         151         \$4,412           SHANNON         689         \$190,101         0         \$0         16         \$1,362         19         \$967           SHELBY         331		· · · · · ·			* -				
ST. FRANCOIS         5,033         \$2,192,745         0         \$0         \$1         \$4,543         123         \$6,254           STE. GENEVIEVE         894         \$271,214         0         \$0         4         \$176         13         \$736           ST. LOUIS COUNTY         30,958         \$10,414,617         29         \$237,547         811         \$56,430         841         \$24,901           SALINE         1,459         \$502,137         0         \$0         16         \$1,229         12         \$148           SCHUYLER         247         \$67,284         0         \$0         7         \$962         13         \$139           SCOTLAND         230         \$55,511         0         \$0         3         \$113         1         \$8           SCOTT         3,264         \$1,052,858         3         \$20,638         54         \$3,086         151         \$4,412           SHANNON         689         \$190,101         0         \$0         16         \$1,362         19         \$967           SHELBY         331         \$112,898         1         \$18,150         12         \$510         10         \$1,617           STODDARD         2,5		· · · · · ·	+ , -,		. ,				
STE.GENEVIEVE         894         \$271,214         0         \$0         4         \$176         13         \$736           ST. LOUIS COUNTY         30,958         \$10,414,617         29         \$237,547         811         \$56,430         841         \$24,901           SALINE         1,459         \$502,137         0         \$0         16         \$1,229         12         \$148           SCHUYLER         247         \$67,284         0         \$0         7         \$962         13         \$139           SCOTLAND         230         \$58,511         0         \$0         3         \$113         1         \$8           SCOTT         3,264         \$1,052,858         3         \$20,638         54         \$3,086         151         \$4,412           SHANNON         689         \$190,101         0         \$0         16         \$1,362         19         \$967           SHELBY         331         \$112,898         1         \$181,550         12         \$510         10         \$1,617           STODARD         2,514         \$758,861         0         \$0         41         \$3,026         112         \$3,892           STONE         1,223			+,	-	T -			_	
ST. LOUIS COUNTY         30,958         \$10,414,617         29         \$237,547         811         \$56,430         841         \$24,901           SALINE         1,459         \$502,137         0         \$0         16         \$1,229         12         \$148           SCHUYLER         247         \$67,284         0         \$0         7         \$962         13         \$139           SCOTLAND         230         \$55,511         0         \$0         3         \$113         1         \$8           SCOTT         3,264         \$1,052,858         3         \$20,638         54         \$3,086         151         \$4,412           SHANNON         689         \$190,101         0         \$0         16         \$1,362         19         \$967           SHELBY         331         \$112,898         1         \$18,150         12         \$510         10         \$1,617           STODDARD         2,514         \$758,861         0         \$0         41         \$3,026         112         \$3,892           STONE         1,223         \$447,753         1         \$167         20         \$4,803         12         \$506           SULLIVAN         381				0		4	. ,		
SALINE         1,459         \$502,137         0         \$0         16         \$1,229         12         \$148           SCHUYLER         247         \$67,284         0         \$0         7         \$962         13         \$139           SCOTLAND         230         \$58,511         0         \$0         3         \$113         1         \$8           SCOTT         3,264         \$1,052,858         3         \$20,638         54         \$3,086         151         \$4,412           SHANNON         689         \$190,101         0         \$0         16         \$1,362         19         \$967           SHELBY         331         \$112,898         1         \$18,150         12         \$510         10         \$1,617           STODDARD         2,514         \$758,861         0         \$0         41         \$3,026         112         \$3,892           STONE         1,223         \$447,753         1         \$167         20         \$4,803         12         \$506           SULLIVAN         381         \$279,144         0         \$0         13         \$2,141         3         \$50           TEXAS         1,486         \$456,787						811			
SCHUYLER         247         \$67,284         0         \$0         7         \$962         13         \$139           SCOTLAND         230         \$58,511         0         \$0         3         \$113         1         \$8           SCOTT         3,264         \$1,052,858         3         \$20,638         54         \$3,086         151         \$4,412           SHANNON         689         \$190,101         0         \$0         16         \$1,362         19         \$967           SHELBY         331         \$112,898         1         \$18,150         12         \$510         10         \$1,617           STODDARD         2,514         \$758,861         0         \$0         41         \$3,026         112         \$3,892           STONE         1,223         \$447,753         1         \$167         20         \$4,803         12         \$506           SULLIVAN         381         \$279,144         0         \$0         13         \$2,141         3         \$50           TANEY         2,539         \$844,405         2         \$13,894         36         \$4,278         57         \$1,713           TEXAS         1,486         \$456,787					` '				
SCOTLAND         230         \$58,511         0         \$0         3         \$113         1         \$8           SCOTT         3,264         \$1,052,858         3         \$20,638         54         \$3,086         151         \$4,412           SHANNON         689         \$190,101         0         \$0         16         \$1,362         19         \$967           SHELBY         331         \$112,898         1         \$18,150         12         \$510         10         \$1,617           STODDARD         2,514         \$758,861         0         \$0         41         \$3,026         112         \$3,892           STONE         1,223         \$447,753         1         \$167         20         \$4,803         12         \$506           SULLIVAN         381         \$279,144         0         \$0         13         \$2,141         3         \$50           TANEY         2,539         \$844,405         2         \$13,849         36         \$4,278         57         \$1,713           TEXAS         1,486         \$456,787         0         \$0         64         \$4,238         69         \$2,258           VERNON         1,292         \$433,691					·				
SCOTT         3,264         \$1,052,858         3         \$20,638         54         \$3,086         151         \$4,412           SHANNON         689         \$190,101         0         \$0         16         \$1,362         19         \$967           SHELBY         331         \$112,898         1         \$18,150         12         \$510         10         \$1,617           STODDARD         2,514         \$758,861         0         \$0         41         \$3,026         112         \$3,892           STONE         1,223         \$447,753         1         \$167         20         \$4,803         12         \$506           SULLIVAN         381         \$279,144         0         \$0         13         \$2,141         3         \$50           TANEY         2,539         \$844,405         2         \$13,849         36         \$4,278         57         \$1,713           TEXAS         1,486         \$456,787         0         \$0         64         \$4,238         69         \$2,258           VERNON         1,292         \$433,691         1         \$3,424         32         \$2,199         19         \$386           WASHINGTON         2,289		230			· ·				
SHANNON         689         \$190,101         0         \$0         16         \$1,362         19         \$967           SHELBY         331         \$112,898         1         \$18,150         12         \$510         10         \$1,617           STODDARD         2,514         \$758,861         0         \$0         41         \$3,026         112         \$3,892           STONE         1,223         \$447,753         1         \$167         20         \$4,803         12         \$506           SULLIVAN         381         \$279,144         0         \$0         13         \$2,141         3         \$50           TANEY         2,539         \$844,405         2         \$13,849         36         \$4,278         57         \$1,713           TEXAS         1,486         \$456,787         0         \$0         64         \$4,238         69         \$2,258           VERNON         1,292         \$433,691         1         \$3,424         32         \$2,199         19         \$386           WARREN         1,379         \$494,069         3         \$13,924         22         \$1,309         32         \$583           WAYNE         1,270         \$4					,				
SHELBY         331         \$112,898         1         \$18,150         12         \$510         10         \$1,617           STODDARD         2,514         \$758,861         0         \$0         41         \$3,026         112         \$3,892           STONE         1,223         \$447,753         1         \$167         20         \$4,803         12         \$506           SULLIVAN         381         \$279,144         0         \$0         13         \$2,141         3         \$50           TANEY         2,539         \$844,405         2         \$13,849         36         \$4,278         57         \$1,713           TEXAS         1,486         \$456,787         0         \$0         64         \$4,238         69         \$2,258           VERNON         1,292         \$433,691         1         \$3,424         32         \$2,199         19         \$386           WARREN         1,379         \$494,069         3         \$13,924         22         \$1,309         32         \$583           WAYNE         1,270         \$421,283         1         \$1,481         36         \$2,222         41         \$1,585           WEBSTER         1,691		· · · · · ·							
STODDARD         2,514         \$758,861         0         \$0         41         \$3,026         112         \$3,892           STONE         1,223         \$447,753         1         \$167         20         \$4,803         12         \$506           SULLIVAN         381         \$279,144         0         \$0         13         \$2,141         3         \$50           TANEY         2,539         \$844,405         2         \$13,849         36         \$4,278         57         \$1,713           TEXAS         1,486         \$456,787         0         \$0         64         \$4,238         69         \$2,258           VERNON         1,292         \$433,691         1         \$3,424         32         \$2,199         19         \$386           WARREN         1,379         \$494,069         3         \$13,924         22         \$1,309         32         \$583           WASHINGTON         2,289         \$913,220         0         \$0         35         \$2,510         17         \$2,216           WAYNE         1,270         \$421,283         1         \$1,481         36         \$2,222         41         \$1,585           WEBSTER         1,691					·				
STONE         1,223         \$447,753         1         \$167         20         \$4,803         12         \$506           SULLIVAN         381         \$279,144         0         \$0         13         \$2,141         3         \$50           TANEY         2,539         \$844,405         2         \$13,849         36         \$4,278         57         \$1,713           TEXAS         1,486         \$456,787         0         \$0         64         \$4,238         69         \$2,258           VERNON         1,292         \$433,691         1         \$3,424         32         \$2,199         19         \$386           WARREN         1,379         \$494,069         3         \$13,924         22         \$1,309         32         \$583           WASHINGTON         2,289         \$913,220         0         \$0         35         \$2,510         17         \$2,216           WAYNE         1,270         \$421,283         1         \$1,481         36         \$2,222         41         \$1,585           WEBSTER         1,691         \$613,688         0         \$0         62         \$7,414         22         \$1,371           WORTH         86 <t< td=""><td>STODDARD</td><td></td><td></td><td>0</td><td></td><td></td><td></td><td></td><td></td></t<>	STODDARD			0					
SULLIVAN         381         \$279,144         0         \$0         13         \$2,141         3         \$50           TANEY         2,539         \$844,405         2         \$13,849         36         \$4,278         57         \$1,713           TEXAS         1,486         \$456,787         0         \$0         64         \$4,238         69         \$2,258           VERNON         1,292         \$433,691         1         \$3,424         32         \$2,199         19         \$386           WARREN         1,379         \$494,069         3         \$13,924         22         \$1,309         32         \$583           WASHINGTON         2,289         \$913,220         0         \$0         35         \$2,510         17         \$2,216           WAYNE         1,270         \$421,283         1         \$1,481         36         \$2,222         41         \$1,585           WEBSTER         1,691         \$613,688         0         \$0         62         \$7,414         22         \$1,371           WORTH         86         \$23,543         0         \$0         2         \$134         2         \$15           WRIGHT         1,456         \$594,					·				
TANEY 2,539 \$844,405 2 \$13,849 36 \$4,278 57 \$1,713 TEXAS 1,486 \$456,787 0 \$0 64 \$4,238 69 \$2,258 VERNON 1,292 \$433,691 1 \$3,424 32 \$2,199 19 \$386 WARREN 1,379 \$494,069 3 \$13,924 22 \$1,309 32 \$583 WASHINGTON 2,289 \$913,220 0 \$0 \$5 \$2,510 17 \$2,216 WAYNE 1,270 \$421,283 1 \$1,481 36 \$2,222 41 \$1,585 WEBSTER 1,691 \$613,688 0 \$0 \$0 62 \$7,414 22 \$1,371 WORTH 86 \$23,543 0 \$0 \$0 2 \$134 2 \$15 WRIGHT 1,456 \$594,603 0 \$0 \$0 20 \$1,799 44 \$2,489 ST. LOUIS CITY 20,566 \$8,490,358 1 \$1,399 887 \$94,721 452 \$16,983	SULLIVAN	381		0					
TEXAS         1,486         \$456,787         0         \$0         64         \$4,238         69         \$2,258           VERNON         1,292         \$433,691         1         \$3,424         32         \$2,199         19         \$386           WARREN         1,379         \$494,069         3         \$13,924         22         \$1,309         32         \$583           WASHINGTON         2,289         \$913,220         0         \$0         35         \$2,510         17         \$2,216           WAYNE         1,270         \$421,283         1         \$1,481         36         \$2,222         41         \$1,585           WEBSTER         1,691         \$613,688         0         \$0         62         \$7,414         22         \$1,371           WORTH         86         \$23,543         0         \$0         2         \$134         2         \$15           WRIGHT         1,456         \$594,603         0         \$0         20         \$1,799         44         \$2,489           ST. LOUIS CITY         20,566         \$8,490,358         1         \$1,399         887         \$94,721         452         \$16,983	TANEY	2.539		2	\$13.849			57	
VERNON         1,292         \$433,691         1         \$3,424         32         \$2,199         19         \$386           WARREN         1,379         \$494,069         3         \$13,924         22         \$1,309         32         \$583           WASHINGTON         2,289         \$913,220         0         \$0         35         \$2,510         17         \$2,216           WAYNE         1,270         \$421,283         1         \$1,481         36         \$2,222         41         \$1,585           WEBSTER         1,691         \$613,688         0         \$0         62         \$7,414         22         \$1,371           WORTH         86         \$23,543         0         \$0         2         \$134         2         \$15           WRIGHT         1,456         \$594,603         0         \$0         20         \$1,799         44         \$2,489           ST. LOUIS CITY         20,566         \$8,490,358         1         \$1,399         887         \$94,721         452         \$16,983									
WARREN         1,379         \$494,069         3         \$13,924         22         \$1,309         32         \$583           WASHINGTON         2,289         \$913,220         0         \$0         35         \$2,510         17         \$2,216           WAYNE         1,270         \$421,283         1         \$1,481         36         \$2,222         41         \$1,585           WEBSTER         1,691         \$613,688         0         \$0         62         \$7,414         22         \$1,371           WORTH         86         \$23,543         0         \$0         2         \$134         2         \$15           WRIGHT         1,456         \$594,603         0         \$0         20         \$1,799         44         \$2,489           ST. LOUIS CITY         20,566         \$8,490,358         1         \$1,399         887         \$94,721         452         \$16,983					,				
WASHINGTON         2,289         \$913,220         0         \$0         35         \$2,510         17         \$2,216           WAYNE         1,270         \$421,283         1         \$1,481         36         \$2,222         41         \$1,585           WEBSTER         1,691         \$613,688         0         \$0         62         \$7,414         22         \$1,371           WORTH         86         \$23,543         0         \$0         2         \$134         2         \$15           WRIGHT         1,456         \$594,603         0         \$0         20         \$1,799         44         \$2,489           ST. LOUIS CITY         20,566         \$8,490,358         1         \$1,399         887         \$94,721         452         \$16,983	WARREN	1,379		3					
WAYNE         1,270         \$421,283         1         \$1,481         36         \$2,222         41         \$1,585           WEBSTER         1,691         \$613,688         0         \$0         62         \$7,414         22         \$1,371           WORTH         86         \$23,543         0         \$0         2         \$134         2         \$15           WRIGHT         1,456         \$594,603         0         \$0         20         \$1,799         44         \$2,489           ST. LOUIS CITY         20,566         \$8,490,358         1         \$1,399         887         \$94,721         452         \$16,983									
WEBSTER     1,691     \$613,688     0     \$0     62     \$7,414     22     \$1,371       WORTH     86     \$23,543     0     \$0     2     \$134     2     \$15       WRIGHT     1,456     \$594,603     0     \$0     20     \$1,799     44     \$2,489       ST. LOUIS CITY     20,566     \$8,490,358     1     \$1,399     887     \$94,721     452     \$16,983		,			T -				
WORTH         86         \$23,543         0         \$0         2         \$134         2         \$15           WRIGHT         1,456         \$594,603         0         \$0         20         \$1,799         44         \$2,489           ST. LOUIS CITY         20,566         \$8,490,358         1         \$1,399         887         \$94,721         452         \$16,983		,							
WRIGHT     1,456     \$594,603     0     \$0     20     \$1,799     44     \$2,489       ST. LOUIS CITY     20,566     \$8,490,358     1     \$1,399     887     \$94,721     452     \$16,983		,							
ST. LOUIS CITY 20,566 \$8,490,358 1 \$1,399 887 \$94,721 452 \$16,983									
		· · · · · ·			,				

NOTE: COUNTY REPRESENTS WHERE THE RECIPIENT LIVES, NOT NECESSARILY WHERE THE SERVICE WAS PROVIDED.

	DDIVATE HOME	PRIVATE HOME	PSYCH CARE	PSYCH CARE	DOVOH DEHAD	DOVOU DELIAD	PSYCH REHAB	DOVOU DELIAD
	ICF/MR	ICF/MR		UNDER AGE 22	PRIVATE	PRIVATE	PUBLIC	PUBLIC
	RECIPIENTS	PAYMENTS	RECIPIENTS	PAYMENTS	RECIPIENTS	PAYMENTS	RECIPIENTS	PAYMENTS
STATE TOTAL	79	\$568,749	36	\$423,747	29,616	\$32,173,691	0	\$0
ADAIR	0	\$0	0	\$0	310	\$372,261	0	\$0
ANDREW	0	\$0	0	\$0	46	\$20,436	0	\$0
ATCHISON	0	\$0	0	\$0	20	\$12,950	0	\$0
AUDRAIN	0	\$0	0	\$0	231	\$324,538	0	\$0
BARRY	0	\$0	0	\$0	165	\$124,374	0	\$0
BARTON	0	\$0	0	\$0	23	\$34,823	0	\$0
BATES	0	\$0	0	\$0	124	\$105,456	0	\$0
BENTON	0	\$0	0	\$0	176	\$135,795	0	\$0
BOLLINGER	0	\$0	0	\$0	167	\$253,639	0	\$0
BOONE	0	\$0	0	\$0	946	\$1,259,037	0	\$0
BUCHANAN	0	\$0	0	\$0	915	\$637,631	0	\$0
BUTLER	0	\$0	0	\$0	382	\$439,216	0	\$0
CALDWELL	0	\$0	0	\$0	35	\$17,807	0	\$0
CALLAWAY	0	\$0	0	\$0	239	\$211,275	0	\$0
CAMDEN	0	\$0	0	\$0	236	\$221,827	0	\$0
CAPE GIRARDEAU	0	\$0	2	\$34,566	492	\$841,257	0	\$0
CARROLL	0	\$0	0	\$0	79	\$57,488	0	\$0
CARTER	0	\$0	0	\$0	39	\$40,093	0	\$0
CASS	0	\$0	0	\$0	379	\$292,579	0	\$0
CEDAR	0	\$0	0	\$0	135	\$318,177	0	\$0
CHARITON	0	\$0	0	\$0	31	\$22,710	0	\$0
CHRISTIAN	0	\$0	0		148	\$188,516	0	\$0
CLARK	0	\$0	0	\$0	49	\$36,200	0	\$0
CLAY	0	\$0	0	\$0	586	\$1,084,025	0	\$0
CLINTON	0	\$0	0	\$0	60	\$49,238	0	\$0
COLE	0	\$0	0	-	509	\$795,758	0	\$0
COOPER	0	\$0	0		79	\$208,781	0	\$0
CRAWFORD	0	\$0	0		272	\$203,741	0	\$0
DADE	0	\$0	0	\$0	11	\$5,622	0	\$0
DALLAS	0	\$0	0	\$0	54	\$56,527	0	\$0
DAVIESS	0	\$0	0	\$0	53	\$29,405	0	\$0
DEKALB	8	\$40,936	0	\$0	39	\$28,869	0	\$0
DENT	0	\$0	1	\$17,283	142	\$111,792	0	\$0
DOUGLAS	0	\$0	0	\$0	13	\$8,583	0	\$0
DUNKLIN	0	\$0	0	\$0	296	\$354,154	0	\$0
FRANKLIN	0	\$0	1	\$9,218	526	\$311,204	0	\$0
GASCONADE	0	\$0	0	\$0	71	\$66,245	0	\$0
GENTRY	0	\$0	0	\$0	17	\$8,735	0	\$0
GREENE	0	\$0	1	\$12,674	1,293	\$1,695,320	0	\$0
GRUNDY	0	\$0	0	\$0	151	\$124,190	0	\$0
HARRISON	0	\$0	0	\$0	46	\$27,546	0	\$0
HENRY	0	\$0	0		302	\$319,421	0	\$0
HICKORY	0	\$0	0	\$0	21	\$27,300	0	\$0
HOLT	0	\$0	0	\$0	21	\$13,754	0	\$0
HOWARD	0	\$0	0	\$0	61	\$47,954	0	\$0
HOWELL	0	\$0	0		199	\$140,938	0	\$0
IRON	0	\$0	0		77	\$56,527	0	\$0
JACKSON	0	\$0	0	\$0	2,887	\$4,189,870	0	\$0
JASPER	0	\$0	0		628	\$709,954	0	\$0
JEFFERSON	8	\$41,230	4	\$31,389	598	\$540,159	0	\$0
JOHNSON	0	\$0	0		264	\$249,713		\$0
KNOX	0	\$0	0		45	\$55,561	0	\$0
LACLEDE	0	\$0	0		384	\$353,588	0	\$0
LAFAYETTE	0	\$0	0		210	\$180,878	0	\$0
LAWRENCE	0	\$0	0		202	\$174,256		\$0
LEWIS	0	\$0	0	,	66	\$62,275		\$0
LINCOLN	0	\$0	3		466	\$285,657	0	\$0
		70		, , <b></b>	. 30	,,	ŭ	70

	PRIVATE HOME	PRIVATE HOME	PSYCH CARE	PSYCH CARE	PSYCH REHAB	PSYCH REHAB	PSYCH REHAB	PSYCH REHAB
	ICF/MR	ICF/MR		UNDER AGE 22	PRIVATE	PRIVATE	PUBLIC	PUBLIC
	RECIPIENTS	PAYMENTS	RECIPIENTS	PAYMENTS	RECIPIENTS	PAYMENTS	RECIPIENTS	PAYMENTS
LINN	0	\$0	0	\$0	135	\$58,999	0	\$0
LIVINGSTON	0	\$0	0	\$0	231	\$107,776	0	\$0
MCDONALD	0	\$0	0	\$0	97	\$83,225	0	\$0
MACON	0	\$0	0	\$0	83	\$72,535	0	\$0
MADISON	0	\$0	0	\$0	146	\$158,517	0	\$0
MARIES	0	\$0	0	\$0	37	\$38,019	0	\$0
MARION	0	\$0	0	\$0	699	\$777,872	0	\$0
MERCER	0	\$0	0	\$0	23	\$15,904	0	\$0
MILLER	0	\$0	0	\$0	197	\$149,918	0	\$0
MISSISSIPPI	0	\$0	0	\$0	112	\$146,383	0	\$0
MONITEAU	0	\$0	0	\$0	33	\$30,506	0	\$0
MONROE	0	\$0	0	\$0	48	\$38,619	0	\$0
MONTGOMERY	0	\$0	1	\$4,033	47	\$26,039	0	\$0
MORGAN	0	\$0	0	\$0	123	\$87,282	0	\$0
NEW MADRID	0	\$0	0	\$0	94	\$140,843	0	\$0
NEWTON	0	\$0	0	\$0	173	\$174,752	0	\$0
NODAWAY	0	\$0	0	\$0	81	\$38,839	0	\$0
OREGON	0	\$0	0	\$0	45	\$37,945	0	\$0
OSAGE	0	\$0	0	\$0	20	\$18,073	0	\$0
OZARK	0	\$0	0	\$0	22	\$12,405	0	\$0
PEMISCOT	0	\$0	0	\$0	134	\$206,021	0	\$0
PERRY	0	\$0	0	\$0	92	\$97,101	0	\$0
PETTIS	0	\$0	0	\$0	261	\$187,899	0	\$0
PHELPS	0	\$0	1	\$6,337	264	\$234,679	0	\$0
PIKE	0	\$0	0	\$0	88	\$82,443	0	\$0
PLATTE	0	\$0	0	\$0	133	\$344,018	0	\$0
POLK	0	\$0	0	\$0	105	\$106,935	0	\$0
PULASKI	0	\$0	0	\$0	264	\$276,656	0	\$0
PUTMAN	0	\$0	0	\$0	25	\$16,419	0	\$0
RALLS	0	\$0	0	\$0	103	\$106,292	0	\$0
RANDOLPH	0	\$0	0	\$0	170	\$124,579	0	\$0
RAY	0	\$0	0	\$0	52	\$77,832	0	\$0
REYNOLDS	0	\$0	0	\$0	31	\$37,751	0	\$0
RIPLEY	0	\$0	0	\$0	65	\$88,821	0	\$0
ST. CHARLES	0	\$0	4	\$43.714	1,200	\$890,594	0	\$0
ST. CLAIR	0	\$0	0	\$0	63	\$80,364	0	\$0
ST. FRANCOIS	0	\$0	0	\$0	680	\$843,071	0	\$0
STE.GENEVIEVE	0	\$0	0	\$0	112	\$110,350	0	\$0
ST. LOUIS COUNTY	18	\$156,169	14	\$169,477	2,346	\$2,053,352	0	\$0
SALINE	0	\$0	0	\$0	113	\$88,870	0	\$0
SCHUYLER	0	\$0	0	\$0	25	\$25,633		\$0
SCOTLAND	0	\$0	0	\$0	28	\$20,650		\$0
SCOTT	0	\$0	2	\$25,348	307	\$352,522	0	\$0
SHANNON	0	\$0	0	\$0	23	\$15,826		\$0
SHELBY	0	\$0	0	\$0	59	\$48,566		\$0
STODDARD	0	\$0	0	\$0	200	\$296,578		\$0
STONE	0	\$0	0	\$0	83	\$123,140		\$0
SULLIVAN	0	\$0	0	\$0	46	\$35,421	0	\$0
TANEY	0	\$0	0	\$0	199	\$227,130		\$0
TEXAS	0	\$0	0	\$0	65	\$49,968		\$0
VERNON	0	\$0	0		219	\$305,003		\$0
WARREN	0	\$0	0	\$0	311	\$167,960		\$0
WASHINGTON	0	\$0	0	\$0	107	\$107,900	0	\$0
WAYNE	0	\$0	0	\$0	110	\$100,283		\$0
WEBSTER	0	\$0	0	\$0	110	\$142,533	0	\$0
WORTH	0	\$0	0	\$0	10	\$4,194	0	\$0
WRIGHT	0	\$0	0	\$0	59	\$35,851	0	\$0
ST. LOUIS CITY	45	\$0 \$330,414		\$0 \$34,566	2,841			\$0
			2		·	\$3,215,565		\$0
NVALID COUNTY	0	\$0	0	\$0	50	\$78,822	0	\$(

	PSYCHOLOGIST	PSYCHOLOGIST	REHAB CENTER	REHAB CENTER	RURAL HEALTH	RURAL HEALTH	STATE INSTIT	STATE INSTIT
	SERVICES	SERVICES	SERVICES	SERVICES	CLINICS	CLINICS	TCM	TCM
CTATE TOTAL	RECIPIENTS	PAYMENTS	RECIPIENTS	PAYMENTS	RECIPIENTS	PAYMENTS	RECIPIENTS	PAYMENTS
STATE TOTAL	7,940	\$794,610	172	\$27,302	42,080	\$4,520,635	4,489	\$1,240,595
ANDREW	31	\$4,752	0	\$0 \$0		\$7,355	1	\$69
ANDREW	23	\$1,089		·		\$7,252	0	
ATCHISON AUDRAIN	0	\$0 \$249	0	\$0		\$4,378	0	
BARRY	6	, ,	0	\$0 \$0	144 485	\$16,658	0	
BARTON	108 50	\$12,126 \$5,511	0	\$0 \$0		\$37,593 \$34,461	0	
BATES	32	\$4,021	0	\$0		\$19,308	0	
BENTON	45	\$2,467	0	\$0	261	\$31,440	0	
BOLLINGER	3	\$431	2	\$110	471	\$49,377	37	\$10,748
BOONE	139	\$9,699	0	\$110	31	\$2,983	166	\$10,746
BUCHANAN	218	\$16,122	1	\$59	81	\$10,140	2	\$484
BUTLER	58	\$6,251	0	\$0	_	\$156,403	171	\$40,824
CALDWELL	5	\$489	0	\$0		\$6,619	0	
CALLAWAY	45	\$3.436	0	\$0		\$5,436	32	\$5,599
CALLAWAT	28	\$2.060	0	\$0	299	\$20,148	0	
CAMBEN CAPE GIRARDEAU	61	\$3.983	3	\$302	1,335	\$133.717	2	\$0 \$242
CARROLL	9	\$3,963 \$2,081	0	\$302	,	\$21,119	18	
CARROLL	10	\$2,081 \$2.031	0	\$0 \$0		\$21,119	9	
CASS	113	\$6,024	0	\$0		\$19,193	3	\$5,214
CEDAR	46	\$3,529	0	\$0	279	\$27,675	0	
CHARITON	7	\$1,058	0	\$0		\$7,005	0	
CHRISTIAN	267	\$30.715	7	\$1,285	432	\$52,576	0	
CLARK	3	\$50,713 \$543	0	\$1,283		\$10,023	0	
CLAY	150	\$9,955	1	\$1,544	17	\$1,195	6	
CLINTON	16	\$1,887	0	\$0	55	\$4,244	0	\$0
COLE	80	\$5,306	0	\$0	16	\$1,150	14	\$3,447
COOPER	26	\$2,049	1	\$35	117	\$9,174	0	
CRAWFORD	49	\$4,585	0	-\$181	816	\$100,070	0	
DADE	38	\$2,681	1	\$93	172	\$27,893	0	
DALLAS	53	\$7,576	0	\$0	793	\$112,725	0	
DAVIESS	2	\$232	0	\$0	137	\$14,665	0	
DEKALB	26	\$1,581	0	\$0		\$2,103	0	
DENT	19	\$2,229	0	\$0	667	\$56,515	3	\$406
DOUGLAS	47	\$4,757	0	\$0	394	\$42,111	25	\$10,584
DUNKLIN	22	\$3,398	1	\$120	1,976	\$229,831	79	\$15,405
FRANKLIN	82	\$6,526	6	\$981	271	\$41,027	5	\$2,799
GASCONADE	12	\$2,107	1	\$50	87	\$9,347	0	\$0
GENTRY	8	\$760	0	\$0		\$18,033		
GREENE	1,318	\$150,046	21	\$2,873	961	\$102,158	25	\$4,812
GRUNDY	8	\$762	0	\$0	205	\$24,680	0	\$0
HARRISON	16	\$1,667	0	\$0	384	\$40,639	0	\$0
HENRY	42	\$6,749	0	\$0	445	\$52,653	0	\$0
HICKORY	19	\$1,429	0	\$0	222	\$30,423	0	\$0
HOLT	4	\$210	0	\$0	21	\$2,485	0	\$0
HOWARD	32	\$1,444	0	\$0	15	\$1,005	3	\$415
HOWELL	54	\$7,719	1	\$47	1,626	\$179,004	2	\$1,832
IRON	64	\$2,819	0	\$0	464	\$56,520	1	\$207
JACKSON	580	\$44,619	20	\$3,123	78	\$9,739	439	\$141,661
JASPER	575	\$62,838	3	\$697	354	\$46,025	0	\$0
JEFFERSON	208	\$14,226	1	\$21	257	\$22,822	175	
JOHNSON	25	\$1,883	0	\$0		\$20,052		
KNOX	1	\$424	0	\$0		\$7,066		
LACLEDE	85	\$9,524	0	\$0		\$33,519		
LAFAYETTE	16	\$976	0	\$0	310	\$30,526		
LAWRENCE	161	\$18,929	1	\$201	389	\$41,937	0	
LEWIS	4	\$1,154	0	\$0		\$11,174	0	\$0
LINCOLN	24	\$1,862	0	\$0	172	\$26,287	18	\$5,383

	PSYCHOLOGIST	PSYCHOLOGIST	REHAB CENTER	REHAB CENTER	RURAL HEALTH	RURAL HEALTH	STATE INSTIT	STATE INSTIT
	SERVICES	SERVICES	SERVICES	SERVICES	CLINICS	CLINICS	TCM	TCM
	RECIPIENTS	PAYMENTS	RECIPIENTS	PAYMENTS	RECIPIENTS	PAYMENTS	RECIPIENTS	PAYMENTS
LINN	8	\$1,219	0	\$0	127	\$12,046	0	\$0
LIVINGSTON	18	\$1,243	0	\$0	417	\$41,678	0	\$0
MCDONALD	41	\$6,010	0	\$0	482	\$47,704	0	\$0
MACON	4	\$533	0	\$0	149	\$10,988	0	\$0
MADISON	50	\$9,541	0	\$0	327	\$32,432	0	\$0
MARIES	27	\$720	0	\$0	77	\$5,882	0	\$0
MARION	22	\$1,632	3	\$222	423	\$25,986	1	\$302
MERCER	0	\$0	0	\$0	40	\$5,126	0	\$0
MILLER	17	\$1,802	0	\$0	176	\$11,319	0	\$0
MISSISSIPPI	5	\$1,775	2	\$86	847	\$101,037	0	\$0
MONITEAU	10	\$1,202	0	\$0	19	\$2,100	2	\$527
MONROE	2	\$332	0	\$0	66	\$4,293	0	\$0
MONTGOMERY	13	\$527	0	\$0	147	\$17,223	9	\$2,030
MORGAN	38	\$2,373	0	\$0	145	\$13,710	0	\$0
NEW MADRID	19	\$1,619	9	\$761	1,078	\$126,237	0	\$0
NEWTON	193	\$17,763	6	\$1,389	307	\$30,752	1	\$173
NODAWAY	9	\$755	0	\$0	439	\$58,783	0	\$0
OREGON	12	\$4,300	4	\$767	450	\$59,117	58	\$13,686
OSAGE	15	\$1,446	0	\$0	13	\$1,030	0	\$0
OZARK	14	\$2,147	0	\$0	231	\$30,083	0	\$0
PEMISCOT	22	\$2,321	0	\$0	1,682	\$193,161	1	\$9
PERRY	8	\$78	0	\$0	301	\$36,439	0	\$0
PETTIS	87	\$6,263	9	\$2,683	59	\$6,994	1	\$432
PHELPS	63	\$5,291	0	\$0	443	\$31,392	1	\$207
PIKE	8	\$228	0	\$0	219	\$22,121	5	\$475
PLATTE	38	\$2,219	1	\$16	3	\$67	0	
POLK	113	\$17,986	1	\$481	741	\$97,629	4	\$613
PULASKI	30	\$4,064	0	\$0	374	\$27,485	0	
PUTMAN	4	\$955	0	\$0	113	\$15,435	0	
RALLS	4	\$469	0	\$0	53	\$4,390	0	\$0
RANDOLPH	21	\$2,121	2	\$417	140	\$12,870	0	
RAY	15	\$1,458	0	\$0	148	\$10,335	0	\$0
REYNOLDS	24	\$4,920	0	\$0	190	\$24,037	18	\$2,611
RIPLEY	28	\$5,089	0	\$0	821	\$77,808	39	\$9,996
ST. CHARLES	90	\$10,673	1	\$18	14	\$1,945	386	\$90,884
ST. CLAIR	14	\$1,552	0	\$0	251	\$29,545	0	\$0
ST. FRANCOIS	100	\$5,654	13	\$813	760	\$64,488	4	\$1,262
STE.GENEVIEVE	3	\$532	0	\$0	195		0	. ,
ST. LOUIS COUNTY	466	\$33,530	10	\$1,762	23			\$574,776
SALINE	48	\$4,552	1	\$134	196		2	\$294
SCHUYLER	3	\$606	0	\$0		. ,		
SCOTLAND	3	\$180	0	\$0	150	\$16,415		
SCOTT	46	\$6,439	20	\$2,765	1,716	\$212,083		\$164
SHANNON	7	\$1,114	0	\$0		\$45,313		\$1,270
SHELBY	2	\$60	0	\$0		\$2,350		
STODDARD	15	\$1,767	3	\$316	1,536	\$157,656		\$717
STONE	89	\$12,494	2	\$271	430	\$42,537		\$130
SULLIVAN	6	\$998	0	\$0		\$57,073		
TANEY	164	\$23,221	3	\$678	921	\$102,433	1	\$164
TEXAS	36	\$6,580	1	\$226	867	\$96,603		\$86
VERNON	176	\$22,082	0	\$0				-
WARREN	17	\$2,314	0	\$0	21	\$4,145		\$2,627
WASHINGTON	18	\$1,929	2	\$191	445	\$60,588	2	\$156
WAYNE	17	\$3,077	0	\$0		\$73,881	3	
WEBSTER	128	\$14,166	1	\$73	304	\$46,454	1	\$458
WORTH	0	\$14,100	0	\$0	42	\$4,051	0	
WRIGHT	87	\$8,147	0	\$0 \$0	880	\$97,804		\$11,094
ST. LOUIS CITY	235	\$17,870	7	\$1,873	22	\$2,326		
INVALID COUNTY		\$1,099	0	\$1,073				. ,
INVALID COUNTY	15	\$1,099	0	\$0	53	\$9,694	44	\$14,36

#### TABLE 23 MO HEALTHNET RECIPIENTS AND PAYMENTS - GRAND TOTAL JUNE 2016

**CAPITATION: 614,502** 

ELIGIBILITY CATEGORY: ALL CATEGORIES NUMBER OF ELIGIBLES ENROLLED ON 06/30/16: 982,776

			COST PER	UNITS OF	UNITS PER	COST PER
	EXPENDITURES	RECIPIENTS	RECIPIENT	SERVICE	RECIPIENT	SERVICE
NURSING FACILITIES	\$91,331,808.00	23,993 *	\$3,806.60	168,439	7.0	\$542.22
HOSPITALS	\$97,259,649.57	112.643 *	\$863.43	1,148,272	10.2	\$84.70
INPATIENT	\$44,388,807.21	7,650	\$5,802.46	68,075	8.9	\$652.06
OUTPATIENT	\$52,870,842.36	109,756	\$481.71	1,080,197	9.8	\$48.95
						·
DENTAL SERVICES	\$1,348,916.69	9,038 *	\$149.25	32,397	3.6	\$41.64
PHARMACY	COO OOC E7E 44	272,054 *	¢200.25	1.007.110	3.9	\$91.84
PHARMACT	\$98,006,575.41	272,054	\$360.25	1,067,118	3.9	\$91.84
PART D - COPAYS	\$442,576.69	74,280 *	\$5.96	544,345	7.3	\$0.81
PHYSICIAN RELATED	\$43,318,402.65	213,842 *	\$202.57	2,106,442	9.9	\$20.56
PHYSICIAN	\$591,184.25	6,658	\$88.79	15,551	2.3	\$38.02
CLINIC	\$25,874,086.93	145,913	\$177.33	1,736,608	11.9	\$14.90
FAMILY PLANNING	\$1,522,872.52	14,797	\$102.92	36,150	2.4	\$42.13
X-RAY AND LAB	\$2,881,615.20	32,796	\$87.86	110,955	3.4	\$25.97
NURSE PRACTITIONER	\$10,996.78	207	\$53.12	548	2.6	\$20.07
PODIATRY	\$249,089.04	6,851	\$36.36	11,764	1.7	\$21.17
CRNA SERVICES	\$75.35	1 10 100	\$0.00	70	0.0	\$0.00
RURAL HEALTH CLINICS	\$4,517,220.01	42,108	\$107.28	60,208	1.4	\$75.03
CASE MANAGEMENT	\$17,322.86	521	\$33.25	573	1.1	\$30.23
FED QUALIFIED HEALTH CARE	\$6,859,330.16	23,228	\$295.30	105,565	4.5	\$64.98
PSYCHOLOGIST SERVICES	\$794,609.55	7,984	\$99.53	28,450	3.6	\$27.93
IN-HOME SERVICES	\$61,059,657.52	54,581 *	\$1,118.70	14,371,980	263.3	\$4.25
HOME HEALTH SERVICES	\$381,034.96	810	\$470.41	37,333	46.1	\$10.21
ADULT DAY HEALTH CARE	\$1,143,865.17	1.070	\$1.069.03	506,879	473.7	\$2.26
AGED AND DISABLED WAIVER	\$4,954,566.50	10,596	\$467.59	1,199,520	113.2	\$4.13
PERSONAL CARE	\$53,054,750.21	50,395	\$1,052.78	12,429,286	246.6	\$4.27
AIDS WAIVER	\$166,867.05	40	\$4,171.68	3,977	99.4	\$41.96
PHYSICAL DISABLED WAIVER	\$1,239,505.38	146	\$8,489.76	162,396	1,112.3	\$7.63
INDEPENDENT LIVING WAIVER	\$119,068.25	130	\$915.91	32,589	250.7	\$3.65
INDEPENDENT ENTITO WATER	ψ113;000.23	100	ψ313.31	32,303	230.1	ψ0.00
REHAB AND SPECIALTY SERVICES	\$21,549,643.76	960.884 *	\$22.43	3,187,068	3.3	\$6.76
AUDIOLOGY SERVICES	\$40,604.58	418	\$97.14	1,334	3.2	\$30.44
OPTOMETRIC SERVICES	\$682.087.75	11.149	\$61.18	31.379	2.8	\$21.74
DURABLE MEDICAL EQUIPMENT	\$4,957,358.08	27,531	\$180.06	1,174,023	42.6	\$4.22
AMBULANCE SERVICES	\$4,736,735.87	11,134	\$425.43	262,476	23.6	\$18.05
REHABILITATION CENTER	\$27,302.09	172	\$158.73	4,354	25.3	\$6.27
HOSPICE	\$7,977,396.62	1,971	\$4,047.39	65,458	33.2	\$121.87
NON-EMERGENCY TRANS	\$3,122,060.31	956,338	\$3.26	1,647,605	1.7	\$1.89
NON-PARTICIPATING PROV	\$5,046.02	122	\$41.36	374	3.1	\$13.49
COMPREHENSIVE DAY REHAB	\$0.00	0	\$0.00	0	0.0	\$0.00
DISEASE MANAGEMENT	\$1,052.44	43	\$24.48	65	1.5	\$16.19
						·
BUY-IN PREMIUMS	\$17,377,694.90	140,303 **	\$123.86			
PART-A	\$482,956.00	1,207	\$400.13			
PART-B	\$16,894,738.90	139,096	\$121.46			
MENTAL LIEALTH CERVICES	\$400 F00 470 00	F0 000 *	CO 400 CO	5 000 000	404.5	COO 74
MENTAL HEALTH SERVICES	\$109,530,179.23	52,092 *	\$2,102.63	5,289,860	101.5	\$20.71
PRIVATE HOME ICF/ID	\$568,748.85	79	\$7,199.35	2,555	32.3	\$222.60
ID/DD WAIVER PSYCH REHAB-PRIVATE	\$62,674,800.06	10,182	\$6,155.45	2,091,499	205.4	\$29.97
CSTAR - PRIVATE	\$32,173,690.70	29,829	\$1,078.60 \$076.04	1,394,216	46.7	\$23.08 \$13.40
TARGETED CASE MANAGEMENT	\$5,378,935.81 \$5,336,131.82	5,511 14,866	\$976.04 \$358.95	433,934 608,697	78.7 40.9	\$12.40 \$8.77
COMMUNITY SUPPORT WAIVER	\$3,397,871.99	1,865	\$1,821.92	758,959	406.9	\$4.48
COMMUNITY SUFFORT WAIVER	φ3,397,671.99	1,003	\$1,021.92	730,939	400.9	<del> </del>
STATE INSTITUTIONS	\$14,085,998.49	6,425 *	\$2,192.37	200,261	31.2	\$70.34
ICF/INTELLECTUAL DISABILITIES	\$7,047,080.89	342	\$20,605.50	10,297	30.1	\$684.38
MENTAL HOSPITAL	\$13,850.90	1	\$13,850.90	30	30.0	\$461.70
PSYCH CARE UNDER AGE 22	\$423,746.66	36	\$11,770.74	776	21.6	\$546.07
PSYCH REHAB-PUBLIC	\$0.00	0	\$0.00	0	0.0	\$0.00
CSTAR - PUBLIC	\$0.00	0	\$0.00	0	0.0	\$0.00
TARGETED CASE MANAGEMENT	\$1,240,594.80	4,489	\$276.36	143,587	32.0	\$8.64
FSD CASE MANAGEMENT	\$5,360,725.24	1,612	\$3,325.51	45,571	28.3	\$117.63
		-11-1-	, , , , , , , , , , , , , , , , , , , ,			
EPSDT SERVICES	\$13,537,498.13	58,824 *	\$230.14	1,733,680	29.5	\$7.81
EPSDT SCREENINGS	\$587,955.65	6,673	\$88.11	7,082	1.1	\$83.02
EPSDT REFERRAL SERVICES	\$12,839,322.48	55,867	\$229.82	1,725,596	30.9	\$7.44
EPSDT TARGETED CASE MGMT	\$110,220.00	1,016	\$108.48	1,002	1.0	\$110.00
MANAGED CARE PREMIUMS	\$114,130,215.51	614,502 *	\$185.73			
TOTAL	\$682,978,816.55	1,060,086 *	\$644.27		1	

<sup>\*</sup> Unduplicated total. \*\* Recipients are not added to the total.

Note: 1) Total expenditures do not include \$4,531.64. 2) The number of eligibles enrolled on the last day of the month is a point in time count of eligibles active on that date. 3) Women's Health Services was removed from grand total in July 2009. 4) Beginning August 2012, coding changes were made to allow for more timely reporting of MO HealthNet eligibles. August numbers reflect the coding change while July numbers reflect the prior method of waiting two months for data. 5) Capitation information provides the number of unduplicated individuals for which a claim was paid/adjusted during the month. 6) Managed Care enrollment includes both current and prior period enrollment paid in this month. Enrollment may appear higher than previous reports due to prior period adjustments in the Managed Care rates.

ELIGIBILITY CATEGORY: OLD AGE ASSISTANCE NUMBER OF ELIGIBLES ENROLLED ON 06/30/16: 64,257

			COST PER	UNITS OF	UNITS PER	COST PER
	EXPENDITURES	RECIPIENTS	RECIPIENT	SERVICE	RECIPIENT	SERVICE
NURSING FACILITIES	\$63,838,792.06	17,265 *	\$3,697.58	126,708	7.3	\$503.83
HOSPITALS	\$5,364,462.79	13,449 *	\$398.87	140,215	10.4	\$38.26
INPATIENT	\$1,728,229.08	274	\$6,307.41	3,143	11.5	\$549.87
OUTPATIENT	\$3,636,233.71	13,346	\$272.46	137,072	10.3	\$26.53
DENTAL SERVICES	\$148,281.16	1.098 *	\$135.05	1.712	1.6	\$86.61
DENTAL SERVICES	\$140,201.10	1,098	φ133.03	1,712	1.0	\$60.01
PHARMACY	\$2,880,202.58	17,227 *	\$167.19	88,634	5.2	\$32.50
PART D - COPAYS	\$141,010.39	25,859 *	\$5.45	184,438	7.1	\$0.76
PHYSICIAN RELATED	\$4,149,661.68	35,624 *	\$116.49	371,561	10.4	\$11.17
PHYSICIAN	\$93,494.63	1,803	\$51.86	4,051	2.3	\$23.08
CLINIC	\$3,175,973.57	27,970	\$113.55	327,309	11.7	\$9.70
FAMILY PLANNING	\$371.72	4	\$92.93	4	1.0	\$92.93
X-RAY AND LAB	\$196,767.79	4,818	\$40.84	17,203	3.6	\$11.44
NURSE PRACTITIONER	\$3,806.04	69	\$55.16	276	4.0	\$13.79
PODIATRY	\$57,324.09	3,008	\$19.06	4,927	1.6	\$11.63
CRNA SERVICES RURAL HEALTH CLINICS	\$0.00 \$371,381.50	0 7,532	\$0.00 \$49.31	0 11.079	0.0 1.5	\$0.00 \$33.52
CASE MANAGEMENT	\$0.00	7,552	\$0.00	11,079	0.0	\$0.00
FED QUALIFIED HEALTH CARE	\$207,779.03	893	\$232.68	3,562	4.0	\$58.33
PSYCHOLOGIST SERVICES	\$42,763.31	1,193	\$35.85	3,150	2.6	\$13.58
IN-HOME SERVICES	\$22.739.042.29	20,055 *	\$1,133.83	5,230,395	260.8	\$4.35
HOME HEALTH SERVICES	\$26,009.53	20,033	\$426.39	1,134	18.6	\$22.94
ADULT DAY HEALTH CARE	\$0.00	0	\$0.00	0	0.0	\$0.00
AGED AND DISABLED WAIVER	\$4,702,845.33	9,891	\$475.47	1,132,659	114.5	\$4.15
PERSONAL CARE	\$17,999,488.36	18,424	\$976.96	4,095,063	222.3	\$4.40
AIDS WAIVER	\$7,060.84	2	\$3,530.42	215	107.5	\$32.84
PHYSICAL DISABLED WAIVER	\$0.00	0	\$0.00	0	0.0	\$0.00
INDEPENDENT LIVING WAIVER	\$3,638.23	4	\$909.56	1,324	331.0	\$2.75
REHAB AND SPECIALTY SERVICES	\$8.458.819.93	65,725 *	\$128.70	651,337	9.9	\$12.99
AUDIOLOGY SERVICES	\$15,267.35	126	\$120.70	273	2.2	\$12.99 \$55.92
OPTOMETRIC SERVICES	\$103,620.18	2,317	\$44.72	4,712	2.0	\$21.99
DURABLE MEDICAL EQUIPMENT	\$669,226.42	7,962	\$84.05	389,109	48.9	\$1.72
AMBULANCE SERVICES	\$580,358.78	3,046	\$190.53	61,966	20.3	\$9.37
REHABILITATION CENTER	\$17,998.49	89	\$202.23	3,125	35.1	\$5.76
HOSPICE	\$6,248,663.60	1,613	\$3,873.94	53,236	33.0	\$117.38
NON-EMERGENCY TRANS	\$820,958.14	64,782	\$12.67	138,712	2.1	\$5.92
NON-PARTICIPATING PROV COMPREHENSIVE DAY REHAB	\$2,398.17 \$0.00	60 0	\$39.97 \$0.00	181 0	3.0	\$13.25 \$0.00
DISEASE MANAGEMENT	\$328.80	9	\$36.53	23	2.6	\$14.30
	<b>\$620.00</b>	Ů	φοσίου	20	210	φ11100
BUY-IN PREMIUMS	\$5,667,423.10	43,884 **	\$129.15			
PART-A	\$456,857.80	1,144	\$399.35			
PART-B	\$5,210,565.30	42,740	\$121.91			
MENTAL HEALTH SERVICES	\$6,985,869.07	2,038 *	\$3,427.81	237,182	116.4	
PRIVATE HOME ICF/ID	\$43,346.89	7	\$6,192.41		29.0	\$213.53
ID/DD WAIVER	\$5,386,244.00	746	\$7,220.17		168.2	\$42.92
PSYCH REHAB-PRIVATE CSTAR - PRIVATE	\$1,234,087.42 \$29,109.08	1,135	\$1,087.30 \$485.15		62.5 48.5	\$17.39 \$10.01
TARGETED CASE MANAGEMENT	\$29,109.08	60 625	\$409.79		47.2	\$8.69
COMMUNITY SUPPORT WAIVER	\$36,963.21	22	\$1,680.15		369.2	\$4.55
	A		A			A /
STATE INSTITUTIONS	\$1,387,399.38	237 *	\$5,854.01	7,823	33.0	\$177.35
ICF/INTELLECTUAL DISABILITIES MENTAL HOSPITAL	\$1,323,030.40 \$13,850.90	67 1	\$19,746.72 \$13,850.90	1,946 30	29.0 30.0	\$679.87 \$461.70
PSYCH CARE UNDER AGE 22	\$0.00	0	\$0.00			\$0.00
PSYCH REHAB-PUBLIC	\$0.00	0	\$0.00	0	0.0	\$0.00
CSTAR - PUBLIC	\$0.00	0	\$0.00		***	\$0.00
TARGETED CASE MANAGEMENT FSD CASE MANAGEMENT	\$50,518.08 \$0.00	169 0	\$298.92 \$0.00		34.6 0.0	\$8.64 \$0.00
I OD OAGE WANAGEWENT	φυ.υυ	U	φυ.00	U	0.0	φυ.00
EPSDT SERVICES	\$6,496.45	86 *	\$75.54	2,041	23.7	\$3.18
EPSDT SCREENINGS	\$0.00	0	\$0.00		0.0	\$0.00
EPSDT REFERRAL SERVICES	\$6,496.45	86	\$75.54		23.7	\$3.18
EPSDT TARGETED CASE MGMT	\$0.00	0	\$0.00	0	0.0	\$0.00
MANAGED CARE PREMIUMS	\$0.00	0 *	\$0.00			
TOTAL	\$121,767,460.88	73,215 *	\$1,663.15			
I	Ψ121,101,700.00	10,410	ψ1,000.10			

<sup>\*</sup> Unduplicated total.

<sup>\*\*</sup> Recipients are not added to the total.

ELIGIBILITY CATEGORY: MO HEALTHNET FOR FAMILIES - ADULTS & CHILDREN NUMBER OF ELIGIBLES ENROLLED ON 06/30/16: 276,137

			COST PER	UNITS OF	UNITS PER	COST PER
	EXPENDITURES	RECIPIENTS	RECIPIENT	SERVICE	RECIPIENT	SERVICE
NURSING FACILITIES	\$47,429.46	9 *	\$5,269.94	28	3.1	\$1,693.91
HOSPITALS	\$10,268,427.67	17,030 *	\$602.96	108,724	6.4	\$94.44
INPATIENT	\$3,138,734.73	642	\$4,888.99	4,957	7.7	\$633.19
OUTPATIENT	\$7,129,692.94	16,818	\$423.93	103,767	6.2	\$68.71
DENTAL SERVICES	\$206.654.06	1.300 *	\$158.96	6.194	4.8	\$33.36
DENTAL SERVICES	\$200,034.00	1,300	φ156.90	6,194	4.0	φ33.30
PHARMACY	\$17,846,186.89	67,024 *	\$266.27	189,709	2.8	\$94.07
PART D - COPAYS	\$995.21	201 *	\$4.95	1,278	6.4	\$0.78
DUVOIGIAN DEL ATED	A5 070 740 47	07.000 #	0405.45	474 400		<b>A</b> 00.04
PHYSICIAN RELATED PHYSICIAN	\$5,079,716.17 \$39,863.14	27,392 * 425	\$185.45 \$93.80	171,408 652	6.3 1.5	\$29.64 \$61.14
CLINIC	\$2,003,639.40	13,322	\$150.40	119,872	9.0	\$16.71
FAMILY PLANNING	\$523,156.81	5,779	\$90.53	10.415	1.8	\$50.23
X-RAY AND LAB	\$393,913.90	3,790	\$103.94	10,710	2.8	\$36.78
NURSE PRACTITIONER	\$35.74	1	\$35.74	1	1.0	\$35.74
PODIATRY	\$15,754.61	191	\$82.48	325	1.7	\$48.48
CRNA SERVICES	\$0.00	0	\$0.00	0	0.0	\$0.00
RURAL HEALTH CLINICS	\$812,316.52	5,907	\$137.52	7,843	1.3	\$103.57
CASE MANAGEMENT	\$869.94	43	\$20.23	44	1.0	\$19.77
FED QUALIFIED HEALTH CARE	\$1,175,199.42	4,352	\$270.04	18,040	4.2	\$65.14
PSYCHOLOGIST SERVICES	\$114,966.69	778	\$147.77	3,506	4.5	\$32.79
IN-HOME SERVICES	\$221,366.32	253 *	\$874.97	51,358	203.0	\$4.31
HOME HEALTH SERVICES	\$7,801.61	23	\$339.20	267	11.6	\$29.22
ADULT DAY HEALTH CARE	\$0.00	0	\$0.00	0	0.0	\$0.00
AGED AND DISABLED WAIVER	\$0.00	0	\$0.00	0	0.0	\$0.00
PERSONAL CARE	\$213,564.71	220	\$970.75	51,091	232.2	\$4.18
AIDS WAIVER	\$0.00	0	\$0.00	0	0.0	\$0.00
PHYSICAL DISABLED WAIVER	\$0.00	0	\$0.00	0	0.0	\$0.00
INDEPENDENT LIVING WAIVER	\$0.00	0	\$0.00	0	0.0	\$0.00
REHAB AND SPECIALTY SERVICES	\$917,157.13	277,047 *	\$3.31	471,396	1.7	\$1.95
AUDIOLOGY SERVICES	\$14,045.93	40	\$351.15	163	4.1	\$86.17
OPTOMETRIC SERVICES	\$96,163.85	1,368	\$70.30	4.727	3.5	\$20.34
DURABLE MEDICAL EQUIPMENT	\$281,103.36	791	\$355.38	8,214	10.4	\$34.22
AMBULANCE SERVICES	\$414,030.45	565	\$732.80	16,491	29.2	\$25.11
REHABILITATION CENTER	\$1,094.42	6	\$182.40	123	20.5	\$8.90
HOSPICE	\$17,057.54	4	\$4,264.39	117	29.3	\$145.79
NON-EMERGENCY TRANS	\$93,622.80	276,974	\$0.34	441,559	1.6	\$0.21
NON-PARTICIPATING PROV	\$0.00	0	\$0.00	0	0.0	\$0.00
COMPREHENSIVE DAY REHAB DISEASE MANAGEMENT	\$0.00	0	\$0.00	0	0.0	\$0.00
DISEASE MANAGEMENT	\$38.78	2	\$19.39	2	1.0	\$19.39
BUY-IN PREMIUMS	-\$255.70	41 **	-\$6.24			
PART-A	\$0.00	0	\$0.00			
PART-B	-\$255.70	41	-\$6.24			
MENTAL HEALTH SERVICES	\$5,029,939.67	6,291 *	\$799.55	287,602	45.7	\$17.49
PRIVATE HOME ICF/ID	\$0.00	0	\$0.00	0	0.0	
ID/DD WAIVER	\$138,296.60	125	\$1,106.37	18,855	150.8	\$7.33
PSYCH REHAB-PRIVATE	\$2,930,378.59	3,607	\$812.41	89,190	24.7	\$32.86
CSTAR - PRIVATE	\$1,651,525.47	1,870	\$883.17	140,129	74.9	
TARGETED CASE MANAGEMENT	\$242,225.80	961	\$252.06	26,885	28.0	
COMMUNITY SUPPORT WAIVER	\$67,513.21	41	\$1,646.66	12,543	305.9	\$5.38
STATE INSTITUTIONS	\$195,551.04	355 *	\$550.85	10,023	28.2	\$19.51
ICF/INTELLECTUAL DISABILITIES	\$0.00	0	\$0.00	0	0.0	
MENTAL HOSPITAL	\$0.00	0	\$0.00	0	0.0	
PSYCH CARE UNDER AGE 22	\$110,611.20	10	\$11,061.12	192	19.2	\$576.10
PSYCH REHAB-PUBLIC	\$0.00	0	\$0.00	0	0.0	
CSTAR - PUBLIC TARGETED CASE MANAGEMENT	\$0.00 \$84,939.84	0 347	\$0.00 \$244.78	0 9,831	0.0 28.3	\$0.00 \$8.64
FSD CASE MANAGEMENT	\$84,939.84	0	\$244.78 \$0.00	9,831	0.0	
			·			
EPSDT SERVICES	\$2,257,799.55	11,806 *	\$191.24	323,898	27.4	\$6.97
EPSDT SCREENINGS	\$79,392.66	911	\$87.15	933	1.0	
EPSDT REFERRAL SERVICES	\$2,178,406.89	11,417	\$190.80	322,965	28.3	\$6.75
EPSDT TARGETED CASE MGMT	\$0.00	0	\$0.00	0	0.0	\$0.00
MANAGED CARE PREMIUMS	\$31,385,415.55	222,793 *	\$140.87			
TOTAL						
TOTAL	\$73,456,383.02	312,797 *	\$234.84			

<sup>\*</sup> Unduplicated total.

<sup>\*\*</sup> Recipients are not added to the total.

ELIGIBILITY CATEGORY: MO HEALTHNET FOR FAMILIES - ADULTS NUMBER OF ELIGIBLES ENROLLED ON 06/30/16: 94,320

	EXPENDITURES	DECIDIENTS	COST PER	UNITS OF SERVICE	UNITS PER	COST PER
NURSING FACILITIES	\$40.471.79	RECIPIENTS 7 *	\$5,781.68	SERVICE 25	RECIPIENT 3.6	\$ERVICE \$1,618.87
NORSING FACILITIES	φ <del>4</del> 0,471.79	1	φ5,761.00	2.5	3.0	φ1,010.07
HOSPITALS	\$6,197,841.62	9,816 *	\$631.40	78,441	8.0	\$79.01
INPATIENT	\$1,579,901.16	380	\$4,157.63	2,229	5.9	\$708.79
OUTPATIENT	\$4,617,940.46	9,723	\$474.95	76,212	7.8	\$60.59
DENTAL SERVICES	\$14,991.17	76 *	\$197.25	370	4.9	\$40.52
PHARMACY	\$9,938,712.26	33,659 *	\$295.28	119,582	3.6	\$83.11
PART D - COPAYS	\$980.62	195 *	\$5.03	0	0.0	\$0.00
PHYSICIAN RELATED	\$3,102,480.25	15,644 *	\$198.32	101,405	6.5	\$30.59
PHYSICIAN	\$25,277.60	243	\$104.02	410	1.7	\$61.65
CLINIC	\$1,453,890.53	8,393	\$173.23	73,861	8.8	\$19.68
FAMILY PLANNING	\$391,961.59	3,994	\$98.14	8,197	2.1	\$47.82
X-RAY AND LAB	\$308,937.64	2,737	\$112.87	8,245	3.0	\$37.47
NURSE PRACTITIONER	\$35.74	1	\$35.74	1	1.0	\$35.74
PODIATRY	\$10,166.19	128	\$79.42	223	1.7	\$45.59
CRNA SERVICES	\$0.00	0	\$0.00	0	0.0	\$0.00
RURAL HEALTH CLINICS	\$448,006.56	3,008	\$148.94	4,152	1.4	\$107.90
CASE MANAGEMENT	\$739.86	36	\$20.55	36	1.0	\$20.55
FED QUALIFIED HEALTH CARE	\$427,280.54	1,981	\$215.69	5,479	2.8	\$77.99
PSYCHOLOGIST SERVICES	\$36,184.00	343	\$105.49	801	2.3	\$45.17
IN-HOME SERVICES	\$219,643.43	249 *	\$882.10	51,220	205.7	\$4.29
HOME HEALTH SERVICES	\$219,643.43	249 "	\$321.23	217	10.9	\$4.29 \$29.61
ADULT DAY HEALTH CARE	\$0.00	0	\$0.00	0	0.0	\$0.00
AGED AND DISABLED WAIVER	\$0.00	0	\$0.00	0	0.0	\$0.00
PERSONAL CARE	\$213.218.87	219	\$973.60	51,003	232.9	\$4.18
AIDS WAIVER	\$0.00	0	\$0.00	0	0.0	\$0.00
PHYSICAL DISABLED WAIVER	\$0.00	0	\$0.00	0	0.0	\$0.00
INDEPENDENT LIVING WAIVER	\$0.00	0	\$0.00	0	0.0	\$0.00
REHAB AND SPECIALTY SERVICES	\$423,896.20	94,818 *	\$4.47	172,768	1.8	\$2.45
AUDIOLOGY SERVICES	\$198.82	9	\$22.09	9	1.0	\$22.09
OPTOMETRIC SERVICES	\$30,716.35	456	\$67.36	1,491	3.3	\$20.60
DURABLE MEDICAL EQUIPMENT	\$88,101.94	451	\$195.35	4,646	10.3	\$18.96
AMBULANCE SERVICES REHABILITATION CENTER	\$260,373.24	386	\$674.54	9,583	24.8	\$27.17
HOSPICE	\$149.42	1 2	\$149.42	33 57	33.0	\$4.53
	\$8,048.25	94,778	\$4,024.13		28.5	\$141.20
NON-EMERGENCY TRANS	\$36,308.18		\$0.38	156,949	1.7	\$0.23
NON-PARTICIPATING PROV	\$0.00 \$0.00	0	\$0.00 \$0.00	0	0.0	\$0.00
COMPREHENSIVE DAY REHAB DISEASE MANAGEMENT	\$0.00	0	\$0.00	0	0.0	\$0.00 \$0.00
				Ť	0.0	Ψ0.00
BUY-IN PREMIUMS	-\$255.70	41 **	-\$6.24			
PART-A	\$0.00	0 41	\$0.00			
PART-B	-\$255.70	41	-\$6.24			
MENTAL HEALTH SERVICES	\$2,127,643.44	3,013 *	\$706.15	135,618	45.0	\$15.69
PRIVATE HOME ICF/ID	\$0.00	0	\$0.00	0	0.0	\$0.00
ID/DD WAIVER	\$1,285.24	3	\$428.41	149	49.7	\$8.63
PSYCH REHAB-PRIVATE	\$984,891.24	1,470	\$669.99	30,946	21.0	\$31.83
CSTAR - PRIVATE	\$1,119,893.89	1,574	\$711.50	102,097	64.9	\$10.97
TARGETED CASE MANAGEMENT	\$19,202.93	66	\$290.95	2,038	30.9	\$9.42
COMMUNITY SUPPORT WAIVER	\$2,370.14	1	\$2,370.14	388	388.0	\$6.11
STATE INSTITUTIONS	\$5.006.00	17 *	\$244 F2	670	20.5	\$0.64
STATE INSTITUTIONS ICF/INTELLECTUAL DISABILITIES	\$5,806.08 \$0.00	0	\$341.53 \$0.00	672 0	39.5 0.0	\$8.64 \$0.00
MENTAL HOSPITAL	\$0.00	0	\$0.00 \$0.00	0	0.0	\$0.00
PSYCH CARE UNDER AGE 22	\$0.00	0	\$0.00	0	0.0	\$0.00
PSYCH CARE UNDER AGE 22 PSYCH REHAB-PUBLIC	\$0.00	0	\$0.00	0	0.0	\$0.00
CSTAR - PUBLIC	\$0.00	0	\$0.00	0	0.0	\$0.00
TARGETED CASE MANAGEMENT	\$5,806.08	17	\$341.53	672	39.5	\$8.64
FSD CASE MANAGEMENT	\$0.00	0	\$0.00	0	0.0	\$0.00
EDENT SERVICES	¢47.007.00	470 *	<b>\$00.40</b>	005	2.5	#00.00
EPSDT SERVICES EPSDT SCREENINGS	\$17,097.09 \$265.20	172 * 3	\$99.40 \$88.40	605 3	3.5 1.0	\$28.26 \$88.40
EPSDT SCREENINGS EPSDT REFERRAL SERVICES	\$265.20 \$16,831.89	170	\$99.01	602	3.5	\$88.40 \$27.96
EPSDT TARGETED CASE MGMT	\$0.00	0	\$0.00	0	0.0	\$0.00
				ŭ	5.5	<b>\$3.30</b>
MANAGED CARE PREMIUMS	\$17,179,078.55	73,525 *	\$233.65			
TOTAL	\$39,268,386.80	105,568 *	\$371.97			

<sup>\*</sup> Unduplicated total.

<sup>\*\*</sup> Recipients are not added to the total.

<sup>\*\*\*</sup> MO HealthNet for Families activity for both parent and child are in the parent total.

ELIGIBILITY CATEGORY: MO HEALTHNET FOR FAMILIES - CHILDREN

NUMBER OF ELIGIBLES ENROLLED ON 06/30/16: 181,817

	EXPENDITURES	RECIPIENTS	COST PER RECIPIENT	UNITS OF SERVICE	UNITS PER RECIPIENT	COST PER SERVICE
NURSING FACILITIES	\$6,957.67	2 *	\$3,478.84	3	1.5	\$2,319.22
HOSPITALS	\$4,070,586.05	7,214 *	\$564.26	30,283	4.2	\$134.42
INPATIENT OUTPATIENT	\$1,558,833.57 \$2,511,752.48	262 7,095	\$5,949.75 \$354.02	2,728 27,555	10.4 3.9	\$571.42 \$91.15
OUTFATIENT	φ2,511,732.40	7,093	φ354.02	21,555	5.5	φ91.13
DENTAL SERVICES	\$191,662.89	1,224 *	\$156.59	5,824	4.8	\$32.91
PHARMACY	\$7,907,474.63	33,365 *	\$237.00	70,127	2.1	\$112.76
PART D - COPAYS	\$14.59	6 *	\$2.43	0	0.0	\$0.00
PHYSICIAN RELATED	\$1,977,235.92	11.748 *	\$168.30	70.003	6.0	\$28.25
PHYSICIAN	\$14,585.54	182	\$80.14	242	1.3	\$60.27
CLINIC	\$549,748.87	4,929	\$111.53	46,011	9.3	\$11.95
FAMILY PLANNING	\$131,195.22	1,785	\$73.50	2,218	1.2	\$59.15
X-RAY AND LAB	\$84,976.26	1,053	\$80.70	2,465	2.3	\$34.47
NURSE PRACTITIONER	\$0.00	0	\$0.00	0	0.0	\$0.00
PODIATRY	\$5,588.42	63	\$88.71	102	1.6	\$54.79
CRNA SERVICES	\$0.00	0	\$0.00	0	0.0	\$0.00
RURAL HEALTH CLINICS	\$364,309.96	2,899	\$125.67	3,691	1.3	\$98.70
CASE MANAGEMENT	\$130.08	7	\$18.58	8	1.1	\$16.26
FED QUALIFIED HEALTH CARE PSYCHOLOGIST SERVICES	\$747,918.88 \$78.782.69	2,371 435	\$315.44 \$181.11	12,561 2,705	5.3 6.2	\$59.54 \$29.12
1 STETICEOGIST SERVICES	\$70,702.09	433	φ101.11	2,703	0.2	Ψ29.12
IN-HOME SERVICES	\$1,722.89	4 *	\$430.72	138	34.5	\$12.48
HOME HEALTH SERVICES	\$1,377.05	3	\$459.02	50	16.7	\$27.54
ADULT DAY HEALTH CARE	\$0.00	0	\$0.00	0	0.0	\$0.00
AGED AND DISABLED WAIVER	\$0.00	0	\$0.00	0	0.0	\$0.00
PERSONAL CARE	\$345.84	1	\$345.84	88	88.0	\$3.93
AIDS WAIVER	\$0.00	0	\$0.00	0	0.0	\$0.00
PHYSICAL DISABLED WAIVER INDEPENDENT LIVING WAIVER	\$0.00 \$0.00	0	\$0.00 \$0.00	0	0.0	\$0.00 \$0.00
INDEFENDENT LIVING WAIVER	\$0.00	U	\$0.00	U	0.0	φυ.υυ
REHAB AND SPECIALTY SERVICES	\$493,260.93	182,229 *	\$2.71	298,628	1.6	\$1.65
AUDIOLOGY SERVICES	\$13,847.11	31	\$446.68	154	5.0	\$89.92
OPTOMETRIC SERVICES	\$65,447.50	912	\$71.76	3,236	3.6	\$20.22
DURABLE MEDICAL EQUIPMENT	\$193,001.42	340	\$567.65	3,568	10.5	\$54.09
AMBULANCE SERVICES	\$153,657.21	179	\$858.42	6,908	38.6	\$22.24
REHABILITATION CENTER	\$945.00	5	\$189.00	90	18.0	\$10.50
HOSPICE	\$9,009.29	2	\$4,504.65	60	30.0	\$150.15
NON-EMERGENCY TRANS NON-PARTICIPATING PROV	\$57,314.62	182,196	\$0.31 \$0.00	284,610	1.6 0.0	\$0.20
COMPREHENSIVE DAY REHAB	\$0.00 \$0.00	0	\$0.00	0	0.0	\$0.00 \$0.00
DISEASE MANAGEMENT	\$38.78	2	\$19.39	2	1.0	\$19.39
	1					
BUY-IN PREMIUMS	\$0.00	0 **	\$0.00			
PART-A	\$0.00	0	\$0.00			
PART-B	\$0.00	0	\$0.00			
MENTAL HEALTH SERVICES	\$2,902,296.23	3,278 *	\$885.39	151,984	46.4	\$19.10
PRIVATE HOME ICF/ID	\$0.00	0	\$0.00	0	0.0	\$0.00
ID/DD WAIVER	\$137,011.36	122	\$1,123.04	18,706	153.3	\$7.32
PSYCH REHAB-PRIVATE	\$1,945,487.35	2,137	\$910.38	58,244	27.3	\$33.40
CSTAR - PRIVATE	\$531,631.58	296	\$1,796.05	38,032	128.5	\$13.98
TARGETED CASE MANAGEMENT COMMUNITY SUPPORT WAIVER	\$223,022.87 \$65,143.07	895 40	\$249.19 \$1,628.58	24,847 12,155	27.8 303.9	\$8.98 \$5.36
COMMONITI SOLI CICI WALVER	ψ03,143.07	40	ψ1,020.30	12,100	300.9	ψ3.30
STATE INSTITUTIONS	\$189,744.96	338 *	\$561.38	9,351	27.7	\$20.29
ICF/INTELLECTUAL DISABILITIES	\$0.00	0	\$0.00	0	0.0	\$0.00
MENTAL HOSPITAL	\$0.00	0	\$0.00	0	0.0	\$0.00
PSYCH CARE UNDER AGE 22	\$110,611.20	10	\$11,061.12	192	19.2	\$576.10
PSYCH REHAB-PUBLIC	\$0.00	0	\$0.00	0	0.0	\$0.00
CSTAR - PUBLIC TARGETED CASE MANAGEMENT	\$0.00 \$79.133.76	330	\$0.00 \$239.80	9,159	0.0 27.8	\$0.00 \$8.64
FSD CASE MANAGEMENT	\$79,133.76	0	\$0.00	9,159	0.0	\$0.00
	ψ3.33		\$3.00		0.0	<b>\$3.00</b>
EPSDT SERVICES	\$2,240,702.46	11,634 *	\$192.60	323,293	27.8	\$6.93
EPSDT SCREENINGS	\$79,127.46	908	\$87.14	930	1.0	\$85.08
EPSDT REFERRAL SERVICES	\$2,161,575.00	11,247	\$192.19	322,363	28.7	\$6.71
EPSDT TARGETED CASE MGMT	\$0.00	0	\$0.00	0	0.0	\$0.00
MANAGED CARE PREMIUMS	\$14,206,337.00	149,268 *	\$95.17			
TOTAL	\$34,187,996.22	207,229 *	\$164.98			
I.O.UF	JZ.085, 101, FUP	۲۵۷, ۱۵۵	φ104.9δ			

<sup>\*</sup> Unduplicated total.

<sup>\*\*</sup> Recipients are not added to the total.

<sup>\*\*\*</sup> MO HealthNet for Families activity for both parent and child are in the parent total.

ELIGIBILITY CATEGORY: PERMANENTLY & TOTALLY DISABLED NUMBER OF ELIGIBLES ENROLLED ON 06/30/16: 152,726

						COST PER
	EXPENDITURES	RECIPIENTS	COST PER RECIPIENT	UNITS OF SERVICE	UNITS PER RECIPIENT	COST PER SERVICE
NURSING FACILITIES	\$27,284,784.71	6,659 *	\$4,097.43	40,723	6.1	\$670.01
HOSPITALS	\$57,478,645.70	51,034 *	\$1,126.28	708,308	13.9	\$81.15
INPATIENT OUTPATIENT	\$26,108,722.48 \$31,369,923.22	3,718 50,278	\$7,022.25 \$623.93	37,569 670,739	10.1 13.3	\$694.95 \$46.77
OUTFATIENT	\$31,309,923.22	30,276	φ023.93	070,739	13.3	φ40.77
DENTAL SERVICES	\$383,987.75	2,273 *	\$168.93	5,489	2.4	\$69.96
PHARMACY	\$53,170,690.04	79,250 *	\$670.92	533,287	6.7	\$99.70
PART D - COPAYS	\$281,765.64	45,212 *	\$6.23	341,468	7.6	\$0.83
PHYSICIAN RELATED	\$22,889,282.37	95,856 *	\$238.79	1,139,636	11.9	\$20.08
PHYSICIAN	\$308,934.97	3,378	\$91.45	8,967	2.7	\$34.45
CLINIC	\$15,996,013.14	77,141	\$207.36	978,264	12.7	\$16.35
FAMILY PLANNING	\$186,764.70	1,663	\$112.31	6,890	4.1	\$27.11
X-RAY AND LAB	\$1,635,183.04	16,937	\$96.55	61,040	3.6	\$26.79
NURSE PRACTITIONER	\$6,824.51	131	\$52.10	262	2.0	\$26.05
PODIATRY	\$148,090.87	3,199	\$46.29	5,722	1.8	\$25.88
CRNA SERVICES	\$0.00	0	\$0.00	0	0.0	\$0.00
RURAL HEALTH CLINICS	\$1,815,097.65	17,282	\$105.03	25,404	1.5	\$71.45
CASE MANAGEMENT FED QUALIFIED HEALTH CARE	\$480.40 \$2,545,141.82	12 8,719	\$40.03 \$291.91	13 43,584	1.1 5.0	\$36.95 \$58.40
PSYCHOLOGIST SERVICES	\$246,751.27	3,951	\$62.45	9,490	2.4	\$26.00
, everious de revisus	ΨΕ 10,701.27	0,001	ψ02.10	0,100	£. 1	Ψ20.00
IN-HOME SERVICES	\$35,872,042.43	32,411 *	\$1,106.79	8,565,896	264.3	\$4.19
HOME HEALTH SERVICES	\$326,395.90	666	\$490.08	34,191	51.3	\$9.55
ADULT DAY HEALTH CARE	\$1,127,770.13	1,055	\$1,068.98	499,723	473.7	\$2.26
AGED AND DISABLED WAIVER	\$221,894.15	648	\$342.43	59,307	91.5	\$3.74
PERSONAL CARE	\$32,719,913.55	30,031	\$1,089.54	7,780,377	259.1	\$4.21
AIDS WAIVER	\$159,806.21	38	\$4,205.43	3,762	99.0	\$42.48
PHYSICAL DISABLED WAIVER INDEPENDENT LIVING WAIVER	\$1,201,521.98 \$114,740.51	141 125	\$8,521.43 \$917.92	157,462 31,074	1,116.8 248.6	\$7.63 \$3.69
INDEFENDENT LIVING WAIVER	\$114,740.51	123	ф917.92	31,074	240.0	<b></b>
REHAB AND SPECIALTY SERVICES	\$10,427,149.61	154,147 *	\$67.64	1,220,240	7.9	\$8.55
AUDIOLOGY SERVICES	\$5,227.94	127	\$41.16	342	2.7	\$15.29
OPTOMETRIC SERVICES	\$272,371.21	4,472	\$60.91	11,752	2.6	\$23.18
DURABLE MEDICAL EQUIPMENT	\$3,488,420.58	16,495	\$211.48	719,044	43.6	\$4.85
AMBULANCE SERVICES	\$3,006,713.60	6,536	\$460.02	147,933	22.6	\$20.32
REHABILITATION CENTER	\$4,747.39	53	\$89.57	761	14.4	\$6.24
HOSPICE	\$1,645,020.81	339	\$4,852.57	11,588	34.2	\$141.96
NON-EMERGENCY TRANS	\$2,001,904.98	152,170	\$13.16	328,621	2.2	\$6.09
NON-PARTICIPATING PROV	\$2,618.55	60	\$43.64	189	3.2	\$13.85
COMPREHENSIVE DAY REHAB DISEASE MANAGEMENT	\$0.00 \$124.55	0 11	\$0.00 \$11.32	0 10	0.0 0.9	\$0.00 \$12.46
BUY-IN PREMIUMS	\$9,751,648.50	80,614 **	\$120.97			
PART-A	\$8,117.00	22	\$368.95			1
PART-B	\$9,743,531.50	80,592	\$120.90			
MENTAL HEALTH SERVICES	\$83,836,117.58	33,804 *	\$2,480.07	4,147,458	122.7	\$20.21
PRIVATE HOME ICF/ID	\$525,401.96	72	\$7,297.25	2,352	32.7	\$223.39
ID/DD WAIVER	\$51,830,456.93	8,133	\$6,372.86	1,766,768	217.2	\$29.34
PSYCH REHAB-PRIVATE	\$22,639,097.33	19,671	\$1,150.89	1,089,498	55.4	\$20.78
CSTAR - PRIVATE	\$1,926,757.50	2,372	\$812.29	159,429	67.2	\$12.09
TARGETED CASE MANAGEMENT	\$3,852,896.01	10,078	\$382.31	443,382	44.0	\$8.69
COMMUNITY SUPPORT WAIVER	\$3,061,507.85	1,634	\$1,873.63	686,029	419.8	\$4.46
OTATE INICITIATIONS	ФС СОТ 004 00	0.404 *	\$2,087.61	404.004	22.0	ФСО 04
STATE INSTITUTIONS  ICF/INTELLECTUAL DISABILITIES	\$6,605,204.39 \$5,724.050.49	3,164 * 275	\$2,087.61 \$20.814.73	104,334 8,351	33.0 30.4	\$63.31 \$685.43
MENTAL HOSPITAL	\$5,724,050.49	0	\$20,814.73	8,351	0.0	\$685.43
PSYCH CARE UNDER AGE 22	\$52,808.06	5	\$10,561.61	110	22.0	\$480.07
PSYCH REHAB-PUBLIC	\$0.00	0	\$0.00	0	0.0	\$0.00
CSTAR - PUBLIC	\$0.00	0	\$0.00	0	0.0	\$0.00
TARGETED CASE MANAGEMENT FSD CASE MANAGEMENT	\$828,345.84 \$0.00	2,884 0	\$287.22 \$0.00	95,873 0	33.2 0.0	\$8.64 \$0.00
	Ψ5.55		ψ0.00		3.0	Ψ0.00
EPSDT SERVICES	\$2,708,139.97	2,526 *	\$1,072.11	503,667	199.4	\$5.38
EPSDT SCREENINGS	\$3,827.61	48	\$79.74	49	1.0	\$78.11
EPSDT REFERRAL SERVICES	\$2,704,312.36	2,514	\$1,075.70	503,618	200.3	\$5.37
EPSDT TARGETED CASE MGMT	\$0.00	0	\$0.00	0	0.0	\$0.00
MANAGED CARE PREMIUMS	\$0.00	0 *	\$0.00			
TOTAL	\$310,689,458.69	170,738 *	\$1,819.69			
	Ψυ 10,000,000	170,700	Ψ1,010,05			

<sup>\*</sup> Unduplicated total.

<sup>\*\*</sup> Recipients are not added to the total.

ELIGIBILITY CATEGORY: AID TO THE BLIND NUMBER OF ELIGIBLES ENROLLED ON 06/30/16: 1,121

			COST PER	UNITS OF	UNITS PER	COST PER
	EXPENDITURES	RECIPIENTS	RECIPIENT	SERVICE	RECIPIENT	SERVICE
NURSING FACILITIES	\$45,708.31	11 *	\$4,155.30	26	2.4	\$1,758.01
HOSPITALS	\$234,345.16	277 *	\$846.01	2,827	10.2	\$82.90
INPATIENT	\$82,180.41	16	\$5,136.28	125	7.8	\$657.44
OUTPATIENT	\$152,164.75	275	\$553.33	2,702	9.8	\$56.32
STI MILITI	ψ10 <u>2</u> ,10 m σ	2.0	<del>*************************************</del>	2,1 02	0.0	<del>\$00.102</del>
DENTAL SERVICES	\$5,225.55	46 *	\$113.60	120	2.6	\$43.55
PHARMACY	\$166,367.26	368 *	\$452.08	3,028	8.2	\$54.94
PART D - COPAYS	\$1,730.58	345 *	\$5.02	2,494	7.2	\$0.69
PHYSICIAN RELATED	\$126,805.25	568 *	\$223.25	9,194	16.2	\$13.79
PHYSICIAN	\$1,538.53	14	\$109.90	47	3.4	\$32.73
CLINIC	\$95,101.00	472	\$201.49	8,497	18.0	\$11.19
FAMILY PLANNING	\$533.78	4	\$133.45	4	1.0	\$133.45
X-RAY AND LAB	\$3,311.33	68	\$48.70	274	4.0	\$12.09
NURSE PRACTITIONER	\$0.00	0	\$0.00	0	0.0	\$0.00
PODIATRY	\$655.89	28	\$23.42	48	1.7	\$13.66
CRNA SERVICES	\$0.00	0	\$0.00	0	0.0	\$0.00
RURAL HEALTH CLINICS	\$6,293.24	82	\$76.75	103	1.3	\$61.10
CASE MANAGEMENT	\$0.00	0	\$0.00	0	0.0	\$0.00
FED QUALIFIED HEALTH CARE PSYCHOLOGIST SERVICES	\$18,445.75 \$925.73	50 16	\$368.92 \$57.86	184 37	3.7 2.3	\$100.25 \$25.02
F310H0L0GIST 3ERVICES	φ923.73	10	φ37.00	31	2.3	\$25.02
IN-HOME SERVICES	\$611.973.93	485 *	\$1,261.80	147,008	303.1	\$4.16
HOME HEALTH SERVICES	\$1,611.06	5	\$322.21	38	7.6	\$42.40
ADULT DAY HEALTH CARE	\$13,350.06	12	\$1,112.51	5,942	495.2	\$2.25
AGED AND DISABLED WAIVER	\$29,229.43	55	\$531.44	7,414	134.8	\$3.94
PERSONAL CARE	\$550,310.96	448	\$1,228.37	131,343	293.2	\$4.19
AIDS WAIVER	\$0.00	0	\$0.00	0	0.0	\$0.00
PHYSICAL DISABLED WAIVER	\$17,472.42	3	\$5,824.14	2,271	757.0	\$7.69
INDEPENDENT LIVING WAIVER	\$0.00	0	\$0.00	0	0.0	\$0.00
	A		<b>^</b> -			<b>^</b>
REHAB AND SPECIALTY SERVICES	\$59,503.31	1,128 *	\$52.75	11,765	10.4	\$5.06
AUDIOLOGY SERVICES OPTOMETRIC SERVICES	\$997.48 \$3,403.90	3 32	\$332.49 \$106.37	6 80	2.0 2.5	\$166.25 \$42.55
DURABLE MEDICAL EQUIPMENT	\$22,165.21	150	\$100.37	8,408	56.1	\$2.64
AMBULANCE SERVICES	\$15,044.47	46	\$327.05	945	20.5	\$15.92
REHABILITATION CENTER	\$225.97	1	\$225.97	1	1.0	\$225.97
HOSPICE	\$4,057.71	1	\$4,057.71	31	31.0	\$130.89
NON-EMERGENCY TRANS	\$13,608.57	1,119	\$12.16	2,294	2.1	\$5.93
NON-PARTICIPATING PROV	\$0.00	0	\$0.00	0	0.0	\$0.00
COMPREHENSIVE DAY REHAB	\$0.00	0	\$0.00	0	0.0	\$0.00
DISEASE MANAGEMENT	\$0.00	0	\$0.00	0	0.0	\$0.00
BUY-IN PREMIUMS	\$91,437.50	685 **	\$133.49			
PART-A	\$1,644.00	4	\$411.00			
PART-B	\$89,793.50	681	\$131.86			
MENTAL LIE AL TIL DEDVICES	#070 000 40	444 *	Φ0.000.45	40.004	404.4	04470
MENTAL HEALTH SERVICES PRIVATE HOME ICF/ID	\$270,003.13 \$0.00	114 *	\$2,368.45 \$0.00	18,364 0	161.1 0.0	\$14.70 \$0.00
ID/DD WAIVER	\$182,852.96	28	\$6,530.46	8,246	294.5	\$22.17
PSYCH REHAB-PRIVATE	\$35,273.44	47	\$750.50	1,329	28.3	\$26.54
CSTAR - PRIVATE	\$9,379.39	15	\$625.29	672	44.8	\$13.96
TARGETED CASE MANAGEMENT	\$21,349.44	44	\$485.21	2,471	56.2	\$8.64
COMMUNITY SUPPORT WAIVER	\$21,147.90	14	\$1,510.56	5,646	403.3	\$3.75
STATE INSTITUTIONS	\$4,881.60	15 *	\$325.44	565	37.7	\$8.64
ICF/INTELLECTUAL DISABILITIES	\$0.00	0	\$0.00	0	0.0	\$0.00
MENTAL HOSPITAL	\$0.00	0	\$0.00	0	0.0	\$0.00
PSYCH CARE UNDER AGE 22 PSYCH REHAB-PUBLIC	\$0.00	0	\$0.00	0	0.0	\$0.00
CSTAR - PUBLIC	\$0.00 \$0.00	0	\$0.00 \$0.00	0	0.0	\$0.00 \$0.00
TARGETED CASE MANAGEMENT	\$4,881.60	15	\$325.44	565	37.7	\$8.64
FSD CASE MANAGEMENT	\$0.00	0	\$0.00	0	0.0	\$0.00
EPSDT SERVICES	\$2,847.35	5 *	\$569.47	1,044	208.8	\$2.73
EPSDT SCREENINGS	\$0.00	0	\$0.00	0	0.0	\$0.00
EPSDT REFERRAL SERVICES	\$2,847.35	5	\$569.47	1,044	208.8	\$2.73
EPSDT TARGETED CASE MGMT	\$0.00	0	\$0.00	0	0.0	\$0.00
MANAGED CARE PREMIUMS		0 *	\$0.00			, , , ,
	\$0.00					
TOTAL	\$1,620,828.93	1,165 *	\$1,391.27			

<sup>\*</sup> Unduplicated total.

<sup>\*\*</sup> Recipients are not added to the total.

ELIGIBILITY CATEGORY: SPECIFIED LOW-INCOME MEDICARE BENEFICIARY NUMBER OF ELIGIBLES ENROLLED ON 06/30/16:

			COST PER	UNITS OF	UNITS PER	COST PER
	EXPENDITURES	RECIPIENTS	RECIPIENT	SERVICE	RECIPIENT	SERVICE
NURSING FACILITIES	\$0.00	0 *	\$0.00	0	0.0	\$0.00
HOSPITALS	\$0.00	0 *	\$0.00	0	0.0	\$0.00
INPATIENT	\$0.00	0	\$0.00	0	0.0	\$0.00
OUTPATIENT	\$0.00	0	\$0.00	0	0.0	\$0.00
			•			*
DENTAL SERVICES	\$0.00	0 *	\$0.00	0	0.0	\$0.00
PHARMACY	\$0.00	0 *	\$0.00	0	0.0	\$0.00
PART D - COPAYS	\$0.00	0 *	\$0.00	0	0.0	\$0.00
THE SOLVES	φ0.00	Ü	ψ0.00	Ů	0.0	ψ0.00
PHYSICIAN RELATED	\$0.00	0 *	\$0.00	0	0.0	\$0.00
PHYSICIAN	\$0.00	0	\$0.00	0	0.0	\$0.00
CLINIC FAMILY PLANNING	\$0.00 \$0.00	0	\$0.00 \$0.00	0	0.0	\$0.00 \$0.00
X-RAY AND LAB	\$0.00	0	\$0.00	0	0.0	\$0.00
NURSE PRACTITIONER	\$0.00	0	\$0.00	0	0.0	\$0.00
PODIATRY	\$0.00	0	\$0.00	0	0.0	\$0.00
CRNA SERVICES	\$0.00	0	\$0.00	0	0.0	\$0.00
RURAL HEALTH CLINICS	\$0.00	0	\$0.00	0	0.0	\$0.00
CASE MANAGEMENT FED QUALIFIED HEALTH CARE	\$0.00 \$0.00	0	\$0.00 \$0.00	0	0.0	\$0.00 \$0.00
PSYCHOLOGIST SERVICES	\$0.00	0	\$0.00	0	0.0	\$0.00
			•			•
IN-HOME SERVICES	\$0.00	0 *	\$0.00	0	0.0	\$0.00
HOME HEALTH SERVICES ADULT DAY HEALTH CARE	\$0.00 \$0.00	0	\$0.00 \$0.00	0	0.0	\$0.00 \$0.00
AGED AND DISABLED WAIVER	\$0.00	0	\$0.00	0	0.0	\$0.00
PERSONAL CARE	\$0.00	0	\$0.00	0	0.0	\$0.00
AIDS WAIVER	\$0.00	0	\$0.00	0	0.0	\$0.00
PHYSICAL DISABLED WAIVER	\$0.00	0	\$0.00	0	0.0	\$0.00
INDEPENDENT LIVING WAIVER	\$0.00	0	\$0.00	0	0.0	\$0.00
REHAB AND SPECIALTY SERVICES	\$0.00	0 *	\$0.00	0	0.0	\$0.00
AUDIOLOGY SERVICES	\$0.00	0	\$0.00	0	0.0	\$0.00
OPTOMETRIC SERVICES	\$0.00	0	\$0.00	0	0.0	\$0.00
DURABLE MEDICAL EQUIPMENT	\$0.00	0	\$0.00	0	0.0	\$0.00
AMBULANCE SERVICES	\$0.00	0	\$0.00	0	0.0	\$0.00
REHABILITATION CENTER HOSPICE	\$0.00 \$0.00	0	\$0.00 \$0.00	0	0.0	\$0.00 \$0.00
NON-EMERGENCY TRANS	\$0.00	0	\$0.00	0	0.0	\$0.00
NON-PARTICIPATING PROV	\$0.00	0	\$0.00	0	0.0	\$0.00
COMPREHENSIVE DAY REHAB	\$0.00	0	\$0.00	0	0.0	\$0.00
DISEASE MANAGEMENT	\$0.00	0	\$0.00	0	0.0	\$0.00
BUY-IN PREMIUMS	\$823,203.20	7,672 **	\$107.30			
PART-A	\$10,542.10	23	\$458.35			
PART-B	\$812,661.10	7,649	\$106.24			
MENTAL HEALTH SERVICES	\$0.00	0 *	\$0.00	0	0.0	\$0.00
PRIVATE HOME ICF/ID	\$0.00	0	\$0.00	0	0.0	\$0.00
ID/DD WAIVER	\$0.00	0	\$0.00	0	0.0	
PSYCH REHAB-PRIVATE	\$0.00	0	\$0.00	0	0.0	
CSTAR - PRIVATE TARGETED CASE MANAGEMENT	\$0.00 \$0.00	0	\$0.00 \$0.00	0	0.0	
COMMUNITY SUPPORT WAIVER	\$0.00	0	\$0.00	0	0.0	
SOMMOTOR SOLVEN	φ0.00	ű	<b>\$0.00</b>	J	5.5	<b>\$0.00</b>
STATE INSTITUTIONS	\$0.00	0 *	\$0.00	0	0.0	\$0.00
ICF/INTELLECTUAL DISABILITIES	\$0.00	0	\$0.00	0	0.0	
MENTAL HOSPITAL PSYCH CARE UNDER AGE 22	\$0.00	0	\$0.00	0	0.0	*
PSYCH CARE UNDER AGE 22 PSYCH REHAB-PUBLIC	\$0.00 \$0.00	0	\$0.00 \$0.00	0	0.0	
CSTAR - PUBLIC	\$0.00	0	\$0.00	0	0.0	
TARGETED CASE MANAGEMENT	\$0.00	0	\$0.00	0	0.0	\$0.00
FSD CASE MANAGEMENT	\$0.00	0	\$0.00	0	0.0	\$0.00
EDSDT SERVICES	<b>\$0.00</b>	0 *	\$0.00	0	0.0	<b>\$0.00</b>
EPSDT SERVICES EPSDT SCREENINGS	\$0.00 \$0.00	0 ^	\$0.00 \$0.00	0	0.0	\$0.00 \$0.00
EPSDT REFERRAL SERVICES	\$0.00	0	\$0.00	0	0.0	
EPSDT TARGETED CASE MGMT	\$0.00	0	\$0.00	0	0.0	
MANACED CARE DEFAULTS	<b>#0.00</b>	0.1	<b>#</b> 0.00			
MANAGED CARE PREMIUMS	\$0.00	0 *	\$0.00			
TOTAL	\$823,203.20	0 *	\$0.00			

<sup>\*</sup> Unduplicated total. \*\* Recipients are not added to the total.

Note: SLMB Recipients do not receive MO HealthNet benefits. They only receive payment for Part A and B Medicare premiums.

ELIGIBILITY CATEGORY: MO HEALTHNET FOR PREGNANT WOMEN (MAF INCOME LIMIT)

NUMBER OF ELIGIBLES ENROLLED ON 06/30/16: 9,593

			COST PER	UNITS OF	UNITS PER	COST PER
	EXPENDITURES	RECIPIENTS	RECIPIENT	SERVICE	RECIPIENT	SERVICE
NURSING FACILITIES	\$0.00	0 *	\$0.00	0	0.0	\$0.00
HOSPITALS	\$1,910,674.27	2.662 *	\$717.76	17.896	6.7	\$106.77
INPATIENT	\$1,023,541.12	376	\$2,722.18	1,382	3.7	\$740.62
OUTPATIENT	\$887,133.15	2,507	\$353.86	16,514	6.6	\$53.72
DENTAL SERVICES	\$19,942.76	50 *	\$398.86	298	6.0	\$66.92
PHARMACY	\$723,701.61	4,182 *	\$173.05	9,688	2.3	\$74.70
FHARMACT	\$723,701.01	4,102	\$173.03	9,000	2.3	\$74.70
PART D - COPAYS	\$16.11	16 *	\$1.01	51	3.2	\$0.32
PHYSICIAN RELATED	\$1,237,048.08	3,866 *	\$319.98	53,874	13.9	\$22.96
PHYSICIAN	\$35,861.98	101	\$355.07	180	1.8	\$199.23
CLINIC FAMILY PLANNING	\$544,369.07	2,366	\$230.08	43,064	18.2	\$12.64
X-RAY AND LAB	\$148,471.43 \$88.752.11	714 784	\$207.94 \$113.20	3,712 2.720	5.2 3.5	\$40.00 \$32.63
NURSE PRACTITIONER	\$0.00	0	\$0.00	2,720	0.0	\$0.00
PODIATRY	\$289.68	4	\$0.00 \$72.42	6	1.5	\$48.28
CRNA SERVICES	\$0.00	0	\$0.00	0	0.0	\$0.00
RURAL HEALTH CLINICS	\$125,706.36	595	\$0.00 \$211.27	1.229	2.1	\$102.28
CASE MANAGEMENT	\$3.811.14	128	\$29.77	1,229	1.2	\$25.07
FED QUALIFIED HEALTH CARE	\$285,196.83	709	\$402.25	2,682	3.8	\$106.34
PSYCHOLOGIST SERVICES	\$4,589.48	31	\$148.05	129	4.2	\$35.58
IN-HOME SERVICES	\$9,462.66	15 *	\$630.84	2,093	139.5	\$4.52
HOME HEALTH SERVICES	\$2,671.86	5	\$534.37	397	79.4	\$6.73
ADULT DAY HEALTH CARE	\$0.00	0	\$0.00	0	0.0	\$0.00
AGED AND DISABLED WAIVER	\$0.00	0	\$0.00	0	0.0	\$0.00
PERSONAL CARE	\$6,790.80	10	\$679.08	1,696	169.6	\$4.00
AIDS WAIVER	\$0.00	0	\$0.00	0	0.0	\$0.00
PHYSICAL DISABLED WAIVER	\$0.00	0	\$0.00	0	0.0	\$0.00
INDEPENDENT LIVING WAIVER	\$0.00	0	\$0.00	0	0.0	\$0.00
REHAB AND SPECIALTY SERVICES	\$94.182.82	10.922 *	\$8.62	28,335	2.6	\$3.32
AUDIOLOGY SERVICES	\$94,162.62	10,922	\$0.02	20,333	0.0	\$0.00
OPTOMETRIC SERVICES	\$5.329.45	72	\$0.00 \$74.02	268	3.7	\$19.89
DURABLE MEDICAL EQUIPMENT	\$2,808.01	23	\$122.09	1,241	54.0	\$2.26
AMBULANCE SERVICES	\$81,138.54	104	\$780.18	3,277	31.5	\$24.76
REHABILITATION CENTER	\$0.00	0	\$0.00	0,217	0.0	\$0.00
HOSPICE	\$0.00	0	\$0.00	0	0.0	\$0.00
NON-EMERGENCY TRANS	\$4.769.76	10.902	\$0.44	23.542	2.2	\$0.20
NON-PARTICIPATING PROV	\$0.00	0	\$0.00	0	0.0	\$0.00
COMPREHENSIVE DAY REHAB	\$0.00	0	\$0.00	0	0.0	\$0.00
DISEASE MANAGEMENT	\$137.06	6	\$22.84	7	1.2	\$19.58
BUY-IN PREMIUMS	\$0.00	0 **	\$0.00			
PART-A	\$0.00	0	\$0.00			
PART-B	\$0.00	0	\$0.00			
MENTAL HEALTH SERVICES	\$252.214.17	480 *	¢722 70	27 977	59.1	¢12.62
PRIVATE HOME ICF/ID	\$352,214.17 \$0.00	0	\$733.78 \$0.00	27,877	58.1 0.0	\$12.63 \$0.00
ID/DD WAIVER	\$9,195.75	2	\$4,597.88	427	213.5	\$21.54
PSYCH REHAB-PRIVATE	\$81,669.78	128	\$638.05	2,364	18.5	\$34.55
CSTAR - PRIVATE	\$253,919.29	344	\$738.14	24,299	70.6	\$10.45
TARGETED CASE MANAGEMENT	\$4.806.51	19	\$252.97	455	24.0	\$10.56
COMMUNITY SUPPORT WAIVER	\$2,622.84	2	\$1,311.42	332	166.0	\$7.90
STATE INSTITUTIONS	\$1,926.72	3 *	\$642.24	223	74.3	\$8.64
ICF/INTELLECTUAL DISABILITIES	\$0.00	0	\$0.00	0	0.0	\$0.00
MENTAL HOSPITAL	\$0.00	0	\$0.00	0	0.0	\$0.00
PSYCH CARE UNDER AGE 22	\$0.00	0	\$0.00	0	0.0	\$0.00
PSYCH REHAB-PUBLIC	\$0.00	0	\$0.00	0	0.0	\$0.00
CSTAR - PUBLIC	\$0.00	0	\$0.00	0	0.0	\$0.00
TARGETED CASE MANAGEMENT	\$1,926.72 \$0.00	3 0	\$642.24 \$0.00	223	74.3	\$8.64
FSD CASE MANAGEMENT	\$0.00	U	\$0.00	0	0.0	\$0.00
EPSDT SERVICES	\$29,528.92	311 *	\$94.95	581	1.9	\$50.82
EPSDT SCREENINGS	\$0.00	0	\$0.00	0	0.0	
EPSDT REFERRAL SERVICES	\$29,528.92	311	\$94.95	581	1.9	\$50.82
EPSDT TARGETED CASE MGMT	\$0.00	0	\$0.00	0	0.0	\$0.00
	,					
MANAGED CARE PREMIUMS	\$10,780,192.52	15,571 *	\$692.32			
	A 1 = 1 · · ·					
TOTAL	\$15,158,890.64	20,464 *	\$740.76			

<sup>\*</sup> Unduplicated total.

<sup>\*\*</sup> Recipients are not added to the total.

**ELIGIBILITY CATEGORY: BLIND PENSION** 

NUMBER OF ELIGIBLES ENROLLED ON 06/30/16: 2,873

			COST PER	UNITS OF	UNITS PER	COST PER
	EXPENDITURES	RECIPIENTS	RECIPIENT	SERVICE	RECIPIENT	SERVICE
NURSING FACILITIES	\$108,583.61	34 *	\$3,193.64	592	17.4	\$183.42
HOSPITALS	\$137,499.56	561 *	\$245.10	4,954	8.8	\$27.76
INPATIENT	-\$2,491.41	4	-\$622.85	1	0.3	-\$2,491.41
OUTPATIENT	\$139,990.97	558	\$250.88	4,953	8.9	\$28.26
DENTAL GERMANA	ΦE 500 57	5.4 ÷	<b>#</b> 100.01	440	2.2	040.05
DENTAL SERVICES	\$5,596.57	54 *	\$103.64	116	2.2	\$48.25
PHARMACY	\$394.824.37	1,646 *	\$239.87	13,858	8.4	\$28.49
PART D - COPAYS	\$3.10	1 *	\$3.10	4	4.0	\$0.78
PHYSICIAN RELATED	\$240.740.44	4 070 *	\$164.00	10.007	14.6	¢44.00
PHYSICIAN RELATED  PHYSICIAN	\$210,740.44 \$3.691.28	1,278 * 50	\$164.90 \$73.83	18,687 127	14.6 2.5	\$11.28 \$29.07
CLINIC	\$177,392.56	1,080	\$164.25	17,522	16.2	\$10.12
FAMILY PLANNING	\$231.20	5	\$46.24	5	1.0	\$46.24
X-RAY AND LAB	\$4,585.51	133	\$34.48	477	3.6	\$9.61
NURSE PRACTITIONER PODIATRY	\$75.29 \$1,928.43	1 78	\$75.29 \$24.72	2 124	2.0 1.6	\$37.65 \$15.55
CRNA SERVICES	\$0.00	0	\$0.00	0	0.0	\$0.00
RURAL HEALTH CLINICS	\$9,470.16	172	\$55.06	228	1.3	\$41.54
CASE MANAGEMENT	\$0.00	0	\$0.00	0	0.0	\$0.00
FED QUALIFIED HEALTH CARE	\$11,993.47	45	\$266.52	123	2.7	\$97.51
PSYCHOLOGIST SERVICES	\$1,372.54	30	\$45.75	79	2.6	\$17.37
IN-HOME SERVICES	\$1,298,370.27	1.072 *	\$1,211.17	302.748	282.4	\$4.29
HOME HEALTH SERVICES	\$389.65	1	\$389.65	5	5.0	\$77.93
ADULT DAY HEALTH CARE	\$0.00	0	\$0.00	0	0.0	\$0.00
AGED AND DISABLED WAIVER	\$0.00	0	\$0.00	0	0.0	\$0.00
PERSONAL CARE AIDS WAIVER	\$1,280,947.28 \$0.00	1,044 0	\$1,226.96	300,534	287.9 0.0	\$4.26 \$0.00
PHYSICAL DISABLED WAIVER	\$17,033.34	1	\$0.00 \$17,033.34	2,209	2,209.0	\$7.71
INDEPENDENT LIVING WAIVER	\$0.00	0	\$0.00	0	0.0	\$0.00
REHAB AND SPECIALTY SERVICES	\$71,502.96	413 *	\$173.13	17,320	41.9	\$4.13
AUDIOLOGY SERVICES OPTOMETRIC SERVICES	\$1,677.87 \$1,628.98	7 37	\$239.70 \$44.03	15 81	2.1 2.2	\$111.86 \$20.11
DURABLE MEDICAL EQUIPMENT	\$18,304.54	315	\$58.11	14,814	47.0	\$1.24
AMBULANCE SERVICES	\$19,281.23	83	\$232.30	2,127	25.6	\$9.06
REHABILITATION CENTER	\$20.97	1	\$20.97	4	4.0	\$5.24
HOSPICE	\$30,589.37	4	\$7,647.34	279	69.8	\$109.64
NON-EMERGENCY TRANS NON-PARTICIPATING PROV	\$0.00 \$0.00	0	\$0.00 \$0.00	0	0.0	\$0.00 \$0.00
COMPREHENSIVE DAY REHAB	\$0.00	0	\$0.00	0	0.0	\$0.00
DISEASE MANAGEMENT	\$0.00	0	\$0.00	0	0.0	\$0.00
BUY-IN PREMIUMS	\$0.00	0 **	\$0.00			
PART-A PART-B	\$0.00 \$0.00	0	\$0.00 \$0.00			
FART-B	φ0.00	U	\$0.00			
MENTAL HEALTH SERVICES	\$6,839.21	2 *	\$3,419.61	198	99.0	\$34.54
PRIVATE HOME ICF/ID	\$0.00	0	\$0.00		0.0	\$0.00
ID/DD WAIVER	\$6,530.79	1	\$6,530.79		163.0	\$40.07
PSYCH REHAB-PRIVATE CSTAR - PRIVATE	\$0.00 \$308.42	<u>0</u> 1	\$0.00 \$308.42		0.0 35.0	\$0.00 \$8.81
TARGETED CASE MANAGEMENT	\$0.00	0	\$0.00		0.0	
COMMUNITY SUPPORT WAIVER	\$0.00	0	\$0.00		0.0	\$0.00
	•					•
STATE INSTITUTIONS ICF/INTELLECTUAL DISABILITIES	\$0.00	0 *	\$0.00		0.0	\$0.00
MENTAL HOSPITAL	\$0.00 \$0.00	0	\$0.00 \$0.00		0.0	\$0.00 \$0.00
PSYCH CARE UNDER AGE 22	\$0.00	0	\$0.00			\$0.00
PSYCH REHAB-PUBLIC	\$0.00	0	\$0.00	0	0.0	\$0.00
CSTAR - PUBLIC	\$0.00	0	\$0.00			\$0.00
TARGETED CASE MANAGEMENT FSD CASE MANAGEMENT	\$0.00 \$0.00	0	\$0.00 \$0.00		0.0	\$0.00 \$0.00
I OD CAGE WANAGEWENT	Φ0.00	U	φυ.00	U	0.0	φυ.00
EPSDT SERVICES	\$346.66	3 *	\$115.55	102	34.0	\$3.40
EPSDT SCREENINGS	\$0.00	0	\$0.00		0.0	\$0.00
EPSDT REFERRAL SERVICES	\$346.66	3	\$115.55		34.0	\$3.40
EPSDT TARGETED CASE MGMT	\$0.00	0	\$0.00	0	0.0	\$0.00
MANAGED CARE PREMIUMS	\$0.00	0 *	\$0.00			
	<b>40.00</b>		<b>\$2.00</b>			
TOTAL	\$2,234,306.75	2,266 *	\$986.01			

<sup>\*</sup> Unduplicated total.

<sup>\*\*</sup> Recipients are not added to the total.

ELIGIBILITY CATEGORY: FOSTER CARE NUMBER OF ELIGIBLES ENROLLED ON 06/30/16: 19,189

			COST PER	UNITS OF	UNITS PER	COST PER
	EXPENDITURES	RECIPIENTS	RECIPIENT	SERVICE	RECIPIENT	SERVICE
NURSING FACILITIES	\$0.00	0 *	\$0.00	0	0.0	\$0.00
HOSPITALS	\$1,227,984.71	1,130 *	\$1,086.71	5,908	5.2	\$207.85
INPATIENT	\$875,816.01	171	\$5,121.73	1,560	9.1	\$561.42
OUTPATIENT	\$352,168.70	1,010	\$348.68	4,348	4.3	\$81.00
DENTAL SERVICES	\$44,249.05	353 *	\$125.35	1,532	4.3	\$28.88
DENTAL SERVICES	\$44,249.05	333	\$125.55	1,332	4.3	Φ20.00
PHARMACY	\$2,288,410.78	7,280 *	\$314.34	19,456	2.7	\$117.62
PART D - COPAYS	\$3.40	1 *	\$3.40	6	6.0	\$0.57
DIVOIDIAN DEL ATED	<b>*</b> 40.4 <b>7</b> 0.4 <b>7</b> 0	0.040 *	<b>*</b> 407.00	40.055		<b>A</b> 00.50
PHYSICIAN RELATED PHYSICIAN	\$491,761.72 \$2.625.48	2,616 * 44	\$187.98 \$59.67	16,655 57	6.4 1.3	\$29.53 \$46.06
CLINIC	\$158,124.84	1,187	\$133.21	10,000	8.4	\$15.81
FAMILY PLANNING	\$24,156.79	331	\$72.98	655	2.0	\$36.88
X-RAY AND LAB	\$22,056.77	164	\$134.49	460	2.8	\$47.95
NURSE PRACTITIONER	\$0.00	0	\$0.00	0	0.0	\$0.00
PODIATRY	\$1,026.24	12	\$85.52	27	2.3	\$38.01
CRNA SERVICES	\$0.00	0	\$0.00	0	0.0	\$0.00
RURAL HEALTH CLINICS	\$71,302.45	536	\$133.03	690	1.3	\$103.34
CASE MANAGEMENT	\$0.00	0	\$0.00	0	0.0	\$0.00
FED QUALIFIED HEALTH CARE PSYCHOLOGIST SERVICES	\$113,385.19 \$99.083.96	411 454	\$275.88 \$218.25	1,818 2.948	4.4 6.5	\$62.37 \$33.61
ratoriologiat aervicea	φθθ,003.96	404	\$∠10.∠5	2,948	6.5	\$33.61
IN-HOME SERVICES	\$1,478.55	2 *	\$739.28	285	142.5	\$5.19
HOME HEALTH SERVICES	\$233.79	1	\$233.79	9	9.0	\$25.98
ADULT DAY HEALTH CARE	\$0.00	0	\$0.00	0	0.0	\$0.00
AGED AND DISABLED WAIVER	\$0.00	0	\$0.00	0	0.0	\$0.00
PERSONAL CARE	\$1,244.76	1	\$1,244.76	276	276.0	\$4.51
AIDS WAIVER	\$0.00	0	\$0.00	0	0.0	\$0.00
PHYSICAL DISABLED WAIVER INDEPENDENT LIVING WAIVER	\$0.00 \$0.00	0	\$0.00 \$0.00	0	0.0	\$0.00 \$0.00
INDEPENDENT LIVING WAIVER	\$0.00	U	\$0.00	U	0.0	\$0.00
REHAB AND SPECIALTY SERVICES	\$114,144.81	19,619 *	\$5.82	31,275	1.6	\$3.65
AUDIOLOGY SERVICES	\$620.81	8	\$77.60	12	1.5	\$51.73
OPTOMETRIC SERVICES	\$10,791.57	162	\$66.61	530	3.3	\$20.36
DURABLE MEDICAL EQUIPMENT	\$50,605.67	91	\$556.11	572	6.3	\$88.47
AMBULANCE SERVICES	\$44,805.72	32	\$1,400.18	2,082	65.1	\$21.52
REHABILITATION CENTER	\$0.00	0	\$0.00	0	0.0	\$0.00
HOSPICE	\$0.00	0	\$0.00	0	0.0	\$0.00
NON-EMERGENCY TRANS	\$7,321.04	19,613	\$0.37	28,079	1.4	\$0.26
NON-PARTICIPATING PROV COMPREHENSIVE DAY REHAB	\$0.00 \$0.00	0	\$0.00 \$0.00	0	0.0	\$0.00 \$0.00
DISEASE MANAGEMENT	\$0.00	0	\$0.00	0	0.0	\$0.00
	ψ0100		φοισσ	,	0.10	φοισσ
BUY-IN PREMIUMS	\$0.00	0 **	\$0.00			
PART-A	\$0.00	0	\$0.00			
PART-B	\$0.00	0	\$0.00			
MENTAL HEALTH SERVICES	\$1,074,527.29	1,192 *	\$901.45	59,214	49.7	\$18.15
PRIVATE HOME ICF/ID	\$0.00	0	\$0.00	0	0.0	\$0.00
ID/DD WAIVER	\$187,552.28	78	\$2,404.52	11,112	142.5	
PSYCH REHAB-PRIVATE	\$649,639.34	725	\$896.05	18,121	25.0	
CSTAR - PRIVATE	\$63,836.40	47	\$1,358.22	4,474	95.2	\$14.27
TARGETED CASE MANAGEMENT COMMUNITY SUPPORT WAIVER	\$129,940.19 \$43,559.08	436 29	\$298.03 \$1,502.04	13,786 11,721	31.6 404.2	\$9.43 \$3.72
COMMONITI SOLI CICI WAIVER	ψ43,339.00	23	ψ1,302.04	11,721	404.2	ψ5.12
STATE INSTITUTIONS	\$1,734,388.25	676 *	\$2,565.66	19,476	28.8	\$89.05
ICF/INTELLECTUAL DISABILITIES	\$0.00	0	\$0.00		0.0	\$0.00
MENTAL HOSPITAL	\$0.00	0	\$0.00		0.0	
PSYCH CARE UNDER AGE 22 PSYCH REHAB-PUBLIC	\$17,283.00 \$0.00	1 0	\$17,283.00 \$0.00		30.0 0.0	
CSTAR - PUBLIC	\$0.00	0	\$0.00 \$0.00		0.0	
TARGETED CASE MANAGEMENT	\$30,542.40	128	\$238.61	3,535	27.6	
FSD CASE MANAGEMENT	\$1,686,562.85	555	\$3,038.85	15,911	28.7	\$106.00
EPSDT SERVICES	\$1,440,416.57	5,116 *	\$281.55	150,768	29.5	\$9.55
EPSDT SCREENINGS	\$15,245.55	197	\$77.39		1.0	
EPSDT REFERRAL SERVICES EPSDT TARGETED CASE MGMT	\$1,383,481.02 \$41,690.00	4,907 347	\$281.94 \$120.14	150,190 379	30.6 1.1	\$9.21 \$110.00
LI 3DT TANGETED CASE MIGINIT	φ <del>4</del> 1,090.00	347	φ1∠U.14	379	1.1	\$110.00
MANAGED CARE PREMIUMS	\$2,456,559.47	14,311 *	\$171.66			
TOTAL	£40.070.004.00	04.000 *	Φ40E 07			
TOTAL	\$10,873,924.60	21,938 *	\$495.67			<u>l</u>

<sup>\*</sup> Unduplicated total.

<sup>\*\*</sup> Recipients are not added to the total.

ELIGIBILITY CATEGORY: CHILD WELFARE SERVICES NUMBER OF ELIGIBLES ENROLLED ON 06/30/16: 252

			COST PER	UNITS OF	UNITS PER	COST PER
	EXPENDITURES	RECIPIENTS	RECIPIENT	SERVICE	RECIPIENT	SERVICE
NURSING FACILITIES	\$0.00	0 *	\$0.00	0	0.0	\$0.00
HOSPITALS	\$228,801.50	40 *	\$5,720.04	482	12.1	\$474.69
INPATIENT	\$220,920.10	17	\$12,995.30	402	23.6	\$549.55
OUTPATIENT	\$7,881.40	29	\$271.77	80	2.8	\$98.52
DENTAL SERVICES	\$393.41	3 *	\$131.14	19	6.3	\$20.71
DENTAL SERVICES	φ393.41	3	φ131.14	19	0.3	φ20.71
PHARMACY	\$24,061.34	90 *	\$267.35	220	2.4	\$109.37
PART D - COPAYS	\$0.00	0 *	\$0.00	0	0.0	\$0.00
PHYSICIAN RELATED	\$17,583.23	65 *	\$270.51	1,517	23.3	\$11.59
PHYSICIAN	\$0.00	0	\$0.00	0	0.0	\$0.00
CLINIC	\$9,635.92	39	\$247.07	1,202	30.8	\$8.02
FAMILY PLANNING	\$109.69	4	\$27.42	3	0.8	\$36.56
X-RAY AND LAB	\$954.56	4	\$238.64	39	9.8	\$24.48
NURSE PRACTITIONER PODIATRY	\$0.00 \$0.00	0	\$0.00 \$0.00	0	0.0	\$0.00 \$0.00
CRNA SERVICES	\$0.00	0	\$0.00	0	0.0	\$0.00
RURAL HEALTH CLINICS	\$1,087.53	7	\$155.36	9	1.3	\$120.84
CASE MANAGEMENT	\$0.00	0	\$0.00	0	0.0	\$0.00
FED QUALIFIED HEALTH CARE	\$338.02	3	\$112.67	6	2.0	\$56.34
PSYCHOLOGIST SERVICES	\$5,457.51	23	\$237.28	258	11.2	\$21.15
IN-HOME SERVICES	\$0.00	0 *	\$0.00	0	0.0	\$0.00
HOME HEALTH SERVICES	\$0.00	0	\$0.00	0	0.0	\$0.00
ADULT DAY HEALTH CARE	\$0.00	0	\$0.00	0	0.0	\$0.00
AGED AND DISABLED WAIVER	\$0.00	0	\$0.00	0	0.0	\$0.00
PERSONAL CARE AIDS WAIVER	\$0.00 \$0.00	0	\$0.00 \$0.00	0	0.0	\$0.00 \$0.00
PHYSICAL DISABLED WAIVER	\$0.00	0	\$0.00	0	0.0	\$0.00
INDEPENDENT LIVING WAIVER	\$0.00	0	\$0.00	0	0.0	\$0.00
DELIAR AND ERECIAL TV SERVICES	<b>₽0.004.47</b>	0.*	¢4.077.00	405	70.0	¢40.45
REHAB AND SPECIALTY SERVICES AUDIOLOGY SERVICES	\$8,264.17 \$0.00	6 * 0	\$1,377.36 \$0.00	425	70.8 0.0	\$19.45 \$0.00
OPTOMETRIC SERVICES	\$121.20	2	\$60.60	6	3.0	\$20.20
DURABLE MEDICAL EQUIPMENT	\$0.00	0	\$0.00	0	0.0	\$0.00
AMBULANCE SERVICES	\$8,142.97	4	\$2,035.74	419	104.8	\$19.43
REHABILITATION CENTER	\$0.00	0	\$0.00	0	0.0	\$0.00
HOSPICE NON-EMERGENCY TRANS	\$0.00 \$0.00	0	\$0.00 \$0.00	0	0.0	\$0.00 \$0.00
NON-PARTICIPATING PROV	\$0.00	0	\$0.00	0	0.0	\$0.00
COMPREHENSIVE DAY REHAB	\$0.00	0	\$0.00	0	0.0	\$0.00
DISEASE MANAGEMENT	\$0.00	0	\$0.00	0	0.0	\$0.00
BUY-IN PREMIUMS	\$0.00	0 **	\$0.00			
PART-A	\$0.00	0	\$0.00			
PART-B	\$0.00	0	\$0.00			
MENTAL HEALTH SERVICES	\$4,047.43	8 *	\$505.93	186	23.3	\$21.76
PRIVATE HOME ICF/ID	\$0.00	0	\$0.00		0.0	\$0.00
ID/DD WAIVER	\$0.00	0	\$0.00		0.0	\$0.00
PSYCH REHAB-PRIVATE CSTAR - PRIVATE	\$2,393.14 \$1,334.61	4 3	\$598.29 \$444.87	82 67	20.5 22.3	\$29.18 \$19.92
TARGETED CASE MANAGEMENT	\$319.68	1	\$319.68		37.0	\$8.64
COMMUNITY SUPPORT WAIVER	\$0.00	0	\$0.00			\$0.00
	A 12 - 21 12					<b>A</b> 1-13-
STATE INSTITUTIONS	\$18,524.42	7 *	\$2,646.35	120	17.1	\$154.37
ICF/INTELLECTUAL DISABILITIES MENTAL HOSPITAL	\$0.00 \$0.00	0	\$0.00 \$0.00		0.0	\$0.00 \$0.00
PSYCH CARE UNDER AGE 22	\$0.00	0	\$0.00			\$0.00
PSYCH REHAB-PUBLIC	\$0.00	0	\$0.00	0	0.0	\$0.00
CSTAR - PUBLIC	\$0.00	0	\$0.00			\$0.00
TARGETED CASE MANAGEMENT FSD CASE MANAGEMENT	\$0.00 \$18,524.42	0 7	\$0.00 \$2,646.35		0.0 17.1	\$0.00 \$154.37
. OD ONCE IN AVAILABLE VI	ψ10,024.42		Ψ2,040.33	120	17.1	ψ104.37
EPSDT SERVICES	\$8,867.84	66 *	\$134.36		13.2	\$10.18
EPSDT SCREENINGS	\$303.00	5	\$60.60		1.0	\$60.60
EPSDT REFERRAL SERVICES	\$8,564.84	62	\$138.14		14.0	\$9.89
EPSDT TARGETED CASE MGMT	\$0.00	3	\$0.00	0	0.0	\$0.00
MANAGED CARE PREMIUMS	\$24,886.13	288 *	\$86.41			
TOTAL	\$335,429.47	400 *	\$838.57			
IOIAL	φυυυ, <del>+</del> ∠ઝ.4 <i>1</i>	400	φουο.57			

<sup>\*</sup> Unduplicated total.

<sup>\*\*</sup> Recipients are not added to the total.

**ELIGIBILITY CATEGORY: REFUGEE** 

NUMBER OF ELIGIBLES ENROLLED ON 06/30/16: 269

			COST PER	UNITS OF	UNITS PER	COST PER
	EXPENDITURES	RECIPIENTS	RECIPIENT	SERVICE	RECIPIENT	SERVICE
NURSING FACILITIES	\$0.00	0 *	\$0.00	0	0.0	\$0.00
HOSPITALS	\$11,174.70	12 *	\$931.23	49	4.1	\$228.06
INPATIENT	\$9,521.28	1	\$9,521.28	12	12.0	\$793.44
OUTPATIENT	\$1,653.42	11	\$150.31	37	3.4	\$44.69
	***		^			***
DENTAL SERVICES	\$0.00	0 *	\$0.00	0	0.0	\$0.00
PHARMACY	\$26,926.15	75 *	\$359.02	200	2.7	\$134.63
	\$20,020110		<del>\$600102</del>	200	211	φ 10 1100
PART D - COPAYS	\$0.00	0 *	\$0.00	0	0.0	\$0.00
PHYSICIAN RELATED	\$18,287.26	71 *	\$257.57	328	4.6	\$55.75
PHYSICIAN	\$0.00	0	\$0.00	0	0.0	\$0.00
CLINIC	\$5,876.46	20	\$293.82	48	2.4	\$122.43
FAMILY PLANNING	\$0.00	0	\$0.00	0	0.0	\$0.00
X-RAY AND LAB	\$3,632.84	27	\$134.55	144	5.3	\$25.23
NURSE PRACTITIONER PODIATRY	\$0.00 \$0.00	0	\$0.00 \$0.00	0	0.0	\$0.00 \$0.00
CRNA SERVICES	\$0.00	0	\$0.00	0	0.0	\$0.00
RURAL HEALTH CLINICS	\$0.00	0	\$0.00	0	0.0	\$0.00
CASE MANAGEMENT	\$0.00	0	\$0.00	0	0.0	\$0.00
FED QUALIFIED HEALTH CARE	\$8,777.96	45	\$195.07	136	3.0	\$64.54
PSYCHOLOGIST SERVICES	\$0.00	0	\$0.00	0	0.0	\$0.00
IN-HOME SERVICES	\$0.00	0 *	\$0.00	0	0.0	\$0.00
HOME HEALTH SERVICES	\$0.00	0	\$0.00	0	0.0	\$0.00
ADULT DAY HEALTH CARE	\$0.00	0	\$0.00	0	0.0	\$0.00
AGED AND DISABLED WAIVER	\$0.00	0	\$0.00	0	0.0	\$0.00
PERSONAL CARE AIDS WAIVER	\$0.00 \$0.00	0	\$0.00 \$0.00	0	0.0	\$0.00 \$0.00
PHYSICAL DISABLED WAIVER	\$0.00	0	\$0.00	0	0.0	\$0.00
INDEPENDENT LIVING WAIVER	\$0.00	0	\$0.00	0	0.0	\$0.00
REHAB AND SPECIALTY SERVICES	\$256.93	291 *	\$0.88	464	1.6	\$0.55
AUDIOLOGY SERVICES OPTOMETRIC SERVICES	\$32.41 \$126.50	<u>1</u> 1	\$32.41 \$126.50	<u>1</u>	1.0 5.0	\$32.41 \$25.30
DURABLE MEDICAL EQUIPMENT	\$0.00	0	\$0.00	0	0.0	\$0.00
AMBULANCE SERVICES	\$0.00	0	\$0.00	0	0.0	\$0.00
REHABILITATION CENTER	\$0.00	0	\$0.00	0	0.0	\$0.00
HOSPICE	\$0.00	0	\$0.00	0	0.0	\$0.00
NON-EMERGENCY TRANS NON-PARTICIPATING PROV	\$98.02 \$0.00	291 0	\$0.34 \$0.00	458 0	1.6 0.0	\$0.21 \$0.00
COMPREHENSIVE DAY REHAB	\$0.00	0	\$0.00	0	0.0	\$0.00
DISEASE MANAGEMENT	\$0.00	0	\$0.00	0	0.0	\$0.00
	•		•			
BUY-IN PREMIUMS	\$0.00	0 **	\$0.00			
PART-A PART-B	\$0.00 \$0.00	0	\$0.00 \$0.00			
17111 5	φο.σσ	Ů	ψ0.00			
MENTAL HEALTH SERVICES	\$2,539.90	1 *	\$2,539.90			
PRIVATE HOME ICF/ID	\$0.00	0	\$0.00		0.0	\$0.00
ID/DD WAIVER PSYCH REHAB-PRIVATE	\$0.00 \$2.539.90	<u>0</u> 1	\$0.00 \$2,539.90		0.0 87.0	\$0.00 \$29.19
CSTAR - PRIVATE	\$0.00	0	\$0.00			\$0.00
TARGETED CASE MANAGEMENT	\$0.00	0	\$0.00	0	0.0	\$0.00
COMMUNITY SUPPORT WAIVER	\$0.00	0	\$0.00	0	0.0	\$0.00
STATE INSTITUTIONS	<b>\$0.00</b>	O *	<b>#0.00</b>		0.0	<b>#0.00</b>
STATE INSTITUTIONS ICF/INTELLECTUAL DISABILITIES	\$0.00 \$0.00	0 * 0	\$0.00 \$0.00	0	0.0	\$0.00 \$0.00
MENTAL HOSPITAL	\$0.00	0	\$0.00		0.0	\$0.00
PSYCH CARE UNDER AGE 22	\$0.00	0	\$0.00			\$0.00
PSYCH REHAB-PUBLIC	\$0.00	0	\$0.00		0.0	\$0.00
CSTAR - PUBLIC TARGETED CASE MANAGEMENT	\$0.00 \$0.00	0	\$0.00 \$0.00		0.0	\$0.00 \$0.00
FSD CASE MANAGEMENT	\$0.00	0	\$0.00	0	0.0	\$0.00
	ψ0.00		<b>45.00</b>		3.0	<b>45.50</b>
EPSDT SERVICES	\$22.40	1 *	\$22.40	5	5.0	\$4.48
EPSDT SCREENINGS	\$0.00	0	\$0.00			
EPSDT REFERRAL SERVICES EPSDT TARGETED CASE MGMT	\$22.40 \$0.00	1 0	\$22.40 \$0.00		5.0 0.0	\$4.48 \$0.00
LI GOT TANGETED GAGE WOWI	ψ0.00	J	Ψ0.00		0.0	ψ0.00
MANAGED CARE PREMIUMS	\$45,184.98	599 *	\$75.43			
TOTAL	A		*			
TOTAL	\$104,392.32	699 *	\$149.35			

<sup>\*</sup> Unduplicated total.

<sup>\*\*</sup> Recipients are not added to the total.

ELIGIBILITY CATEGORY: MAF CHILDREN IN A VENDOR INSTITUTION NUMBER OF ELIGIBLES ENROLLED ON 06/30/16: 2

			COST PER	UNITS OF	UNITS PER	COST PER
	EXPENDITURES	RECIPIENTS	RECIPIENT	SERVICE	RECIPIENT	SERVICE
NURSING FACILITIES	\$0.00	0 *	\$0.00	0	0.0	\$0.00
HOSPITALS	\$3,754.87	1 *	\$3,754.87	22	22.0	\$170.68
INPATIENT	\$0.00	0	\$0.00		0.0	
OUTPATIENT	\$3,754.87	1	\$3,754.87	22	22.0	\$170.68
DENTAL SERVICES	\$0.00	0 *	\$0.00	0	0.0	\$0.00
PHARMACY	\$65.43	1 *	\$65.43	5	5.0	\$13.09
PART D - COPAYS	\$0.00	0 *	\$0.00	0	0.0	\$0.00
PHYSICIAN RELATED	¢544.40	1 *	ФЕ 44. 4O	25	25.0	C45.47
PHYSICIAN PHYSICIAN	\$541.40 \$39.62	1	\$541.40 \$39.62	35 1	35.0 1.0	\$15.47 \$39.62
CLINIC	\$501.78	1	\$501.78		34.0	\$14.76
FAMILY PLANNING	\$0.00	0	\$0.00	0	0.0	\$0.00
X-RAY AND LAB	\$0.00	0	\$0.00		0.0	\$0.00
NURSE PRACTITIONER	\$0.00	0	\$0.00	0	0.0	\$0.00
PODIATRY	\$0.00	0	\$0.00	0	0.0	\$0.00
CRNA SERVICES	\$0.00	0	\$0.00	0	0.0	\$0.00
RURAL HEALTH CLINICS	\$0.00	0	\$0.00	0	0.0	\$0.00
CASE MANAGEMENT	\$0.00	0	\$0.00		0.0	\$0.00
FED QUALIFIED HEALTH CARE	\$0.00	0	\$0.00	0	0.0	\$0.00
PSYCHOLOGIST SERVICES	\$0.00	0	\$0.00	0	0.0	\$0.00
IN-HOME SERVICES	\$0.00	0 *	\$0.00	0	0.0	\$0.00
HOME HEALTH SERVICES	\$0.00	0	\$0.00		0.0	\$0.00
ADULT DAY HEALTH CARE	\$0.00	0	\$0.00	0	0.0	\$0.00
AGED AND DISABLED WAIVER	\$0.00	0	\$0.00		0.0	
PERSONAL CARE	\$0.00	0	\$0.00	0	0.0	
AIDS WAIVER	\$0.00	0	\$0.00	0	0.0	\$0.00
PHYSICAL DISABLED WAIVER	\$0.00	0	\$0.00	0	0.0	\$0.00
INDEPENDENT LIVING WAIVER	\$0.00	0	\$0.00	0	0.0	\$0.00
	A . = 2		***			A
REHAB AND SPECIALTY SERVICES	\$4.50	5 *	\$0.90	10	2.0	
AUDIOLOGY SERVICES	\$0.00	0	\$0.00 \$0.00	0	0.0	\$0.00
OPTOMETRIC SERVICES DURABLE MEDICAL EQUIPMENT	\$0.00 \$0.00	0	\$0.00 \$0.00	0	0.0	\$0.00 \$0.00
AMBULANCE SERVICES	\$0.00	0	\$0.00		0.0	
REHABILITATION CENTER	\$0.00	0	\$0.00	0	0.0	
HOSPICE	\$0.00	0	\$0.00	0	0.0	\$0.00
NON-EMERGENCY TRANS	\$4.50	5	\$0.90	10	2.0	
NON-PARTICIPATING PROV	\$0.00	0	\$0.00	0	0.0	\$0.00
COMPREHENSIVE DAY REHAB	\$0.00	0	\$0.00		0.0	\$0.00
DISEASE MANAGEMENT	\$0.00	0	\$0.00	0	0.0	\$0.00
BUY-IN PREMIUMS	\$0.00	0 **	\$0.00			
PART-A	\$0.00	0	\$0.00			
PART-B	\$0.00	0	\$0.00			
MENTAL HEALTH SERVICES	\$0.00	0 *	\$0.00	0	0.0	\$0.00
PRIVATE HOME ICF/ID	\$0.00	0	\$0.00		0.0	
ID/DD WAIVER	\$0.00	0	\$0.00		0.0	
PSYCH REHAB-PRIVATE	\$0.00	0	\$0.00			
CSTAR - PRIVATE	\$0.00	0	\$0.00			
TARGETED CASE MANAGEMENT	\$0.00	0	\$0.00	0	0.0	\$0.00
COMMUNITY SUPPORT WAIVER	\$0.00	0	\$0.00	0	0.0	\$0.00
	<b>^</b>	- 1				****
STATE INSTITUTIONS	\$0.00	0 *	\$0.00		0.0	
ICF/INTELLECTUAL DISABILITIES	\$0.00	0	\$0.00		0.0	
MENTAL HOSPITAL PSYCH CARE UNDER AGE 22	\$0.00 \$0.00	0	\$0.00 \$0.00		0.0	
PSYCH CARE UNDER AGE 22 PSYCH REHAB-PUBLIC	\$0.00	0	\$0.00		0.0	
CSTAR - PUBLIC	\$0.00	0	\$0.00			
TARGETED CASE MANAGEMENT	\$0.00	0	\$0.00			
FSD CASE MANAGEMENT	\$0.00	0	\$0.00			
EPSDT SERVICES	\$48.00	1 *	\$48.00	16	16.0	\$3.00
EPSDT SCREENINGS	\$48.00	0	\$48.00			
EPSDT SCREENINGS EPSDT REFERRAL SERVICES	\$48.00	1	\$48.00		16.0	
EPSDT TARGETED CASE MGMT	\$0.00	0	\$0.00			
					3.0	ψ3.30
MANAGED CARE PREMIUMS	\$0.00	0 *	\$0.00			
TOTAL	\$4,414.20	5 *	\$882.84			

<sup>\*</sup> Unduplicated total.

<sup>\*\*</sup> Recipients are not added to the total.

ELIGIBILITY CATEGORY: TITLE XIX - HDN NUMBER OF ELIGIBLES ENROLLED ON 06/30/16: 13,841

			COST PER	UNITS OF	UNITS PER	COST PER
	EXPENDITURES	RECIPIENTS	RECIPIENT	SERVICE	RECIPIENT	SERVICE
NURSING FACILITIES	\$0.00	0 *	\$0.00	0	0.0	\$0.00
HOSPITALS	\$2,203,172.50	1,313 *	\$1,677.97	7,359	5.6	\$299.38
INPATIENT	\$1,732,710.94	274	\$6,323.76	2,909	10.6	\$595.64
OUTPATIENT	\$470,461.56	1,128	\$417.08	4,450	4.0	\$105.72
DENTAL SERVICES	\$42,839.34	278 *	\$154.10	1,345	4.8	\$31.85
DENTAL SERVICES	\$42,039.34	210	\$154.10	1,040	4.0	ψ31.83
PHARMACY	\$2,089,104.24	5,767 *	\$362.25	19,338	3.4	\$108.03
PART D - COPAYS	\$2.75	3 *	\$0.92	21	7.0	\$0.13
PHYSICIAN RELATED	\$661,288.62	2,881 *	\$229.53	21,909	7.6	\$30.18
PHYSICIAN	\$2.754.14	47	\$58.60	62	1.3	\$44.42
CLINIC	\$249,423.50	1,441	\$173.09	12,557	8.7	\$19.86
FAMILY PLANNING	\$28,511.64	366	\$77.90	1,455	4.0	\$19.60
X-RAY AND LAB	\$35,336.70	258	\$136.96	811	3.1	\$43.57
NURSE PRACTITIONER PODIATRY	\$157.48 \$851.08	2 8	\$78.74 \$106.39	<u>4</u> 18	2.0 2.3	\$39.37 \$47.28
CRNA SERVICES	\$0.00	0	\$0.00	0	0.0	\$0.00
RURAL HEALTH CLINICS	\$80,588.17	533	\$151.20	726	1.4	\$111.00
CASE MANAGEMENT	\$69.38	4	\$17.35	4	1.0	\$17.35
FED QUALIFIED HEALTH CARE	\$142,790.70	400	\$356.98	2,362	5.9	\$60.45
PSYCHOLOGIST SERVICES	\$120,805.83	507	\$238.28	3,910	7.7	\$30.90
IN-HOME SERVICES	\$861.10	3 *	\$287.03	26	8.7	\$33.12
HOME HEALTH SERVICES	\$861.10	3	\$287.03	26	8.7	\$33.12
ADULT DAY HEALTH CARE	\$0.00	0	\$0.00	0	0.0	\$0.00
AGED AND DISABLED WAIVER	\$0.00	0	\$0.00	0	0.0	\$0.00
PERSONAL CARE AIDS WAIVER	\$0.00	0	\$0.00	0	0.0	\$0.00
PHYSICAL DISABLED WAIVER	\$0.00 \$0.00	0	\$0.00 \$0.00	0	0.0	\$0.00 \$0.00
INDEPENDENT LIVING WAIVER	\$0.00	0	\$0.00	0	0.0	\$0.00
REHAB AND SPECIALTY SERVICES	\$124,735.74	14,411 *	\$8.66	27,040	1.9	\$4.61
AUDIOLOGY SERVICES OPTOMETRIC SERVICES	\$300.87 \$13,282.22	12 196	\$25.07 \$67.77	60 652	5.0 3.3	\$5.01 \$20.37
DURABLE MEDICAL EQUIPMENT	\$50,259.09	86	\$584.41	840	9.8	\$59.83
AMBULANCE SERVICES	\$54,897.69	61	\$899.96	2,786	45.7	\$19.70
REHABILITATION CENTER	\$130.00	2	\$65.00	13	6.5	\$10.00
HOSPICE	\$0.00	0	\$0.00	0	0.0	\$0.00
NON-EMERGENCY TRANS	\$5,807.51	14,378	\$0.40	22,686	1.6	\$0.26
NON-PARTICIPATING PROV COMPREHENSIVE DAY REHAB	\$0.00 \$0.00	0	\$0.00 \$0.00	0	0.0	\$0.00 \$0.00
DISEASE MANAGEMENT	\$58.36	3	\$19.45	3	1.0	\$19.45
BUY-IN PREMIUMS	\$0.00	0 **	<b>\$0.00</b>			
PART-A	\$0.00 \$0.00	0	\$0.00 \$0.00			
PART-B	\$0.00	0	\$0.00			
MENTAL HEALTH SERVICES	\$3,427,772.21	1,440 *	\$2,380.40	86,239	59.9	\$39.75
PRIVATE HOME ICF/ID	\$0.00	0	\$0.00	00,239	0.0	
ID/DD WAIVER	\$1,866,343.09	219	\$8,522.11	15,641	71.4	*
PSYCH REHAB-PRIVATE	\$1,022,853.51	766	\$1,335.32	19,912	26.0	
CSTAR - PRIVATE	\$280,057.09	112	\$2,500.51	19,512	174.2	\$14.35
TARGETED CASE MANAGEMENT COMMUNITY SUPPORT WAIVER	\$224,982.55 \$33,535.97	554 20	\$406.11 \$1,676.80	23,899 7,275	43.1 363.8	\$9.41 \$4.61
COMMUNITY SUFFORT WAIVER	φ33,333.91	20	\$1,070.00	7,275	303.0	ψ4.01
STATE INSTITUTIONS	\$3,771,633.83	1,190 *	\$3,169.44	36,291	30.5	\$103.93
ICF/INTELLECTUAL DISABILITIES	\$0.00	0	\$0.00	0	0.0	
MENTAL HOSPITAL PSYCH CARE UNDER AGE 22	\$0.00 \$73.164.70	<u>0</u> 5	\$0.00 \$14,632.94	0 127	0.0 25.4	
PSYCH CARE UNDER AGE 22 PSYCH REHAB-PUBLIC	\$73,164.70	0	\$14,632.94	0	0.0	\$0.00
CSTAR - PUBLIC	\$0.00	0	\$0.00	0	0.0	
TARGETED CASE MANAGEMENT	\$58,406.40	185	\$315.71	6,760	36.5	\$8.64
FSD CASE MANAGEMENT	\$3,640,062.73	1,045	\$3,483.31	29,404	28.1	\$123.79
EPSDT SERVICES	\$1,551,807.45	5,294 *	\$293.13	120,776	22.8	\$12.85
EPSDT SERVICES  EPSDT SCREENINGS	\$1,551,807.45	5,294 ° 342	\$293.13 \$90.44	350	1.0	
EPSDT REFERRAL SERVICES	\$1,445,087.65	4,886	\$295.76	119,737	24.5	
EPSDT TARGETED CASE MGMT	\$75,790.00	664	\$114.14	689	1.0	
MANAGED CARE PREMIUMS	\$1,648,548.94	12,616 *	\$130.67			
TOTAL	\$15,521,766.72	18,647 *	\$832.40			

<sup>\*</sup> Unduplicated total.

<sup>\*\*</sup> Recipients are not added to the total.

ELIGIBILITY CATEGORY: QUALIFIED MEDICARE BENEFICIARY (QMB) NUMBER OF ELIGIBLES ENROLLED ON 06/30/16: 14,617

			COST PER	UNITS OF	UNITS PER	COST PER
	EXPENDITURES	RECIPIENTS	RECIPIENT	SERVICE	RECIPIENT	SERVICE
NURSING FACILITIES	\$2,445.27	14 *	\$174.66	360	25.7	\$6.79
HOSPITALS	\$149,785.52	819 *	\$182.89	7,674	9.4	\$19.52
INPATIENT	\$0.00	0	\$0.00	0	0.0	\$0.00
OUTPATIENT	\$149,785.52	819	\$182.89	7,674	9.4	\$19.52
DENTAL SERVICES	\$0.00	0 *	\$0.00	0	0.0	\$0.00
PHARMACY	\$5.626.18	27 *	\$208.38	1.108	41.0	\$5.08
PART D - COPAYS	\$13,674.82	1,947 *	\$7.02	10,495	5.4	\$1.30
PHYSICIAN RELATED	\$133,978.54	1,750 *	\$76.56	18,068	10.3	\$7.42
PHYSICIAN	\$2,543.79	63	\$40.38	123	2.0	\$20.68
CLINIC FAMILY PLANNING	\$108,951.34 \$83.75	1,394 2	\$78.16 \$41.88	16,799 2	12.1 1.0	\$6.49 \$41.88
X-RAY AND LAB	\$4.186.28	155	\$27.01	465	3.0	\$9.00
NURSE PRACTITIONER	\$6.69	1	\$6.69	1	1.0	\$6.69
PODIATRY	\$1,866.73	67	\$27.86	114	1.7	\$16.37
CRNA SERVICES	\$0.00	0	\$0.00	0	0.0	\$0.00
RURAL HEALTH CLINICS	\$13,628.33	323	\$42.19	445	1.4	\$30.63
CASE MANAGEMENT FED QUALIFIED HEALTH CARE	\$0.00 \$1,176.82	0 25	\$0.00 \$47.07	0 39	0.0	\$0.00 \$30.17
PSYCHOLOGIST SERVICES	\$1,176.82 \$1,534.81	25 31	\$47.07 \$49.51	39 80	1.6 2.6	\$30.17 \$19.19
IN-HOME SERVICES	00.02	0 *	00.02	0	0.0	\$0.00
HOME HEALTH SERVICES	\$0.00 \$0.00	0	\$0.00 \$0.00	0	0.0	\$0.00
ADULT DAY HEALTH CARE	\$0.00	0	\$0.00	0	0.0	\$0.00
AGED AND DISABLED WAIVER	\$0.00	0	\$0.00	0	0.0	\$0.00
PERSONAL CARE	\$0.00	0	\$0.00	0	0.0	\$0.00
AIDS WAIVER	\$0.00	0	\$0.00	0	0.0	\$0.00
PHYSICAL DISABLED WAIVER	\$0.00	0	\$0.00	0	0.0	\$0.00
INDEPENDENT LIVING WAIVER	\$0.00	0	\$0.00	0	0.0	\$0.00
REHAB AND SPECIALTY SERVICES	\$36,259.83	440 *	\$82.41	15.443	35.1	\$2.35
AUDIOLOGY SERVICES	\$114.82	6	\$19.14	11	1.8	\$10.44
OPTOMETRIC SERVICES	\$2,768.04	62	\$44.65	107	1.7	\$25.87
DURABLE MEDICAL EQUIPMENT	\$21,913.94	322	\$68.06	13,961	43.4	\$1.57
AMBULANCE SERVICES	\$11,202.98	66	\$169.74	1,317	20.0	\$8.51
REHABILITATION CENTER HOSPICE	\$230.75 \$0.00	1 0	\$230.75 \$0.00	43 0	43.0 0.0	\$5.37 \$0.00
NON-EMERGENCY TRANS	\$0.00	0	\$0.00	0	0.0	\$0.00
NON-PARTICIPATING PROV	\$29.30	2	\$14.65	4	2.0	\$7.33
COMPREHENSIVE DAY REHAB	\$0.00	0	\$0.00	0	0.0	\$0.00
DISEASE MANAGEMENT	\$0.00	0	\$0.00	0	0.0	\$0.00
BUY-IN PREMIUMS	\$1,044,238.30	7,407 **	\$140.98			
PART-A	\$5,795.10	14	\$413.94			
PART-B	\$1,038,443.20	7,393	\$140.46			
MENTAL HEALTH SERVICES	\$0.00	0 *	\$0.00	0	0.0	\$0.00
PRIVATE HOME ICF/ID	\$0.00	0	\$0.00	0	0.0	\$0.00
ID/DD WAIVER	\$0.00	0	\$0.00	0	0.0	\$0.00
PSYCH REHAB-PRIVATE	\$0.00	0	\$0.00	0	0.0	\$0.00
CSTAR - PRIVATE TARGETED CASE MANAGEMENT	\$0.00 \$0.00	0	\$0.00 \$0.00	0	0.0	\$0.00 \$0.00
COMMUNITY SUPPORT WAIVER	\$0.00	0	\$0.00	0	0.0	\$0.00
CTATE INICTITUTIONS	\$0.00	0 *	<b>\$0.00</b>	0	0.0	\$0.00
STATE INSTITUTIONS  ICF/INTELLECTUAL DISABILITIES	\$0.00 \$0.00	0	\$0.00 \$0.00	0	0.0	\$0.00 \$0.00
MENTAL HOSPITAL	\$0.00	0	\$0.00	0	0.0	\$0.00
PSYCH CARE UNDER AGE 22	\$0.00	0	\$0.00	0	0.0	\$0.00
PSYCH REHAB-PUBLIC	\$0.00	0	\$0.00	0	0.0	\$0.00
CSTAR - PUBLIC	\$0.00	0	\$0.00	0	0.0	\$0.00
TARGETED CASE MANAGEMENT FSD CASE MANAGEMENT	\$0.00 \$0.00	0	\$0.00 \$0.00	0	0.0	\$0.00 \$0.00
. OD ONGE IVINIANGEIVIETT	φυ.υυ	U	φυ.υυ	0	0.0	φυ.00
EPSDT SERVICES	\$313.89	5 *	\$62.78	43	8.6	\$7.30
EPSDT SCREENINGS	\$0.00	0	\$0.00		0.0	\$0.00
EPSDT REFERRAL SERVICES EPSDT TARGETED CASE MGMT	\$313.89 \$0.00	5 0	\$62.78 \$0.00	43 0	8.6 0.0	\$7.30 \$0.00
			·	Ŭ	0.0	φσ.σσ
MANAGED CARE PREMIUMS	\$0.00	0 *	\$0.00			
TOTAL	\$1,386,322.35	3,184 *	\$435.40			

<sup>\*</sup> Unduplicated total.

<sup>\*\*</sup> Recipients are not added to the total.

ELIGIBILITY CATEGORY: DYS - GENERAL REVENUE NUMBER OF ELIGIBLES ENROLLED ON 06/30/16: 167

			COST PER	UNITS OF	UNITS PER	COST PER
	EXPENDITURES	RECIPIENTS	RECIPIENT	SERVICE	RECIPIENT	SERVICE
NURSING FACILITIES	\$0.00	0 *	\$0.00	0	0.0	\$0.00
HOSPITALS	\$4,641.36	17 *	\$273.02	162	9.5	\$28.65
INPATIENT	\$0.00	0	\$0.00	0	0.0	\$0.00
OUTPATIENT	\$4,641.36	17	\$273.02	162	9.5	\$28.65
DENTAL SERVICES	\$0.00	0 *	\$0.00	0	0.0	\$0.00
PHARMACY	\$30,010.76	106 *	\$283.12	295	2.8	\$101.73
	φοσ,στο.το	100	Ψ200.12	200	2.0	ψ101.10
PART D - COPAYS	\$0.00	0 *	\$0.00	0	0.0	\$0.00
DINVOIGIANI DEL ATED	00.470.04	07.4	<b>****</b>			A00 70
PHYSICIAN RELATED PHYSICIAN	\$6,179.01 \$0.00	27 * 0	\$228.85 \$0.00	97 0	3.6 0.0	\$63.70 \$0.00
CLINIC	\$2,435.79	17	\$143.28	52	3.1	\$46.84
FAMILY PLANNING	\$0.00	0	\$0.00	0	0.0	\$0.00
X-RAY AND LAB	\$41.22	1	\$41.22	2	2.0	\$20.61
NURSE PRACTITIONER	\$0.00	0	\$0.00	0	0.0	\$0.00
PODIATRY	\$0.00	0	\$0.00	0	0.0	\$0.00
CRNA SERVICES	\$0.00	0	\$0.00	0	0.0	\$0.00
RURAL HEALTH CLINICS CASE MANAGEMENT	\$2,726.52 \$0.00	8 0	\$340.82 \$0.00	20	2.5 0.0	\$136.33 \$0.00
FED QUALIFIED HEALTH CARE	\$0.00 \$187.68	2	\$93.84	5	2.5	\$0.00 \$37.54
PSYCHOLOGIST SERVICES	\$787.80	2	\$393.90	18	9.0	\$43.77
IN-HOME SERVICES	\$0.00	0 *	\$0.00	0	0.0	\$0.00
HOME HEALTH SERVICES	\$0.00	0	\$0.00	0		\$0.00
ADULT DAY HEALTH CARE AGED AND DISABLED WAIVER	\$0.00 \$0.00	0	\$0.00 \$0.00	0	0.0	\$0.00 \$0.00
PERSONAL CARE	\$0.00	0	\$0.00	0	0.0	\$0.00
AIDS WAIVER	\$0.00	0	\$0.00	0	0.0	\$0.00
PHYSICAL DISABLED WAIVER	\$0.00	0	\$0.00	0		\$0.00
INDEPENDENT LIVING WAIVER	\$0.00	0	\$0.00	0	0.0	\$0.00
			•			•
REHAB AND SPECIALTY SERVICES	\$738.20	4 *	\$184.55	28	7.0	\$26.36
AUDIOLOGY SERVICES OPTOMETRIC SERVICES	\$0.00 \$134.84	<u>0</u> 3	\$0.00 \$44.95	9	0.0 3.0	\$0.00 \$14.98
DURABLE MEDICAL EQUIPMENT	\$0.00	0	\$0.00	0	0.0	\$0.00
AMBULANCE SERVICES	\$603.36	1	\$603.36	19	19.0	\$31.76
REHABILITATION CENTER	\$0.00	0	\$0.00	0	0.0	\$0.00
HOSPICE	\$0.00	0	\$0.00	0	0.0	\$0.00
NON-EMERGENCY TRANS	\$0.00	0	\$0.00	0		\$0.00
NON-PARTICIPATING PROV COMPREHENSIVE DAY REHAB	\$0.00 \$0.00	0	\$0.00 \$0.00	0	0.0	\$0.00 \$0.00
DISEASE MANAGEMENT	\$0.00	0	\$0.00	0	0.0	\$0.00
BIGE/ROE W/W/ROEMERY	ψ0.00	Ů.	Ψ0.00	, and the second	0.0	ψ0.00
BUY-IN PREMIUMS	\$0.00	0 **	\$0.00			
PART-A	\$0.00	0	\$0.00			
PART-B	\$0.00	0	\$0.00			
MENTAL HEALTH SERVICES	\$44.07	1 *	\$44.07	1	1.0	¢44.07
PRIVATE HOME ICF/ID	\$0.00	0	\$0.00			\$44.07 \$0.00
ID/DD WAIVER	\$0.00	0	\$0.00			\$0.00
PSYCH REHAB-PRIVATE	\$44.07	1	\$44.07	1	1.0	
CSTAR - PRIVATE	\$0.00	0	\$0.00			
TARGETED CASE MANAGEMENT	\$0.00	0	\$0.00			
COMMUNITY SUPPORT WAIVER	\$0.00	0	\$0.00	0	0.0	\$0.00
STATE INSTITUTIONS	\$0.00	0 *	\$0.00	0	0.0	\$0.00
ICF/INTELLECTUAL DISABILITIES	\$0.00	0	\$0.00			\$0.00
MENTAL HOSPITAL	\$0.00	0	\$0.00			\$0.00
PSYCH CARE UNDER AGE 22	\$0.00	0	\$0.00	0		\$0.00
PSYCH REHAB-PUBLIC	\$0.00	0	\$0.00			\$0.00
CSTAR - PUBLIC	\$0.00	0	\$0.00			\$0.00
TARGETED CASE MANAGEMENT FSD CASE MANAGEMENT	\$0.00 \$0.00	0	\$0.00 \$0.00	0		\$0.00 \$0.00
. OD ONCE WE WANTED	ψ0.00	J	Ψ0.00		0.0	ψ0.00
EPSDT SERVICES	\$4,659.01	67 *	\$69.54	94	1.4	\$49.56
EPSDT SCREENINGS	\$60.60	1	\$60.60		1.0	
EPSDT REFERRAL SERVICES	\$4,598.41	66	\$69.67	93	1.4	\$49.45
EPSDT TARGETED CASE MGMT	\$0.00	0	\$0.00	0	0.0	\$0.00
MANAGED CARE PREMIUMS	\$35,218.69	231 *	\$152.46			
MANAGED OFFICE I ILLINIONIO	ψυυ,∠10.03	۷.۱	φ132.40			
TOTAL	\$81,491.10	272 *	\$299.60			
						_

<sup>\*</sup> Unduplicated total.

<sup>\*\*</sup> Recipients are not added to the total.

ELIGIBILITY CATEGORY: MO HEALTHNET FOR PREGNANT WOMEN (POVERTY)

NUMBER OF ELIGIBLES ENROLLED ON 06/30/16: 15,355

			COST PER	UNITS OF	UNITS PER	COST PER
NURSUNG EACH ITIES	EXPENDITURES	RECIPIENTS	RECIPIENT	SERVICE	RECIPIENT	SERVICE
NURSING FACILITIES	\$0.00	0 *	\$0.00	0	0.0	\$0.00
HOSPITALS	\$2,226,103.28	3,875 *	\$574.48	23.966	6.2	\$92.89
INPATIENT	\$1,068,947.73	511	\$2,091.87	1,398	2.7	\$764.63
OUTPATIENT	\$1,157,155.55	3,631	\$318.69	22,568	6.2	\$51.27
DENTAL OFFICE	#00.070.05	00.*	0077.00	400	5.0	Ø50.40
DENTAL SERVICES	\$26,676.95	96 *	\$277.88	499	5.2	\$53.46
PHARMACY	\$1,039,031.44	5,825 *	\$178.37	12,689	2.2	\$81.88
PART D - COPAYS	\$204.22	79 *	\$2.59	331	4.2	\$0.62
PHYSICIAN RELATED	\$1,779,312.74	5.882 *	\$302.50	62,693	10.7	\$28.38
PHYSICIAN	\$49,712.36	171	\$290.72	401	2.4	\$123.97
CLINIC	\$777,742.13	3,561	\$218.41	47,619	13.4	\$16.33
FAMILY PLANNING	\$269,336.57	1,093	\$246.42	5,349	4.9	\$50.35
X-RAY AND LAB	\$120,422.45	1,064	\$113.18	3,840	3.6	\$31.36
NURSE PRACTITIONER	\$0.00	0	\$0.00	0	0.0	\$0.00
PODIATRY	\$144.80	2	\$72.40	9	4.5	\$16.09
CRNA SERVICES	\$0.00	0	\$0.00	0	0.0	\$0.00
RURAL HEALTH CLINICS CASE MANAGEMENT	\$147,196.86 \$6.887.26	785 210	\$187.51 \$32.80	1,565 236	2.0 1.1	\$94.06 \$29.18
FED QUALIFIED HEALTH CARE	\$406,654.53	995	\$32.80 \$408.70	3.640	3.7	\$29.18 \$111.72
PSYCHOLOGIST SERVICES	\$1,215.78	17	\$71.52	3,640	2.0	\$35.76
	A 14 - 14 - 15					•
IN-HOME SERVICES	\$19,535.57	25 * 7	\$781.42	4,401	176.0	\$4.44
HOME HEALTH SERVICES ADULT DAY HEALTH CARE	\$2,532.90		\$361.84	153	21.9	\$16.55
AGED AND DISABLED WAIVER	\$0.00 \$0.00	0	\$0.00 \$0.00	0	0.0	\$0.00 \$0.00
PERSONAL CARE	\$17.002.67	18	\$944.59	4.248	236.0	\$4.00
AIDS WAIVER	\$0.00	0	\$0.00	0	0.0	\$0.00
PHYSICAL DISABLED WAIVER	\$0.00	0	\$0.00	0	0.0	\$0.00
INDEPENDENT LIVING WAIVER	\$0.00	0	\$0.00	0	0.0	\$0.00
REHAB AND SPECIALTY SERVICES	₽7C 400 70	47.400 *	¢4.00	40.070	0.5	¢4.74
AUDIOLOGY SERVICES	\$76,430.79 \$33.46	17,460 * 1	\$4.38 \$33.46	43,879	2.5 2.0	\$1.74 \$16.73
OPTOMETRIC SERVICES	\$6,623.74	93	\$71.22	317	3.4	\$20.90
DURABLE MEDICAL EQUIPMENT	\$3,902.88	47	\$83.04	666	14.2	\$5.86
AMBULANCE SERVICES	\$57,395.26	81	\$708.58	2,527	31.2	\$22.71
REHABILITATION CENTER	\$0.00	0	\$0.00	0	0.0	\$0.00
HOSPICE	\$0.00	0	\$0.00	0	0.0	\$0.00
NON-EMERGENCY TRANS	\$8,338.39	17,430	\$0.48	40,360	2.3	\$0.21
NON-PARTICIPATING PROV	\$0.00	0	\$0.00	0	0.0	\$0.00
COMPREHENSIVE DAY REHAB	\$0.00	0	\$0.00	0	0.0	\$0.00
DISEASE MANAGEMENT	\$137.06	5	\$27.41	7	1.4	\$19.58
BUY-IN PREMIUMS	\$0.00	0 **	\$0.00			
PART-A	\$0.00	0	\$0.00			
PART-B	\$0.00	U	\$0.00			
MENTAL HEALTH SERVICES	\$100,385.65	178 *	\$563.96	7,460	41.9	\$13.46
PRIVATE HOME ICF/ID	\$0.00	0	\$0.00	0	0.0	\$0.00
ID/DD WAIVER	\$0.00	0	\$0.00	0	0.0	\$0.00
PSYCH REHAB-PRIVATE	\$42,511.33	77	\$552.10	1,681	21.8	\$25.29
CSTAR - PRIVATE	\$54,746.64 \$3.127.68	91	\$601.61	5,417	59.5	\$10.11
TARGETED CASE MANAGEMENT COMMUNITY SUPPORT WAIVER	\$3,127.00	15 0	\$208.51 \$0.00	362 0	24.1 0.0	\$8.64 \$0.00
STATE INSTITUTIONS	\$1,183.68	3 *	\$394.56	137	45.7	\$8.64
ICF/INTELLECTUAL DISABILITIES	\$0.00	0	\$0.00	0	0.0	\$0.00
MENTAL HOSPITAL	\$0.00	0	\$0.00	0	0.0	\$0.00
PSYCH CARE UNDER AGE 22 PSYCH REHAB-PUBLIC	\$0.00 \$0.00	0	\$0.00 \$0.00	0	0.0	\$0.00 \$0.00
CSTAR - PUBLIC	\$0.00	0	\$0.00	0	0.0	\$0.00
TARGETED CASE MANAGEMENT	\$1,183.68	3	\$394.56	137	45.7	\$8.64
FSD CASE MANAGEMENT	\$0.00	0	\$0.00	0	0.0	\$0.00
EDODT CEDVICES	Фоо ооо 46	000 +	0440.00	700		<b>#</b> 44.00
EPSDT SERVICES	\$33,396.43	303 *	\$110.22	796	2.6	\$41.96
EPSDT SCREENINGS EPSDT REFERRAL SERVICES	\$121.20 \$33,275.23	303	\$60.60 \$109.82	2 794	1.0 2.6	\$60.60 \$41.01
EPSDT REFERRAL SERVICES EPSDT TARGETED CASE MGMT	\$33,275.23 \$0.00	0	\$109.82 \$0.00	794	0.0	\$41.91 \$0.00
EI GET TARGETED GAGE WIGHT	φυ.υυ	U	φυ.υυ	U	0.0	φυ.υυ
MANAGED CARE PREMIUMS	\$15,616,011.76	23,717 *	\$658.43			
TOTAL	\$20,918,272.51	31,362 *	\$666.99			
LI VIAL	Ψ∠∪,Ծ10,∠1∠.01	31,302	φυ00.99			

<sup>\*</sup> Unduplicated total.

<sup>\*\*</sup> Recipients are not added to the total.

ELIGIBILITY CATEGORY: MO HEALTHNET FOR CHILDREN NUMBER OF ELIGIBLES ENROLLED ON 06/30/16: 378,871

			COST PER	UNITS OF	UNITS PER	COST PER
	EXPENDITURES	RECIPIENTS	RECIPIENT	SERVICE	RECIPIENT	SERVICE
NURSING FACILITIES	\$4,064.58	1 *	\$4,064.58	2	2.0	\$2,032.29
HOSPITALS	\$12,800,844.63	17,310 *	\$739.51	82,421	4.8	\$155.31
INPATIENT	\$7,461,656.87	1,473	\$5,065.62	13,244	9.0	\$563.40
OUTPATIENT	\$5,339,187.76	16,306	\$327.44	69,177	4.2	\$77.18
DENTAL OFFICE	£400.077.0F	2.004 *	<b>#400.04</b>	40.000	4.0	фоо co
DENTAL SERVICES	\$409,977.05	3,091 *	\$132.64	13,386	4.3	\$30.63
PHARMACY	\$14,687,066.66	74,511 *	\$197.11	146,944	2.0	\$99.95
PART D - COPAYS	\$50.83	11 *	\$4.62	68	6.2	\$0.75
PHYSICIAN RELATED	\$5,156,377.35	29,962 *	\$172.10	164,487	5.5	\$31.35
PHYSICIAN	\$41,215.51	456	\$90.38	670	1.5	\$61.52
CLINIC	\$1,883,165.18	12,608	\$149.36	108,095	8.6	\$17.42
FAMILY PLANNING	\$298,656.94	4,211	\$70.92	6,588	1.6	\$45.33
X-RAY AND LAB	\$239,715.47	3,764	\$63.69	9,648	2.6	\$24.85
NURSE PRACTITIONER PODIATRY	\$0.00 \$14,527.59	0 177	\$0.00 \$82.08	0 302	0.0 1.7	\$0.00 \$48.10
CRNA SERVICES	\$75.35	1	\$75.35	70	70.0	\$1.08
RURAL HEALTH CLINICS	\$942,146.27	7,420	\$126.97	9,634	1.3	\$97.79
CASE MANAGEMENT	\$219.16	9	\$24.35	9	1.0	\$24.35
FED QUALIFIED HEALTH CARE	\$1,595,951.23	5,503	\$290.01	25,077	4.6	\$63.64
PSYCHOLOGIST SERVICES	\$140,704.65	815	\$172.64	4,394	5.4	\$32.02
IN-HOME SERVICES	\$17,991.60	25 *	\$719.66	4,007	160.3	\$4.49
HOME HEALTH SERVICES	\$4,724.44	16	\$295.28	139	8.7	\$33.99
ADULT DAY HEALTH CARE	\$2,744.98	3	\$914.99	1,214	404.7	\$2.26
AGED AND DISABLED WAIVER	\$0.00	0	\$0.00	0	0.0	\$0.00
PERSONAL CARE AIDS WAIVER	\$9,832.67 \$0.00	7	\$1,404.67 \$0.00	2,463	351.9 0.0	\$3.99 \$0.00
PHYSICAL DISABLED WAIVER	\$0.00	0	\$0.00	0	0.0	\$0.00
INDEPENDENT LIVING WAIVER	\$689.51	1	\$689.51	191	191.0	\$3.61
REHAB AND SPECIALTY SERVICES	\$909,464.17	390,803 *	\$2.33	631,878	1.6	\$1.44
AUDIOLOGY SERVICES OPTOMETRIC SERVICES	\$1,888.21 \$143,116.57	69 1,977	\$27.37 \$72.39	240 7.071	3.5 3.6	\$7.87 \$20.24
DURABLE MEDICAL EQUIPMENT	\$259,786.25	915	\$283.92	5,727	6.3	\$45.36
AMBULANCE SERVICES	\$350,906.91	385	\$911.45	16,827	43.7	\$20.85
REHABILITATION CENTER	\$2,582.10	16	\$161.38	257	16.1	\$10.05
HOSPICE	\$17,789.13	3	\$5,929.71	123	41.0	\$144.63
NON-EMERGENCY TRANS NON-PARTICIPATING PROV	\$133,264.88 \$0.00	390,761 0	\$0.34 \$0.00	601,625 0	1.5 0.0	\$0.22 \$0.00
COMPREHENSIVE DAY REHAB	\$0.00	0	\$0.00	0	0.0	\$0.00
DISEASE MANAGEMENT	\$130.12	4	\$32.53	8	2.0	\$16.27
BUY-IN PREMIUMS	\$0.00	0 **	\$0.00			
PART-A PART-B	\$0.00 \$0.00	0	\$0.00 \$0.00			
FART-B	\$0.00	U	φ0.00			
MENTAL HEALTH SERVICES	\$4,744,945.50	5,058 *	\$938.11	236,896	46.8	\$20.03
PRIVATE HOME ICF/ID	\$0.00	0	\$0.00	0	0.0	\$0.00
ID/DD WAIVER	\$258,436.98	167	\$1,547.53	22,250	133.2	\$11.62
PSYCH REHAB-PRIVATE CSTAR - PRIVATE	\$3,005,728.92 \$1,044,440.16	3,197 520	\$940.17 \$2,008.54	84,809 72,066	26.5 138.6	\$35.44 \$14.49
TARGETED CASE MANAGEMENT	\$350,095.40	1,440	\$243.12	39,091	27.1	\$8.96
COMMUNITY SUPPORT WAIVER	\$86,244.04	63	\$1,368.95	18,680	296.5	\$4.62
	•					•
STATE INSTITUTIONS ICF/INTELLECTUAL DISABILITIES	\$272,883.18	493 *	\$553.52	12,411	25.2	\$21.99
MENTAL HOSPITAL	\$0.00 \$0.00	0	\$0.00 \$0.00	0	0.0	\$0.00 \$0.00
PSYCH CARE UNDER AGE 22	\$153,748.90	14	\$10,982.06	289	20.6	\$532.00
PSYCH REHAB-PUBLIC	\$0.00	0	\$0.00	0	0.0	\$0.00
CSTAR - PUBLIC	\$0.00	0	\$0.00	0	0.0	\$0.00
TARGETED CASE MANAGEMENT FSD CASE MANAGEMENT	\$103,559.04 \$15,575.24	475 5	\$218.02 \$3.115.05	11,986 136	25.2 27.2	\$8.64 \$114.52
I OD CAGE WANAGEWENT	\$10,075.24	3	\$3,115.05	130	21.2	φ114.5Z
EPSDT SERVICES	\$4,473,662.88	30,677 *	\$145.83	470,232	15.3	\$9.51
EPSDT SCREENINGS	\$432,320.95	4,905	\$88.14	5,278	1.1	\$81.91
EPSDT REFERRAL SERVICES	\$4,041,121.93	28,876	\$139.95	464,952	16.1	\$8.69
EPSDT TARGETED CASE MGMT	\$220.00	2	\$110.00	2	1.0	\$110.00
MANAGED CARE PREMIUMS	\$49,724,546.84	292,193 *	\$170.18			
	, ,,, = ,,,, ,,,,,,,,,,,,,,,,,,,,,,,,,,		Ţ			
TOTAL	\$93,201,875.27	424,924 *	\$219.34			

<sup>\*</sup> Unduplicated total.

<sup>\*\*</sup> Recipients are not added to the total.

ELIGIBILITY CATEGORY: PRESUMPTIVE ELIGIBILITY NUMBER OF ELIGIBLES ENROLLED ON 06/30/16: 386

			COST PER	UNITS OF	UNITS PER	COST PER
	EXPENDITURES	RECIPIENTS	RECIPIENT	SERVICE	RECIPIENT	SERVICE
NURSING FACILITIES	\$0.00	0 *	\$0.00	0	0.0	\$0.00
HOSPITALS	\$103,343.05	372 *	\$277.80	3.493	9.4	\$29.59
INPATIENT	\$103,343.05	0	\$277.80	3,493	9.4	\$0.00
OUTPATIENT	\$103,343.05	372	\$277.80	3,493	9.4	\$29.59
	, , , , , , , , , , , , , , , , , , , ,	3	,	3,133		<b>,</b>
DENTAL SERVICES	\$0.00	0 *	\$0.00	0	0.0	\$0.00
PHARMACY	\$17,726.56	256 *	\$69.24	475	1.9	\$37.32
PART D - COPAYS	\$0.00	0 *	\$0.00	0	0.0	\$0.00
PHYSICIAN RELATED	\$167,023.67	800 *	\$208.78	3,000	3.8	\$55.67
PHYSICIAN	\$333.48	5	\$66.70	6	1.2	\$55.58
CLINIC	\$27,076.00	394	\$68.72	682	1.7	\$39.70
FAMILY PLANNING	-\$262.94	2	-\$131.47	2	1.0	-\$131.47
X-RAY AND LAB	\$29,997.55	200	\$149.99	1,192	6.0	\$25.17
NURSE PRACTITIONER	\$0.00	0	\$0.00	0	0.0	\$0.00
PODIATRY	\$0.00	0	\$0.00	0	0.0	\$0.00
CRNA SERVICES	\$0.00	0	\$0.00	0	0.0	\$0.00
RURAL HEALTH CLINICS	\$14,158.47	81	\$174.80	119	1.5	\$118.98
CASE MANAGEMENT FED QUALIFIED HEALTH CARE	\$4,665.32 \$91,055.79	110 271	\$42.41 \$336.00	109 890	1.0 3.3	\$42.80 \$102.31
PSYCHOLOGIST SERVICES	\$91,055.79	0	\$336.00	090	0.0	\$102.31
. OTOTIOLOGIST SERVICES	φυ.υυ	U	φυ.υυ	U	0.0	φυ.υυ
IN-HOME SERVICES	\$0.00	0 *	\$0.00	0	0.0	\$0.00
HOME HEALTH SERVICES	\$0.00	0	\$0.00	0	0.0	\$0.00
ADULT DAY HEALTH CARE	\$0.00	0	\$0.00	0	0.0	\$0.00
AGED AND DISABLED WAIVER	\$0.00	0	\$0.00	0	0.0	\$0.00
PERSONAL CARE	\$0.00	0	\$0.00	0	0.0	\$0.00
AIDS WAIVER	\$0.00	0	\$0.00	0	0.0	\$0.00
PHYSICAL DISABLED WAIVER	\$0.00	0	\$0.00	0	0.0	\$0.00
INDEPENDENT LIVING WAIVER	\$0.00	0	\$0.00	0	0.0	\$0.00
	A		<b>^</b> =			A
REHAB AND SPECIALTY SERVICES	\$3,876.87	756 *	\$5.13	3,306	4.4	\$1.17
AUDIOLOGY SERVICES	\$0.00	0	\$0.00 \$0.00	0	0.0	\$0.00
OPTOMETRIC SERVICES DURABLE MEDICAL EQUIPMENT	\$0.00 \$0.00	0	\$0.00	0	0.0	\$0.00 \$0.00
AMBULANCE SERVICES	\$3,449.21	6	\$574.87	123	20.5	\$28.04
REHABILITATION CENTER	\$0.00	0	\$0.00	0	0.0	\$0.00
HOSPICE	\$0.00	0	\$0.00	0	0.0	\$0.00
NON-EMERGENCY TRANS	\$427.66	753	\$0.57	3,183	4.2	\$0.13
NON-PARTICIPATING PROV	\$0.00	0	\$0.00	0	0.0	\$0.00
COMPREHENSIVE DAY REHAB	\$0.00	0	\$0.00	0	0.0	\$0.00
DISEASE MANAGEMENT	\$0.00	0	\$0.00	0	0.0	\$0.00
BUY-IN PREMIUMS	\$0.00	0 **	\$0.00			
PART-A	\$0.00	0	\$0.00			
PART-B	\$0.00	0	\$0.00			
MENTAL LIE AL TIL DEDVICES	<b>#0.00</b>	0.*	<b>#</b> 0.00		0.0	Ф0.00
MENTAL HEALTH SERVICES	\$0.00	0 *	\$0.00	0	0.0	\$0.00
PRIVATE HOME ICF/ID ID/DD WAIVER	\$0.00 \$0.00	0	\$0.00 \$0.00	0	0.0	\$0.00 \$0.00
PSYCH REHAB-PRIVATE	\$0.00	0	\$0.00	0	0.0	\$0.00
CSTAR - PRIVATE	\$0.00	0	\$0.00	0	0.0	\$0.00
TARGETED CASE MANAGEMENT	\$0.00	0	\$0.00	0	0.0	\$0.00
COMMUNITY SUPPORT WAIVER	\$0.00	0	\$0.00	0	0.0	\$0.00
STATE INSTITUTIONS	\$0.00	0 *	\$0.00	0	0.0	\$0.00
ICF/INTELLECTUAL DISABILITIES	\$0.00	0	\$0.00	0	0.0	\$0.00
MENTAL HOSPITAL	\$0.00	0	\$0.00	0	0.0	\$0.00
PSYCH CARE UNDER AGE 22	\$0.00	0	\$0.00	0	0.0	\$0.00
PSYCH REHAB-PUBLIC	\$0.00	0	\$0.00	0	0.0	\$0.00
CSTAR - PUBLIC	\$0.00	0	\$0.00	0	0.0	\$0.00
TARGETED CASE MANAGEMENT FSD CASE MANAGEMENT	\$0.00 \$0.00	0	\$0.00 \$0.00	0	0.0 0.0	\$0.00 \$0.00
EPSDT SERVICES	\$8,512.43	59 *	\$144.28	115	2.0	\$74.02
EPSDT SCREENINGS	\$0.00	0	\$0.00	0	0.0	\$0.00
EPSDT REFERRAL SERVICES	\$8,512.43	59	\$0.00 \$144.28	115	2.0	\$74.02
EPSDT TARGETED CASE MGMT	\$0.00	0	\$0.00	0	0.0	\$0.00
					3.0	72.30
MANAGED CARE PREMIUMS	\$0.00	0 *	\$0.00			
TOTAL	\$300,482.58	1,370 *	\$219.33			

<sup>\*</sup> Unduplicated total.

<sup>\*\*</sup> Recipients are not added to the total.

**ELIGIBILITY CATEGORY: MOCDD** 

NUMBER OF ELIGIBLES ENROLLED ON 06/30/16: 334

			COST PER	UNITS OF	UNITS PER	COST PER
	EXPENDITURES	RECIPIENTS	RECIPIENT	SERVICE	RECIPIENT	SERVICE
NURSING FACILITIES	\$0.00	0 *	\$0.00	0	0.0	\$0.00
HOSPITALS	\$9,374.75	27 *	\$347.21	208	7.7	\$45.07
INPATIENT	-\$2,514.63	3	-\$838.21	208	0.0	
OUTPATIENT	\$11,889.38	26	\$457.28	208	8.0	
SON ANIEN	ψ11,300100		¥101120	200	0.0	φ31110
DENTAL SERVICES	\$227.28	4 *	\$56.82	7	1.8	\$32.47
PHARMACY	\$49,476.37	217 *	\$228.00	873	4.0	\$56.67
PART D - COPAYS	\$0.00	0 *	\$0.00	0	0.0	\$0.00
PHYSICIAN RELATED	\$2,551.14	28 *	\$91.11	695	24.8	\$3.67
PHYSICIAN	\$79.55	2	\$39.78	3	1.5	\$26.52
CLINIC	\$1,819.45	16	\$113.72	682	42.6	
FAMILY PLANNING	\$379.27	5	\$75.85	5	1.0	\$75.85
X-RAY AND LAB	\$5.44	1	\$5.44	1	1.0	\$5.44
NURSE PRACTITIONER	\$0.00	0	\$0.00	0	0.0	\$0.00
PODIATRY CRNA SERVICES	\$0.00 \$0.00	0	\$0.00 \$0.00	0	0.0	
RURAL HEALTH CLINICS	\$72.51	1	\$0.00 \$72.51	1	1.0	\$0.00 \$72.51
CASE MANAGEMENT	\$0.00	0	\$0.00	0	0.0	
FED QUALIFIED HEALTH CARE	\$134.32	2	\$67.16	2	1.0	\$67.16
PSYCHOLOGIST SERVICES	\$60.60	1	\$60.60		1.0	
IN-HOME SERVICES	\$833.92	1 *	\$833.92	13	13.0	\$64.15
HOME HEALTH SERVICES	\$833.92	1	\$833.92	13	13.0	\$64.15
ADULT DAY HEALTH CARE	\$0.00	0	\$0.00	0	0.0	\$0.00
AGED AND DISABLED WAIVER	\$0.00	0	\$0.00	0	0.0	
PERSONAL CARE AIDS WAIVER	\$0.00	0	\$0.00	0	0.0	
PHYSICAL DISABLED WAIVER	\$0.00 \$0.00	0	\$0.00 \$0.00	0	0.0	\$0.00 \$0.00
INDEPENDENT LIVING WAIVER	\$0.00	0	\$0.00	0	0.0	\$0.00
REHAB AND SPECIALTY SERVICES	\$28,492.19	332 *	\$85.82	1,336	4.0	
AUDIOLOGY SERVICES	\$84.00	2	\$42.00	80	40.0	\$1.05
OPTOMETRIC SERVICES	\$53.00	1	\$53.00	2	2.0	\$26.50
DURABLE MEDICAL EQUIPMENT  AMBULANCE SERVICES	\$17,815.02 \$6,392.52	35 5	\$509.00 \$1,278.50	289 299	8.3 59.8	\$61.64 \$21.38
REHABILITATION CENTER	\$0.00	0	\$0.00	0	0.0	
HOSPICE	\$0.00	0	\$0.00	0	0.0	\$0.00
NON-EMERGENCY TRANS	\$4,147.65	332	\$12.49	666	2.0	
NON-PARTICIPATING PROV	\$0.00	0	\$0.00	0	0.0	\$0.00
COMPREHENSIVE DAY REHAB	\$0.00	0	\$0.00	0	0.0	\$0.00
DISEASE MANAGEMENT	\$0.00	0	\$0.00	0	0.0	\$0.00
BUY-IN PREMIUMS	\$0.00	0 **	\$0.00			
PART-A	\$0.00	0	\$0.00			
PART-B	\$0.00	0	\$0.00			
MENTAL HEALTH SERVICES	\$321,482.92	277 *	\$1,160.59	60,125	217.1	\$5.35
PRIVATE HOME ICF/ID	\$0.00	0	\$0.00		0.0	
ID/DD WAIVER	\$259,015.37	237	\$1,092.89		225.1	\$4.86
PSYCH REHAB-PRIVATE	\$3,731.58	5	\$746.32	70	14.0	\$53.31
CSTAR - PRIVATE	\$0.00	0	\$0.00	0	0.0	\$0.00
TARGETED CASE MANAGEMENT	\$57,483.36	168	\$342.16	6,653	39.6	
COMMUNITY SUPPORT WAIVER	\$1,252.61	1	\$1,252.61	61	61.0	\$20.53
CTATE INCTITUTIONS	\$24.274.00	402 *	¢220.77	2.067	20 F	PO C4
STATE INSTITUTIONS  ICF/INTELLECTUAL DISABILITIES	\$34,274.88 \$0.00	103 *	\$332.77 \$0.00		38.5 0.0	
MENTAL HOSPITAL	\$0.00	0	\$0.00		0.0	
PSYCH CARE UNDER AGE 22	\$0.00	0	\$0.00		0.0	
PSYCH REHAB-PUBLIC	\$0.00	0	\$0.00		0.0	
CSTAR - PUBLIC	\$0.00	0	\$0.00	0	0.0	
TARGETED CASE MANAGEMENT FSD CASE MANAGEMENT	\$34,274.88 \$0.00	103 0	\$332.77 \$0.00		38.5 0.0	
, ob o. lot iii whother	ψ0.00	Ü	ψ0.00		0.0	Ψ0.00
EPSDT SERVICES	\$720,803.09	221 *	\$3,261.55	130,277	589.5	\$5.53
EPSDT SCREENINGS	\$60.00	1	\$60.00		1.0	
EPSDT REFERRAL SERVICES	\$720,743.09	221	\$3,261.28		589.5	
EPSDT TARGETED CASE MGMT	\$0.00	0	\$0.00	0	0.0	\$0.00
MANAGED CARE PREMIUMS	\$0.00	0 *	\$0.00			
TOTAL	\$1,167,516.54	337 *	\$3,464.44			
	. , - ,	+ <del>-</del> ·	*-1.4			

<sup>\*</sup> Unduplicated total.

<sup>\*\*</sup> Recipients are not added to the total.

ELIGIBILITY CATEGORY: MO HEALTHNET FOR KIDS (SCHIP) NUMBER OF ELIGIBLES ENROLLED ON 06/30/16: 25,613

			COST PER	UNITS OF	UNITS PER	COST PER
	EXPENDITURES	RECIPIENTS	RECIPIENT	SERVICE	RECIPIENT	SERVICE
NURSING FACILITIES	\$0.00	0 *	\$0.00	0	0.0	\$0.00
HOSPITALS	\$549,570.89	993 *	\$553.45	4.401	4.4	\$124.87
INPATIENT	\$179,794.35	27	\$6.659.05	266	9.9	\$675.92
OUTPATIENT	\$369,776.54	979	\$377.71	4,135	4.2	\$89.43
			•			
DENTAL SERVICES	\$48,164.02	356 *	\$135.29	1,556	4.4	\$30.95
PHARMACY	\$1,425,859.84	5,895 *	\$241.88	11,582	2.0	\$123.11
	ψ1] 120]00010 T	0,000	<b>\$211100</b>	11,002	210	ψ120111
PART D - COPAYS	\$0.00	0 *	\$0.00	0	0.0	\$0.00
PHYSICIAN RELATED	\$347,118.11	2,092 *	\$165.93	11,072	5.3	\$31.35
PHYSICIAN	\$3,038.56	40	\$75.96	51	1.3	\$51.33 \$59.58
CLINIC	\$82,398.49	749	\$110.01	7,083	9.5	\$11.63
FAMILY PLANNING	\$28,844.71	470	\$61.37	512	1.1	\$56.34
X-RAY AND LAB	\$12,817.57	171	\$74.96	411	2.4	\$31.19
NURSE PRACTITIONER PODIATRY	\$0.00	0 22	\$0.00 \$84.18	0 43	0.0 2.0	\$0.00 \$43.07
CRNA SERVICES	\$1,852.03 \$0.00	0	\$0.00	43	0.0	\$0.00
RURAL HEALTH CLINICS	\$67,370.23	553	\$121.83	710	1.3	\$94.89
CASE MANAGEMENT	\$0.00	0	\$0.00	0	0.0	\$0.00
FED QUALIFIED HEALTH CARE	\$143,499.52	423	\$339.24	2,060	4.9	\$69.66
PSYCHOLOGIST SERVICES	\$7,297.00	46	\$158.63	202	4.4	\$36.12
IN-HOME SERVICES	\$797.36	2 *	\$398.68	12	6.0	\$66.45
HOME HEALTH SERVICES	\$797.36	2	\$398.68	12	6.0	\$66.45
ADULT DAY HEALTH CARE	\$0.00	0	\$0.00	0	0.0	\$0.00
AGED AND DISABLED WAIVER	\$0.00	0	\$0.00	0	0.0	\$0.00
PERSONAL CARE	\$0.00	0	\$0.00	0	0.0	\$0.00
AIDS WAIVER PHYSICAL DISABLED WAIVER	\$0.00 \$0.00	0	\$0.00 \$0.00	0	0.0	\$0.00 \$0.00
INDEPENDENT LIVING WAIVER	\$0.00	0	\$0.00	0	0.0	\$0.00
	11.11					
REHAB AND SPECIALTY SERVICES	\$77,760.24	1,147 *	\$67.79	4,883	4.3	\$15.92
AUDIOLOGY SERVICES	\$218.64	10	\$21.86	118	11.8	\$1.85
OPTOMETRIC SERVICES DURABLE MEDICAL EQUIPMENT	\$16,021.55 \$29.920.59	238 47	\$67.32 \$636.61	776 514	3.3 10.9	\$20.65 \$58.21
AMBULANCE SERVICES	\$30,839.86	24	\$1,284.99	1,406	58.6	\$21.93
REHABILITATION CENTER	\$272.00	3	\$90.67	27	9.0	\$10.07
HOSPICE	\$0.00	0	\$0.00	0	0.0	\$0.00
NON-EMERGENCY TRANS	\$468.21	835	\$0.56	2,041	2.4	\$0.23
NON-PARTICIPATING PROV COMPREHENSIVE DAY REHAB	\$0.00 \$0.00	0	\$0.00 \$0.00	0	0.0	\$0.00 \$0.00
DISEASE MANAGEMENT	\$19.39	1	\$19.39	1	1.0	\$19.39
	ψ10100		ψ10100	·	110	ψ10100
BUY-IN PREMIUMS	\$0.00	0 **	\$0.00			
PART-A	\$0.00	0	\$0.00			
PART-B	\$0.00	0	\$0.00			
MENTAL HEALTH SERVICES	\$241,076.25	320 *	\$753.36	14,124	44.1	\$17.07
PRIVATE HOME ICF/ID	\$0.00	0	\$0.00	0	0.0	
ID/DD WAIVER	\$20,752.01	22	\$943.27	3,834	174.3	\$5.41
PSYCH REHAB-PRIVATE	\$151,227.53	157	\$963.23	3,753	23.9	
CSTAR - PRIVATE TARGETED CASE MANAGEMENT	\$37,734.37 \$29,619.09	29 134	\$1,301.19 \$221.04	2,865 3,342	98.8 24.9	
COMMUNITY SUPPORT WAIVER	\$1,743.25	3	\$581.08	330	110.0	
					310	
STATE INSTITUTIONS	\$25,798.96	47 *	\$548.91	1,147	24.4	\$22.49
ICF/INTELLECTUAL DISABILITIES	\$0.00	0	\$0.00	0	0.0	
MENTAL HOSPITAL PSYCH CARE UNDER AGE 22	\$0.00 \$16,130.80	1	\$0.00 \$16,130.80	28	28.0	
PSYCH REHAB-PUBLIC	\$0.00	0	\$0.00	0	0.0	
CSTAR - PUBLIC	\$0.00	0	\$0.00	0	0.0	\$0.00
TARGETED CASE MANAGEMENT	\$9,668.16	46	\$210.18	1,119	24.3	\$8.64
FSD CASE MANAGEMENT	\$0.00	0	\$0.00	0	0.0	\$0.00
EPSDT SERVICES	\$255,897.32	2,001 *	\$127.88	27,393	13.7	\$9.34
EPSDT SCREENINGS	\$16,159.96	209	\$77.32	207	1.0	
EPSDT REFERRAL SERVICES	\$239,737.36	1,923	\$124.67	27,186	14.1	\$8.82
EPSDT TARGETED CASE MGMT	\$0.00	0	\$0.00	0	0.0	\$0.00
MANAGED CARE PREMIUMS	\$2,153,623.40	30,733 *	\$70.08			
MANAGED VARE I REMINIMO	ψ∠, 100,020.40	JU,1 JJ	φ10.08			
TOTAL	\$5,125,666.39	34,967 *	\$146.59			

<sup>\*</sup> Unduplicated total.

<sup>\*\*</sup> Recipients are not added to the total.

ELIGIBILITY CATEGORY: TICKET TO WORK HEALTH ASSURANCE (TWHA) PROGRAM - PREMIUM NUMBER OF ELIGIBLES ENROLLED ON 06/30/16: 1,195

			COST PER	UNITS OF	UNITS PER	COST PER
	EXPENDITURES	RECIPIENTS	RECIPIENT	SERVICE	RECIPIENT	SERVICE
NURSING FACILITIES	\$0.00	0 *	\$0.00	0	0.0	\$0.00
HOSPITALS	\$399,460.18	410 *	\$974.29	10,155	24.8	\$39.34
INPATIENT	\$171,881.29	26	\$6,610.82	301	11.6	\$571.03
OUTPATIENT	\$227,578.89	396	\$574.69	9,854	24.9	\$23.10
DENTAL SERVICES	\$2,801.85	10 *	\$280.19	42	4.2	\$66.71
PHARMACY	\$265,731.11	495 *	\$536.83	8,349	16.9	\$31.83
THANMACI	φ200,731.11	433	φ330.03	0,343	10.9	φ31.03
PART D - COPAYS	\$2,488.34	425 *	\$5.85	2,619	6.2	\$0.95
PHYSICIAN RELATED	\$171,945.21	785 *	\$219.04	11,839	15.1	\$14.52
PHYSICIAN	\$1,108.10	19	\$58.32	92	4.8	\$12.04
CLINIC FAMILY PLANNING	\$139,548.79 \$601.95	657 12	\$212.40 \$50.16	11,006 13	16.8 1.1	\$12.68 \$46.30
X-RAY AND LAB	\$10,494.56	89	\$117.92	303	3.4	\$34.64
NURSE PRACTITIONER	\$0.00	0	\$0.00	0	0.0	\$0.00
PODIATRY	\$1,050.60	36	\$29.18	65	1.8	\$16.16
CRNA SERVICES	\$0.00	0	\$0.00	0	0.0	\$0.00
RURAL HEALTH CLINICS	\$9,655.03	109	\$88.58	155	1.4	\$62.29
CASE MANAGEMENT FED QUALIFIED HEALTH CARE	\$0.00 \$6,910.03	0 36	\$0.00 \$191.95	0 95	0.0 2.6	\$0.00 \$72.74
PSYCHOLOGIST SERVICES	\$2,576.15	48	\$53.67	110	2.0	\$23.42
1 0 1 0 1 1 2 2 3 3 3 1 3 2 1 1 1 2 2 3	Ψ2,07 0.10	10	φοσ.σ1	110	2.0	Ψ20.12
IN-HOME SERVICES	\$127,418.74	93 *	\$1,370.09	30,052	323.1	\$4.24
HOME HEALTH SERVICES	\$1,363.93	3	\$454.64	84	28.0	\$16.24
ADULT DAY HEALTH CARE	\$0.00	0	\$0.00	0	0.0	\$0.00
AGED AND DISABLED WAIVER PERSONAL CARE	\$9.02 \$122,568.15	<u>1</u> 88	\$9.02 \$1,392.82	29.512	2.0 335.4	\$4.51 \$4.15
AIDS WAIVER	\$122,566.15	00	\$1,392.82	29,512	0.0	\$0.00
PHYSICAL DISABLED WAIVER	\$3,477.64	1	\$3,477.64	454	454.0	\$7.66
INDEPENDENT LIVING WAIVER	\$0.00	0	\$0.00	0	0.0	\$0.00
REHAB AND SPECIALTY SERVICES	\$53,162.47	1,874 *	\$28.37	13,662	7.3	\$3.89
AUDIOLOGY SERVICES OPTOMETRIC SERVICES	\$30.28	3 48	\$10.09	6 107	2.0	\$5.05
DURABLE MEDICAL EQUIPMENT	\$2,322.07 \$17,259.76	48 141	\$48.38 \$122.41	9,212	65.3	\$21.70 \$1.87
AMBULANCE SERVICES	\$7,442.17	19	\$391.69	313	16.5	\$23.78
REHABILITATION CENTER	\$0.00	0	\$0.00	0	0.0	\$0.00
HOSPICE	\$1,621.08	1	\$1,621.08	12	12.0	\$135.09
NON-EMERGENCY TRANS	\$24,487.11	1,868	\$13.11	4,012	2.2	\$6.10
NON-PARTICIPATING PROV	\$0.00	0	\$0.00	0	0.0	\$0.00
COMPREHENSIVE DAY REHAB DISEASE MANAGEMENT	\$0.00 \$0.00	0	\$0.00 \$0.00	0	0.0	\$0.00 \$0.00
DISEASE MANAGEMENT	\$0.00	U	φ0.00	U	0.0	φ0.00
BUY-IN PREMIUMS	\$0.00	0 **	\$0.00			
PART-A	\$0.00	0	\$0.00			
PART-B	\$0.00	0	\$0.00			
MENTAL LICALTIL OF DVIOCO	M4 004 405 70	400 +	<b>#0.000.04</b>	50.404	404.0	004.04
PRIVATE HOME ICF/ID	\$1,091,425.72 \$0.00	406 *	\$2,688.24 \$0.00		124.2 0.0	\$21.64 \$0.00
ID/DD WAIVER	\$805,952.54	189	\$4,264.30		155.1	\$0.00 \$27.50
PSYCH REHAB-PRIVATE	\$195,893.25	162	\$1,209.22	8,100	50.0	\$24.18
CSTAR - PRIVATE	\$4,981.55	11	\$452.87	493	44.8	\$10.10
TARGETED CASE MANAGEMENT	\$62,553.60	185	\$338.13		39.1	\$8.64
COMMUNITY SUPPORT WAIVER	\$22,044.78	19	\$1,160.25	5,287	278.3	\$4.17
STATE INSTITUTIONS	\$40,000.76	EC *	¢400.07	4 404	24.4	<b>₽0.04</b>
STATE INSTITUTIONS  ICF/INTELLECTUAL DISABILITIES	\$10,229.76 \$0.00	56 * 0	\$182.67 \$0.00	1,184 0	21.1	\$8.64 \$0.00
MENTAL HOSPITAL	\$0.00	0	\$0.00		0.0	
PSYCH CARE UNDER AGE 22	\$0.00	0	\$0.00			
PSYCH REHAB-PUBLIC	\$0.00	0	\$0.00		0.0	
CSTAR - PUBLIC	\$0.00	0	\$0.00			
TARGETED CASE MANAGEMENT	\$10,229.76	56	\$182.67	1,184	21.1	\$8.64
FSD CASE MANAGEMENT	\$0.00	0	\$0.00	0	0.0	\$0.00
EPSDT SERVICES	-\$614.32	1 *	-\$614.32	-23	-23.0	\$26.71
EPSDT SCREENINGS	\$0.00	0	\$0.00			
EPSDT REFERRAL SERVICES	-\$614.32	1	-\$614.32	-23	-23.0	-\$26.71
EPSDT TARGETED CASE MGMT	\$0.00	0	\$0.00	0	0.0	\$0.00
MANAGED CARE DEFAULTAG	Ф0 00	^ *	<b>#0.00</b>			
MANAGED CARE PREMIUMS	\$0.00	0 *	\$0.00			
TOTAL	\$2,124,049.06	1,998 *	\$1,063.09			
<u> </u>	Ψ=, .= 1,0 10.00	1,000	ψ1,000.00			

<sup>\*</sup> Unduplicated total.

<sup>\*\*</sup> Recipients are not added to the total.

ELIGIBILITY CATEGORY: TICKET TO WORK HEALTH ASSURANCE (TWHA) PROGRAM - NON-PREMIUM NUMBER OF ELIGIBLES ENROLLED ON 06/30/16: 240

			COST PER	UNITS OF	UNITS PER	COST PER
	EXPENDITURES	RECIPIENTS	RECIPIENT	SERVICE	RECIPIENT	SERVICE
NURSING FACILITIES	\$0.00	0 *	\$0.00	0	0.0	\$0.00
HOSPITALS	\$63,903.45	79 *	\$808.90	862	10.9	\$74.13
INPATIENT	\$21,451.54	6	\$3,575.26	25	4.2	\$858.06
OUTPATIENT	\$42,451.91	77	\$551.32	837	10.9	\$50.72
DENTAL SERVICES	\$73.35	2 *	\$36.68	3	1.5	\$24.45
DENTAL SERVICES	\$73.33	2	φ30.00	3	1.5	φ24.45
PHARMACY	\$71,036.89	103 *	\$689.68	358	3.5	\$198.43
PART D - COPAYS	\$207.53	70 *	\$2.96	387	5.5	\$0.54
TART B GOTATO	Ψ201.30	70	Ψ2.30	301	0.0	φ0.04
PHYSICIAN RELATED	\$31,733.22	148 *	\$214.41	1,532	10.4	\$20.71
PHYSICIAN	\$307.47	3	\$102.49	6	2.0	\$51.25
CLINIC FAMILY PLANNING	\$28,105.45	127 2	\$221.30	1,412	11.1	\$19.90 \$38.97
X-RAY AND LAB	\$77.93 \$958.60	12	\$38.97 \$79.88		4.8	\$38.97 \$16.53
NURSE PRACTITIONER	\$0.00	0	\$0.00	0	0.0	\$0.00
PODIATRY	\$111.32	9	\$12.37	13	1.4	\$8.56
CRNA SERVICES	\$0.00	0	\$0.00	0	0.0	\$0.00
RURAL HEALTH CLINICS	\$1,200.86	19	\$63.20	21	1.1	\$57.18
CASE MANAGEMENT	\$0.00	0	\$0.00	0	0.0	\$0.00
FED QUALIFIED HEALTH CARE	\$674.67	5	\$134.93	7	1.4	\$96.38
PSYCHOLOGIST SERVICES	\$296.92	8	\$37.12	13	1.6	\$22.84
IN-HOME SERVICES	\$8,441,22	8 *	\$1,055.15	1.964	245.5	\$4.30
HOME HEALTH SERVICES	\$0.00	0	\$0.00	0	0.0	\$0.00
ADULT DAY HEALTH CARE	\$0.00	0	\$0.00	0	0.0	\$0.00
AGED AND DISABLED WAIVER	\$0.00	0	\$0.00	0	0.0	\$0.00
PERSONAL CARE	\$8,441.22	8	\$1,055.15	1,964	245.5	\$4.30
AIDS WAIVER	\$0.00	0	\$0.00	0	0.0	\$0.00
PHYSICAL DISABLED WAIVER	\$0.00	0	\$0.00	0	0.0	\$0.00
INDEPENDENT LIVING WAIVER	\$0.00	0	\$0.00	0	0.0	\$0.00
REHAB AND SPECIALTY SERVICES	\$15,244.44	41 *	\$371.82	552	13.5	\$27.62
AUDIOLOGY SERVICES	\$0.00	0	\$0.00	0	0.0	\$0.00
OPTOMETRIC SERVICES	\$998.80	18	\$55.49	36	2.0	\$27.74
DURABLE MEDICAL EQUIPMENT	\$8,865.90	19	\$466.63	302	15.9	\$29.36
AMBULANCE SERVICES	\$5,379.74	7	\$768.53	214	30.6	\$25.14
REHABILITATION CENTER	\$0.00	0	\$0.00	0	0.0	\$0.00
HOSPICE	\$0.00	0	\$0.00	0	0.0	\$0.00
NON-EMERGENCY TRANS	\$0.00	0	\$0.00	0	0.0	\$0.00
NON-PARTICIPATING PROV	\$0.00	0	\$0.00	0	0.0	\$0.00
COMPREHENSIVE DAY REHAB DISEASE MANAGEMENT	\$0.00 \$0.00	0	\$0.00 \$0.00	0	0.0	\$0.00 \$0.00
DISEASE WANAGEWENT	\$0.00	0	φ0.00	O	0.0	φ0.00
BUY-IN PREMIUMS	\$0.00	0 **	\$0.00			
PART-A	\$0.00	0	\$0.00			
PART-B	\$0.00	0	\$0.00			
MENTAL HEALTH SERVICES	\$368,821.23	136 *	\$2,711.92	17,184	126.4	\$21.46
PRIVATE HOME ICF/ID	\$0.00	0	\$0.00		0.0	\$0.00
ID/DD WAIVER	\$308,055.26	82	\$3,756.77	11,565	141.0	\$26.64
PSYCH REHAB-PRIVATE	\$12,431.93	20	\$621.60		15.2	\$40.89
CSTAR - PRIVATE	\$2,226.24	5	\$445.25	157	31.4	\$14.18
TARGETED CASE MANAGEMENT	\$32,461.29	86	\$377.46		43.7	\$8.64
COMMUNITY SUPPORT WAIVER	\$13,646.51	12	\$1,137.21	1,400	116.7	\$9.75
STATE INSTITUTIONS	\$3,758.40	14 *	\$268.46	435	31.1	\$8.64
ICF/INTELLECTUAL DISABILITIES	\$0.00	0	\$0.00		0.0	\$0.00
MENTAL HOSPITAL	\$0.00	0	\$0.00	0	0.0	\$0.00
PSYCH CARE UNDER AGE 22	\$0.00	0	\$0.00			*
PSYCH REHAB-PUBLIC	\$0.00	0	\$0.00		0.0	\$0.00
CSTAR - PUBLIC TARGETED CASE MANAGEMENT	\$0.00 \$3,758.40	0 14	\$0.00 \$268.46	0 435	0.0 31.1	\$0.00 \$8.64
FSD CASE MANAGEMENT	\$3,758.40	0	\$200.40			\$0.00
EPSDT SERVICES	\$0.00	0 *	\$0.00	0	0.0	\$0.00
EPSDT SCREENINGS	\$0.00	0	\$0.00			
EPSDT REFERRAL SERVICES	\$0.00	0	\$0.00		0.0	\$0.00
EPSDT TARGETED CASE MGMT	\$0.00	0	\$0.00	0	0.0	\$0.00
MANAGED CARE PREMIUMS	\$0.00	0 *	\$0.00			
			·			
TOTAL	\$563,219.73	254 *	\$2,217.40			

<sup>\*</sup> Unduplicated total.

<sup>\*\*</sup> Recipients are not added to the total.

ELIGIBILITY CATEGORY: WOMEN WITH BREAST OR CERVICAL CANCER (BCCT) NUMBER OF ELIGIBLES ENROLLED ON 06/30/16: 1,593

			COST PER	UNITS OF	UNITS PER	COST PER
	EXPENDITURES	RECIPIENTS	RECIPIENT	SERVICE	RECIPIENT	SERVICE
NURSING FACILITIES	\$0.00	0 *	\$0.00	0	0.0	\$0.00
HOSPITALS	\$1,180,821.20	682 *	\$1,731.41	13,850	20.3	\$85.26
INPATIENT	\$1,160,821.20	32	\$3,900.61	15,050	4.8	\$821.18
OUTPATIENT	\$1,056,001.62	680	\$1,552.94	13,698	20.1	\$77.09
						·
DENTAL SERVICES	\$1,437.11	9 *	\$159.68	30	3.3	\$47.90
PHARMACY	\$578,415.46	976 *	\$592.64	4.747	4.9	\$121.85
PART D - COPAYS	\$359.38	77 *	\$4.67	496	6.4	\$0.72
PHYSICIAN RELATED	\$367,958.01	938 *	\$392.28	20,038	21.4	\$18.36
PHYSICIAN	\$1,778.30	17	\$104.61	30	1.8	\$59.28
CLINIC	\$265,514.81	819	\$324.19	18,943	23.1	\$14.02
FAMILY PLANNING	\$979.28	9	\$108.81	13	1.4	\$75.33
X-RAY AND LAB	\$64,415.72	211	\$305.29	678	3.2	\$95.01
NURSE PRACTITIONER PODIATRY	\$35.74 \$926.94	<u>1</u> 8	\$35.74 \$115.87	<u> </u>	1.0	\$35.74 \$54.53
CRNA SERVICES	\$0.00	0	\$0.00	0	0.0	\$0.00
RURAL HEALTH CLINICS	\$12,510.84	89	\$140.57	114	1.3	\$109.74
CASE MANAGEMENT	\$0.00	0	\$0.00	0	0.0	\$0.00
FED QUALIFIED HEALTH CARE	\$20,902.35	93	\$224.76	221	2.4	\$94.58
PSYCHOLOGIST SERVICES	\$894.03	7	\$127.72	21	3.0	\$42.57
IN-HOME SERVICES	\$124,784.36	108 *	\$1,155.41	30,450	281.9	\$4.10
HOME HEALTH SERVICES	\$4,494.65	13	\$345.74	851	65.5	\$5.28
ADULT DAY HEALTH CARE	\$0.00	0	\$0.00	0	0.0	\$0.00
AGED AND DISABLED WAIVER	\$588.57	1	\$588.57	138	138.0	\$4.27
PERSONAL CARE	\$119,701.14	94	\$1,273.42	29,461	313.4	\$4.06
AIDS WAIVER	\$0.00 \$0.00	0	\$0.00 \$0.00	0	0.0	\$0.00
PHYSICAL DISABLED WAIVER INDEPENDENT LIVING WAIVER	\$0.00	0	\$0.00	0	0.0	\$0.00 \$0.00
INDELENDENT EIVING WAIVER	φ0.00	U	φ0.00	U	0.0	φ0.00
REHAB AND SPECIALTY SERVICES	\$33,780.51	1,660 *	\$20.35	4,840	2.9	\$6.98
AUDIOLOGY SERVICES	\$64.51	3	\$21.50	5	1.7	\$12.90
OPTOMETRIC SERVICES	\$2,029.98	31	\$65.48	83	2.7	\$24.46
DURABLE MEDICAL EQUIPMENT	\$11,637.12	75 17	\$155.16	1,046	14.0	\$11.13
AMBULANCE SERVICES REHABILITATION CENTER	\$5,931.07 \$0.00	0	\$348.89 \$0.00	138 0	8.1 0.0	\$42.98 \$0.00
HOSPICE	\$12,597.38	6	\$2,099.56	72	12.0	\$174.96
NON-EMERGENCY TRANS	\$1,520.45	1,654	\$0.92	3,496	2.1	\$0.43
NON-PARTICIPATING PROV	\$0.00	0	\$0.00	0	0.0	\$0.00
COMPREHENSIVE DAY REHAB	\$0.00	0	\$0.00	0	0.0	\$0.00
DISEASE MANAGEMENT	\$0.00	0	\$0.00	0	0.0	\$0.00
BUY-IN PREMIUMS	\$0.00	0 **	\$0.00			
PART-A	\$0.00	0	\$0.00			
PART-B	\$0.00	0	\$0.00			
MENTAL LIENTIL CEDVICES	£40.005.45	45 *	CC70.04	252	22.5	<b>#00.00</b>
PRIVATE HOME ICF/ID	\$10,095.15 \$0.00	15 * 0	\$673.01 \$0.00		23.5	\$28.60 \$0.00
ID/DD WAIVER	\$0.00	0	\$0.00		0.0	\$0.00
PSYCH REHAB-PRIVATE	\$8,964.62	12	\$747.05		20.1	\$37.20
CSTAR - PRIVATE	\$1,130.53	3	\$376.84		37.3	\$10.09
TARGETED CASE MANAGEMENT	\$0.00	0	\$0.00		0.0	\$0.00
COMMUNITY SUPPORT WAIVER	\$0.00	0	\$0.00	0	0.0	\$0.00
STATE INSTITUTIONS	\$0.00	0 *	\$0.00	0	0.0	\$0.00
ICF/INTELLECTUAL DISABILITIES	\$0.00	0	\$0.00		0.0	\$0.00
MENTAL HOSPITAL	\$0.00	0	\$0.00		0.0	\$0.00
PSYCH CARE UNDER AGE 22	\$0.00	0	\$0.00			\$0.00
PSYCH REHAB-PUBLIC	\$0.00 \$0.00	0	\$0.00 \$0.00		0.0	\$0.00 \$0.00
CSTAR - PUBLIC TARGETED CASE MANAGEMENT	\$0.00	0	\$0.00 \$0.00		0.0	\$0.00 \$0.00
FSD CASE MANAGEMENT	\$0.00	0	\$0.00		0.0	\$0.00
EPSDT SERVICES	\$75.51	2 *	\$37.76		1.5	\$25.17
EPSDT SCREENINGS	\$0.00	0	\$0.00			
EPSDT REFERRAL SERVICES EPSDT TARGETED CASE MGMT	\$75.51 \$0.00	<u>2</u> 0	\$37.76 \$0.00		1.5 0.0	\$25.17 \$0.00
EL GET TANGETED GAGE WIGHT	φυ.υυ	U	φυ.υυ	0	0.0	φυ.υυ
MANAGED CARE PREMIUMS	\$0.00	0 *	\$0.00			
	00.05=====		A			
TOTAL	\$2,297,726.69	1,737 *	\$1,322.81			

<sup>\*</sup> Unduplicated total.

<sup>\*\*</sup> Recipients are not added to the total.

ELIGIBILITY CATEGORY: PRESUMPTIVE ELIGIBILITY FOR KIDS NUMBER OF ELIGIBLES ENROLLED ON 06/30/16: 104

			COST PER	UNITS OF	UNITS PER	COST PER
	EXPENDITURES	RECIPIENTS	RECIPIENT	SERVICE	RECIPIENT	SERVICE
NURSING FACILITIES	\$0.00	0 *	\$0.00	0	0.0	\$0.00
HOSPITALS	\$174,525.00	80 *	\$2,181.56	850	10.6	\$205.32
INPATIENT	\$174,525.00	19	\$6,374.99	159	8.4	\$761.79
OUTPATIENT	\$53,400.26	63	\$847.62	691	11.0	\$77.28
			·			·
DENTAL SERVICES	\$0.00	0 *	\$0.00	0	0.0	\$0.00
PHARMACY	\$4,452.58	36 *	\$123.68	81	2.3	\$54.97
PART D - COPAYS	\$0.00	0 *	\$0.00	0	0.0	\$0.00
PHYSICIAN RELATED	\$83,156.56	177 *	\$469.81	1.405	7.9	\$59.19
PHYSICIAN	\$53.53	1	\$53.53	2	2.0	\$26.77
CLINIC	\$47,668.28	80	\$595.85	898	11.2	\$53.08
FAMILY PLANNING	\$224.10	3	\$74.70	4	1.3	\$56.03
X-RAY AND LAB	\$620.63	16	\$38.79	47	2.9	\$13.20
NURSE PRACTITIONER PODIATRY	\$0.00	<u>0</u> 1	\$0.00 \$2,588.15	<u>0</u> 2	0.0 2.0	\$0.00 \$1,294.08
CRNA SERVICES	\$2,588.15 \$0.00	0	\$2,586.15	0	0.0	\$1,294.08
RURAL HEALTH CLINICS	\$0.00	0	\$0.00	0	0.0	\$0.00
CASE MANAGEMENT	\$0.00	0	\$0.00	0	0.0	\$0.00
FED QUALIFIED HEALTH CARE	\$31,951.35	87	\$367.26	448	5.2	\$71.32
PSYCHOLOGIST SERVICES	\$50.52	1	\$50.52	4	4.0	\$12.63
IN-HOME SERVICES	\$0.00	0 *	\$0.00	0	0.0	\$0.00
HOME HEALTH SERVICES	\$0.00	0	\$0.00	0		\$0.00
ADULT DAY HEALTH CARE	\$0.00	0	\$0.00	0	0.0	\$0.00
AGED AND DISABLED WAIVER	\$0.00	0	\$0.00	0	0.0	\$0.00
PERSONAL CARE	\$0.00	0	\$0.00	0	0.0	\$0.00
AIDS WAIVER	\$0.00	0	\$0.00	0	0.0	\$0.00
PHYSICAL DISABLED WAIVER INDEPENDENT LIVING WAIVER	\$0.00 \$0.00	0	\$0.00 \$0.00	0	0.0	\$0.00 \$0.00
INDEPENDENT LIVING WAIVER	\$0.00	U	\$0.00	U	0.0	\$0.00
REHAB AND SPECIALTY SERVICES	\$5.123.94	322 *	\$15.91	1.392	4.3	\$3.68
AUDIOLOGY SERVICES	\$0.00	0	\$0.00	0	0.0	\$0.00
OPTOMETRIC SERVICES	\$0.00	0	\$0.00	0	0.0	\$0.00
DURABLE MEDICAL EQUIPMENT	\$284.29	2	\$142.15	2	1.0	\$142.15
AMBULANCE SERVICES REHABILITATION CENTER	\$4,472.05	6 0	\$745.34 \$0.00	205 0	34.2 0.0	\$21.81 \$0.00
HOSPICE	\$0.00 \$0.00	0	\$0.00	0	0.0	\$0.00
NON-EMERGENCY TRANS	\$367.60	318	\$1.16	1,185	3.7	\$0.31
NON-PARTICIPATING PROV	\$0.00	0	\$0.00	0	0.0	\$0.00
COMPREHENSIVE DAY REHAB	\$0.00	0	\$0.00	0		\$0.00
DISEASE MANAGEMENT	\$0.00	0	\$0.00	0	0.0	\$0.00
BUY-IN PREMIUMS	\$0.00	0 **	\$0.00			
PART-A	\$0.00	0	\$0.00			
PART-B	\$0.00	0	\$0.00			
MENTAL HEALTH SERVICES	\$429.07	2 *	\$214.54			
PRIVATE HOME ICF/ID ID/DD WAIVER	\$0.00 \$0.00	0	\$0.00 \$0.00			*
PSYCH REHAB-PRIVATE	\$0.00	0	\$0.00			
CSTAR - PRIVATE	\$100.75	1	\$100.75			
TARGETED CASE MANAGEMENT	\$328.32	1	\$328.32			
COMMUNITY SUPPORT WAIVER	\$0.00	0	\$0.00	0	0.0	\$0.00
OTATE MOTITUTIONS	#0.00	0 +	<b>#</b> 0.00	2	0.0	<b>#0.00</b>
STATE INSTITUTIONS  ICF/INTELLECTUAL DISABILITIES	\$0.00 \$0.00	0 * 0	\$0.00 \$0.00			\$0.00 \$0.00
MENTAL HOSPITAL	\$0.00	0	\$0.00			
PSYCH CARE UNDER AGE 22	\$0.00	0	\$0.00			
PSYCH REHAB-PUBLIC	\$0.00	0	\$0.00			
CSTAR - PUBLIC	\$0.00	0	\$0.00			
TARGETED CASE MANAGEMENT	\$0.00	0	\$0.00			
FSD CASE MANAGEMENT	\$0.00	U	\$0.00	0	0.0	\$0.00
EPSDT SERVICES	\$26,717.57	151 *	\$176.94	359	2.4	\$74.42
EPSDT SCREENINGS	\$9,412.88	51	\$184.57			\$168.09
EPSDT REFERRAL SERVICES	\$17,304.69	124	\$139.55		2.4	\$57.11
EPSDT TARGETED CASE MGMT	\$0.00	0	\$0.00	0	0.0	\$0.00
MANAGED CADE DEEMII IME	<b>#0.00</b>	0 *	<b>#0.00</b>			
MANAGED CARE PREMIUMS	\$0.00	U *	\$0.00			
TOTAL	\$294,404.72	494 *	\$595.96			

<sup>\*</sup> Unduplicated total.

<sup>\*\*</sup> Recipients are not added to the total.

ELIGIBILITY CATEGORY: VOLUNTARY PLACEMENTS NUMBER OF ELIGIBLES ENROLLED ON 05/31/16: 0

ART D - COPAYS  \$0.00  0 1 \$0.00  \$0.00  \$0.00  0 0 0 0 0 0 0 0 0 0 0 0 0 0 0 0 0				COST PER	UNITS OF	UNITS PER	COST PER
HOSPITALS							
SECTION   SOURCE	NURSING FACILITIES	\$0.00	0 *	\$0.00	0	0.0	\$0.00
SECTION   SOURCE	HOSPITALS	\$0.00	0 *	\$0.00	0	0.0	\$0.00
DUTATIENT   S0.00							
PRARMACY  \$0.00  0 * \$0.00  0 * \$0.00  0 * \$0.00  PART D - GOPAYS  \$0.00  0 * \$0.00  0 * \$0.00  0 * \$0.00  PRINSIGNA RELATED  \$0.00  0 * \$0.00			0			0.0	
PRARMACY  \$0.00  0 * \$0.00  0 * \$0.00  0 * \$0.00  PART D - GOPAYS  \$0.00  0 * \$0.00  0 * \$0.00  0 * \$0.00  PRINSIGNA RELATED  \$0.00  0 * \$0.00				•			•
PART D - COPAYS  \$0.00  0	DENTAL SERVICES	\$0.00	0 *	\$0.00	0	0.0	\$0.00
PHYSICIAN RELATED  \$0.00  0 1 S0.00  0 0 0 0 0 0 0 0 0 0 0 0 0 0 0 0 0	PHARMACY	\$0.00	0 *	\$0.00	0	0.0	\$0.00
PHYSICIAN \$0.00 0 \$0.00 0 0.0 \$0.00  CLENIC \$0.00 0 0 \$0.00 0 0.0 \$0.00  FARILY PLANNING \$0.00 0 \$0.00 0 0 0.0 \$0.00  FARILY PLANNING \$0.00 0 \$0.00 0 0 0.0 \$0.00  FARILY PLANNING \$0.00 0 \$0.00 0 0 0.0 \$0.00  INFORMATION FOR \$0.00 0 \$0.00 0 0 0 0 0 0 \$0.00  INFORMATION FOR \$0.00 0 0 \$0.00 0 0 0 0 0 0 0 0 0 0 0 0	PART D - COPAYS	\$0.00	0 *	\$0.00	0	0.0	\$0.00
PHYSICIAN   \$0.00   0   \$0.00   0   \$0.00   \$0	PHYSICIAN RELATED	\$0.00	0 *	\$0.00	0	0.0	\$0.00
FAMILY PLANNING	PHYSICIAN		0	\$0.00	0	0.0	
X-RAY AND LAB							· · · · · · · · · · · · · · · · · · ·
NURSE PRACTITIONER   \$0.00   0   \$0.000   0   \$0.000   0   \$0.000   0   \$0.000   0   \$0.0000   \$0.000   \$0.000   \$0.000   \$0.000   \$0.000   \$0.000   \$0.000   \$0.00							
PODIATRY ORNA SERVICES \$0.00 0 0 0 0 0 0 0 0 0 0 0 0 0 0 0 0 0							
RURAL PERLY TELLINICS \$0.00 0 \$0.00 0 0.00 \$0.00 0 0.00 \$0.00 0 0.00 \$0.00 0 \$							
RURAL HEALTH CLINICS CASE MANAGEMENT SOLOD O O SOLOD O O O O O O O O O O O O O O O O O O							
CASE MANAGEMENT				*			· · · · · · · · · · · · · · · · · · ·
FED QUALIFIED HEATH CARE \$0.00 0 \$0.00 0.00 \$0.0							
PSYCHOLOGIST SERVICES				*			· · · · · · · · · · · · · · · · · · ·
HOME HEALTH SERVICES \$0.00 0 \$0.00 0 0.0 \$0.00 0 0.0 \$0.00 AOLUT DAY HEALTH CARE \$0.00 0 \$0.00 0 0 0.0 \$0.00 AGED AND DISABLED WAIVER \$0.00 0 \$0.00 0 0 0.0 \$0.00 PERSONAL CARE \$0.00 0 \$0.00 0 0 0.0 \$0.00 PERSONAL CARE \$0.00 0 \$0.00 0 0 0.0 \$0.00 AGED AND DISABLED WAIVER \$0.00 0 \$0.00 0 0 0.0 \$0.00 AIDS WAIVER \$0.00 0 \$0.00 0 0 0.0 \$0.00 AIDS WAIVER \$0.00 0 \$0.00 0 0 0 0.0 \$0.00 AIDS WAIVER \$0.00 0 \$0.00 0 0 0 0 0 0 0 0 0 \$0.00 AIDS WAIVER \$0.00 0 0 \$0.00 0 0 0 0 0 0 0 0 0 0 0 0							
HOME HEALTH SERVICES \$0.00 0 \$0.00 0 0.0 \$0.00 0 0.0 \$0.00 AOLUT DAY HEALTH CARE \$0.00 0 \$0.00 0 0 0.0 \$0.00 AGED AND DISABLED WAIVER \$0.00 0 \$0.00 0 0 0.0 \$0.00 PERSONAL CARE \$0.00 0 \$0.00 0 0 0.0 \$0.00 PERSONAL CARE \$0.00 0 \$0.00 0 0 0.0 \$0.00 AGED AND DISABLED WAIVER \$0.00 0 \$0.00 0 0 0.0 \$0.00 AIDS WAIVER \$0.00 0 \$0.00 0 0 0.0 \$0.00 AIDS WAIVER \$0.00 0 \$0.00 0 0 0 0.0 \$0.00 AIDS WAIVER \$0.00 0 \$0.00 0 0 0 0 0 0 0 0 0 \$0.00 AIDS WAIVER \$0.00 0 0 \$0.00 0 0 0 0 0 0 0 0 0 0 0 0							
ADULT DAY HEALTH CARE \$0.00 0 \$0.00 0 0.0 \$0.00 0 0.0 \$0.00 AGEO AND DISABLED WAIVER \$0.00 0 \$0.00 0 \$0.00 0 \$0.00 \$0.00 PERSONAL CARE \$0.00 0 \$0.00 0 \$0.00 0 \$0.00 \$0.00 \$0.00 \$0.00 PERSONAL CARE \$0.00 0 \$0.00 0 \$0.00 0 \$0.00 \$0.00 \$0.00 \$0.00 PHYSICAL DISABLED WAIVER \$0.00 0 \$0.00 0 \$0.00 0 \$0.00 \$0.00 PHYSICAL DISABLED WAIVER \$0.00 0 \$0.00 0 \$0.00 0 \$0.00 \$0.00 PHYSICAL DISABLED WAIVER \$0.00 0 \$0.00 0 \$0.00 0 \$0.00 \$0.00 \$0.00 PHYSICAL DISABLED WAIVER \$0.00 0 \$0.00 0 \$0.00 0 \$0.00 \$0.							
AGED AND DISABLED WAIVER \$0.00 0 \$0.00 0 0.0 \$0.00 PERSONAL CARE \$0.00 0 \$0.00 0 0.0 \$0.00 PROBLEM STATE \$0.00 0 \$0.00 0 0 0.0 \$0.00 PROBLEM STATE \$0.00 0 \$0.00 0 0 0.0 \$0.00 PROBLEM STATE \$0.00 0 \$0.00 0 0 0.0 \$0.00 PROBLEM STATE \$0.00 0 \$0.00 0 0 0.0 \$0.00 PROBLEM STATE \$0.00 0 \$0.00 0 0 0 0 0 0 0 0 0 0 0 0 0				*			
PERSONAL CARE							
AIDS WAIVER							
PHYSICAL DISABLED WAIVER							
INDEPENDENT LIVING WAIVER							
AUDICLOGY SERVICES \$0.00 0 \$0.00 0 0.0 \$0.00 OPTOMETRIC SERVICES \$0.00 0 \$0.00 0 \$0.00 0 \$0.00 OPTOMETRIC SERVICES \$0.00 0 \$0.00 0 \$0.00 0 \$0.00 OPTOMETRIC SERVICES \$0.00 0 \$0.00 0 \$0.00 0 \$0.00 0 \$0.00 OPTOMETRIC SERVICES \$0.00 0 \$0.00 0 \$0.00 0 \$0.00 0 \$0.00 OPTOMETRIC SERVICES \$0.00 0 \$0.00 0 \$0.00 0 \$0.00 0 \$0.00 0 \$0.00 OPTOMETRIC \$0.00 0 \$0.0				*			
AUDICLOGY SERVICES \$0.00 0 \$0.00 0 0.0 \$0.00 OPTOMETRIC SERVICES \$0.00 0 \$0.00 0 \$0.00 0 \$0.00 OPTOMETRIC SERVICES \$0.00 0 \$0.00 0 \$0.00 0 \$0.00 OPTOMETRIC SERVICES \$0.00 0 \$0.00 0 \$0.00 0 \$0.00 0 \$0.00 OPTOMETRIC SERVICES \$0.00 0 \$0.00 0 \$0.00 0 \$0.00 0 \$0.00 OPTOMETRIC SERVICES \$0.00 0 \$0.00 0 \$0.00 0 \$0.00 0 \$0.00 0 \$0.00 OPTOMETRIC \$0.00 0 \$0.0							
OPTOMETRIC SERVICES         \$0.00         0         \$0.00         0         \$0.00           DURABLE MEDICAL EQUIPMENT         \$0.00         0         \$0.00         0         \$0.00         \$0.00           AMBULANCE SERVICES         \$0.00         0         \$0.00         0         0.0         \$0.00           REHABILIATION CENTER         \$0.00         0         \$0.00         0         0.0         \$0.00           HOSPICE         \$0.00         0         \$0.00         0         \$0.00         0         \$0.00           NON-EMERGENCY TRANS         \$0.00         0         \$0.00         0         \$0.00         0         \$0.00           NON-PARTICIPATING PROV         \$0.00         0         \$0.00         0         \$0.00         0         \$0.00           COMPREHENSIVE DAY REHAB         \$0.00         0         \$0.00         0         \$0.00         0         \$0.00           DISEASE MANAGEMENT         \$0.00         0         \$0.00         0         \$0.00         0         \$0.00           PART-A         \$0.00         0         \$0.00         0         \$0.00         0         \$0.00           PART-B         \$0.00         0         \$0.00 <td< td=""><td></td><td></td><td></td><td></td><td></td><td></td><td></td></td<>							
DURABLE MEDICAL EQUIPMENT   \$0.00   0   \$0.00   0   0.0   \$0.00     AMBULANCE SERVICES   \$0.00   0   \$0.00   0   0.0   \$0.00     REHABILITATION CENTER   \$0.00   0   \$0.00   0   0.0   \$0.00     HOSPICE   \$0.00   0   \$0.00   0   0.0   \$0.00     HOSPICE   \$0.00   0   \$0.00   0   0.0   \$0.00     NON-MEMERGENCY TRANS   \$0.00   0   \$0.00   0   0.0   \$0.00     NON-PARTICIPATING PROV   \$0.00   0   \$0.00   0   0.0   \$0.00     DISEASE MANAGEMENT   \$0.00   0   \$0.00   0   0.0   \$0.00     BUY-IN PREMIUMS   \$0.00   0   \$0.00   0   0.0   \$0.00     BUY-IN PREMIUMS   \$0.00   0   \$0.00   0   0   0.0     PART-B   \$0.00   0   \$0.00   0   0   0.0   \$0.00     PART-B   \$0.00   0   \$0.00   0   0   0.0   \$0.00     PART-B   \$0.00   0   \$0.00   0   0   0   0   0   0     PRIVATE HOME ICETID   \$0.00   0   \$0.00   0   0   0   0   0   0     PSYCH REHAB-PRIVATE   \$0.00   0   \$0.00   0   0   0   0   0   0     CSTAR - PRIVATE   \$0.00   0   \$0.00   0   0   0   0   0   0     TARGETED CASE MANAGEMENT   \$0.00   0   \$0.00   0   0   0   0   0    STATE INSTITUTIONS   \$0.00   0   \$0.00   0   0   0   0   0   0    STATE INSTITUTIONS   \$0.00   0   \$0.00   0   0   0   0   0    STATE INSTITUTIONS   \$0.00   0   \$0.00   0   0   0   0   0   0    PSYCH CARE UNDER AGE 22   \$0.00   0   \$0.00   0   0   0   0   0   0    PSYCH CARE UNDER AGE 22   \$0.00   0   \$0.00   0   0   0   0   0   0    PSYCH CARE UNDER AGE 22   \$0.00   0   \$0.00   0   0   0   0   0   0    PSYCH CARE UNDER AGE 22   \$0.00   0   \$0.00   0   0   0   0   0   0    PSYCH CARE UNDER AGE 22   \$0.00   0   \$0.00   0   0   0   0   0   0    PSYCH CARE UNDER AGE 22   \$0.00   0   \$0.00   0   0   0   0   0   0   0    PSYCH CARE UNDER AGE SENTER SERVICES   \$0.00   0   \$0.00   0   0   0   0   0   0   0   0   0							
AMBULANCE SERVICES \$0.00 0 \$0.00 0 0.0 \$0.00 REHABILITATION CENTER \$0.00 0 \$0.00 0 \$0.00 0 \$0.00 BOOD HOSPICE \$0.00 0 \$0.00 0 \$0.00 0 \$0.00 0 \$0.00 BOOD \$0.00 \$0.				*			
REHABILITATION CENTER							
HOSPICE							
NON-EMERGENCY TRANS   \$0.00							
COMPREHENSIVE DAY REHAB   \$0.00   0   \$0.00   0   \$0.00   \$0.00							
DISEASE MANAGEMENT   \$0.00   0   \$0.00   \$0.00   \$0.00	NON-PARTICIPATING PROV	\$0.00	0	\$0.00	0	0.0	\$0.00
BUY-IN PREMIUMS   \$0.00   0 ** \$0.00							
PART-A PART-B \$0.00 0 0 0	DISEASE MANAGEMENT	\$0.00	0	\$0.00	0	0.0	\$0.00
PART-B   \$0.00   0 \$0.00	BUY-IN PREMIUMS	\$0.00	0 **	\$0.00			
MENTAL HEALTH SERVICES   \$0.00   0   \$0.00   0   0.0   \$0.00     PRIVATE HOME ICF/ID   \$0.00   0   \$0.00   0   0.0   \$0.00     ID/DD WAIVER   \$0.00   0   \$0.00   0   0.0   \$0.00     PSYCH REHAB-PRIVATE   \$0.00   0   \$0.00   0   0.0   \$0.00     CSTAR - PRIVATE   \$0.00   0   \$0.00   0   0.0   \$0.00     TARGETED CASE MANAGEMENT   \$0.00   0   \$0.00   0   0.0   \$0.00     COMMUNITY SUPPORT WAIVER   \$0.00   0   \$0.00   0   0.0   \$0.00     STATE INSTITUTIONS   \$0.00   0   \$0.00   0   0.0   \$0.00     ICF/INTELLECTUAL DISABILITIES   \$0.00   0   \$0.00   0   0.0   \$0.00     PSYCH CARE UNDER AGE 22   \$0.00   0   \$0.00   0   0.0   \$0.00     PSYCH REHAB-PUBLIC   \$0.00   0   \$0.00   0   0.0   \$0.00     CSTAR - PUBLIC   \$0.00   0   \$0.00   0   0.0   \$0.00     TARGETED CASE MANAGEMENT   \$0.00   0   \$0.00   0   0.0   \$0.00     PSYCH REHAB-PUBLIC   \$0.00   0   \$0.00   0   0.0   \$0.00     PSYCH REHAB-PUBLIC   \$0.00   0   \$0.00   0   0.0   \$0.00     TARGETED CASE MANAGEMENT   \$0.00   0   \$0.00   0   0.0   \$0.00     FSD CASE MANAGEMENT   \$0.00   0   \$0.00   0   0.0   \$0.00     EPSDT SCREENINGS   \$0.00   0   \$0.00   0   0.0   \$0.00     EPSDT SCREENINGS   \$0.00   0   \$0.00   0   0.0   \$0.00     EPSDT TARGETED CASE MGMT   \$0.00   0   \$0.00   0   0.0   \$0.00     EPSDT TARGETED CASE MGMT   \$0.00   0   \$0.00   0   0.0   \$0.00     EPSDT TARGETED CASE MGMT   \$0.00   0   \$0.00   0   0.0   \$0.00     EPSDT TARGETED CASE MGMT   \$0.00   0   \$0.00   0   0.0   \$0.00     EPSDT TARGETED CASE MGMT   \$0.00   0   \$0.00   0   0.0   \$0.00     EPSDT TARGETED CASE MGMT   \$0.00   0   \$0.00   0   0.0   \$0.00     MANAGED CARE PREMIUMS   \$0.00   0   \$0.00   0   0.0   \$0.00     MANAGED CARE PREMIUMS   \$0.00   0   \$0.00   0   0.0   \$0.00     MANAGED CARE PREMIUMS   \$0.00   0   0   0   0   0   0   0     SOURCE STAR SOURCE   \$0.00   0   \$0.00   0   0   0   0   0   0   0   0   0							
PRIVATE HOME ICF/ID \$0.00 0 \$0.00 0 0.0 \$0.00   ID/DD WAIVER \$0.00 0 \$0.00 0 0.0 \$0.00   DSYCH REHAB-PRIVATE \$0.00 0 \$0.00 0 0.0 \$0.00   CSTAR - PRIVATE \$0.00 0 \$0.00 0 0 0.0 \$0.00   TARGETED CASE MANAGEMENT \$0.00 0 \$0.00 0 0 0.0 \$0.00   COMMUNITY SUPPORT WAIVER \$0.00 0 \$0.00 0 0 0.0 \$0.00   STATE INSTITUTIONS \$0.00 0 \$0.00 0 0 0.0 \$0.00   ICF/INTELLECTUAL DISABILITIES \$0.00 0 \$0.00 0 0 0.0 \$0.00   MENTAL HOSPITAL \$0.00 0 \$0.00 0 0 0.0 \$0.00   PSYCH CARE UNDER AGE 22 \$0.00 0 \$0.00 0 0 0.0 \$0.00   PSYCH REHAB-PUBLIC \$0.00 0 \$0.00 0 0 0.0 \$0.00   CSTAR - PUBLIC \$0.00 0 \$0.00 0 0 0.0 \$0.00   TARGETED CASE MANAGEMENT \$0.00 0 \$0.00 0 0 0.0 \$0.00   TARGETED CASE MANAGEMENT \$0.00 0 \$0.00 0 0 0.0 \$0.00   TARGETED CASE MANAGEMENT \$0.00 0 \$0.00 0 0 0.0 \$0.00   TARGETED CASE MANAGEMENT \$0.00 0 \$0.00 0 0 0.0 \$0.00   FSD CASE MANAGEMENT \$0.00 0 \$0.00 0 0 0.0 \$0.00   FSD CASE MANAGEMENT \$0.00 0 \$0.00 0 0 0.0 \$0.00   EPSDT SCREENINGS \$0.00 0 \$0.00 0 0 0.0 \$0.00   EPSDT SCREENINGS \$0.00 0 \$0.00 0 0.0 \$0.00   EPSDT TARGETED CASE MGMT \$0.00 0 \$0.00 0 0.0 \$0.00   EPSDT TARGETED CASE MGMT \$0.00 0 \$0.00 0 0.0 \$0.00   EPSDT TARGETED CASE MGMT \$0.00 0 \$0.00 0 0.0 \$0.00   EPSDT TARGETED CASE MGMT \$0.00 0 \$0.00 0 0.0 \$0.00   EPSDT TARGETED CASE MGMT \$0.00 0 \$0.00 0 0.0 \$0.00   EPSDT TARGETED CASE MGMT \$0.00 0 \$0.00 0 0.0 \$0.00   EPSDT TARGETED CASE MGMT \$0.00 0 \$0.00 0 0.0 \$0.00   EPSDT TARGETED CASE MGMT \$0.00 0 \$0.00 0 0.0 \$0.00   EPSDT TARGETED CASE MGMT \$0.00 0 \$0.00 0 0.0 \$0.00   EPSDT TARGETED CASE MGMT \$0.00 0 \$0.00 0 0.0 \$0.00   EPSDT TARGETED CASE MGMT \$0.00 0 \$0.00 0 0.0 \$0.00 0 0.0 \$0.00   EPSDT TARGETED CASE MGMT \$0.00 0 \$0.00 0 \$0.00 0 0.0 \$0.00 0 \$0.00	PART-B	\$0.00	0	\$0.00			
PRIVATE HOME ICF/ID \$0.00 0 \$0.00 0 0.0 \$0.00   ID/DD WAIVER \$0.00 0 \$0.00 0 0.0 \$0.00   DSYCH REHAB-PRIVATE \$0.00 0 \$0.00 0 0.0 \$0.00   CSTAR - PRIVATE \$0.00 0 \$0.00 0 0 0.0 \$0.00   TARGETED CASE MANAGEMENT \$0.00 0 \$0.00 0 0 0.0 \$0.00   COMMUNITY SUPPORT WAIVER \$0.00 0 \$0.00 0 0 0.0 \$0.00   STATE INSTITUTIONS \$0.00 0 \$0.00 0 0 0.0 \$0.00   ICF/INTELLECTUAL DISABILITIES \$0.00 0 \$0.00 0 0 0.0 \$0.00   MENTAL HOSPITAL \$0.00 0 \$0.00 0 0 0.0 \$0.00   PSYCH CARE UNDER AGE 22 \$0.00 0 \$0.00 0 0 0.0 \$0.00   PSYCH REHAB-PUBLIC \$0.00 0 \$0.00 0 0 0.0 \$0.00   CSTAR - PUBLIC \$0.00 0 \$0.00 0 0 0.0 \$0.00   TARGETED CASE MANAGEMENT \$0.00 0 \$0.00 0 0 0.0 \$0.00   TARGETED CASE MANAGEMENT \$0.00 0 \$0.00 0 0 0.0 \$0.00   TARGETED CASE MANAGEMENT \$0.00 0 \$0.00 0 0 0.0 \$0.00   TARGETED CASE MANAGEMENT \$0.00 0 \$0.00 0 0 0.0 \$0.00   FSD CASE MANAGEMENT \$0.00 0 \$0.00 0 0 0.0 \$0.00   FSD CASE MANAGEMENT \$0.00 0 \$0.00 0 0 0.0 \$0.00   EPSDT SCREENINGS \$0.00 0 \$0.00 0 0 0.0 \$0.00   EPSDT SCREENINGS \$0.00 0 \$0.00 0 0.0 \$0.00   EPSDT TARGETED CASE MGMT \$0.00 0 \$0.00 0 0.0 \$0.00   EPSDT TARGETED CASE MGMT \$0.00 0 \$0.00 0 0.0 \$0.00   EPSDT TARGETED CASE MGMT \$0.00 0 \$0.00 0 0.0 \$0.00   EPSDT TARGETED CASE MGMT \$0.00 0 \$0.00 0 0.0 \$0.00   EPSDT TARGETED CASE MGMT \$0.00 0 \$0.00 0 0.0 \$0.00   EPSDT TARGETED CASE MGMT \$0.00 0 \$0.00 0 0.0 \$0.00   EPSDT TARGETED CASE MGMT \$0.00 0 \$0.00 0 0.0 \$0.00   EPSDT TARGETED CASE MGMT \$0.00 0 \$0.00 0 0.0 \$0.00   EPSDT TARGETED CASE MGMT \$0.00 0 \$0.00 0 0.0 \$0.00   EPSDT TARGETED CASE MGMT \$0.00 0 \$0.00 0 0.0 \$0.00   EPSDT TARGETED CASE MGMT \$0.00 0 \$0.00 0 0.0 \$0.00 0 0.0 \$0.00   EPSDT TARGETED CASE MGMT \$0.00 0 \$0.00 0 \$0.00 0 0.0 \$0.00 0 \$0.00	MENTAL HEALTH SERVICES	\$0.00	0 *	\$0.00	0	0.0	\$0.00
PSYCH REHAB-PRIVATE   \$0.00   0   \$0.00   0   \$0.00							
CSTAR - PRIVATE         \$0.00         0         \$0.00         0         \$0.00           TARGETED CASE MANAGEMENT         \$0.00         0         \$0.00         0         0.00         \$0.00           COMMUNITY SUPPORT WAIVER         \$0.00         0         \$0.00         0         0.00         \$0.00           STATE INSTITUTIONS         \$0.00         0         \$0.00         0         0.00         \$0.00           ICF/INTELLECTUAL DISABILITIES         \$0.00         0         \$0.00         0         0.00         \$0.00           MENTAL HOSPITAL         \$0.00         0         \$0.00         0         0.0         \$0.00           PSYCH CARE UNDER AGE 22         \$0.00         0         \$0.00         0         0.0         \$0.00           PSYCH REHAB-PUBLIC         \$0.00         0         \$0.00         0         0.0         \$0.00           CSTAR - PUBLIC         \$0.00         0         \$0.00         0         0         0.0         \$0.00           CSTAR - PUBLIC         \$0.00         0         \$0.00         0         0         0         0         \$0.00           FSD CASE MANAGEMENT         \$0.00         0         \$0.00         0         0         0	ID/DD WAIVER	\$0.00	0	\$0.00	0	0.0	\$0.00
TARGETED CASE MANAGEMENT \$0.00 0 \$0.00 0 0.0 \$0.00 COMMUNITY SUPPORT WAIVER \$0.00 0 \$0.00 0 \$0.00 0 \$0.00 \$0		\$0.00	0	\$0.00		0.0	\$0.00
COMMUNITY SUPPORT WAIVER   \$0.00   0   \$0.00   \$0.00   \$0.00   \$0.00							
STATE INSTITUTIONS   \$0.00   0 * \$0.00   0   0.0   \$0.00							
ICF/INTELLECTUAL DISABILITIES   \$0.00   0   \$0.00   \$0.00   \$0.00	COMMUNITY SUPPORT WAIVER	\$0.00	0	\$0.00	0	0.0	\$0.00
ICF/INTELLECTUAL DISABILITIES   \$0.00   0   \$0.00   \$0.00   \$0.00	STATE INSTITUTIONS	\$0.00	0 *	\$0.00	0	0.0	\$0.00
MENTAL HOSPITAL         \$0.00         0         \$0.00         0         \$0.00           PSYCH CARE UNDER AGE 22         \$0.00         0         \$0.00         0         \$0.00           PSYCH REHAB-PUBLIC         \$0.00         0         \$0.00         0         \$0.00           CSTAR - PUBLIC         \$0.00         0         \$0.00         0         \$0.00           TARGETED CASE MANAGEMENT         \$0.00         0         \$0.00         0         \$0.00           FSD CASE MANAGEMENT         \$0.00         0         \$0.00         0         \$0.00           FSD CASE MANAGEMENT         \$0.00         0         \$0.00         0         \$0.00           EPSDT SCREENINGS         \$0.00         0         \$0.00         0         \$0.00           EPSDT SCREENINGS         \$0.00         0         \$0.00         0         \$0.00           EPSDT REFERRAL SERVICES         \$0.00         0         \$0.00         0         \$0.00           EPSDT TARGETED CASE MGMT         \$0.00         0         \$0.00         0         \$0.00           MANAGED CARE PREMIUMS         \$0.00         0         \$0.00         0         \$0.00							
PSYCH CARE UNDER AGE 22 \$0.00 0 \$0.00 0 0.0 \$0.00 PSYCH REHAB-PUBLIC \$0.00 0 \$0.00 0 0 0.0 \$0.00 CSTAR - PUBLIC \$0.00 0 \$0.00 0 0 0.0 \$0.00 TARGETED CASE MANAGEMENT \$0.00 0 \$0.00 0 0 0.0 \$0.00 FSD CASE MANAGEMENT \$0.00 0 \$0.00 0 0 0.0 \$0.00 FSD CASE MANAGEMENT \$0.00 0 \$0.00 0 0 0.0 \$0.00 EPSDT SERVICES \$0.00 0 \$0.00 0 0 0.0 \$0.00 EPSDT SCREENINGS \$0.00 0 \$0.00 0 0 0.0 \$0.00 EPSDT REFERRAL SERVICES \$0.00 0 \$0.00 0 0 0.0 \$0.00 EPSDT TARGETED CASE MGMT \$0.00 0 \$0.00 0 0 0.0 \$0.00 EPSDT TARGETED CASE MGMT \$0.00 0 \$0.00 0 0 0.0 \$0.00  MANAGED CARE PREMIUMS \$0.00 0 * \$0.00							
PSYCH REHAB-PUBLIC   \$0.00   0   \$0.00   0   \$0.00   \$0.00							
TARGETED CASE MANAGEMENT         \$0.00         0         \$0.00         \$0.00           FSD CASE MANAGEMENT         \$0.00         0         \$0.00         0         \$0.00           EPSDT SERVICES         \$0.00         0         \$0.00         0         \$0.00           EPSDT SCREENINGS         \$0.00         0         \$0.00         0         \$0.00           EPSDT REFERRAL SERVICES         \$0.00         0         \$0.00         0         \$0.00           EPSDT TARGETED CASE MGMT         \$0.00         0         \$0.00         0         \$0.00           MANAGED CARE PREMIUMS         \$0.00         0         *         \$0.00         0         *	PSYCH REHAB-PUBLIC						
FSD CASE MANAGEMENT   \$0.00   0   \$0.00   0   0.0   \$0.00							
EPSDT SERVICES         \$0.00         0 *         \$0.00         0         \$0.00           EPSDT SCREENINGS         \$0.00         0         \$0.00         0         \$0.00           EPSDT REFERRAL SERVICES         \$0.00         0         \$0.00         0         \$0.00           EPSDT TARGETED CASE MGMT         \$0.00         0         \$0.00         0         \$0.00           MANAGED CARE PREMIUMS         \$0.00         0 *         \$0.00         \$0.00         0							
EPSDT SCREENINGS         \$0.00         0         \$0.00         \$0.00           EPSDT REFERRAL SERVICES         \$0.00         0         \$0.00         0         \$0.00           EPSDT TARGETED CASE MGMT         \$0.00         0         \$0.00         0         \$0.00           MANAGED CARE PREMIUMS         \$0.00         0 *         \$0.00         \$0.00							
EPSDT REFERRAL SERVICES         \$0.00         0         \$0.00         \$0.00           EPSDT TARGETED CASE MGMT         \$0.00         0         \$0.00         0         \$0.00           MANAGED CARE PREMIUMS         \$0.00         0 *         \$0.00         \$0.00         \$0.00							
EPSDT TARGETED CASE MGMT         \$0.00         0         \$0.00         0         \$0.00           MANAGED CARE PREMIUMS         \$0.00         0 *         \$0.00							
MANAGED CARE PREMIUMS \$0.00 0 * \$0.00							
					Ŭ	0.0	ψυ.συ
TOTAL \$0.00 0 * \$0.00	MANAGED CARE PREMIUMS	\$0.00	0 *	\$0.00			
	TOTAL	\$0.00	0 *	\$0.00			

<sup>\*</sup> Unduplicated total.

<sup>\*\*</sup> Recipients are not added to the total.

**ELIGIBILITY CATEGORY: INDEPENDENT FOSTER CARE CHILDREN AGE 18-21** 

NUMBER OF ELIGIBLES ENROLLED ON 06/30/16: 3,255

			COST PER	UNITS OF	UNITS PER	COST PER
	EXPENDITURES	RECIPIENTS	RECIPIENT	SERVICE	RECIPIENT	SERVICE
NURSING FACILITIES	\$0.00	0 *	\$0.00	0	0.0	\$0.00
HOSPITALS	\$440 FCF 0C	363 *	\$1,153.07	2.959	8.2	\$141.46
INPATIENT	\$418,565.86 \$233,052.43	39	\$5,975.70	2,939	9.4	\$636.76
OUTPATIENT	\$185,513.43	351	\$528.53	2,593	7.4	\$71.54
			·	,		·
DENTAL SERVICES	\$2,389.43	15 *	\$159.30	49	3.3	\$48.76
PHARMACY	\$214,515.74	629 *	\$341.04	2,043	3.3	\$105.00
FHARIMACI	\$214,515.74	629	φ341.04	2,043	ა.ა	\$105.00
PART D - COPAYS	\$64.39	33 *	\$1.95	189	5.7	\$0.34
PHYSICIAN RELATED	\$123,343.53	586 *	\$210.48	4,427	7.6	\$27.86
PHYSICIAN CLINIC	\$951.17 \$65,216.75	10 373	\$95.12 \$174.84	14 3,424	1.4 9.2	\$67.94 \$19.05
FAMILY PLANNING	\$9,671.13	108	\$89.55	284	2.6	\$34.05
X-RAY AND LAB	\$8.670.26	93	\$93.23	253	2.7	\$34.27
NURSE PRACTITIONER	\$55.29	1	\$55.29	1	1.0	\$55.29
PODIATRY	\$99.99	1	\$99.99	2	2.0	\$50.00
CRNA SERVICES	\$0.00	0	\$0.00	0	0.0	\$0.00
RURAL HEALTH CLINICS	\$12,332.59	67	\$184.07	105	1.6	\$117.45
CASE MANAGEMENT FED QUALIFIED HEALTH CARE	\$76.46 \$23,916.12	3 78	\$25.49 \$306.62	4 277	1.3 3.6	\$19.12 \$86.34
PSYCHOLOGIST SERVICES	\$2,353.77	24	\$98.07	63	2.6	\$37.36
TOTOTION OF THE STATE OF THE ST	ΨΣ,000.17	£1	φοσ.στ	00	2.0	φ01.00
IN-HOME SERVICES	\$5,257.20	5 *	\$1,051.44	1,272	254.4	\$4.13
HOME HEALTH SERVICES	\$313.26	3	\$104.42	14	4.7	\$22.38
ADULT DAY HEALTH CARE	\$0.00	0	\$0.00	0	0.0	\$0.00
AGED AND DISABLED WAIVER	\$0.00 \$4.943.94	0	\$0.00	0	0.0	\$0.00
PERSONAL CARE AIDS WAIVER	\$4,943.94	2 0	\$2,471.97 \$0.00	1,258 0	629.0 0.0	\$3.93 \$0.00
PHYSICAL DISABLED WAIVER	\$0.00	0	\$0.00	0	0.0	\$0.00
INDEPENDENT LIVING WAIVER	\$0.00	0	\$0.00	0	0.0	\$0.00
			·			
REHAB AND SPECIALTY SERVICES	\$33,086.00	1,960 *	\$16.88	5,442	2.8	\$6.08
AUDIOLOGY SERVICES	\$0.00	0	\$0.00	0	0.0	\$0.00
OPTOMETRIC SERVICES DURABLE MEDICAL EQUIPMENT	\$958.19 \$3,079.45	16 15	\$59.89 \$205.30	49 62	3.1 4.1	\$19.55 \$49.67
AMBULANCE SERVICES	\$28,307.29	40	\$707.68	1,062	26.5	\$26.65
REHABILITATION CENTER	\$0.00	0	\$0.00	0	0.0	\$0.00
HOSPICE	\$0.00	0	\$0.00	0	0.0	\$0.00
NON-EMERGENCY TRANS	\$741.07	1,914	\$0.39	4,269	2.2	\$0.17
NON-PARTICIPATING PROV	\$0.00	0	\$0.00	0	0.0	\$0.00
COMPREHENSIVE DAY REHAB DISEASE MANAGEMENT	\$0.00 \$0.00	0	\$0.00 \$0.00	0	0.0	\$0.00 \$0.00
DIGEAGE WANAGEWENT	\$0.00	U	φ0.00	U	0.0	φ0.00
BUY-IN PREMIUMS	\$0.00	0 **	\$0.00			
PART-A	\$0.00	0	\$0.00			
PART-B	\$0.00	0	\$0.00			
MENTAL LIEALTH OFFINIOFO	M4 004 004 04	207 *	<b>#5 504.00</b>	00.000	400.0	040.70
PRIVATE HOME ICF/ID	\$1,661,604.01 \$0.00	297 *	\$5,594.63 \$0.00		130.8	\$42.79 \$0.00
ID/DD WAIVER	\$1,415,115.50	153	\$9,249.12	24,495	160.1	\$57.77
PSYCH REHAB-PRIVATE	\$155,225.02	114	\$1,361.62	3,697	32.4	\$41.99
CSTAR - PRIVATE	\$17,348.32	27	\$642.53	1,293	47.9	\$13.42
TARGETED CASE MANAGEMENT	\$67,824.43	119	\$569.95	7,818	65.7	\$8.68
COMMUNITY SUPPORT WAIVER	\$6,090.74	5	\$1,218.15	1,533	306.6	\$3.97
OTATE INICTITUTIONS	¢40,000,00	C4 *	Ф200 O0	0.405	24.0	<b>CO.C.4</b>
STATE INSTITUTIONS  ICF/INTELLECTUAL DISABILITIES	\$18,360.00 \$0.00	61 *	\$300.98 \$0.00	2,125 0	34.8	\$8.64 \$0.00
MENTAL HOSPITAL	\$0.00	0	\$0.00	0	0.0	\$0.00
PSYCH CARE UNDER AGE 22	\$0.00	0	\$0.00	0	0.0	\$0.00
PSYCH REHAB-PUBLIC	\$0.00	0	\$0.00	0	0.0	\$0.00
CSTAR - PUBLIC	\$0.00	0	\$0.00	0	0.0	\$0.00
TARGETED CASE MANAGEMENT	\$18,360.00	61	\$300.98	2,125	34.8	\$8.64
FSD CASE MANAGEMENT	\$0.00	0	\$0.00	0	0.0	\$0.00
EPSDT SERVICES	\$6,113.80	85 *	\$71.93	605	7.1	\$10.11
EPSDT SCREENINGS	\$0.00	0	\$0.00	0	0.0	\$0.00
EPSDT REFERRAL SERVICES	\$13,593.80	85	\$159.93	673	7.9	\$20.20
EPSDT TARGETED CASE MGMT	-\$7,480.00	0	\$0.00	-68	0.0	-\$110.00
MANAGED CADE DEEMILIAG	£400.040.07	4.004 *	04.40.00			
MANAGED CARE PREMIUMS	\$193,212.67	1,291 *	\$149.66			
TOTAL	\$2,676,512.63	2,603 *	\$1,028.24			

<sup>\*</sup> Unduplicated total.

<sup>\*\*</sup> Recipients are not added to the total.

ELIGIBILITY CATEGORY: SHOW ME HEALTHY BABIES NUMBER OF ELIGIBLES ENROLLED ON 05/31/16: 786

			COST PER	UNITS OF	UNITS PER	COST PER
	EXPENDITURES	RECIPIENTS	RECIPIENT	SERVICE	RECIPIENT	SERVICE
NURSING FACILITIES	\$0.00	0 *	\$0.00	0	0.0	\$0.00
HOSPITALS	\$109,766.97	91 *	\$1,206.23	527	5.8	\$208.29
INPATIENT	\$90,708.57	21	\$4.319.46	104	5.0	\$872.20
OUTPATIENT	\$19,058.40	78	\$244.34	423	5.4	\$45.06
DENTAL SERVICES	\$0.00	0 *	\$0.00	0	0.0	\$0.00
PHARMACY	\$7.085.13	68 *	\$104.19	151	2.2	\$46.92
THARMACT	\$7,000.13	08	\$104.19	131	2.2	φ40.32
PART D - COPAYS	\$0.00	0 *	\$0.00	0	0.0	\$0.00
PHYSICIAN RELATED	\$65,009.34	172 *	\$377.96	2,285	13.3	\$28.45
PHYSICIAN	\$1,258.66	8	\$157.33	9	1.1	\$139.85
CLINIC FAMILY PLANNING	\$28,393.23 \$1,972.07	79 10	\$359.41 \$197.21	1,544 233	19.5 23.3	\$18.39 \$8.46
X-RAY AND LAB	\$4,774.90	36	\$132.64	179	5.0	\$26.68
NURSE PRACTITIONER	\$0.00	0	\$0.00	0	0.0	\$0.00
PODIATRY	\$0.00	0	\$0.00	0	0.0	\$0.00
CRNA SERVICES	\$0.00	0	\$0.00	0	0.0	\$0.00
RURAL HEALTH CLINICS	\$977.92	7	\$139.70	8	1.1	\$122.24
CASE MANAGEMENT	\$243.80	2	\$121.90	2	1.0	\$121.90
FED QUALIFIED HEALTH CARE PSYCHOLOGIST SERVICES	\$27,267.56 \$121.20	81	\$336.64 \$121.20	307	3.8	\$88.82 \$40.40
POTUNOLUGIOT SERVICES	\$121.20	1	\$121.20	3	3.0	\$40.40
IN-HOME SERVICES	\$0.00	0 *	\$0.00	0	0.0	\$0.00
HOME HEALTH SERVICES	\$0.00	0	\$0.00	0		\$0.00
ADULT DAY HEALTH CARE	\$0.00	0	\$0.00	0	0.0	\$0.00
AGED AND DISABLED WAIVER	\$0.00	0	\$0.00	0	0.0	\$0.00
PERSONAL CARE	\$0.00	0	\$0.00	0	0.0	\$0.00
AIDS WAIVER	\$0.00	0	\$0.00	0	0.0	\$0.00
PHYSICAL DISABLED WAIVER INDEPENDENT LIVING WAIVER	\$0.00 \$0.00	0	\$0.00 \$0.00	0	0.0	\$0.00 \$0.00
INDEFENDENT LIVING WAIVER	φ0.00	U	φ0.00	0	0.0	φ0.00
REHAB AND SPECIALTY SERVICES	\$502.20	239 *	\$2.10	820	3.4	\$0.61
AUDIOLOGY SERVICES	\$0.00	0	\$0.00	0	0.0	\$0.00
OPTOMETRIC SERVICES	\$221.91	3	\$73.97	9	3.0	\$24.66
DURABLE MEDICAL EQUIPMENT	\$0.00	0	\$0.00	0	0.0	\$0.00
AMBULANCE SERVICES	\$0.00	0	\$0.00	0	0.0	\$0.00
REHABILITATION CENTER HOSPICE	\$0.00 \$0.00	0	\$0.00 \$0.00	0	0.0	\$0.00 \$0.00
NON-EMERGENCY TRANS	\$0.00 \$201.97	239	\$0.00	807	3.4	\$0.00 \$0.25
NON-PARTICIPATING PROV	\$0.00	0	\$0.00	0	0.0	\$0.00
COMPREHENSIVE DAY REHAB	\$0.00	0	\$0.00	0	0.0	\$0.00
DISEASE MANAGEMENT	\$78.32	2	\$39.16	4	2.0	\$19.58
	***	- 11				
BUY-IN PREMIUMS	\$0.00	0 **	\$0.00			
PART-A PART-B	\$0.00 \$0.00	0	\$0.00 \$0.00			
TAKED	ψ0.00	0	ψ0.00			
MENTAL HEALTH SERVICES	\$0.00	0 *	\$0.00	0	0.0	\$0.00
PRIVATE HOME ICF/ID	\$0.00	0	\$0.00	0	0.0	\$0.00
ID/DD WAIVER	\$0.00	0	\$0.00			\$0.00
PSYCH REHAB-PRIVATE	\$0.00	0	\$0.00			\$0.00
CSTAR - PRIVATE	\$0.00	0	\$0.00			\$0.00
TARGETED CASE MANAGEMENT COMMUNITY SUPPORT WAIVER	\$0.00 \$0.00	0	\$0.00 \$0.00			\$0.00 \$0.00
COMMONITY SOLT ON WAIVEN	ψ0.00	0	ψ0.00	- O	0.0	ψ0.00
STATE INSTITUTIONS	\$0.00	0 *	\$0.00	0	0.0	\$0.00
ICF/INTELLECTUAL DISABILITIES	\$0.00	0	\$0.00	0		\$0.00
MENTAL HOSPITAL	\$0.00	0	\$0.00			\$0.00
PSYCH CARE UNDER AGE 22	\$0.00	0	\$0.00			\$0.00
PSYCH REHAB-PUBLIC CSTAR - PUBLIC	\$0.00 \$0.00	0	\$0.00 \$0.00		0.0	\$0.00 \$0.00
TARGETED CASE MANAGEMENT	\$0.00	0	\$0.00			\$0.00
FSD CASE MANAGEMENT	\$0.00	0	\$0.00			\$0.00
	+3,		<del></del>		3.0	72.00
EPSDT SERVICES	\$1,639.36	0 *	\$163.94	17	1.7	\$96.43
EPSDT SCREENINGS	\$121.44	1	\$121.44		1.0	\$121.44
EPSDT REFERRAL SERVICES	\$1,517.92	9	\$168.66			\$94.87
EPSDT TARGETED CASE MGMT	\$0.00	10	\$0.00	0	0.0	\$0.00
MANAGED CARE PREMIUMS	\$66,814.56	159 *	\$420.22			
	Ţ30,0 ·00		Ψ.20.22			
TOTAL	\$250,817.56	291 *	\$861.92			

<sup>\*</sup> Unduplicated total.

<sup>\*\*</sup> Recipients are not added to the total.


#### TABLE 24 WOMEN'S HEALTH SERVICES RECIPIENTS AND PAYMENTS THROUGH MO HEALTHNET JUNE 2016

ELIGIBILITY CATEGORY: WOMENS HEALTH SERVICES NUMBER OF ELIGIBLES ENROLLED ON 06/30/16: 68,697

	EXPENDITURES	RECIPIENTS	COST PER RECIPIENT	UNITS OF SERVICE	UNITS PER RECIPIENT	COST PER SERVICE
NURSING FACILITIES	\$0.00	0 *	\$0.00	0	0.0	\$0.00
HOSPITALS	\$25,641.13	278 *	\$92.23	695	2.5	\$36.89
INPATIENT	\$0.00	0	\$0.00	0	0.0	\$0.00
OUTPATIENT	\$25,641.13	278	\$92.23	695	2.5	\$36.89
DENTAL SERVICES	\$0.00	0 *	\$0.00	0	0.0	\$0.00
PHARMACY	\$100,259.05	2,161 *	\$46.39	2,450	1.1	\$40.92
2427 2 222472	Ann an	40.5	A. 05			<b>A</b> 2.05
PART D - COPAYS	\$23.82	19 *	\$1.25	28	1.5	\$0.85
PHYSICIAN RELATED	\$454,801.06	5,020 *	\$90.60	11,322	2.3	\$40.17
PHYSICIAN	\$727.92	10	\$72.79	15	1.5	\$48.53
CLINIC FAMILY DI ANNUNC	\$7,720.62	166 4,562	\$46.51	382	2.3 2.2	\$20.21
FAMILY PLANNING X-RAY AND LAB	\$401,429.76 \$25,788.83	305	\$87.99 \$84.55	10,014 713	2.3	\$40.09 \$36.17
NURSE PRACTITIONER	\$0.00	0	\$0.00	0	0.0	\$0.00
PODIATRY	\$0.00	0	\$0.00	0	0.0	\$0.00
CRNA SERVICES	\$0.00	0	\$0.00	0	0.0	\$0.00
RURAL HEALTH CLINICS	\$3,414.70	34	\$100.43	39	1.1	\$87.56
CASE MANAGEMENT	\$0.00	0	\$0.00	0	0.0	\$0.00
FED QUALIFIED HEALTH CARE	\$15,719.23	121	\$129.91	159	1.3	\$98.86
PSYCHOLOGIST SERVICES	\$0.00	0	\$0.00	0	0.0	\$0.00
IN-HOME SERVICES	\$0.00	0 *	\$0.00	0	0.0	\$0.00
HOME HEALTH SERVICES	\$0.00	0	\$0.00	0	0.0	\$0.00
ADULT DAY HEALTH CARE	\$0.00	0	\$0.00	0	0.0	\$0.00
AGED AND DISABLED WAIVER	\$0.00	0	\$0.00	0	0.0	\$0.00
PERSONAL CARE	\$0.00	0	\$0.00	0	0.0	\$0.00
AIDS WAIVER	\$0.00	0	\$0.00	0	0.0	\$0.00
PHYSICAL DISABLED WAIVER	\$0.00	0	\$0.00	0	0.0	\$0.00
INDEPENDENT LIVING WAIVER	\$0.00	0	\$0.00	0	0.0	\$0.00
	*****					*****
REHAB AND SPECIALTY SERVICES	\$0.00	0 *	\$0.00	0	0.0	\$0.00
AUDIOLOGY SERVICES	\$0.00	0	\$0.00	0	0.0	\$0.00
OPTOMETRIC SERVICES	\$0.00	0	\$0.00	0	0.0	\$0.00
DURABLE MEDICAL EQUIPMENT	\$0.00	0	\$0.00	0	0.0	\$0.00
AMBULANCE SERVICES	\$0.00	0	\$0.00	0	0.0	\$0.00
REHABILITATION CENTER	\$0.00	0	\$0.00	0	0.0	\$0.00
HOSPICE	\$0.00	0	\$0.00	0	0.0	\$0.00
NON-EMERGENCY TRANS	\$0.00	0	\$0.00	0	0.0	\$0.00
NON-PARTICIPATING PROV	\$0.00	0	\$0.00	0	0.0	\$0.00
COMPREHENSIVE DAY REHAB DISEASE MANAGEMENT	\$0.00 \$0.00	0	\$0.00 \$0.00	0	0.0 0.0	\$0.00 \$0.00
DISEASE MANAGEMENT	\$0.00	U	\$0.00	U	0.0	\$0.00
BUY-IN PREMIUMS	\$0.00	0 **	\$0.00			
PART-A	\$0.00	0	\$0.00			
PART-B	\$0.00	0	\$0.00			
MENTAL HEALTH SERVICES	\$0.00	0 *	00.00	0	0.0	<b>CO. OO</b>
PRIVATE HOME ICF/ID	\$0.00	0	\$0.00 \$0.00	0	0.0 0.0	\$0.00 \$0.00
ID/DD WAIVER	\$0.00	0	\$0.00	0	0.0	\$0.00
PSYCH REHAB-PRIVATE	\$0.00	0	\$0.00	0	0.0	\$0.00
CSTAR - PRIVATE	\$0.00	0	\$0.00	0	0.0	\$0.00
TARGETED CASE MANAGEMENT	\$0.00	0	\$0.00	0	0.0	\$0.00
COMMUNITY SUPPORT WAIVER	\$0.00	0	\$0.00	0	0.0	\$0.00
						<b>A.</b>
STATE INSTITUTIONS	\$0.00	0 *	\$0.00	0	0.0	\$0.00
ICF/INTELLECTUAL DISABILITIES	\$0.00	0	\$0.00	0	0.0	\$0.00
MENTAL HOSPITAL PSYCH CARE UNDER AGE 22	\$0.00 \$0.00	0	\$0.00 \$0.00	0	0.0 0.0	\$0.00 \$0.00
PSYCH CARE UNDER AGE 22 PSYCH REHAB-PUBLIC	\$0.00	0	\$0.00	0	0.0	\$0.00
CSTAR - PUBLIC	\$0.00	0	\$0.00	0	0.0	\$0.00
TARGETED CASE MANAGEMENT	\$0.00	0	\$0.00	0	0.0	\$0.00
FSD CASE MANAGEMENT	\$0.00	0	\$0.00	0	0.0	\$0.00
EDODE OFFICE	A		<b></b>			<b></b>
EPSDT SERVICES	\$922.96	9 *	\$102.55	12	1.3	\$76.91
EPSDT SCREENINGS	\$0.00	0	\$0.00	0	0.0	\$0.00
EPSDT REFERRAL SERVICES EPSDT TARGETED CASE MGMT	\$922.96 \$0.00	9	\$102.55 \$0.00	12	1.3 0.0	\$76.91 \$0.00
ET ODT TARGETED CASE IVIGIVIT	φυ.υυ	U	φυ.υυ	U	0.0	φυ.υυ
MANAGED CARE PREMIUMS	\$0.00	0 *	\$0.00			
TOTAL	\$581,648.02	6,896 *	\$84.35			
	₽00.,0 10.0E	5,500	ψ0 1.00			

<sup>\*</sup> Unduplicated total. \*\* Recipients are not added to the total.

Note: 1) The number of eligibles enrolled on the last day of the month is a point in time count of eligibles active on that date. 2) Women's Health Services was removed from grand total in July 2009. 3) Beginning August 2012, coding changes were made to allow for more timely reporting of MO HealthNet eligibles. August numbers reflect the coding change while July numbers reflect the prior method of waiting two months for data.



#### FOOD STAMPS

Figure 6
Food Stamp Households
60-Month Trend through June 2016

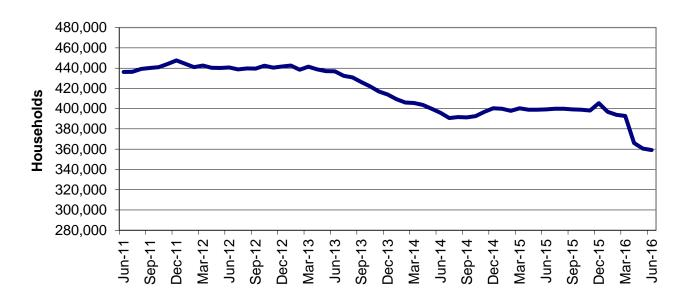
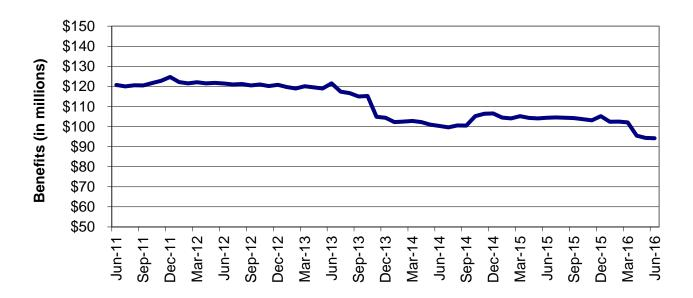


Figure 7
Food Stamp Benefits
60-Month Trend through June 2016



# TABLE 25 FOOD STAMP PROGRAM PARTICIPATION JUNE 2016

	NUMBER	NUMBER	NUMBER	NUMBER	CHANGE	CHANGE	CHANGE
	OR AMOUNT	OR AMOUNT	OR AMOUNT	OR AMOUNT	FROM	FROM	FROM
	JUN-2016	MAY-2016	APR-2016	JUN-2015	LAST MONTH	2 MONTHS AGO	LAST YEAR
APPLICATIONS RECEIVED	51,288	43,266	43,331	54,980	18.5%	18.4%	-6.7%
APPLICATIONS APPROVED	36,891	30,722	30,249	39,785	20.1%	22.0%	-7.3%
APPLICATIONS REJECTED	9,738	9,690	7,650	10,669	0.5%	27.3%	-8.7%
APPLICATIONS EXPEDITED	10,841	9,820	9,985	12,095	10.4%	8.6%	-10.4%
HOUSEHOLDS RECEIVING	359,186	360,572	366,109	399,196	-0.4%	-1.9%	-10.0%
PUBLIC ASSISTANCE	89,587	89,992	90,588	99,055	-0.5%	-1.1%	-9.6%
NON-PUBLIC ASSISTANCE	269,599	270,580	275,521	300,141	-0.4%	-2.1%	-10.2%
PERSONS RECEIVING	782,374	783,871	792,947	844,851	-0.2%	-1.3%	-7.4%
PUBLIC ASSISTANCE	194,130	195,239	197,211	225,996	-0.6%	-1.6%	-14.1%
NON-PUBLIC ASSISTANCE	588,244	588,632	595,736	618,855	-0.1%	-1.3%	-4.9%
TOTAL BENEFITS ISSUED	\$94,162,303	\$94,366,432	\$95,451,074	\$104,405,318	-0.2%	-1.4%	-9.8%
AVERAGE VALUE OF BENEFITS							
PER HOUSEHOLD	\$262.15	\$261.71	\$260.72	\$261.54	0.2%	0.6%	0.2%
PER PERSON	\$120.35	\$120.39	\$120.38	\$123.58	0.0%	0.0%	-2.6%

#### TABLE 26 FOOD STAMP APPLICATIONS JUNE 2016

				00.112						
		# APPS RECEIVED	TOTAL RESOLVED	# APPROVALS	% APPROVED	# REJECTIONS	% REJECTED	# DELINQUENT	% CURRENT	AVERAGE DAYS
NW REGION	ATCHISON	17	15	11	73.3%	4	26.7%		100.0%	
	CALDWELL	45	44	30	68.2%	14	31.8%	1	97.7%	
	CARROLL	57	57	47	82.5%	10	17.5%	0	100.0%	
	CASS	551	489	381	77.9%	108	22.1%	1	99.8%	10
	CHARITON	45	42	27	64.3%	15	35.7%	0	100.0%	
	CLINTON	99	90	69	76.7%	21	23.3%	0	100.0%	11
	COOPER	133	131	107	81.7%	24	18.3%	1	99.2%	11
	DAVIESS	60	42	34	81.0%	8	19.0%	1	97.6%	11
	GENTRY	41	30	26	86.7%	4	13.3%	0	100.0%	12
	GRUNDY	87	87	71	81.6%	16	18.4%	1	98.9%	13
	HARRISON	69	52	46	88.5%	6	11.5%	0	100.0%	11
	HOLT	18	14	10	71.4%	4	28.6%	0	100.0%	
	JOHNSON	286	237	178	75.1%	59	24.9%	3	98.7%	13
	LAFAYETTE	242	207	164	79.2%	43	20.8%	1	99.5%	
	LINN	91	93	68	73.1%	25	26.9%	0	100.0%	
	LIVINGSTON	117	95	79	83.2%	16	16.8%	0	100.0%	
	MERCER	25	23	22	95.7%	1	4.3%	0	100.0%	
	NODAWAY	109	91	70	76.9%	21	23.1%	0	100.0%	
	PETTIS	466	414	308	74.4%	106	25.6%	4	99.0%	
	PUTNAM	31	28	25	89.3%	3	10.7%	0	100.0%	
	RAY	137	125	91	72.8%	34	27.2%		98.4%	
	SALINE	195	196	152	77.6%	44	22.4%		99.0%	
	SULLIVAN	39	38	33	86.8%	5	13.2%		97.4%	
	WORTH	18	15	12	80.0%	3	20.0%	0	100.0%	
	NW TOTAL	2,978	2,655	2,061	77.6%	594	22.4%	18	99.3%	
NE REGION	ADAIR	191	156	124	79.5%	32	20.5%	0	100.0%	
	AUDRAIN	222	190	143	75.3%	47	24.7%	2	98.9%	
	BOONE	1,215	1,055	835	79.1%	220	20.9%		99.6%	
	CALLAWAY	321	286	226	79.0%	60	21.0%	0	100.0%	
	CLARK	36	31	26	83.9%	5	16.1%		100.0%	
	COLE	617	548	422	77.0%	126	23.0%	4	99.3%	
	GASCONADE	95	79	64	81.0%	15	19.0%	1	98.7%	
	HOWARD	61	58	40	69.0%	18	31.0%	0	100.0%	
	KNOX	14	16	13	81.3%	3	18.8%	0	100.0%	
	LEWIS	50	41	34	82.9%	7	17.1%		100.0%	
	LINCOLN	422	395	324	82.0%	71	18.0%	2	99.5%	
	MACON MARION	122 276	128 234	102 188	79.7% 80.3%	26 46	20.3% 19.7%		99.2% 99.6%	
	MONITEAU	82	78	59	75.6%	19	24.4%		100.0%	
	MONROE	61	40	32	80.0%	8	20.0%		100.0%	
	MONTGOMERY	90	83	65	78.3%		20.0%		98.8%	
	OSAGE	65	56	46	82.1%		17.9%		100.0%	
	PIKE	136	133	103	77.4%		22.6%		100.0%	
	RALLS	46	38	23	60.5%	15	39.5%		100.0%	
	RANDOLPH	252	246	186	75.6%	60	24.4%		99.6%	
	SCHUYLER	29	28	25	89.3%	3	10.7%		100.0%	
	SCOTLAND	26	30	20	66.7%	10	33.3%		100.0%	
	SHELBY	40	34	27	79.4%	7	20.6%		100.0%	
	WARREN	231	216	166	76.9%	50	23.1%		99.1%	
	NE TOTAL	4,700	4,199	3,293	78.4%	906	21.6%		99.5%	
SE REGION	BOLLINGER	110	90	73	81.1%		18.9%		98.9%	
	BUTLER	613	523	427	81.6%	96	18.4%		100.0%	
	CAPE GIRARDEAU	675	585	468	80.0%	117	20.0%		99.3%	
	CARTER	83	73	63	86.3%	10	13.7%		100.0%	
	CRAWFORD	278	230	187	81.3%	43	18.7%		99.6%	
	DENT	213	197	152	77.2%	45	22.8%		99.0%	
	DUNKLIN	558	509	420	82.5%	89	17.5%		99.4%	
	HOWELL	494	434	348	80.2%	86	19.8%		99.3%	
	IRON	134	116	98	84.5%	18	15.5%		99.1%	
	MADISON	158	124	100	80.6%	24	19.4%	1	99.2%	12
	MARIES	59	57	42	73.7%	15	26.3%	1	98.2%	12

#### TABLE 26 FOOD STAMP APPLICATIONS JUNE 2016

		# APPS	TOTAL	#	%	#	%	#	%	AVERAGE
		RECEIVED	RESOLVED	APPROVALS	APPROVED	REJECTIONS	REJECTED	DELINQUENT	CURRENT	DAYS
SE REGION	MISSISSIPPI	260	219	170	77.6%	49	22.4%	0	100.0%	11
	NEW MADRID	267	249	194	77.9%	55	22.1%	0	100.0%	
	OREGON	142	122	96	78.7%	26	21.3%	0	100.0%	13
	PEMISCOT	355	304	255	83.9%	49	16.1%	1	99.7%	12
	PERRY	117	100	63	63.0%	37	37.0%	0	100.0%	14
	PHELPS	422	363	282	77.7%	81	22.3%	1	99.7%	11
	PULASKI	336	294	221	75.2%	73	24.8%	1	99.7%	12
	REYNOLDS	73	59	46	78.0%	13	22.0%	0	100.0%	14
	RIPLEY	198	174	140	80.5%	34	19.5%	0	100.0%	12
	ST FRANCOIS	694	632	513	81.2%	119	18.8%	4	99.4%	11
	STE GENEVIEVE	103	99	84	84.8%	15	15.2%	0	100.0%	12
	SCOTT	618	549	440	80.1%	109	19.9%	4	99.3%	11
	SHANNON	94	86	68	79.1%	18	20.9%	0	100.0%	12
	STODDARD	287	280	224	80.0%	56	20.0%	5	98.2%	13
	TEXAS	219	199	172	86.4%	27	13.6%	2	99.0%	12
	WASHINGTON	334	323	269	83.3%	54	16.7%	1	99.7%	11
	WAYNE	147	128	108	84.4%	20	15.6%	1	99.2%	12
	WRIGHT	243	241	189	78.4%	52	21.6%	2	99.2%	11
	SE TOTAL	8,284	7,359	5,912	80.3%	1,447	19.7%	39	99.5%	12
SW REGION	BARRY	348	298	233	78.2%	65	21.8%	3	99.0%	12
OW REGION	BARTON	121	98	79	80.6%	19	19.4%	1	99.0%	12
	BATES	135	136	107	78.7%	29	21.3%	1	99.3%	12
	BENTON	195	146	123	84.2%	23	15.8%	0	100.0%	
	CAMDEN	298	293	235	80.2%	58	19.8%	1	99.7%	11
	CEDAR	142	128	102	79.7%	26	20.3%	0	100.0%	12
	CHRISTIAN	460	383	301	78.6%	82	21.4%	2	99.5%	12
	DADE	52	53	40	75.5%	13	24.5%	1	98.1%	13
								0		11
	DALLAS	145	141	119	84.4%	22	15.6%	1	100.0%	13
	DOUGLAS	161	139	109	78.4%	30	21.6%		99.3%	
	GREENE	2,375	2,136	1,685	78.9%	451	21.1%	8	99.6%	
	HENRY	231	221	179	81.0%	42	19.0%	1	99.5%	13
	HICKORY	70	54	44	81.5%	10	18.5%	0	100.0%	13
	JASPER	1,173	1,083	821	75.8%	262	24.2%	6	99.4%	13
	LACLEDE	376	339	268	79.1%	71	20.9%	5	98.5%	12
	LAWRENCE	368	335	267	79.7%	68	20.3%	4	98.8%	13
	MCDONALD	215	188	146	77.7%	42	22.3%	1	99.5%	13
	MILLER	225	219	171	78.1%	48	21.9%	2	99.1%	
	MORGAN	193		153			15.9%		99.5%	
	NEWTON	436	413	334	80.9%	79	19.1%	2	99.5%	
	OZARK	96	83	64	77.1%	19	22.9%	0	100.0%	13
	POLK	260	253	192	75.9%	61	24.1%	4	98.4%	
	ST CLAIR	84	75	60	80.0%	15	20.0%	1	98.7%	
	STONE	163	150	120	80.0%	30	20.0%	3	98.0%	
	TANEY	514	427	315	73.8%	112	26.2%	5	98.8%	
	VERNON	224	185	150	81.1%	35	18.9%	0	100.0%	
	WEBSTER	269	229	178	77.7%	51	22.3%	0	100.0%	
	SW TOTAL	9,329	8,387	6,595	78.6%	1,792	21.4%	53	99.4%	
KC REGION	ANDREW	74	69	57	82.6%	12	17.4%	0	100.0%	
	BUCHANAN	1,074	963	759	78.8%	204	21.2%	4	99.6%	
	CLAY	1,087	974	742	76.2%	232	23.8%	3	99.7%	
	DE KALB	45	40	33	82.5%		17.5%		100.0%	
	JACKSON	7,123	6,756	5,331	78.9%	1,425	21.1%		99.0%	
	PLATTE	280	271	199	73.4%	72	26.6%		99.3%	
	KC TOTAL	9,683	9,073	7,121	78.5%	1,952	21.5%	75	99.2%	
STL REGION	FRANKLIN	706	664	518		146	22.0%	1	99.8%	
	JEFFERSON	1,331	1,191	952	79.9%	239	20.1%	7	99.4%	
	ST CHARLES	1,127	995	754	75.8%	241	24.2%	8	99.2%	
	ST LOUIS COUNTY	6,919	6,450	5,078	78.7%	1,372	21.3%	44	99.3%	10
	ST LOUIS CITY	6,231	5,656	4,607	81.5%	1,049	18.5%	27	99.5%	
	STL TOTAL	16,314	14,956	11,909	79.6%	3,047	20.4%	87	99.4%	
STATEWIDE		51,288	46,629	36,891	79.1%	9,738	20.9%	291	99.4%	11

# TABLE 27 FOOD STAMP EXPEDITED APPLICATIONS JUNE 2016

		EXPEDITED APPLICATIONS	APPLICATIONS TIMELY	APPLICATIONS NOT TIMELY	PERCENT TIMELY
NW REGION	ATCHISON	2	2	0	
	CALDWELL	9	7	2	77.8%
	CARROLL	11	11	0	
	CASS	128	119	9	93.0%
	CHARITON	5	5	0	
	CLINTON	12	9	3	
	COOPER	25	22	3	
	DAVIESS	10	10	0	
	GENTRY	5	4	1	
	GRUNDY	14	14	0	
	HARRISON	10	10	0	
	HOLT	3	2	1	
	JOHNSON	61	56	5	
	LAFAYETTE	44	40	4	
	LINN	22	21	1	
	LIVINGSTON	21	21	0	
	MERCER	4	4	0	
	NODAWAY	17	17	0	
	PETTIS	83	78	5	
	PUTNAM	4	4	0	
	RAY	27	25	2	
	SALINE	39	37	2	
	SULLIVAN	5	4	1	
	WORTH	4	3	1	75.0%
NE DECION	NW TOTAL	565	525	40	
NE REGION	ADAIR	43	32	11	
	AUDRAIN	36	33	3	
	BOONE	253	240	13	
	CALLAWAY	44	40	4	
	CLARK	9	7	7	-
	COLE GASCONADE	132 11	125	3	
	HOWARD	12	8 10	2	
		0		0	
	KNOX LEWIS	10	0 10	0	
	LINCOLN	67	64	3	
	MACON	20	18	2	
	MARION	50	45	5	
	MONITEAU	15	15	0	
	MONROE	10	10	0	
	MONTGOMERY	19	18	1	
	OSAGE	17	16	1	
	PIKE	19	17	2	
	RALLS	7	6	1	
	RANDOLPH	32	26	6	
	SCHUYLER	3	3	0	
	SCOTLAND	6	5	1	
	SHELBY	3	3	0	
	WARREN	43	41	2	
	NE TOTAL	861	792	69	
SE REGION	BOLLINGER	23	22	1	
	BUTLER	133	122	11	
	CAPE GIRARDEAU	122	113	9	
	CARTER	9	8	1	
	CRAWFORD	55	51	4	
	DENT	39	36	3	
	DUNKLIN	102	93	9	
	HOWELL	73	64	9	
	IRON	28	26	2	
	MADISON	23	20	3	
	MARIES	11	10		

# TABLE 27 FOOD STAMP EXPEDITED APPLICATIONS JUNE 2016

		EXPEDITED	APPLICATIONS	APPLICATIONS	PERCENT
SE REGION	MISSISSIPPI	APPLICATIONS	TIMELY 48	NOT TIMELY	TIMELY 90.6%
SE REGION	NEW MADRID	53 54	52	5	96.3%
<del>                                     </del>	OREGON	17	17	0	100.0%
	PEMISCOT	64	60	4	93.8%
	PERRY	14	13	1	92.9%
	PHELPS	82	74	8	90.2%
	PULASKI	59	50	9	84.7%
	REYNOLDS	11	11	0	100.0%
	RIPLEY	41	38	3	92.7%
	ST FRANCOIS	139	134	5	96.4%
	STE GENEVIEVE	159	154	0	100.0%
	SCOTT	117	108	9	92.3%
	SHANNON	16	13	3	81.3%
	STODDARD	49	45	4	91.8%
	TEXAS	49	43	2	95.6%
	WASHINGTON	67	65	2	
	WAYNE	27	26	1	97.0% 96.3%
				1	
	WRIGHT	46	45	•	97.8%
SW REGION	SE TOTAL	1,534 53	1,422 49	112	92.7%
SW REGION	BARRY			4	92.5%
	BARTON	19	18	1	94.7% 85.2%
	BATES BENTON	27	23	4	
		35	30	5	85.7%
	CAMDEN	55	52	3	94.5%
	CEDAR	19	18	1	94.7%
	CHRISTIAN	77	67	10	87.0%
	DADE	5	5	0	100.0%
	DALLAS	25	22	3	88.0%
	DOUGLAS	21	18	3	85.7%
	GREENE	591	545	46	92.2%
	HENRY	44	38	6	86.4%
	HICKORY JASPER	11 232	208	24	100.0%
					89.7%
	LACLEDE LAWRENCE	67	60 63		89.6%
	MCDONALD	71 28	24	4	88.7% 85.7%
	MILLER	41	37		90.2%
				4 2	
	MORGAN	28	26		92.9%
	NEWTON OZARK	96	88 9	8	91.7% 100.0%
	POLK		33		97.1%
	ST CLAIR	34 19	18		
	STONE	31	30	1	94.7% 96.8%
	TANEY	100	94		94.0%
				6	
	VERNON	36	33		91.7%
	WEBSTER SW TOTAL	45	42 1,661	3 158	93.3%
KC BECION	SW TOTAL	1,819	· · · · · · · · · · · · · · · · · · ·		91.3% 66.7%
KC REGION	ANDREW	6	4	2	
STL REGION	BUCHANAN	262	244	18	93.1%
	CLAY	227	205	22	90.3%
	DE KALB	9	7	2	77.8%
	JACKSON	1,892	1,779		94.0%
	PLATTE	76	72	4	94.7%
	KC TOTAL	2,472	2,311	161	93.5%
	FRANKLIN	136	132	4	97.1%
	JEFFERSON	281	263	18	93.6%
	ST CHARLES	237	215		90.7%
	ST LOUIS COUNTY	1,498	1,430	68	95.5%
	ST LOUIS CITY	1,438	1,379		95.9%
OT 4 TEV 4 / 1 = =	STL TOTAL	3,590	3,419		95.2%
STATEWIDE		10,841	10,130	711	93.4%

# TABLE 28 FOOD STAMP PROGRAM PARTICIPATION JUNE 2016

COUNTY									1)/50105
COUNTY   PREDNET   NOTAL   PREDNET   PRESONS   HOUSEHOLDS   PREDNET   PRED								TOTAL	
STATEWIDE 782,374 359,186 194,130 89,587 588,244 209,599 S94,162,303 \$130,03 ADARR 2,945 1,376 619 343 2,226 1,033 \$33,605 \$110,33 S336,605 \$110,33 S336,605 \$110,33 S336,605 \$110,33 S336,605 \$110,33 S336,605 \$110,33 S336,605 \$110,35 S36,214 \$111,05 S7CH350N 442 210 67 37 376 3775 349,077 \$111,03 S376 S173 \$49,077 \$111,03 AUDRAIN 3,294 1,447 601 287 2,583 1,160 \$389,214 \$111,05 S389,214 \$111,05		TOTAL	TOTAL	PA	PA	NON-PA	NON-PA		
ADAIR    2.846	COUNTY	PERSONS	HOUSEHOLDS	PERSONS	HOUSEHOLDS	PERSONS	HOUSEHOLDS	ISSUED	PER PERSON
ANDREW 1.247	STATEWIDE	782,374	359,186	194,130	89,587	588,244	269,599	\$94,162,303	
AICHISON 442 210 67 37 375 173 549.077 \$11.03 549.077 \$11.04 549.077 \$11.05 549.077 \$11.05 549.077 \$11.05 549.077 \$11.05 549.071 \$11.05 549.077 \$11.05 549.077 \$11.05 549.077 \$11.05 549.077 \$10.05 549.071 \$11.05 549.077 \$11.05 549.0	ADAIR	2,845	1,376	619	343	2,226	1,033	\$336,604	\$118.31
ALDRAIN   3.294   1.447   601   227   2,693   1.160   3389.214   3118.16   BARRY   5.787   2,473   970   476   4.817   1.997   896.99   \$113.03   BARTON   1.805   776   305   165   1.500   611   \$203.677   \$112.05   BARTON   1.805   776   305   165   1.500   611   \$203.677   \$112.05   BENTON   2.776   1.349   548   221   2.226   1.058   \$320.640   \$110.40   BENTON   2.776   1.349   548   221   2.226   1.058   \$320.641   \$115.06   BOLLINGER   2.045   879   402   200   1.645   679   \$227.310   \$111.05   BOUNE   10.725   7.883   4.672   2.000   1.645   679   \$227.310   \$111.05   BUCHANAN   14.902   6.857   3.285   1.468   11.887   5.388   \$1.812.075   \$120.55   BUCHANAN   14.902   6.857   3.285   1.468   11.887   5.388   \$1.812.075   \$120.55   BUCHANAN   5.049   2.166   1.092   447   3.957   1.699   \$596.805   \$112.65   CALLOWELL   995   4.06   1.409   447   3.957   1.699   \$596.875   \$113.67   CALLOWELL   995   4.06   1.409   447   3.957   1.699   \$596.875   \$113.67   CALLOWAY   5.049   2.166   1.092   447   3.957   1.699   \$596.875   \$113.67   CAMDEN   5.069   2.201   799   388   4.270   1.813   \$593.099   \$117.01   CARFEGIRADEAU   9.519   4.422   2.180   1.018   7.339   3.404   \$11.65.97   \$112.67   CARTER   1.307   611   289   148   1.038   448   3.445   \$110.76   \$77.000   3.031   \$1.077.200   \$110.78   CASS   8.820   3.767   1.760   736   7.000   3.031   \$1.077.200   \$122.13   CHARTION   736   3.16   1.07   51   6.29   267   \$76.803   \$110.78   CARRY   6.88   3.00   3.177   1.380   616   6.372   2.501   \$890.128   \$114.35   CASK   6.88   3.00   3.177   1.380   616   6.372   2.501   \$890.128   \$114.35   CASK   6.88   3.00   3.177   3.177   3.957   5.66   2.43   \$71.485   \$10.73   CARRY   6.89   5.900   3.177   3.900   3.000   \$1.077.200   \$10.4		1,247	539	265	116	982	423	\$142,216	\$114.05
BARRY	ATCHISON	442	210	67	37	375	173	\$49,077	\$111.03
BARTON 18.05 776 305 165 1.500 611 \$203.877 \$112.95 BATES 1.997 868 350 176 1.647 692 \$22.04 \$110.99 \$190 \$190 \$190 \$190 \$190 \$10 \$10 \$10 \$10 \$10 \$10 \$10 \$10 \$10 \$1	AUDRAIN	3,294	1,447	601	287	2,693	1,160	\$389,214	\$118.16
BATES	BARRY	5,787	2,473	970	476	4,817	1,997	\$654,099	\$113.03
BENTON   2,774   1,349   548   291   2,226   1,058   5320,841   5115,65     BOULINGER   2,045   879   402   200   1,643   679   5227,310   5111,55     BOONE   16,725   7,893   4,672   2,000   12,053   5,893   \$2,038,059   5121,86     BUCHANAN   14,982   6,857   3,285   1,468   11,697   5,369   \$1,812,075   5120,85     BUCHANAN   14,982   6,857   3,285   1,468   11,697   5,369   \$1,812,075   5120,85     BUCHANAN   14,982   6,857   3,285   1,468   11,697   5,369   \$1,812,075   5120,85     BUCHANAN   5,049   2,168   1,092   467   3,957   1,669   586,175   5118,47     CALLDWELL   995   406   146   66   849   340   \$108,537   \$109,06     CALLDWELL   995   406   146   66   849   340   \$108,537   \$109,06     CALLDWAY   5,049   2,168   1,092   467   3,957   1,669   \$588,175   \$118,47     CAMDEN   5,069   2,201   799   338   4,270   1,813   \$593,099   \$117,01     CAPE GIRANDEAU   9,519   4,422   2,180   1,016   7,339   3,404   \$116,694   \$124     CARROUL   1,065   476   221   111   844   365   \$117,982   \$110,78     CARS   8,830   3,767   1,760   736   7,060   3,031   \$1,077,220   \$122,13     CASS   8,830   3,767   1,760   736   7,060   3,031   \$1,077,220   \$122,13     CARRITON   736   318   1077   \$51   6629   267   \$76,803   \$104,35     CHARITON   736   318   1077   \$51   6629   267   \$76,803   \$104,35     CHARITON   7,752   3,117   1,380   616   6,372   2,501   \$890,128   \$114,32     CHARITON   1,694   70.02   275   123   1,419   579   \$197,03   \$116,31     COLE   8,161   3,647   2,319   990   5,842   2,667   \$99,147   \$122,43     COLE   8,161   3,647   2,319   990   5,842   2,667   \$99,147   \$122,43     COLE   8,161   3,647   2,319   990   5,842   2,667   \$99,947   \$12,24     CARWORD   4,423   1,971   794   332   3,629   1,579   \$517,361   \$117,11     DADE   1,013   455   149,435   5,765   \$2,015,921   \$110,03     DENT   3,066   1,399   601   318   2,495   1,091   \$34,33,166   \$10,07     CARLLWARD   1,966   665   209   147   1,306   538   \$10,044   \$10,07     CARROULL   1,940   1,390   1,390   1,390   1,390   1,39	BARTON	1,805	776	305	165	1,500	611	\$203,877	\$112.95
BOLINGER   2.045   879	BATES	1,997	868	350	176	1,647	692	\$220,640	\$110.49
BOLINGER   2,045   879   402   200   1,643   679   \$227,310   \$111,15   BOONE   16,755   7,893   4,672   2,000   12,053   5,893   \$2,038,059   \$131,15   BUCHANAN   14,982   6,857   3,286   1,468   11,697   5,399   \$1,812,076   \$120,95   BUTLER   9,508   4,474   2,426   1,258   7,082   3,216   \$1,098,094   \$115,55   CALDWELL   995   406   146   66   649   340   \$108,537   \$109,08   CALLAWAY   5,049   2,186   1,092   497   3,957   1,699   \$398,175   \$118,37   CAMIDEN   5,068   2,201   799   368   4,270   1,813   \$309,099   \$17,01   CAPE GIRARDEAU   9,519   4,422   2,180   1,018   7,339   3,404   \$1,165,947   \$122,49   CARROLL   1,065   476   221   1111   844   365   \$117,992   \$110,78   CASS   8,830   3,767   1,760   736   7,060   3,031   \$1,772,20   \$122,13   CEDAR   2,178   1,004   453   245   1,725   759   \$237,851   \$109,21   CHARITON   736   318   107   51   629   267   \$37,803   \$194,21   CHARITON   736   318   107   51   629   267   \$37,803   \$114,33   CLAY   16,791   7,267   3,356   1,512   13,435   5,755   \$2,015,921   \$120,08   CLAY   16,791   7,267   3,356   1,512   13,435   5,755   \$2,015,921   \$100,08   CLAY   16,791   7,267   3,356   1,512   13,435   5,755   \$2,015,921   \$100,08   CLAY   16,791   7,267   3,356   1,512   13,435   5,755   \$2,015,921   \$100,08   CLAY   16,791   7,267   3,356   1,512   13,435   5,755   \$2,015,921   \$100,08   CLAY   16,791   7,267   3,556   1,512   13,435   5,755   \$2,015,921   \$100,08   CLAY   16,791   7,267   3,556   1,512   13,435   5,755   \$2,015,921   \$100,08   CLAY   16,791   7,267   3,556   1,512   13,435   5,755   \$2,015,921   \$100,08   CLAY   16,791   7,267   3,556   1,512   13,435   5,755   \$2,015,921   \$100,08   CLAY   16,791   7,267   3,556   1,512   13,435   5,755   \$2,015,921   \$100,08   CLAY   16,791   7,267   3,556   1,512   13,435   5,755   \$2,015,921   \$100,08   CLAY   16,791   7,267   3,556   1,512   13,435   5,755   \$2,015,921   \$100,08   CLAY   16,791   7,267   3,556   1,579   \$300,08   \$1,579   \$100,001   COLE   8,161   3,647   2,219   9,00   5,64	BENTON	2,774	1,349	548	291	2,226	1,058	\$320,841	\$115.66
BOONE   16.725   7.893   4.672   2.000   12.053   5.893   \$2.038.059   \$121.05   BUCHANNAN   14.982   6.857   3.285   1.468   11.697   5.398   3.2038.059   \$121.05   BUTLER   9.508   4.474   2.426   1.258   7.082   3.216   \$1.098.904   \$115.05   BUTLER   9.509   4.474   2.426   1.258   7.082   3.216   \$1.098.904   \$115.05   BUTLER   9.509   2.166   1.062   457   3.357   1.699   3.598.175   3.165.947   3.165.947   3.165   3.175	BOLLINGER	2,045		402	200	1,643	679		\$111.15
BUTLER 9.508 4.474 2.426 1.258 7.082 3.16 51.098.904 5115.58 CALDWELL 9.50 4.474 2.426 1.258 7.082 3.16 51.098.904 5115.58 CALDWELL 9.95 406 1.46 66 849 340 5108.537 5109.08 CALLAWAY 5.049 2.166 1.052 457 3.557 1.699 \$596.175 5118.47 5.049 2.166 1.052 457 3.557 1.699 \$596.175 5118.47 5.049 2.166 1.052 457 3.557 1.699 \$596.175 5118.47 5.049 2.166 1.052 457 3.557 1.699 \$596.175 5118.47 5.049 1.055 476 2.21 111 844 365 5115.591 5117.01 6APE GIRARDEAU 9.519 4.422 2.180 1.018 7.339 3.404 51.65.47 5122.49 110.78 6.476 2.21 111 844 365 5115.932 5110.78 6.476 2.21 111 844 365 5115.932 5110.78 6.476 2.21 111 844 365 5115.932 5110.78 6.476 2.21 111 844 365 5115.932 5110.78 6.476 2.21 111 844 365 5115.932 5110.78 6.476 2.21 111 844 365 5115.932 5110.78 6.476 2.21 111 844 365 5115.932 5110.78 6.476 2.21 111 844 365 5115.932 5110.78 6.476 2.21 5110.78 6.476 2.21 5110.78 6.476 2.21 5110.78 6.476 2.21 5110.78 6.476 2.21 5110.78 6.476 2.21 5110.78 6.476 2.21 5110.78 6.476 2.21 5110.78 6.476 2.21 5110.78 6.476 2.21 5110.78 6.476 2.21 5110.78 6.476 2.21 5110.77 2.20 512.13 6.476 2.21 512.13 6.476 2.21 512.13 6.476 2.21 512.13 6.476 2.21 512.13 6.476 2.21 512.13 6.476 2.21 512.13 6.476 2.21 512.13 6.476 2.21 512.13 6.476 2.21 512.13 6.476 2.21 512.13 6.476 2.21 512.13 6.476 2.21 512.04 5110.50 5110.5	BOONE	16,725	7,893	4,672	2,000	12,053	5,893		\$121.86
BUTLER 9.508 4.474 2.426 1.288 7.082 3.216 3.109.900 \$115.09.900 \$115.09.900 \$109.000 \$115.09.900 \$109.0000 \$109.000 \$109.000 \$109.000 \$109.000 \$109.000 \$109.000 \$109.0000 \$109.000 \$109.0000 \$109.0000 \$109.0000 \$109.0000 \$109.0000 \$109.0000 \$109.0000 \$109.0000 \$109.0000 \$109.0000 \$109.0000 \$109.0000 \$109.00000 \$109.00000 \$109.00000 \$109.00000 \$109.000000 \$109.0000000 \$109.00000000000000000000000000000000000	BUCHANAN	14,982		3,285	1,468	11,697			\$120.95
CALDWELL 995 406 146 66 849 340 \$108.537 \$190.00 CALLAWAY 5.049 2.186 1,092 487 3,957 1.699 \$598.175 \$118.47 CAMDEN 5.069 2.201 799 388 4,270 1.813 \$593.099 \$117.01 CAPE GIRARDEAU 9,519 4.422 2.180 1.018 7.339 3,404 \$1.65.947 \$122.43 CARPOLL 1,065 476 221 111 844 365 117.962 \$110.78 CARTOLL 1,065 476 221 111 844 365 117.962 \$110.78 CARTOLL 1,065 476 221 111 844 365 117.962 \$110.78 CARTOLL 1,065 476 221 111 844 365 117.962 \$110.78 CARTOLL 1,065 476 221 111 844 365 117.962 \$110.78 CARTOLL 1,065 476 221 111 844 365 117.962 \$110.78 CARS 8,820 3,767 1,760 736 7,060 3,031 \$145.011 \$110.95 CARS 8,820 3,767 1,760 736 7,060 3,031 \$145.017,7220 \$122.13 CEDAR 2,178 1,004 453 245 1,725 759 \$237.851 \$109.21 CEDAR 2,178 1,004 453 245 1,725 759 \$237.851 \$109.21 CHARITON 736 318 107 51 62 2.267 \$78.803 \$104.35 CHRISTIAN 7,752 3,117 1,380 616 6,372 2,501 \$880,128 \$114.33 CLARK 688 300 152 57 656 243 \$77.485 \$103.21 CLARY 16,791 7,267 3,356 1,512 13,435 5,755 \$2,015,921 \$120.06 CLINITON 1,694 702 275 123 1,419 579 \$197.031 \$116.31 COLE 8,161 3,647 2,319 990 5,842 2,667 \$399.147 \$116.31 COLE 8,161 3,647 2,319 990 5,842 2,667 38 \$230.663 \$114.23 COOPER 2,016 934 357 196 1,659 738 \$230.663 \$114.20 COOPER 2,016 394 357 196 1,659 738 \$230.663 \$114.20 COOPER 4,423 1,371 794 392 3,629 1,579 \$197.031 \$116.31 DADE 1,013 455 161 92 852 363 \$108.83 \$107.64 DANLESS 999 396 172 70 817 326 844 \$280.972 \$112.30 DAVIESS 999 396 172 70 817 326 \$100.488 \$117.11 DADE 1,013 455 161 92 852 363 \$108.83 \$107.64 DAVIESS 999 396 172 70 817 326 \$100.488 \$100.488 \$100.683 CRENEY 661 263 109 69 552 194 \$68.110.171 \$118.42 FRANKLIN 9,117 4,292 2,681 1,330 6,436 2,962 1,579 83 \$10.048 \$107.65 CRENEY 3,646 470 429 2,279 988 8,739 3,369 \$13.01.67 \$118.42 FRANKLIN 9,117 4,292 2,681 1,330 6,436 2,962 1,979 \$38.93.066 \$100.488 \$100.30 GREENE 3,640 17,160 8,031 3,981 2,983 4,983 \$100.48 \$100.31 HOWLEL 8,184 3,669 471 229 1,174 57 6,966 36.03 \$12.09.69 \$110.79 HOWLEL 8,186 615 209 147 1,596 368 2,495 \$100.79 \$110.50 HOWLEL 8,186 615 209 147 77 889 368 2,485 319 349		9,508	4.474	2.426	1.258	7.082	3.216		\$115.58
CALLAWAY 5,049 2,186 1,092 487 3,957 1,699 5596,175 \$118.47 CAMDEN 5,069 2,201 799 388 4,270 1,813 \$593.099 \$117.01 CAPE GIRARDEAU 9,519 4,422 2,180 1,018 7,339 3,404 \$1,165,947 \$122.49 CARROLL 1,065 476 221 111 844 365 \$117,962 \$110.78 CARTER 1,307 611 269 148 1,038 463 \$145,011 \$110.78 CASS 8,820 3,767 1,760 736 7,060 3,031 \$1,077,220 \$122.19 CABROLL 1,065 476 221 111 844 365 \$145,011 \$110.78 CASS 8,820 3,767 1,760 736 7,060 3,031 \$1,077,220 \$122.13 CABROLL 1,065 476 221 510.78 CASS 8,820 3,767 1,760 736 7,060 3,031 \$1,077,220 \$122.13 CABROLL 1,004 453 245 1,725 759 \$237,851 \$109.21 CARRITION 736 318 107 51 629 267 \$76,803 \$104.55 CASS 1,004 453 245 1,725 7556 243 \$71.485 \$103.90 CLAY 16,791 7,267 3,356 1,512 13,435 5,755 \$2.015,921 \$114.63 CLAY 16,791 7,267 3,356 1,512 13,435 5,755 \$2.015,921 \$110.78 COLE 8,161 3,647 2,319 980 5,842 2,667 \$999,147 \$112.06 COLE 8,161 3,647 2,319 980 5,842 2,667 \$999,147 \$112.43 COOPER 2,216 934 357 1455 161 92 852 363 \$110.74 CRAWFORD 4,423 1,971 794 392 3,629 1,579 \$517,961 \$117.11 DADE 1,1013 455 161 92 852 363 \$109.83 \$107.44 CRAWFORD 4,423 1,971 794 392 3,629 1,579 \$517,961 \$117.11 DADE 1,1013 455 161 92 852 363 \$109.83 \$107.44 DALLAS 2,2502 1,111 473 247 2,029 864 \$280,972 \$112.30 DAVIESS 989 396 172 70 817 326 \$100.48 \$107.63 DALLAS 2,2502 1,111 473 247 2,029 864 \$280,972 \$112.30 DAVIESS 989 396 172 70 817 326 \$100.48 \$107.63 DALLAS 2,532 1,006 1,399 601 318 2,495 1,091 3,487,39 \$110.64 \$107.63 DALLAS 2,532 1,006 1,399 601 318 2,495 1,091 3,487,39 \$110.64 \$107.63 DALLAS 2,532 1,006 1,399 601 318 2,495 1,091 3,495 1,091 4,292 2,100 38 \$275.083 \$107.44 DALLAS 2,532 1,006 1,399 601 318 2,495 1,091 3,495 1,091 3,495 1,091 4,292 2,100 3,99 9,90 3,406 \$107.63 DALLAS 2,532 1,006 1,399 601 318 2,495 1,091 3	CALDWELL	995	·	146	66	849	340		
CANDEN	CALLAWAY	5.049	2.186	1.092	487	3.957	1.699		\$118.47
CAPE GIRARDEAU	CAMDEN	,	,	,	388	,	· · · · · · · · · · · · · · · · · · ·		
CARROLL 1.065 476 221 111 844 365 \$117.982 \$110.78 CARTER 1.307 611 269 148 1.038 463 \$145.011 \$110.95 CASS 6.820 3.767 1.760 736 7.060 3.031 \$1.077.220 \$122.13 CEDAR 2.178 1.004 453 245 1.726 759 \$237.851 \$109.21 CHARITON 736 318 107 51 629 267 \$76.803 \$104.55 CHARITON 7.736 318 107 51 629 267 \$76.803 \$104.55 CHARITON 7.752 3.117 1.380 616 6.372 2.501 \$890.128 \$114.83 CLARK 688 300 132 57 556 243 \$71.485 \$103.90 CLAY 16.791 7.267 3.356 1.512 13.435 5.755 \$2.015.521 \$120.65 CLAY 16.791 7.267 3.356 1.512 13.435 5.755 \$2.015.521 \$120.65 CLAY 16.791 7.267 3.356 1.512 13.435 5.755 \$2.015.521 \$120.65 CLAY 16.791 7.267 3.356 1.512 13.435 5.755 \$2.015.521 \$120.65 CLE 8.161 3.647 2.319 980 5.842 2.667 \$999.147 \$122.43 COOPER 2.016 934 367 196 1.659 738 \$230.663 \$114.42 CRAWFORD 4.423 1.971 7.94 392 3.629 1.579 \$517.961 \$117.11 DADE 1.013 455 161 \$2 882 353 \$108.833 \$107.44 DALLAS 2.502 1.111 473 247 2.029 864 \$200.972 \$112.90 DAVIESS 989 396 172 70 817 326 \$106.488 \$107.90 DAVIESS 989 396 172 70 817 326 \$106.488 \$107.90 DENT 3.096 1.399 601 316 2.495 1.081 \$348.739 \$112.90 DENT 3.096 1.399 601 316 2.495 1.081 \$348.739 \$112.90 DENT 3.096 1.599 685 2.502 \$10.879 601 316 2.495 1.081 \$348.739 \$112.90 DUGLAS 2.552 1.067 412 229 2.120 838 \$275.083 \$108.64 DUNKLIN 9.117 4.292 2.681 1.330 6.436 2.962 \$10.79.612 \$118.44 GANTAR \$1.00	CAPE GIRARDEAU	,	,			,	,		
CARTER 1,307 611 269 148 1,038 463 \$145,011 \$110,95 CASS 6,820 3,767 1,760 736 7,060 3,031 \$1,077,220 \$122,13			,		,		-		
CASS 8,820 3,767 1,760 736 7,060 3,031 \$1,077,220 \$122.13 CEDAR 2,178 1,004 453 245 1,725 759 \$237,851 \$109,21 CHARITON 736 318 107 51 629 267 \$76,803 \$109,25 CHARITON 736 318 107 51 629 267 \$76,803 \$104.35 CHRISTIAN 7,752 3,117 1,380 616 6,372 2,501 \$890,128 \$114.83 CLARK 688 300 132 57 556 243 \$71,485 \$103,90 CLARK 16,791 7,267 3,356 1,512 13,435 6,755 \$2,015,921 \$102,06 CLINTON 1,694 702 275 123 1,419 579 \$197,031 \$116,31 COLE 8,161 3,647 2,319 980 5,842 2,667 \$999,147 \$122.43 COOPER 2,016 934 357 196 1,659 738 \$230,663 \$114.42 CRAWFORD 4,423 1,971 794 392 3,629 1,579 \$517,961 \$117,11 DADE 1,013 455 161 92 882 336 3 108,833 \$107.44 DALLAS 2,502 1,111 473 247 2,029 864 \$280,972 \$112.30 DAVIESS 989 396 172 70 817 326 \$106,448 \$107.63 DEKALB 836 404 150 97 6686 307 \$90,952 \$108.79 DEKT 3,096 1,399 601 318 2,495 1,081 \$348,739 \$112.64 DUNKLIN 9,117 4,292 2,681 1,330 6,436 2,962 \$1,079,612 \$118.42 PRANKIN 9,117 4,292 2,681 1,330 6,436 2,962 \$1,079,612 \$118.42 PRANKIN 9,117 4,292 2,681 1,330 6,436 2,962 \$1,079,612 \$118.42 PRANKIN 9,117 4,292 2,681 1,330 6,436 2,962 \$1,079,612 \$118.42 PRANKIN 9,117 4,292 2,681 1,330 6,436 2,962 \$1,079,612 \$118.42 PRANKIN 9,117 4,292 2,681 1,330 6,436 2,962 \$1,079,612 \$118.42 PRANKIN 9,117 4,292 2,681 1,330 6,436 2,962 \$1,079,612 \$118.42 PRANKIN 11,018 4,657 2,279 988 5,739 3,699 \$1,301,617 \$118.44 PRANKIN 11,018 4,657 2,279 988 5,739 3,699 \$1,301,617 \$118.44 PRANKIN 11,018 4,657 2,279 988 5,739 3,699 \$1,301,617 \$118.44 PRANKIN 11,018 4,657 2,279 988 5,739 3,699 \$1,301,617 \$118.44 PRANKIN 11,018 4,657 2,279 988 5,739 3,699 \$1,301,617 \$118.44 PRANKIN 11,018 4,657 2,279 988 5,739 3,699 \$1,301,617 \$118.44 PRANKIN 11,018 4,657 2,279 988 5,739 3,699 \$1,301,617 \$118.44 PRANKIN 11,018 4,657 2,279 988 5,739 3,699 \$1,301,617 \$118.44 PRANKIN 11,018 4,657 2,279 988 5,739 3,699 \$1,301,617 \$118.44 \$100,41 \$		· ·	-			_			
CEDAR         2,178         1,004         453         245         1,725         759         \$237,851         \$109.21           CHARITON         736         318         107         51         629         267         \$76,803         \$104.35           CHRISTIAN         7,752         3,117         1,380         616         6.372         2,501         \$899,128         \$114.83           CLAK         688         300         132         57         556         243         \$71.485         \$103.90           CLAY         16,791         7,267         3,366         1,512         13,435         5,755         \$2,015,921         \$120.00           CLINTON         1,694         702         275         123         1,419         579         \$197,031         \$116.31           COLE         8,161         3,647         2,319         980         5,642         2,667         \$999,147         \$122.43           COLE         8,161         3,647         2,319         980         5,642         2,667         \$999,147         \$122.43           CRAWFORD         4,423         1,971         794         392         3,629         1,579         \$517,961         \$117,11      <		,				,			
CHARITON         736         318         107         51         629         267         \$76,803         \$104,35           CHRISTIAN         7,752         3,117         1,380         616         6,372         2,501         \$890,128         \$114,85           CLAY         16,791         7,267         3,356         1,512         13,435         5,755         \$2,015,921         \$120,00           CLINTON         1,694         702         275         123         1,419         579         \$197,031         \$116,31           COLE         8,161         3,647         2,319         980         5,642         2,667         \$999,147         \$122,43           COLE         8,161         3,647         2,319         980         5,642         2,667         \$999,147         \$122,43           COLE         8,161         3,647         2,319         980         1,665         738         \$230,663         \$114,42           COPER         2,016         934         357         196         1,659         738         \$230,663         \$114,41           DADE         1,013         455         161         92         852         363         \$108,833         \$107,44				,		,	,	. , ,	-
CHRISTIAN   7,752   3,117   1,380   616   6,372   2,501   \$890,128   \$114.83   CLARK   688   300   132   57   556   243   \$71,485   \$103.90   CLAY   16,791   7,267   3,356   1,512   13,435   5,755   \$2,015,921   \$120.06   CLINTON   1,694   702   275   123   1,419   579   \$197,031   \$116.31   COLE   8,161   3,647   2,319   980   5,842   2,667   \$999,147   \$122.43   COOPER   2,016   934   357   196   1,659   738   \$230,663   \$114.42   CRAWFORD   4,423   1,971   794   392   3,629   1,579   \$517,961   \$117.11   DADE   1,013   455   161   992   852   363   \$108.83   \$107.44   DALLAS   2,502   1,111   473   247   2,029   864   \$280,972   \$112.30   DAVIESS   999   396   172   70   817   326   \$166.448   \$107.63   DEKALB   836   404   150   97   686   307   \$90,952   \$108.79   DENT   3,096   1,399   601   318   2,495   1,081   \$349,739   \$112.64   DOUGLAS   2,532   1,067   442   229   2,120   838   \$275,083   \$108.64   DUNKLIN   9,117   4,292   2,681   1,330   6,436   2,662   \$107,861   \$118.42   FRANKLIN   11,018   4,657   2,279   988   8,739   3,669   \$1,301,617   \$118.14   GASCONADE   1,596   685   290   147   1,306   538   \$176,259   \$110.44   GASCONADE   1,596   685   290   147   1,306   538   \$176,259   \$110.44   GASCONADE   1,596   685   290   147   1,306   538   \$176,259   \$110.44   GASCONADE   1,596   685   290   147   1,306   538   \$176,259   \$110.44   GASCONADE   1,596   685   290   147   1,306   538   \$176,259   \$110.44   GASCONADE   1,596   685   290   147   1,306   538   \$176,259   \$110.44   GASCONADE   1,596   685   290   147   1,306   538   \$176,259   \$110.44   \$107.41   HARRISON   1,186   504   203   99   93   405   \$125,168   \$105.44   \$107.41   HARRISON   1,342   589   260   123   1,062   466   \$144,144   \$107.41   HARRISON   1,366   536   203   194   \$68,110   \$109.54   HARRISON   1,366   536   203   99   963   306   \$125,168   \$105.44   \$107.41   \$100.65   \$138.42   \$100.65   \$125,168   \$105.64   \$105.64   \$105.64   \$105.64   \$105.64   \$105.64   \$105.64   \$105.64   \$105.64   \$105.64   \$105.64   \$		,	,			,			
CLARK         688         300         132         57         556         243         \$71,485         \$103.00           CLAY         16,791         7,267         3,356         1,512         13,435         5,755         \$2,015,921         \$120.06           CLINTON         1,694         702         275         123         1,419         579         \$197,031         \$110.31           COLE         8,161         3,647         2,319         980         5,842         2,667         \$999,147         \$122.43           COOPER         2,016         934         357         196         1,659         738         \$230,663         \$114.42           CRAWFORD         4,423         1,971         794         392         3,629         1,579         \$517,961         \$117.11           DALLAS         2,502         1,111         473         247         2,029         864         \$280,972         \$112.20           DAVIESS         989         396         172         70         817         326         \$106,448         \$107.63           DE KALB         836         404         150         97         866         307         \$90,952         \$108.79					_				
CLAY         16,791         7,267         3,356         1,512         13,435         5,755         \$2,015,921         \$120.06           CLINTON         1,694         702         275         123         1,419         579         \$197,031         \$116,31           COLE         8,161         3,647         2,319         980         5,842         2,667         \$999,147         \$122,43           COOPER         2,016         934         357         196         1,659         738         \$230,663         \$114.42           CRAWFORD         4,423         1,971         794         392         3,629         1,579         \$517,961         \$177.14           DADE         1,013         455         161         92         852         363         \$108,833         \$107.44           DALLAS         2,502         1,111         473         247         2,029         864         \$280,972         \$112.30           DAVIESS         989         396         172         70         817         326         \$106,448         \$107.63           DEKALB         836         404         150         97         686         307         \$39.525         \$18.73		·	,			,	-	. ,	
CLINTON         1,694         702         275         123         1,419         579         \$197,031         \$116.31           COLE         8,161         3,647         2,319         980         5,842         2,667         \$999,147         \$122.43           COOPER         2,016         934         357         196         1,659         738         \$230,663         \$114.24           CORPER         2,016         934         357         196         1,659         738         \$230,663         \$114.24           CRAWFORD         4,423         1,971         794         392         3,629         1,579         \$517,961         \$117.11           DALLAS         2,502         1,111         473         247         2,029         864         280,972         \$112.30           DANIESS         989         396         172         70         817         326         \$106,448         \$107.63           DENT         3,096         1,399         601         318         2,495         1,081         \$348,739         \$112.64           DUNKIN         9,117         4,292         2,681         1,330         6,436         2,962         \$1,079,612         \$118.42								. ,	
COLE         8,161         3,647         2,319         980         5,842         2,667         \$99,147         \$122,43           COOPER         2,016         934         357         196         1,659         738         \$230,663         \$114,42           CRAWFORD         4,423         1,971         794         392         3,629         1,579         \$517,961         \$117,11           DADE         1,013         455         161         92         852         363         \$108,833         \$107,44           DALLAS         2,502         1,111         473         247         2,029         864         \$280,972         \$112,30           DAVIESS         989         396         172         70         817         326         \$106,448         \$107,63           DENT         3,096         1,399         601         318         2,495         1,081         \$348,739         \$112,64           DUNKLIN         9,117         4,292         2,681         1,330         6,436         2,962         \$1,079,612         \$118,42           FRANKLIN         11,018         4,657         2,279         988         8,739         3,669         \$1,016,17         \$118,14		,	,			·	,		
COOPER         2,016         934         357         196         1,659         738         \$230,663         \$114.42           CRAWFORD         4,423         1,971         794         392         3,629         1,579         \$517,961         \$117.11           DADE         1,013         455         161         92         852         363         \$108,833         \$107.43           DAVIESS         989         396         172         70         817         326         \$106,448         \$107.63           DEKALB         836         404         150         97         686         307         \$90,952         \$108.79           DENT         3,096         1,399         601         318         2,495         1,081         \$348,739         \$112.64           DOUGLAS         2,532         1,067         412         229         2,120         838         \$275,083         \$108.64           DUNKLIN         9,117         4,292         2,681         1,330         6,436         2,962         \$1,079,612         \$118.42           FRANKLIN         11,018         4,657         2,279         988         8,739         3,669         \$1,301,617         \$118.14			_			,			
CRAWFORD         4,423         1,971         794         392         3,629         1,579         \$517,961         \$117.11           DADE         1,013         455         161         92         852         363         \$108,833         \$107.44           DALLAS         2,502         1,111         473         247         2,029         864         \$280,972         \$112.30           DAVIESS         989         396         172         70         817         326         \$106,448         \$107.63           DENT         3,096         1,399         601         318         2,495         1,081         \$348,739         \$112.64           DOUGLAS         2,532         1,067         412         229         2,120         838         \$275,083         \$108,64           DUNKLIN         9,117         4,292         2,681         1,330         6,436         2,962         \$1,079,612         \$118.42           FRANKLIN         11,018         4,657         2,279         988         8,739         3,669         \$1,301,617         \$118.14           GASCONADE         1,596         685         290         147         1,306         538         \$176,259         \$110.44		· ·	,			,	,		
DADE						,			
DALLAS         2,502         1,111         473         247         2,029         864         \$280,972         \$112.30           DAVIESS         989         396         172         70         817         326         \$106,448         \$107.63           DE KALB         836         404         150         97         686         307         \$90,952         \$10.763           DENT         3,096         1,399         601         318         2,495         1,081         \$348,739         \$112.64           DOUGLAS         2,532         1,067         412         229         2,120         838         \$275,083         \$108.64           DUNKLIN         9,117         4,292         2,681         1,330         6,436         2,962         \$1,079,612         \$118.42           FRANKLIN         11,018         4,667         2,279         988         8,739         3,669         \$1,301,617         \$118.42           GASCONADE         1,596         685         290         147         1,306         538         \$176,259         \$110.44           GENTRY         661         263         109         69         552         194         \$68,110         \$10.44		·	· ·			,	,		
DAVIESS         989         396         172         70         817         326         \$106,448         \$107.63           DE KALB         836         404         150         97         686         307         \$90,952         \$108.79           DENT         3,096         1,399         601         318         2,495         1,081         \$348,739         \$112.64           DOUGLAS         2,532         1,067         412         229         2,120         838         \$275,083         \$108.64           DUNKLIN         9,117         4,292         2,681         1,330         6,436         2,962         \$1,079,612         \$118.42           FRANKLIN         11,018         4,657         2,279         988         8,739         3,669         \$1,301,617         \$118.14           GASCONADE         1,596         685         290         147         1,306         538         \$176,259         \$10.44           GENTRY         661         263         109         69         552         194         \$68,10         \$130.04           GRENE         36,405         17,180         8,031         3,981         28,374         13,199         \$4,393,166         \$120.67									
DE KALB         836         404         150         97         686         307         \$90,952         \$108.79           DENT         3,096         1,399         601         318         2,495         1,081         \$348,739         \$112,64           DOUGLAS         2,532         1,067         412         229         2,120         838         \$275,083         \$108.64           DUNKLIN         9,117         4,292         2,681         1,330         6,436         2,962         \$1,079,612         \$118.42           FRANKLIN         11,018         4,657         2,279         988         8,739         3,669         \$1,301,617         \$118.14           GASCONADE         1,596         685         290         147         1,306         538         \$176,259         \$110,44           GENTRY         661         263         109         69         552         194         \$66,110         \$3.04           GRENE         36,405         17,180         8,031         3,981         28,374         13,199         \$4,393,166         \$120.67           GRUNDY         1,342         589         260         123         1,082         466         \$144,144         \$10.47	<u> </u>	,	,						
DENT         3,096         1,399         601         318         2,495         1,081         \$348,739         \$112.64           DOUGLAS         2,532         1,067         412         229         2,120         838         \$275,083         \$108.64           DUNKLIN         9,117         4,292         2,681         1,330         6,436         2,962         \$1,076,612         \$118.42           FRANKLIN         11,018         4,657         2,279         988         8,739         3,669         \$1,301,617         \$118.14           GASCONADE         1,596         685         290         147         1,306         538         \$176,259         \$110.44           GENTRY         661         263         109         69         552         194         \$68,110         \$103.04           GREENE         36,405         17,180         8,031         3,981         28,374         13,199         \$4,393,166         \$120.67           GRUNDY         1,342         589         260         123         1,082         466         \$144,144         \$107.41           HARRISON         1,186         504         203         99         983         405         \$125,168         \$105.54									
DOUGLAS         2,532         1,067         412         229         2,120         838         \$275,083         \$108.64           DUNKLIN         9,117         4,292         2,681         1,330         6,436         2,962         \$1,079,612         \$118.42           FRANKLIN         11,018         4,657         2,279         988         8,739         3,669         \$1,301,617         \$118.14           GASCONADE         1,596         685         290         147         1,306         538         \$176,259         \$110.44           GENTRY         661         263         109         69         552         194         \$68,110         \$103.04           GREENE         36,405         17,180         8,031         3,981         28,374         13,199         \$4,393,166         \$120.67           GRUNDY         1,342         589         260         123         1,062         466         \$144,144         \$107.41           HARRISON         1,186         504         203         99         983         405         \$125,168         \$105.54           HENRY         3,641         1,731         789         388         2,852         1,343         \$409,198         \$112.39								. ,	
DUNKLIN         9,117         4,292         2,681         1,330         6,436         2,962         \$1,079,612         \$118.42           FRANKLIN         11,018         4,667         2,279         988         8,739         3,669         \$1,301,617         \$118.14           GASCONADE         1,596         685         290         147         1,306         538         \$176,259         \$110.44           GENTRY         661         263         109         69         552         194         \$68,110         \$103.04           GREENE         36,405         17,180         8,031         3,981         28,374         13,199         \$4,393,166         \$120.67           GRUNDY         1,342         589         260         123         1,082         466         \$144,144         \$107.41           HARRISON         1,186         504         203         99         983         405         \$125,168         \$105.54           HENRY         3,641         1,731         789         388         2,852         1,343         \$409,198         \$112.39           HICKORY         1,268         615         209         126         1,059         489         \$150,381         \$118.60							,	. ,	
FRANKLIN         11,018         4,657         2,279         988         8,739         3,669         \$1,301,617         \$118.14           GASCONADE         1,596         685         290         147         1,306         538         \$176,259         \$110.44           GENTRY         661         263         109         69         552         194         \$68,110         \$103.04           GREENE         36,405         17,180         8,031         3,981         28,374         13,199         \$4,393,166         \$120.67           GRUNDY         1,342         589         260         123         1,082         466         \$144,144         \$107.41           HARRISON         1,186         504         203         99         983         405         \$125,168         \$105.54           HENRY         3,641         1,731         789         388         2,852         1,343         \$409,198         \$112.39           HICKORY         1,268         615         209         126         1,059         489         \$150,381         \$118.60           HOUT         372         168         57         35         315         133         \$38,399         \$103.22						,			+
GASCONADE         1,596         685         290         147         1,306         538         \$176,259         \$110.44           GENTRY         661         263         109         69         552         194         \$68,110         \$103.04           GREENE         36,405         17,180         8,031         3,981         28,374         13,199         \$4,393,166         \$120.67           GRUNDY         1,342         589         260         123         1,082         466         \$144,144         \$107.41           HARRISON         1,186         504         203         99         983         405         \$125,168         \$110.54           HENRY         3,641         1,731         789         388         2,852         1,343         \$409,198         \$112.39           HICKORY         1,268         615         209         126         1,059         489         \$150,381         \$118.60           HOUT         372         168         57         35         315         133         \$38,399         \$103.22           HOWARD         1,096         471         226         107         870         364         \$120,019         \$109.51           HOWE									
GENTRY         661         263         109         69         552         194         \$66,110         \$103.04           GREENE         36,405         17,180         8,031         3,981         28,374         13,199         \$4,393,166         \$120.67           GRUNDY         1,342         589         260         123         1,082         466         \$144,144         \$107.41           HARRISON         1,186         504         203         99         983         405         \$125,168         \$105.54           HENRY         3,641         1,731         789         388         2,852         1,343         \$409,198         \$112.39           HICKORY         1,268         615         209         126         1,059         489         \$150,381         \$118.60           HOWARD         1,096         471         226         107         870         364         \$120,019         \$109.51           HOWELL         8,134         3,619         1,777         889         6,357         2,730         \$911,297         \$112.04           IRON         2,129         1,010         453         250         1,676         760         \$236,429         \$111.05		· ·	· ·	· · · · · · · · · · · · · · · · · · ·		,	,		
GREENE         36,405         17,180         8,031         3,981         28,374         13,199         \$4,393,166         \$120.67           GRUNDY         1,342         589         260         123         1,082         466         \$144,144         \$107.41           HARRISON         1,186         504         203         99         983         405         \$125,168         \$105.54           HENRY         3,641         1,731         789         388         2,852         1,343         \$409,198         \$112.39           HICKORY         1,268         615         209         126         1,059         489         \$150,381         \$118.60           HOUT         372         168         57         35         315         133         \$38,399         \$103.22           HOWARD         1,096         471         226         107         870         364         \$120,019         \$109.51           HOWELL         8,134         3,619         1,777         889         6,357         2,730         \$911,297         \$112.04           IRON         2,129         1,010         453         250         1,676         760         \$236,429         \$111.05									
GRUNDY         1,342         589         260         123         1,082         466         \$144,144         \$107.41           HARRISON         1,186         504         203         99         983         405         \$125,168         \$105.54           HENRY         3,641         1,731         789         388         2,852         1,343         \$409,198         \$112.39           HICKORY         1,268         615         209         126         1,059         489         \$150,381         \$118.60           HOLT         372         168         57         35         315         133         \$38,399         \$103.22           HOWARD         1,096         471         226         107         870         364         \$120,019         \$109.51           HOWELL         8,134         3,619         1,777         889         6,357         2,730         \$911,297         \$112.04           IRON         2,129         1,010         453         250         1,676         760         \$236,429         \$111.05           JASPER         18,766         8,412         3,730         1,144         15,036         6,571         \$2,202,856         \$117.39           <									
HARRISON         1,186         504         203         99         983         405         \$125,168         \$105.54           HENRY         3,641         1,731         789         388         2,852         1,343         \$409,198         \$112.39           HICKORY         1,268         615         209         126         1,059         489         \$150,381         \$118.60           HOLT         372         168         57         35         315         133         \$38,399         \$103.22           HOWARD         1,096         471         226         107         870         364         \$120,019         \$109.51           HOWELL         8,134         3,619         1,777         889         6,357         2,730         \$911,297         \$112.04           IRON         2,129         1,010         453         250         1,676         760         \$236,429         \$111.05           JACKSON         103,857         47,828         26,892         11,745         76,965         36,083         \$12,996,709         \$125.14           JASPER         18,766         8,412         3,730         1,841         15,036         6,571         \$2,202,856         \$117.39		·	· ·						
HENRY         3,641         1,731         789         388         2,852         1,343         \$409,198         \$112.39           HICKORY         1,268         615         209         126         1,059         489         \$150,381         \$118.60           HOLT         372         168         57         35         315         133         \$38,399         \$103.22           HOWARD         1,096         471         226         107         870         364         \$120,019         \$109.51           HOWELL         8,134         3,619         1,777         889         6,357         2,730         \$911,297         \$112.04           IRON         2,129         1,010         453         250         1,676         760         \$236,429         \$111.05           JACKSON         103,857         47,828         26,892         11,745         76,965         36,083         \$12,996,709         \$125.14           JASPER         18,766         8,412         3,730         1,841         15,036         6,571         \$2,202,856         \$117.39           JEFFERSON         21,806         9,627         4,385         2,019         17,421         7,608         \$2,673,204         \$122.5		· ·				,			
HICKORY         1,268         615         209         126         1,059         489         \$150,381         \$118.60           HOLT         372         168         57         35         315         133         \$38,399         \$103.22           HOWARD         1,096         471         226         107         870         364         \$120,019         \$109.51           HOWELL         8,134         3,619         1,777         889         6,357         2,730         \$911,297         \$112.04           IRON         2,129         1,010         453         250         1,676         760         \$236,429         \$111.05           JACKSON         103,857         47,828         26,892         11,745         76,965         36,083         \$12,996,709         \$125.14           JASPER         18,766         8,412         3,730         1,841         15,036         6,571         \$2,202,856         \$117.39           JEFFERSON         21,806         9,627         4,385         2,019         17,421         7,608         \$2,673,204         \$122.59           JOHNSON         4,170         1,885         884         399         3,286         1,486         \$498,951         \$119									
HOLT         372         168         57         35         315         133         \$38,399         \$103.22           HOWARD         1,096         471         226         107         870         364         \$120,019         \$109.51           HOWELL         8,134         3,619         1,777         889         6,357         2,730         \$911,297         \$112.04           IRON         2,129         1,010         453         250         1,676         760         \$236,429         \$111.05           JACKSON         103,857         47,828         26,892         11,745         76,965         36,083         \$12,996,709         \$125.14           JASPER         18,766         8,412         3,730         1,841         15,036         6,571         \$2,202,856         \$117.39           JEFFERSON         21,806         9,627         4,385         2,019         17,421         7,608         \$2,673,204         \$122.59           JOHNSON         4,170         1,885         884         399         3,286         1,486         \$498,951         \$119.65           KNOX         373         164         61         38         312         126         \$35,978         \$96.46									
HOWARD         1,096         471         226         107         870         364         \$120,019         \$109.51           HOWELL         8,134         3,619         1,777         889         6,357         2,730         \$911,297         \$112.04           IRON         2,129         1,010         453         250         1,676         760         \$236,429         \$111.05           JACKSON         103,857         47,828         26,892         11,745         76,965         36,083         \$12,996,709         \$125.14           JASPER         18,766         8,412         3,730         1,841         15,036         6,571         \$2,202,856         \$117.39           JEFFERSON         21,806         9,627         4,385         2,019         17,421         7,608         \$2,673,204         \$122.59           JOHNSON         4,170         1,885         884         399         3,286         1,486         \$498,951         \$119.65           KNOX         373         164         61         38         312         126         \$35,978         \$96.46           LACLEDE         6,198         2,671         1,309         626         4,889         2,045         \$714,629 <td< td=""><td></td><td></td><td></td><td></td><td></td><td></td><td></td><td></td><td></td></td<>									
HOWELL         8,134         3,619         1,777         889         6,357         2,730         \$911,297         \$112.04           IRON         2,129         1,010         453         250         1,676         760         \$236,429         \$111.05           JACKSON         103,857         47,828         26,892         11,745         76,965         36,083         \$12,996,709         \$125.14           JASPER         18,766         8,412         3,730         1,841         15,036         6,571         \$2,202,856         \$117.39           JEFFERSON         21,806         9,627         4,385         2,019         17,421         7,608         \$2,673,204         \$122.59           JOHNSON         4,170         1,885         884         399         3,286         1,486         \$498,951         \$119.65           KNOX         373         164         61         38         312         126         \$35,978         \$96.46           LACLEDE         6,198         2,671         1,309         626         4,889         2,045         \$714,629         \$115.30           LAFAYETTE         3,519         1,574         690         354         2,829         1,220         \$404,393									
IRON         2,129         1,010         453         250         1,676         760         \$236,429         \$111.05           JACKSON         103,857         47,828         26,892         11,745         76,965         36,083         \$12,996,709         \$125.14           JASPER         18,766         8,412         3,730         1,841         15,036         6,571         \$2,202,856         \$117.39           JEFFERSON         21,806         9,627         4,385         2,019         17,421         7,608         \$2,673,204         \$122.59           JOHNSON         4,170         1,885         884         399         3,286         1,486         \$498,951         \$119.65           KNOX         373         164         61         38         312         126         \$35,978         \$96.46           LACLEDE         6,198         2,671         1,309         626         4,889         2,045         \$714,629         \$115.30           LAFAYETTE         3,519         1,574         690         354         2,829         1,220         \$404,393         \$114.92           LAWRENCE         5,769         2,461         889         427         4,880         2,034         \$657,847							364		
JACKSON         103,857         47,828         26,892         11,745         76,965         36,083         \$12,996,709         \$125.14           JASPER         18,766         8,412         3,730         1,841         15,036         6,571         \$2,202,856         \$117.39           JEFFERSON         21,806         9,627         4,385         2,019         17,421         7,608         \$2,673,204         \$122.59           JOHNSON         4,170         1,885         884         399         3,286         1,486         \$498,951         \$119.65           KNOX         373         164         61         38         312         126         \$35,978         \$96.46           LACLEDE         6,198         2,671         1,309         626         4,889         2,045         \$714,629         \$115.30           LAFAYETTE         3,519         1,574         690         354         2,829         1,220         \$404,393         \$114.92           LAWRENCE         5,769         2,461         889         427         4,880         2,034         \$657,847         \$114.03           LEWIS         940         406         166         75         774         331         \$97,078         <	HOWELL	8,134	3,619			6,357	2,730	\$911,297	\$112.04
JASPER         18,766         8,412         3,730         1,841         15,036         6,571         \$2,202,856         \$117.39           JEFFERSON         21,806         9,627         4,385         2,019         17,421         7,608         \$2,673,204         \$122.59           JOHNSON         4,170         1,885         884         399         3,286         1,486         \$498,951         \$119.65           KNOX         373         164         61         38         312         126         \$35,978         \$96.46           LACLEDE         6,198         2,671         1,309         626         4,889         2,045         \$714,629         \$115.30           LAFAYETTE         3,519         1,574         690         354         2,829         1,220         \$404,393         \$114.92           LAWRENCE         5,769         2,461         889         427         4,880         2,034         \$657,847         \$114.03           LEWIS         940         406         166         75         774         331         \$97,078         \$103.27	IRON	2,129	1,010	453	250	1,676	760	\$236,429	\$111.05
JEFFERSON         21,806         9,627         4,385         2,019         17,421         7,608         \$2,673,204         \$122.59           JOHNSON         4,170         1,885         884         399         3,286         1,486         \$498,951         \$119.65           KNOX         373         164         61         38         312         126         \$35,978         \$96.46           LACLEDE         6,198         2,671         1,309         626         4,889         2,045         \$714,629         \$115.30           LAFAYETTE         3,519         1,574         690         354         2,829         1,220         \$404,393         \$114.92           LAWRENCE         5,769         2,461         889         427         4,880         2,034         \$657,847         \$114.03           LEWIS         940         406         166         75         774         331         \$97,078         \$103.27	JACKSON	103,857	47,828	26,892	11,745	76,965	36,083	\$12,996,709	\$125.14
JOHNSON         4,170         1,885         884         399         3,286         1,486         \$498,951         \$119.65           KNOX         373         164         61         38         312         126         \$35,978         \$96.46           LACLEDE         6,198         2,671         1,309         626         4,889         2,045         \$714,629         \$115.30           LAFAYETTE         3,519         1,574         690         354         2,829         1,220         \$404,393         \$114.92           LAWRENCE         5,769         2,461         889         427         4,880         2,034         \$657,847         \$114.03           LEWIS         940         406         166         75         774         331         \$97,078         \$103.27	JASPER	18,766	8,412	3,730	1,841	15,036	6,571	\$2,202,856	\$117.39
KNOX         373         164         61         38         312         126         \$35,978         \$96.46           LACLEDE         6,198         2,671         1,309         626         4,889         2,045         \$714,629         \$115.30           LAFAYETTE         3,519         1,574         690         354         2,829         1,220         \$404,393         \$114.92           LAWRENCE         5,769         2,461         889         427         4,880         2,034         \$657,847         \$114.03           LEWIS         940         406         166         75         774         331         \$97,078         \$103.27	JEFFERSON			4,385		17,421	7,608	\$2,673,204	
LACLEDE         6,198         2,671         1,309         626         4,889         2,045         \$714,629         \$115.30           LAFAYETTE         3,519         1,574         690         354         2,829         1,220         \$404,393         \$114.92           LAWRENCE         5,769         2,461         889         427         4,880         2,034         \$657,847         \$114.03           LEWIS         940         406         166         75         774         331         \$97,078         \$103.27	JOHNSON	4,170	1,885	884	399	3,286	1,486	\$498,951	\$119.65
LAFAYETTE     3,519     1,574     690     354     2,829     1,220     \$404,393     \$114.92       LAWRENCE     5,769     2,461     889     427     4,880     2,034     \$657,847     \$114.03       LEWIS     940     406     166     75     774     331     \$97,078     \$103.27	KNOX	373	164	61	38	312	126	\$35,978	\$96.46
LAFAYETTE     3,519     1,574     690     354     2,829     1,220     \$404,393     \$114.92       LAWRENCE     5,769     2,461     889     427     4,880     2,034     \$657,847     \$114.03       LEWIS     940     406     166     75     774     331     \$97,078     \$103.27	LACLEDE	6,198	2,671	1,309	626	4,889	2,045	\$714,629	\$115.30
LAWRENCE         5,769         2,461         889         427         4,880         2,034         \$657,847         \$114.03           LEWIS         940         406         166         75         774         331         \$97,078         \$103.27	LAFAYETTE							\$404,393	
LEWIS 940 406 166 75 774 331 \$97,078 \$103.27	LAWRENCE			889	427				\$114.03
		,	,						

# TABLE 28 FOOD STAMP PROGRAM PARTICIPATION JUNE 2016

			_					
COLUNTY	TOTAL	TOTAL	PA	PA	NON-PA	NON-PA	TOTAL BENEFITS	AVERAGE VALUE OF BENEFITS
COUNTY	PERSONS	HOUSEHOLDS	PERSONS	HOUSEHOLDS	PERSONS	HOUSEHOLDS	ISSUED	PER PERSON
LINN	1,436	649	276	143	1,160	506	\$151,745	\$105.67
LIVINGSTON	1,712	776	296	158	1,416		\$197,865	\$115.58 \$146.33
MCDONALD	3,872	1,525	556	233	3,316	1,292	\$450,422	\$116.33
MACON	1,752	760	302	158	1,450	602	\$186,823	\$106.63
MADISON	2,337	1,115	599	328	1,738	787	\$260,996	\$111.68
MARIES	863	406	121	67	742	339	\$99,388	\$115.17
MARION	4,348	1,985	987	491	3,361	1,494	\$502,111	\$115.48
MERCER	338	143	55	29	283	114	\$33,439	\$98.93
MILLER	3,858	1,674	661	329	3,197	1,345	\$443,861	\$115.05
MISSISSIPPI	3,479	1,734	884	459	2,595	1,275	\$400,030	\$114.98
MONITEAU	1,422	581	296	128	1,126	453	\$167,089	\$117.50
MONROE	900	394	183	83	717	311	\$96,986	\$107.76
MONTGOMERY	1,507	674	260	137	1,247	537	\$182,350	\$121.00
MORGAN	3,231	1,487	570	313	2,661	1,174	\$365,811	\$113.22
NEW MADRID	4,152	2,010	1,012	539	3,140	1,471	\$472,021	\$113.69
NEWTON	7,658	3,154	1,176	571	6,482	2,583	\$877,247	\$114.55
NODAWAY	1,442	648	195	103	1,247	545	\$154,126	\$106.88
OREGON	2,388	1,054	533	278	1,855	776	\$257,318	\$107.75
OSAGE	787	355	150	79	637	276	\$92,908	\$118.05
OZARK	1,545	721	286	156	1,259	565	\$169,686	\$109.83
PEMISCOT	5,620	2,679	1,521	787	4,099	1,892	\$655,499	\$116.64
PERRY	2,019	893	435	202	1,584	691	\$226,813	\$112.34
PETTIS	6,967	3,009	1,504	666	5,463	2,343	\$817,964	\$117.41
PHELPS	5,821	2,629	1,074	523	4,747	2,106	\$692,370	\$118.94
PIKE	2,107	953	452	229	1,655	724	\$227,288	\$107.87
PLATTE	4,842	1,963	1,001	398	3,841	1,565	\$599,437	\$123.80
POLK	4,583	1,925	779	399	3,804	1,526	\$526,151	\$114.81
PULASKI	5,251	2,276	927	456	4,324	1,820	\$623,177	\$118.68
PUTNAM	492	222	119	61	373	161	\$50,070	\$101.77
RALLS	785	317	134	63	651	254	\$87,997	\$112.10
RANDOLPH	4,274	1,954	954	437	3,320	1,517	\$475,490	\$111.25
RAY	2,228	960	353	175	1,875	785	\$256,553	\$115.15
REYNOLDS	1,151	552	221	135	930	417	\$125,019	\$108.62
RIPLEY	3,622	1,689	829	464	2,793	1,225	\$406,391	\$112.20
ST CHARLES	17,877	7,892	4,123	1,808	13,754	6,084	\$2,198,512	\$122.98
ST CLAIR	1,428	668	254	137	1,174	531	\$160,749	\$112.57
ST FRANCOIS	11,837	5,556	2,721	1,411	9,116	4,145	\$1,396,496	\$117.98
STE GENEVIEVE	1,605	741	334	173	1,271	568	\$188,724	\$117.59
ST LOUIS COUNTY	104,551	48,069	34,788	14,206	69,763	33,863	\$13,039,270	\$124.72
SALINE	3,326	1,480	605	300	2,721	1,180	\$372,805	\$112.09
SCHUYLER	478	213	80	50	398	163	\$47,421	\$99.21
SCOTLAND	382	171	66	31	316	140	\$36,000	\$94.24
SCOTT	8,615	4,069	2,360	1,132	6,255	2,937	\$1,025,068	\$118.99
SHANNON	1,816	818	354	195	1,462	623	\$201,669	\$111.05
SHELBY	698		109	62	589	217	\$70,172	\$100.53
STODDARD	5,087	2,451	1,098	618	3,989	1,833	\$562,457	\$110.57
STONE	3,411	1,463	518	276	2,893	1,187	\$394,397	\$115.63
SULLIVAN	776	346	153	67	623	279	\$91,726	\$118.20
TANEY	7,892	3,563	1,163	592	6,729	2,971	\$931,319	\$118.01
TEXAS	3,978		831	439	3,147	1,296	\$451,817	\$113.58
VERNON	3,206		621	345	2,585		\$357,737	\$111.58
WARREN	3,992		715	319	3,277	1,361	\$493,220	\$123.55
WASHINGTON	5,886		1,321	653	4,565		\$668,182	\$113.52
WAYNE	2,763		652	359	2,111	953	\$304,275	\$110.12
WEBSTER	4,728		817	386	3,911	1,503	\$532,343	\$110.12
WORTH	184	90	28	16	156	-	\$20,510	\$112.59
WRIGHT	4,027	1,739	785		3,242	1,331	\$446,773	\$111.47 \$110.94
ST LOUIS CITY						29,881		
ST LOUIS CITY	84,654	44,172	30,352	14,291	54,302	∠9,881	\$10,891,366	\$128.66

# TABLE 29 FOOD STAMP PROGRAM PARTICIPATION BY REGION AND COUNTY JUNE 2016

		TOTAL HOUSEHOLDS	TOTAL PERSONS	TOTAL BENEFITS ISSUED	AVERAGE VALUE OF BENEFITS PER HOUSEHOLD	AVERAGE VALUE OF BENEFITS PER PERSON
NW REGION	ATCHISON	210	442	\$49,077	\$233.70	\$111.03
	CALDWELL	406	995	\$108,537	\$267.33	\$109.08
	CARROLL	476	1,065	\$117,982	\$247.86	\$110.78
	CASS	3,767	8,820	\$1,077,220	\$285.96	\$122.13
	CHARITON	318	736	\$76,803	\$241.52	\$104.35
	CLINTON	702	1,694	\$197,031	\$280.67	\$116.31
	COOPER	934	2,016	\$230,663	\$246.96	\$114.42
	DAVIESS	396	989	\$106,448	\$268.81	\$107.63
	GENTRY	263	661	\$68,110	\$258.97	\$103.04
	GRUNDY	589	1,342	\$144,144	\$244.73	\$107.41
	HARRISON	504	1,186	\$125,168	\$248.35	\$105.54
	HOLT	168	372	\$38,399	\$228.57	\$103.22
	JOHNSON	1,885	4,170	\$498,951	\$264.70	\$119.65
	LAFAYETTE	1,574	3,519	\$404,393	\$256.92	\$114.92
	LINN	649	1,436	\$151,745	\$233.81	\$105.67
	LIVINGSTON	776	1,712	\$197,865	\$254.98	\$115.58
	MERCER	143	338	\$33,439	\$233.84	\$98.93
	NODAWAY	648	1,442	\$154,126	\$237.85	\$106.88
	PETTIS	3,009	6,967	\$817,964	\$271.84	\$117.41
	PUTNAM	222	492	\$50,070	\$225.54	\$101.77
	RAY	960	2,228	\$256,553	\$267.24	\$115.15
	SALINE	1,480	3,326	\$372,805	\$251.90	\$112.09
	SULLIVAN	346	776	\$91,726	\$265.10	\$118.20
	WORTH	90	184	\$20,510	\$227.89	\$111.47
	NW TOTAL	20,515	46,908	\$5,389,731	\$262.72	\$114.90
NE REGION	ADAIR	1,376	2,845	\$336,604	\$244.62	\$118.31
	AUDRAIN	1,447	3,294	\$389,214	\$268.98	\$118.16
	BOONE	7,893	16,725	\$2,038,059	\$258.21	\$121.86
	CALLAWAY	2,186	5,049	\$598,175	\$273.64	\$118.47
	CLARK	300	688	\$71,485	\$238.28	\$103.90
	COLE	3,647	8,161	\$999,147	\$273.96	\$122.43
	GASCONADE	685	1,596	\$176,259	\$257.31	\$110.44
	HOWARD	471	1,096	\$120,019	\$254.82	\$109.51
	KNOX	164	373	\$35,978	\$219.38	\$96.46
	LEWIS	406	940	\$97,078	\$239.11	\$103.27
	LINCOLN	2,653	6,343	\$764,509	\$288.17	\$120.53
	MACON	760	1,752	\$186,823	\$245.82	\$106.63
	MARION	1,985	4,348	\$502,111	\$252.95	\$115.48
	MONITEAU	581	1,422	\$167,089	\$287.59	\$117.50
	MONROE	394	900	\$96,986	\$246.16	\$107.76
	MONTGOMERY	674	1,507	\$182,350	\$270.55	\$121.00
	OSAGE	355	787	\$92,908	\$261.71	\$118.05
	PIKE	953	2,107	\$227,288	\$238.50	\$107.87
	RALLS	317	785	\$87,997	\$277.59	\$112.10
	RANDOLPH	1,954	4,274	\$475,490	\$243.34	\$111.25
	SCHUYLER	213	478	\$47,421	\$222.63	\$99.21
	SCOTLAND	171	382	\$36,000	\$210.53	\$94.24
	SHELBY	279	698	\$70,172	\$251.51	\$100.53
	WARREN	1,680	3,992	\$493,220	\$293.58	\$123.55
	NE TOTAL	31,544	70,542	\$8,292,380	\$262.88	\$117.55
SE REGION	BOLLINGER	879	2,045	\$227,310	\$258.60	\$111.15
	BUTLER	4,474	9,508	\$1,098,904	\$245.62	\$115.58
	CAPE GIRARDEAU	4,422	9,519	\$1,165,947	\$263.67	\$122.49
	CARTER	611	1,307	\$145,011	\$237.33	\$110.95
	CRAWFORD	1,971	4,423	\$517,961	\$262.79	\$117.11
	DENT	1,399	3,096		\$249.28	\$112.64
	DUNKLIN	4,292	9,117		\$251.54	\$118.42
	HOWELL	3,619	8,134	\$911,297	\$251.81	\$112.04
	IRON	1,010	2,129	\$236,429	\$234.09	\$111.05
	MADISON	1,115	2,337	\$260,996		\$111.68
	MARIES	406	863		\$244.80	

# TABLE 29 FOOD STAMP PROGRAM PARTICIPATION BY REGION AND COUNTY JUNE 2016

					AVERAGE	AVERAGE
				TOTAL	VALUE OF	VALUE OF
		TOTAL	TOTAL	BENEFITS	BENEFITS	BENEFITS
	T	HOUSEHOLDS	PERSONS	ISSUED	PER HOUSEHOLD	PER PERSON
SE REGION	MISSISSIPPI	1,734	3,479	\$400,030	\$230.70	\$114.98
	NEW MADRID	2,010	4,152	\$472,021	\$234.84	\$113.69
	OREGON	1,054	2,388	\$257,318	\$244.13	\$107.75
	PENDY	2,679	5,620	\$655,499	\$244.68	\$116.64
	PERRY PHELPS	893 2,629	2,019 5,821	\$226,813 \$692,370	\$253.99 \$263.36	\$112.34 \$118.94
	PULASKI	2,629	5,621	\$692,370 \$623,177	\$273.80	\$118.68
	REYNOLDS	552	1,151	\$125,019	\$273.60	\$108.62
	RIPLEY	1,689	3,622	\$406,391	\$240.61	\$112.20
	ST FRANCOIS	5,556	11,837	\$1,396,496	\$240.61	\$117.98
	STE GENEVIEVE	741	1,605	\$188,724	\$254.69	\$117.59
	SCOTT	4.069	8,615	\$1,025,068	\$254.09 \$251.92	\$118.99
	SHANNON	818	1,816	\$201,669	\$246.54	\$111.05
	STODDARD	2,451	5,087	\$562,457	\$229.48	\$110.57
	TEXAS	1,735	3.978	\$451,817	\$260.41	\$113.58
	WASHINGTON	2,689	5,886	\$668,182	\$248.49	\$113.52
	WAYNE	1,312	2,763	\$304,275	\$231.92	\$110.12
	WRIGHT	1,739	4,027	\$446,773	\$256.91	\$110.94
	SE TOTAL	60,824	131,595	\$15,195,690	\$249.83	\$115.47
SW REGION	BARRY	2,473	5,787	\$654,099	\$264.50	\$113.03
	BARTON	776	1,805	\$203,877	\$262.73	\$112.95
	BATES	868	1,997	\$220,640	\$254.19	\$110.49
	BENTON	1,349	2,774	\$320,841	\$237.84	\$115.66
	CAMDEN	2,201	5,069	\$593,099	\$269.47	\$117.01
	CEDAR	1,004	2,178	\$237,851	\$236.90	\$109.21
	CHRISTIAN	3,117	7,752	\$890,128	\$285.57	\$114.83
	DADE	455	1,013	\$108,833	\$239.19	\$107.44
	DALLAS	1,111	2,502	\$280,972	\$252.90	\$112.30
	DOUGLAS	1,067	2,532	\$275,083	\$257.81	\$108.64
	GREENE	17,180	36,405	\$4,393,166	\$255.71	\$120.67
	HENRY	1,731	3,641	\$409,198	\$236.39	\$112.39
	HICKORY	615	1,268	\$150,381	\$244.52	\$118.60
	JASPER	8,412	18,766	\$2,202,856	\$261.87	\$117.39
	LACLEDE	2,671	6,198	\$714,629	\$267.55	\$115.30
	LAWRENCE	2,461	5,769	\$657,847	\$267.31	\$114.03
	MCDONALD	1,525	3,872	\$450,422	\$295.36	\$116.33
	MILLER	1,674	·		\$265.15	
	MORGAN	1,487	3,231	\$365,811	\$246.01	\$113.22
	NEWTON	3,154	7,658	\$877,247	\$278.14	\$114.55
	OZARK	721	1,545		\$235.35	\$109.83
	POLK	1,925	4,583		\$273.33	\$114.81
	ST CLAIR	668	1,428		\$240.64 \$269.58	\$112.57
	STONE TANEY	1,463 3,563	3,411 7,892	\$394,397	\$261.39	\$115.63 \$118.01
	VERNON	1,468	3,206	\$931,319 \$357,737	\$243.69	\$111.58
	WEBSTER	1,889	4,728		\$281.81	\$112.59
	SW TOTAL	67,028	150,868		\$261.43	\$116.15
KC REGION	ANDREW	539	1,247	\$142,216	\$263.85	\$114.05
RORLOION	BUCHANAN	6,857	14,982	\$1,812,075	\$264.27	\$120.95
	CLAY	7,267	16,791	\$2,015,921	\$277.41	\$120.06
	DE KALB	404	836		\$225.13	\$108.79
	JACKSON	47,828	103,857	\$12,996,709	\$271.74	\$125.14
	PLATTE	1,963	4,842	\$599,437	\$305.37	\$123.80
	KC TOTAL	64,858	142,555		\$272.25	\$123.86
	FRANKLIN	4,657	11,018		\$279.50	\$118.14
	JEFFERSON	9,627	21,806		\$277.68	\$122.59
	ST CHARLES	7,892	17,877	\$2,198,512	\$278.57	\$122.98
	ST LOUIS COUNTY	48,069	104,551	\$13,039,270		\$124.72
	ST LOUIS CITY	44,172	84,654	\$10,891,366		\$128.66
	STL TOTAL	114,417	239,906		\$263.11	\$125.48
STATEWIDE		359,186	782,374	\$94,162,303	\$262.15	\$120.35