PREVENTING CHILD DEATHS IN MISSOURI

THE MISSOURI CHILD FATALITY REVIEW PROGRAM


ANNUAL REPORT FOR 2016



Missouri Department of Social Services State Technical Assistance Team

PO Box 208 Jefferson City, Missouri 65102-0208 (800) 487-1626 (573) 751-5980 http://www.dss.mo.gov/stat/mcfrp.htm

Published December 2017



Eric R. Greitens, Governor State of Missouri

Steve Corsi, Acting Director Missouri Department of Social Services

CHILD FATALITY REVIEW PROGRAM 2016 STATE PANEL

According to RSMo 210.195, "The Director of the Department of Social Services shall appoint a state child fatality review panel, which shall meet biannually to provide oversight and make recommendations to the Department of Social Services, State Technical Assistance Team." In this oversight role, the panel is encouraged to identify systemic problems and bring concerns to the attention of the State Technical Assistance Team. The composition of the state panel mirrors that of the county panels; each multidisciplinary profession is represented by a recognized leader in the respective discipline.

Chairperson

Harold Bengsch Greene County Commissioner Springfield

Prosecuting Attorneys Catherine Vannier

Missouri Office of Prosecution Services Jefferson City

Kathi Alizadeh

St. Louis County Prosecutors Office Clayton

Coroner

Kathleen Little Clinton County Cameron

Medical Examiner Mary Case, M.D.

St. Louis, St. Charles, Franklin and Jefferson Counties St. Louis

Keith Norton, M.D.

Southwest Missouri Forensics Nixa

Law Enforcement

Sgt. Anthony Caveletti St. Louis County Police St. Louis

Chief Bill Carson Maryland Heights Police Maryland Heights

Lt. Col. Sandra Karsten Missouri State Highway Patrol Jefferson City

Public Health Service Douglas Beal, M.D. MSHA,CMI-V,CFP,DABP,DABFE,DABFM

Forensic Pediatrician Columbia

Terra Frazier, D.O.

Child Abuse Pediatrician Children's Mercy Hospital & Clinics Kansas City

Patricia Schnitzer, Ph.D., RN University of Missouri

Columbia

Sharmini Rogers, MBBS, MPH, Chief

Bureau of Genetics and Healthy Childhood Missouri Department of Health and Senior Services Jefferson City

Children's Division

Tim Decker, Director Missouri Department of Social Services Jefferson City

John Steinmeyer Jefferson City

Juvenile Office

Tammy Walden Missouri 26th Judicial Circuit Camdenton

Emergency Medical Services

Virginia Wilson Missouri University Health System Columbia

Optional Members Kirk Schreiber

Missouri Children's Trust Fund Jefferson City

Kelly Schultz Missouri Office of Child Advocacy Jefferson City

Mark Gutchen

Missouri Division of Legal Services Jefferson City

TABLE OF CONTENTS

Missouri Child Fatality Review Program	1
State Technical Assistance Team and Child Fatality Review Program	2
Missouri Child Fatalities	
Summary of Findings, Missouri Incident Fatalities 2016	5
Autopsies	7
Natural Fatalities (Other than SIDS)	8
Sudden Infant Death Syndrome	.12
Unintentional Injury Fatalities	.16
Unintentional Suffocation	.18
Unintentional Motor Vehicle Fatalities	.21
Pedestrian Fatalities	.25
Bicycle-Related Fatalities	.25
All-Terrain Vehicle Fatalities	.26
Unintentional Fire/Burn Fatalities	.29
Unintentional Drownings	
Unintentional Poisonings	.35
Unintentional Firearm Fatalities	.38
Homicides	
Fatal Child Abuse and Neglect	.41
Fatal Child Abuse: Inflicted Injury	. 44
Fatal Child Neglect: Inadequate Care and Grossly Negligent Treatment	.47
Other Homicides	.50
Suicides	
Undetermined Injury	. 56
Undetermined Cause and Manner	.57
The Practical Application of Child Death Review: Prevention of Child Fatalities	
Prevention Findings: The Final Report	. 59
Process for Child Fatality Reviews	.61
Missouri Incident Child Fatalities by Age, Sex and Race	.62
Missouri Incident Child Fatalities by County	.63

DEDICATION

This report reflects the work of many dedicated professionals throughout the State of Missouri. Through better understanding of how and why children die, we strive to improve and protect the lives of Missouri's youngest citizens. We will always remember that each number represents a precious life lost. We dedicate this report to these children and their families.

MISSOURI CHILD FATALITY REVIEW PROGRAM

Death rates for infants, children and teens are widely recognized as valuable measures of child wellbeing; however, it is the accuracy of key factors associated with child deaths that provides the basis for identifying vulnerable children, and responding in ways that protect and improve their lives. Over 25 years of research has proven that prevention or significant reductions of child abuse and neglect fatalities, as well as other serious and fatal injuries, cannot be achieved without more complete information about how and why children are dying. Without such thorough information, many child abuse and neglect deaths would go under-reported and/or misclassified. It is nationally recognized that a system of comprehensive child death review panels has made a major difference.

In 1991, Missouri initiated the first comprehensive statewide child fatality review system in the nation, designed to produce a more accurate picture of each child death, as well as a database providing ongoing surveillance of all childhood fatalities. While the program has evolved and adapted to meet new challenges, the objectives have remained the same. The program identifies potentially fatal risks to infants and children, and responds with multi-level prevention strategies. The ongoing success of the program is due in large part to the support of county-based panel members, administrators and other child protection professionals who volunteer for this difficult work, which is a true expression of advocacy for children and families in our state.

Missouri legislation requires that every county in our state (including the City of St. Louis), at a **minimum**, maintain a multidisciplinary panel comprised of a prosecuting attorney, coroner/medical examiner, law enforcement representative, juvenile officer, Children's Division representative, public health representative, and emergency services representative to examine the deaths of all children under the age of 18. If the death meets program criteria, it is referred to the county's multidisciplinary Child Fatality Review Program (CFRP) panel. Optional members may be added at the discretion of the panel. **The panels do not act as an investigative body.** Their purpose is to enhance the knowledge base of the mandated investigators; evaluate and address potential need for services; identify and implement prevention interventions for the family and community; and enhance multidisciplinary communications and coordination.

Of the average 1,000 child deaths annually in Missouri, approximately 40% merit review. To come under review, at the time of death, the cause must be unclear, unexplained, or of a suspicious circumstance, to include all injury, homicide or suicide deaths. All sudden, unexplained deaths of infants, one week to one year of age, are specifically required to be reviewed by the CFRP panel. (This is the only age group for which an autopsy is mandatory by state statute.)

Statistical data on all child deaths is collected by means of the National Center for Fatality Review and Prevention (NCFRP) Child Death Reporting (CDR) System. The system allows for multi-state, local, and state users to further enhance knowledge and identification of trends, spikes and patterns of risks, leading to improved investigations, provision of community-based services and implementation of prevention best practices on the local, state and national level.



STATE TECHNICAL ASSISTANCE TEAM AND CHILD FATALITY REVIEW PROGRAM

Missouri State Statutes

- Section 210.150 and 210.152 (Confidentiality and Reporting of Child Fatalities)
- Section 210.192 and 210.194 (Child Fatality Review Panels)
- Section 210.195 (State Technical Assistance Team duties)
- Section 210.196 (Child Death Pathologists)
- Section 211.321; 219.061 (Accessibility of juvenile records for child fatality review)
- Section 194.117 (Sudden Infant Death; infant autopsies)
- Section 58.452 and 58.722 (Coroner/Medical Examiners responsibilities regarding child fatality review)

Confidentiality Issues (RSMo. 210.192 to 210.196)

Proper CFRP review of a child death requires a thorough examination of all relevant data, including historical information concerning the deceased child and his/her family. Much of this information is protected from disclosure by law, especially medical and child abuse/neglect information; therefore, CFRP panel meetings are ALWAYS closed to the public and cannot be lawfully conducted unless the public is excluded.

Each CFRP member should confine his or her public statements only to the fact that the panel met and that each panel member was charged to implement their own statutory mandates. **Under no circumstances, should any other specific information about the case or CFRP panel discussions be disclosed outside of the review.** All CFRP panel members who are asked to make a public statement should refer such inquiries to the CFRP panel spokesperson. Failure to observe this procedure may impede an investigation and/or violate Children's Division regulations, as well as other state and federal confidentiality statutes that contain penalties.

Individual disciplines (coroner/medical examiners, law enforcement agencies, prosecuting attorneys, etc.) can still make public statements consistent with their individual agency's participation in an investigation, as long as they do not refer to the specific details discussed at the CFRP panel meeting, which could violate other agencies' state statutes. No CFRP panel member is prohibited from making public statements about the general purpose, nature or effects of the CFRP process. Panel members should also be aware that the legislation which established the CFRP panels provides official immunity to all panel participants to work together on a child fatality.

Mandated Activities for CFRP Panels

- Every county must have a multidisciplinary CFRP panel (114 counties and the City of St. Louis).
- The county CFRP panel must consist of at least the following seven core members: prosecuting attorney, coroner/medical examiner, law enforcement representative, juvenile officer, Children's Division representative, public health representative, and emergency services representative. Panels may elect to have additional members on either a permanent or situational basis.
- All deaths, age birth through 17, must be reported to the coroner/medical examiner.
- By state statute, all children, age one week to one year, who die in a sudden, unexplained manner, are mandated to have an autopsy.

- The State CFRP panel must meet at least twice per year to review the program's progress and identify systemic needs and problems.
- CFRP panels must use uniform protocols and the NCFRP CDR system for data collection.
- Child autopsies must be performed by certified child-death pathologists.
- Knowingly violating reporting requirements is a Class A misdemeanor.
- When a child's death meets the criteria for review as defined by CFRP Protocols and Procedures, activation of the CFRP panel must occur within 24 hours of the child's death, with a meeting scheduled as soon as practical. A majority of core panel disciplines is required to be present (four or more member disciplines).

Missouri Child Fatalities

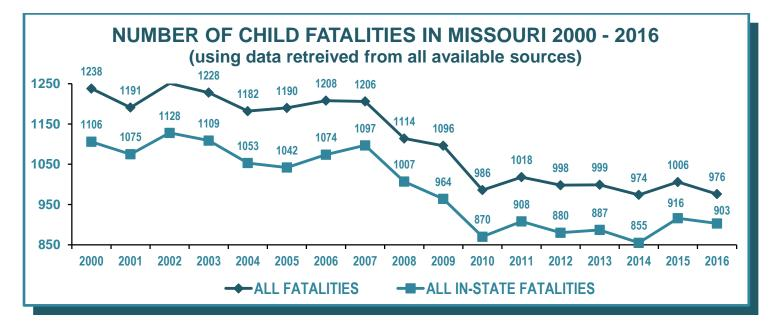
Missouri Child Fatalities refers to all children under age 18, who died in Missouri, without regard to the state of residence or the state in which the illness, injury or event occurred. (For example, a child who is a resident of Kentucky, injured in a motor vehicle crash in Illinois and is brought to a Missouri hospital, where he subsequently dies, would be considered as a "Missouri Child Fatality.") All illness, injury and events occurring within federal military installations, although located in Missouri, are handled the same as out-of-state incidents. Statistical data would be reported to the CDR system, but such deaths would be deemed non-reviewable, as the installations and other states have their own child fatality review processes.

Missouri Incident Fatality refers to a fatal illness, injury or event, which occurs within the State of Missouri. If the death meets the criteria for panel review, it is reviewed in the county in which the fatal injury, illness or event occurred.

Multiple-Cause Deaths: *Cause of death* is a disease, abnormality, or injury that contributed directly or indirectly to the death; however, a death often results from the combined effect of two or more conditions. Because the CFPR is focused on the prevention of child fatalities, the precipitating events are of particular concern. Therefore, deaths are categorized according to the circumstances, which may not be the immediate cause of death listed on the death certificate. (An example would be a child passenger in a car that runs off the road and lands in a ditch full of water; the "immediate cause of death" is listed on the death certificate as "drowning," but the precipitating event was a motor vehicle crash.)

- Every Missouri Incident Fatality is required to be initially reviewed by the coroner/medical examiner and the county CFRP panel chairperson to determine if death meets program criteria for review. The findings of this initial review are reported on the NCFRP CDR system.
- All child deaths that are unclear, unexplained, or of a suspicious circumstance (which includes all injury events, homicides, suicides, medical nonfeasance and sudden unexpected deaths of infants one week to one year of age) are required to be reviewed by the county-based multidisciplinary CFRP panel. Upon completion of the panel review, the NCFRP CDR system record is reviewed, making any necessary corrections and/or additions, and all sections of the record are completed as appropriate.
- In-house CFRP data management links the data collected on the NCFRP CDR system with the Department of Health and Senior Services (DHSS) Bureau of Vital Records birth and death data. Every attempt is made to reconcile the two systems; however, in some cases, crucial data components are incomplete and are noted as appropriate.

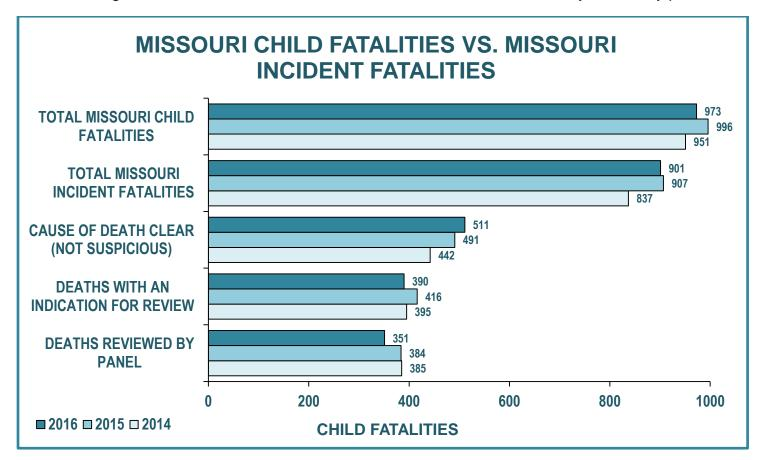
- All deaths included in the CFRP Annual Report occurred in calendar year 2016, although some cases may not have been brought to county panel review until 2017. In a small number of cases, panels did not complete all of the information requested on the NCFRP CDR system.
- Seventy-two Missouri child fatalities were due to events that occurred in either other states or on federal installations in Missouri. Although documented in the NCFRP CDR system, these deaths are not considered Missouri Incident Fatalities and are not otherwise addressed in this report.
- Of the 390 Missouri Incident Fatalities with indication for review as reported in NCFRP CDR system, 39 either did not receive required CFRP panel review, and/or panel findings were not entered. These fatalities are included in this 2016 CFRP Annual Report, because the data, though incomplete, is useful and accurate within the limitations of the information provided.
- **Two** Missouri Incident Fatalities reported to the CFRP by death certificates from DHSS, were neither initially entered into the CDR system; nor received required CFRP panel review. Because we do not have sufficient information on these deaths, these fatalities are **not** included in the data for this annual report.
- The data for this report comes from the NCFRP CDR system information submitted by the county-based CFRP panels. Compliance for reporting overall Missouri Incident Fatalities is 99% and county child fatality reviews is 90%. Please be aware that our report does not reflect the actual total number of Missouri Child Fatalities and Missouri Incident Fatalities, only those reported. Below is a chart showing the number of known child deaths, taken from all available sources, in Missouri from 2000 to 2016.



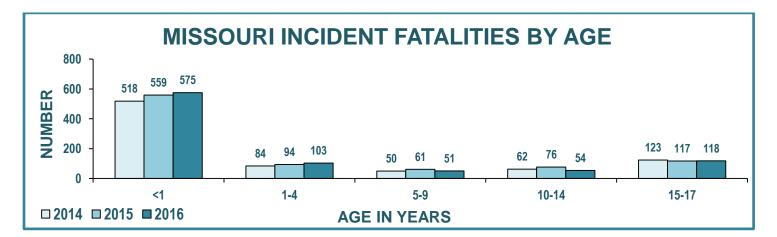


SUMMARY OF FINDINGS

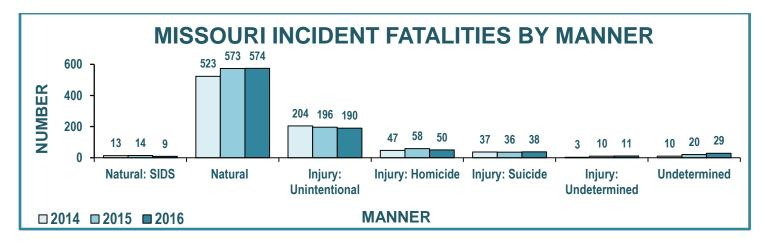
In 2016, CFRP received information on **973** children age 17 and under who died in Missouri. **72** deaths were due to events out of state or on federal installations. The remaining **901** deaths were determined to be Missouri Incident Fatalities and therefore subject to initial review by the coroner/medical examiner and county CFRP chairperson. **511** were determined to have not met criteria for a detailed panel review. The remaining **390** had indicators for review and of those, **351** were reviewed by the county panels.

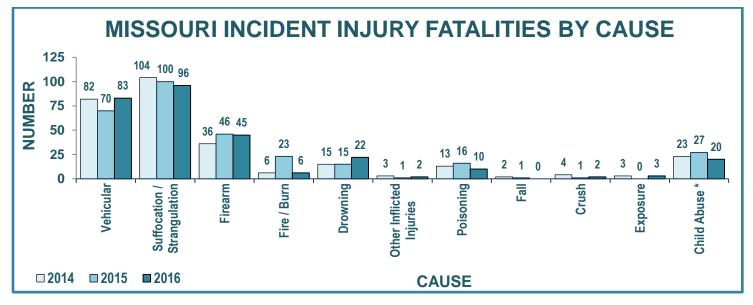


SEX	2014	2015	2016	RACE	2014	2015	2016
Female	341	367	348	White	583	625	605
Male	496	540	553	Black	230	237	256
				American Indian	1	1	2
				Pacific Islander	0	2	2
				Asian	5	15	15
				Multi-Racial	18	28	21
	837	907	901	1	837	907	901



Missouri death certificates identify deaths by *manner of death* and *cause of death*. *Manners of death* are defined as Natural: SIDS, Natural, Injury: Unintentional, Injury: Homicide, Injury: Suicide, Injury: Undetermined, and Undetermined. For CFRP purposes, Sudden Infant Death Syndrome (SIDS) deaths are identified separately from other types of natural deaths, as these deaths are of particular program interest. The *cause of death*, on the other hand, is the actual mechanism by which the death occurred; i.e., firearm, vehicular, poisoning, suffocation, etc.





*Child abuse deaths can include deaths from casual categories of suffocation/strangulation, firearm, drowning, abusive head trauma, struck/blunt trauma, dehydration.

While *manner* and *cause of death* are separate, it is the combination of the two that defines how the death occurred. For example, a child died from a firearm injury, but knowing if the injury was unintentional, intentional or undetermined allows for a better understanding of how the child died. Most CFRP panel findings coincide with the death certificate *manner of death*, but there may be instances where they do not. This can occur when other factors gathered from the review process were not readily available at the time the death certificate was completed; i.e., the death certificate may indicate SIDS as the *manner of death*, but from panel concerns related to unsafe bedding and/or sleep surface sharing, they might complete the data collection as the cause of death being from suffocation/strangulation or even undetermined. Panel findings may also result in getting the official *manner of death* amended.

Just as SIDS deaths are separated from natural cause, deaths that are determined to be child abuse are also separated out from other intentional injury deaths. For example, if a child receives a fatal intentional inflicted burn from a person who has care, custody and/or control of the child, the death would only be addressed in the child abuse category. In deaths where the panel found that serious neglect may have contributed to, but did not cause the death, it will be only noted as fatal child neglect in this section, but the death will still be counted in the appropriate manner and causal categories.

AUTOPSIES

Missouri State Statute, RSMo. 194-117, requires that an autopsy be performed for all children aged one week to one year, who die "suddenly when in apparent good health." The need for all other child autopsies are based upon the circumstances surrounding the death, and determined by coroners and medical examiners in consultation with their local Certified Child Death Pathologist.

Missouri's Certified Child Death Pathologist Network ensures autopsies performed on children, birth through age 17, are performed by professionals with expertise in forensic pediatrics. A listing of network members can be obtained at http://www.dss.mo.gov/stat/cpn.htm.



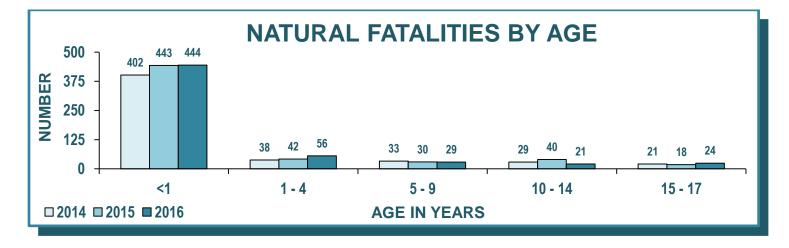
NATURAL FATALITIES

In 2016, natural fatalities were responsible for the deaths of 574 Missouri children, representing 64% of all Missouri Incident Fatalities.

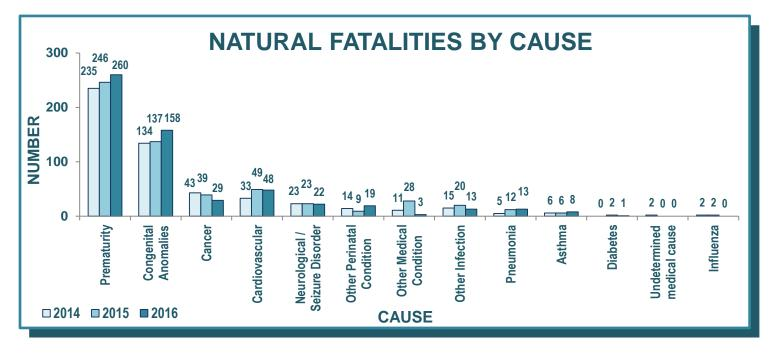
- Prematurity is the cause of 45% of all illness/natural deaths.
- Fifty-nine percent of the babies who died from premature birth were white, 36% were black and 5% were other.
- The average gestational age of premature births was 22.9 weeks and the average weight was 634 grams or 1 lb. 6 oz.
- Sixty-eight percent of the premature children died within one day of birth.
- The age of the mothers of premature babies range from 16 to 58 years.

Most child deaths are from natural causes. Natural deaths include illnesses, prematurity, congenital anomalies, cardiac conditions, cancer, infection and other medical conditions. A majority of natural deaths occur within the first year of life and are often related to prematurity or congenital anomalies. Although SIDS is considered a natural *manner of death*, it will be specifically addressed in a separate section. The following data show trends in natural deaths by sex and race, age, and cause.

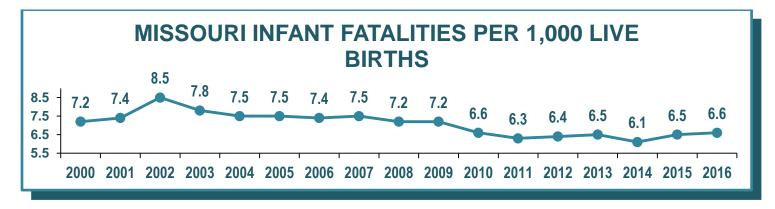
NATURAL FATALITIES BY SEX AND RACE							
SEX	2014	2015	2016	RACE	2014	2015	2016
Female	240	245	242	White	363	385	377
Male	283	328	332	Black	145	157	170
				American Indian	0	1	2
				Asian	4	11	9
				Pacific Islander	0	0	2
				Multi-Racial	11	19	14
	523	573	574		523	573	574



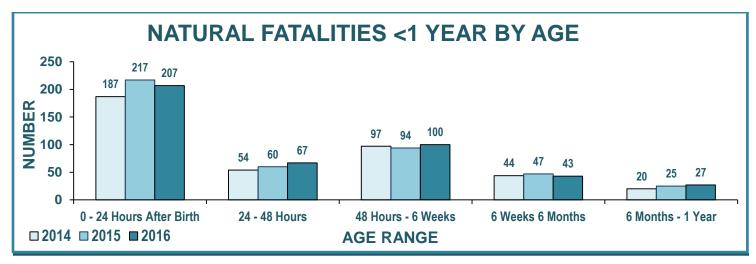
Children die from a variety of medical conditions, but premature birth is the leading cause. In 2016, of the **574** natural deaths, **260** were from premature birth.



In Missouri, the overall infant mortality rate is higher than the national rate of 5.8 deaths per 1000 live births.

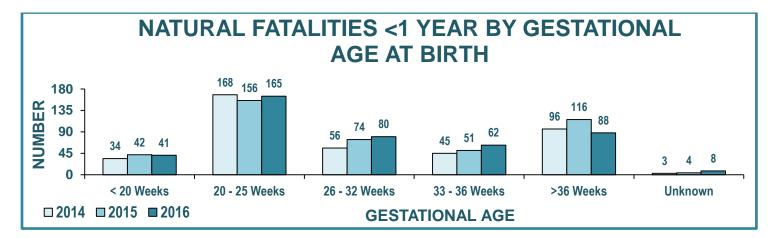


Infants less than one year of age comprise the majority of natural cause deaths at **444**. Of the **274** deaths that occurred within the first 48 hours, **207** occurred within 24 hours after birth.



SEX	2014	2015	2016	RACE	2014	2015	2016
Female	185	193	192	White	278	293	293
Male	217	250	252	Black	113	125	129
				American Indian	0	0	1
				Pacific Islander	0	0	2
				Asian	2	8	8
				Multi-Racial	9	17	11
	402	443	444	1	402	443	444

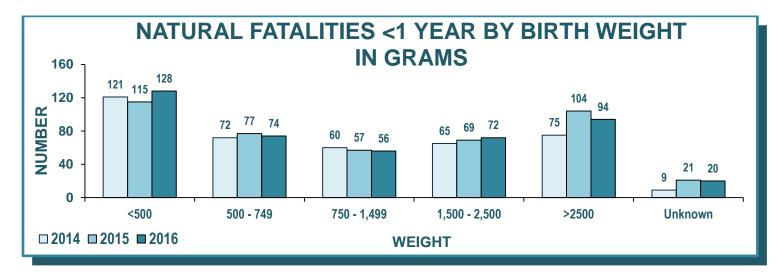
Infants can be classified as premature for two different reasons: they can be born "preterm" because of a "curtailed gestation (gestational age of <37 completed weeks)"; or they can be "premature by virtue of birth weight (2,500 grams or less at birth)." Children in the second category are referred to as "Low Birth Weight" or LBW children. This differentiation is made because while the two can be linked, there are other factors besides prematurity which can result in a LBW baby. In 2016, **348** infants were reported to be born preterm, while **330** LBW's were reported during that same period.



Of the **348** deaths of infants born preterm, **206** were born at 25 weeks or less. *Very preterm* babies are usually born with severe health issues and are more unlikely to survive, **162** of these *very preterm* infants died within 24 hours of birth. The youngest premature infant ever known to have survived for an extended period was born at 21 weeks and five days. Prematurity was the direct cause of **198** of *very preterm* infant deaths, the rest died from congenital defects or birth trauma.

Eighty of the preterm infants were in the *moderately preterm* range of 26-32 weeks; **39** of these infants died within the first 24 hours. **Twenty-eight** lived longer than a week with **three** infants living three months or longer. **Forty-seven** of the *moderately preterm* infants died from causes directly related to prematurity, **26** were from congenital anomalies, and the rest died from various cardiovascular anomalies, infections and other perinatal conditions.

Of the Sixty-two deaths of infants born in the *late preterm* range of 33-36 weeks; 21 of these infants died within the first 24 hours; 32 lived more than a week, and 11 lived for three months or longer. Only **eight** of these deaths were directly related to prematurity, 34 were from congenital anomalies, and the rest died from cardiovascular anomalies, birth-related events, pneumonia or infections.



Babies born from multiple-birth pregnancies are more likely to be born small. **Sixteen** of the infants born at less than 500 grams were from multiple-birth pregnancies. The smallest baby ever known to have lived long enough to leave a hospital was 260 grams (8.6 ounces) and was born at 26 weeks gestation.

Maternal health issues, and use of drugs, alcohol or tobacco during pregnancy, are other factors that may cause children to be born premature or with low birth weights. **Fourteen** mothers had medical complications such as diabetes or preeclampsia, **one** admitted to smoking during pregnancy, **two** had heavy alcohol use, and **five** abused over-the-counter or prescription drugs.

Thirteen of the children who died from natural causes within the first year of life were known to have had no prenatal care. **Ten** of these children were both known to have been born before the 37th week of gestation and **six** were low birth weight.




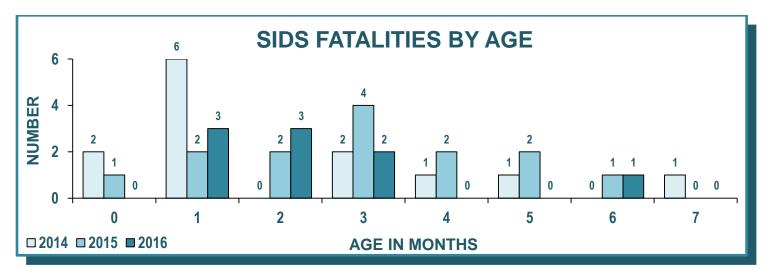


SUDDEN INFANT DEATH SYNDROME

In 2016, nine Missouri infant fatalities were classified as Sudden Infant Death Syndrome (SIDS).

The term SIDS describes the sudden unexpected deaths of infants under one year of age, typically during their sleep, which remain unexplained **after** thorough examination of the death scene, case investigation, complete autopsy, and review of medical and social histories. SIDS remains a diagnosis of exclusion; even though current research may be finding the mechanisms of SIDS. There are still no agreed upon pathological markers that distinguish SIDS from other causes of sudden unexpected infant death. There are no warning signs or symptoms. Nationally, 90% of infant fatalities classified as SIDS occur within the first six months of life, peaking at two to four months. While there are several known risk factors, the specific cause or causes of SIDS are not yet defined.





Current Research Findings and Theories

Studies show that while a child who dies of SIDS may look normal, many of them may have an underlying genetic abnormality which made them more susceptible. It is hoped that these findings will eventually lead to tests that can determine which children are at greatest risk.

MISSOURI CHILD FATALITY REVIEW PROGRAM 2016

Continued research, thorough investigations, along with child fatality review, allow for better identification of the intricate causes behind SIDS. Standardized and thorough data collection on sudden infant deaths, provided and entered into the NCFRP CDR system by local CFRP panels, enhance identification of risk factors, facilitation of risk reduction efforts and implementation of prevention best practices, which will have a greater impact in saving infant lives.

Other Risk Factors

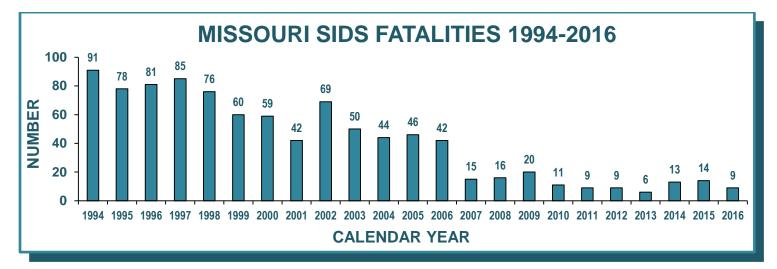
Other risk factors, many associated with the mother's health and behavior, place the infant at a significantly higher risk of sudden, unexpected infant death:

- Prematurity
- Low birth weight
- Less than 18 months between births
- Mother younger than 18
- Prenatal smoking
- Multiple births
- Late or no prenatal care
- Alcohol and substance use

Certain environmental stressors have been shown to be highly significant risk factors:

- Prone or side sleeping
- Soft sleep surfaces
- Loose bedding
- Sharing a sleep surface
- Overheating
- Exposure to tobacco smoke

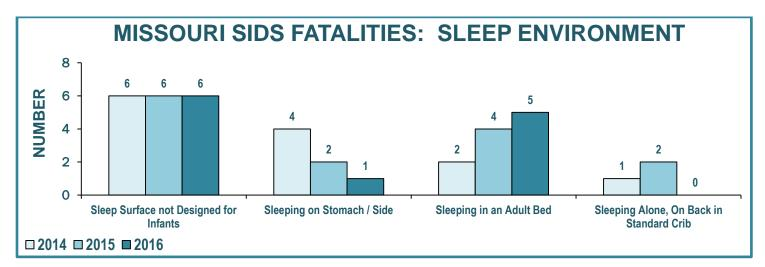
Environmental stressors are modifiable and the reduction of these risk factors through parent/caretaker education has great potential to save infant lives.



Many deaths attributed to SIDS each year, are found in potential high risk environments from which they are unable to extricate themselves, such as being on their stomachs, face down, or where their noses and mouths can become covered by soft bedding. Historically, unsafe sleep arrangements have occurred in a majority of sudden infant deaths diagnosed as SIDS, unintentional suffocation and cause undetermined. Unsafe sleep arrangements include any sleep surface not designed for infants, inappropriate bedding, sleeping with head or face covered, and sharing a sleep surface.

MISSOURI CHILD FATALITY REVIEW PROGRAM 2016

Of the **nine** sudden unexpected infant deaths reviewed by county CFRP panels and diagnosed as SIDS, **one** infant was listed as being placed in an "unknown sleeping position," possibly due to a lack of thorough scene investigation or the reluctance of caregivers to admit they may have placed the child in a compromising sleep position. Of the remaining infant deaths, sleep position was not reported in **three**; four were reported put to sleep on their backs, and **one** was on his stomach. Only **one** of the **nine** infants was sleeping in a standard crib or in a bassinet on a firm mattress. The safest place for an infant to sleep is in a standard crib with a fitted sheet, on his or her back, in a onesie, without soft bedding or toys of any kind. **None** of the infants, whose deaths were classified as SIDS, were known to be sleeping alone on their backs, in cribs.



SIDS fatalities are only a small portion of sleep-related infant deaths. In 2016, **96** infant deaths were determined by the county CFRP panels to be sleep-related, of which **eight** were diagnosed as SIDS, **two** as natural, **12** as undetermined manner and **74** as suffocation. In summary, **86** infant deaths (27% of all non-natural deaths – injury, homicide, suicide and both undetermined categories combined) may have been preventable, if safe sleep practices had been followed.

Prevention Recommendations

For parents and parents to be:

- Early prenatal care and recommended well-baby care should be encouraged.
- Avoid smoking during pregnancy. Create a smoke-free environment around the baby after birth.
- Parents and other caregivers should be informed about and follow safe sleep practices for infants, especially the fact that sleep surface sharing is hazardous.
- Mothers should be encouraged to breastfeed. Infants may be brought to bed for nursing, but should be returned to their own crib or bassinet when the parent is ready to return to sleep.

For professionals:

- All pediatric health care professionals should be knowledgeable about current recommendations for infant safe sleep, and when working with parents, talk about and model safe sleep practices.
- All child care professionals should be knowledgeable, practice and follow Missouri Department of Health and Senior Services, Daycare Licensing Administrative Rules for infant safe sleep.
- Law enforcement should utilize SUID forms in investigating sudden unexpected infant deaths, to ensure thorough investigations.

For community leaders and policy makers:

- Implement and support safe sleep campaigns and current safe sleep practices.
- Require safe sleep education for all licensed child care providers and encourage safe sleep
 education for all unlicensed child care providers. The American Academy of Pediatrics (AAP)
 offers a free "Reducing the Risk of SIDS in Child Care" online course. Instructions on how to
 access the course can be found at: <u>http://www.healthychildcare.org/sids.html#SIDSmodule</u>.
- Mandatory POST-approved child death scene investigation training for law enforcement.
- Standardize emergency medical services' policies on transportation of children showing obvious signs of being deceased from the scene of death. These actions make the death investigation more difficult and could prevent being able to give the family the answers they need as to why their child died.

For child fatality review panels:

- All sudden unexpected deaths of infants less than one year of age require a thorough investigation, autopsy by a child death pathologist and review by county CFRP panels.
- Encourage thorough scene investigations in all sudden unexpected infant deaths, with use of a death scene investigative checklist, which can be obtained either from STAT's website at: <u>https://dss.mo.gov/stat/forms.htm</u>, or a similar version can be found on the CDC website at: <u>http://www.cdc.gov/sids/SUIDRF.htm</u>.
- Ensure a thorough death scene investigation, complete autopsy, along with medical and social review of all available data and information pertaining to any sudden unexpected infant death, as these are of critical importance in providing services, identifying risk factors, developing prevention strategies and applying prevention best practices.

Safety Standards for Cribs

Consumer Product Safety Commission (CPSC) standards require that all cribs sold in the United States meet overall crib safety. These standards also apply to the resale of cribs, including garage and rummage sales, online auction sites or even donation to thrift stores. All unsafe cribs should be disassembled and thrown away.

- Traditional drop-side cribs cannot be made or sold; immobilizers and repair kits are not allowed.
- Wood slats must be made of stronger woods to prevent breakage.
- Crib hardware must have anti-loosening devices to keep them from coming loose or falling off.
- Mattress supports must be more durable.
- Safety testing must be more rigorous.

Something We Can Do: Safe Cribs For Missouri

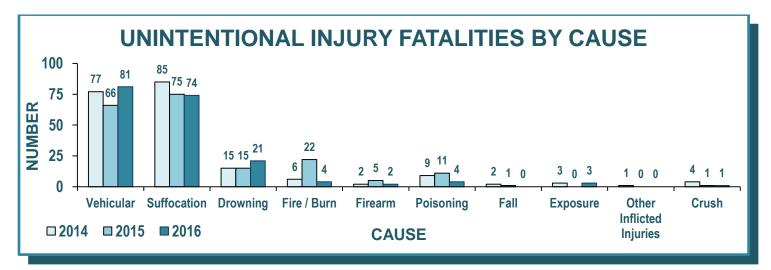
The safest place for an infant to sleep is alone, in a crib, on his or her back. The crib should be devoid of soft bedding to include bumper pads and pillows, and toys of any kind. Unfortunately, many parents have either not received this information, been instructed differently by family members or are unable to provide a safe crib for their infant.

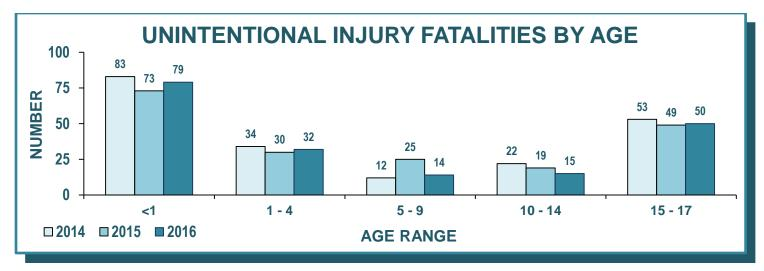
The *Safe Cribs for Missouri* program provides portable cribs and safe sleep education to low-income families who have no other resource for obtaining a crib. The program is administered by the Department of Health and Senior Services through federal funding from the Maternal Child Health Block Grant (Title V) and by the Children's Trust Fund and implemented through participating Local Public Health Agencies (LPHAs) that initiate referrals and provide safe sleep education to the families. For additional information about the Safe Cribs for Missouri program, contact **573-751-6185**.

UNINTENTIONAL INJURY FATALITIES

In 2016, there were 190 unintentional injuries fatalities among Missouri children

The leading causes of unintentional injuries are vehicular deaths at 81 suffocations at 74 and drowning at 21.





UNINTENTIONAL INJURY FATALITIES BY SEX AND RACE

SEX	2014	2015	2016	RACE	2014	2015	2016
Female	62	75	70	White	148	143	140
Male	142	121	120	Black	50	44	42
				American Indian	1	0	0
				Asian	1	4	5
				Pacific Islander	0	1	0
				Multi-Racial	4	4	3
, in the second s	204	196	190		204	196	190

Unintentional injury fatalities are most prevalent in the youngest and oldest age ranges. Children under one year of age are the most vulnerable, relying on the actions of others to keep them safe; while the older children often engage in risk taking behaviors, as they begin their transition to adulthood.

Unintentional Versus Accidental

The CFRP was implemented to more accurately identify the causes of child fatalities and strategies for how to prevent similar child deaths from occurring. While this seems rather straightforward, there still remains reluctance in some communities to review circumstances surrounding "tragic, unavoidable accidents." This is not just a Missouri phenomenon. The real problem rests in the word "accident." An accident is an unexpected occurrence which happens by chance...an event that is not amenable to planning or prediction; whereas, an injury is a definable, correctable event with specific, identifiable risks for occurrence. A better definition for "accident" is that it results from a risk that is poorly managed. Accidents, or rather unintentional injuries, do not just happen. They are caused by lack of knowledge, oversight and/or carelessness—a lack of proper training and realization that a risk exists.

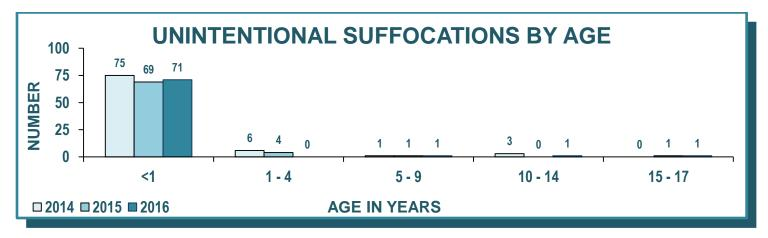
Leaving small children (less than six years of age) unsupervised around water or moving vehicles, and placing babies in unsafe sleeping environments are all ill-advised; yet, these actions resulted in the deaths of 92 children. Some people believe that vehicular crash deaths (a more appropriate term) cannot be prevented, but it is well known that appropriate road signage/maintenance, following laws, avoiding distractions, driver education, and correctly using seatbelts and child safety seats save lives. Of the 70 children who died while either driving or riding in a motor vehicle, 53 were known to be unrestrained at the time of the crash.



UNINTENTIONAL SUFFOCATION

In 2016, unintentional suffocation was the cause of 74 Missouri child fatalities.

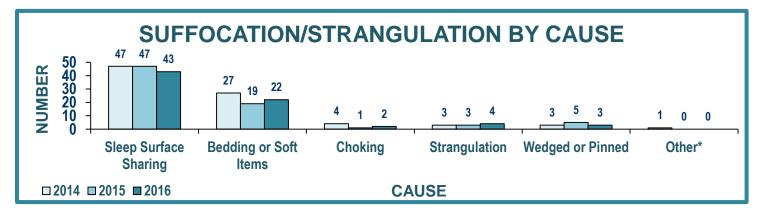
Deaths by unintentional suffocation are much more prevalent among children under one year of age than from any other age range. In 2016, 71 of the unintentional suffocation deaths of children were under one year of age.



The pattern of deaths by unintentional suffocation differs by age. Older children are typically injured from strangulation by hanging during play, while infant suffocation is often directly related to an unsafe sleep environment. Accidental suffocation and strangulation in bed is the leading cause of infant injury deaths. There are several possible mechanisms which can cause sleep-related suffocations in infants; i.e., suffocation by soft bedding, overlay, wedging, entrapment or strangulation.

		SUFFC		N BY SEX AND	D RACE		
	2014	2015	2016	RACE	2014	2015	2016
Female	33	31	27	White	54	55	49
Male	52	44	47	Black	26	16	21
				American Indian	1	0	0
				Pacific Islander	0	0	0
				Asian	1	0	1
				Multi-Racial	3	4	3
	85	75	74	· · · · · · · · · · · · · · · · · · ·	85	75	74

Twenty-two infants died due to soft bedding; **eight** were in their cribs with soft bedding and/or bumper pads; **two** were placed to sleep in bassinets with soft bedding; **four** were placed on adult beds with either pillows or comforters; **four** were placed in playpens with pillows or comforters; **one** was found face down into a leather sofa; **one** infant was placed on a pallet made from bassinette padding and comforter; and in **two** of the deaths the counties failed to state the exact locations of the deaths.



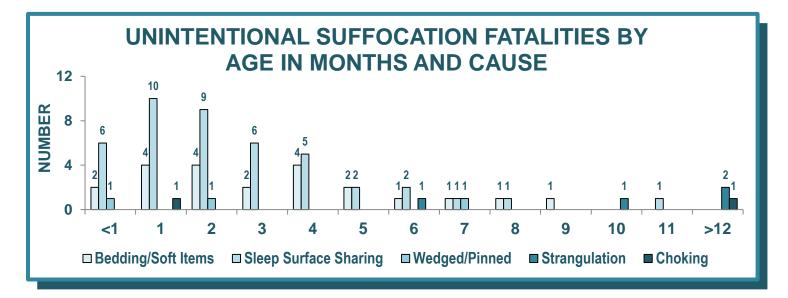
* In 2014, a five-month-old child pulled out a tracheotomy tube.

As infants get older and become more mobile, the risks of entanglement or wedging become more problematic. Wedging deaths most often occur between three to seven months, when infants have developed motor skills giving them the ability to move to corners of beds and cribs; yet, they do not have the muscle development or motor control to be able to extricate themselves from a wedged position. There were **three** wedging deaths, **one** infant became trapped between the mattress and the broken crib railing; **one** got trapped between mattress and the wall, and **one** got wedged into the straps of his car seat.

An **overlay** is a type of unintentional suffocation that occurs when an infant is sharing the same sleep surface with one or more persons (adults, other children or even pets) who either rollover on or entrap the infant, such as under an arm or leg. Suffocation due to overlay can be verified by one of the following means: 1) someone who was on the same sleep surface, admitting that they were overlying the infant when they awoke; or 2) the observations of another person.

To reduce the risk of unintentional suffocation deaths of infants, it is recommended that the infant sleep in the parents' room, but on a separate sleep surface (crib, bassinette or pack 'n play) close to the parents' bed. This arrangement not only decreases the risk of SIDS by as much as 50% and is safer than bed sharing or solitary sleeping (when the infant is in a separate room), but is also more likely to prevent suffocation, strangulation or entrapment, which may occur when the infant is sleeping in an adult bed. Furthermore, room sharing without bed sharing allows close proximity to the infant, which facilitates feeding, comforting and monitoring of the infant. Unfortunately, many Missouri parents continue to share a sleeping surface with their infants. Of the **71** infants under one year of age that died of unintentional suffocation, **43** were sharing a sleep surface with one of more individuals; **34** were sleeping in an adult bed; **six** were sleeping on sofas; **one** was sleeping on the floor with his mother; and **two** were sleeping in chairs with their fathers.

The Child Safety Protection Act bans any toy intended for use by children under three years of age that may pose a choking, aspiration or ingestion hazard and requires choking hazard warning labels on packaging for these items, when intended for use by children ages three to six years. To address strangulation hazards, the Consumer Product Safety Commission (CPSC) issued mandatory standards for various items such as cribs and window blinds, as well as voluntary guidelines for children's clothing to prevent strangling; i.e., from drawstrings of outerwear garments, such as jackets and hoodies.



There were **four** children who died from strangulation; **one** infant was left unattended in a car seat and became entangled in the seat belt, **one** young child accidentally hung herself in her bedroom closet, **one** child with a history or seizures became entangled in bedding, and **one** infant was put to sleep on a mattress on the floor and was found on the floor with folded chair on his neck.

Unintentional suffocation deaths in older children are often related to circumstances associated with choking, aspiration and/or strangulation.

Prevention Recommendations:

For parents:

- Remove drawstrings from younger children's clothing.
- Tie up or remove all cords for window covers.
- Buy only age-appropriate toys.
- Do not leave potentially hazardous items accessible around small children and infants; i.e., plastic bags, coins, marbles, game pieces and other small items that can be placed in the mouth.

For community leaders and policy makers:

• Support legislation that requires improved product design or removal of hazardous products from the market.

For professionals:

- Information about unintentional suffocation/strangulation hazards to young children, including unsafe and safe sleep practices, should be widely disseminated.
- Teach parents CPR and the Heimlich maneuver for infants and young children.

For child fatality review panels:

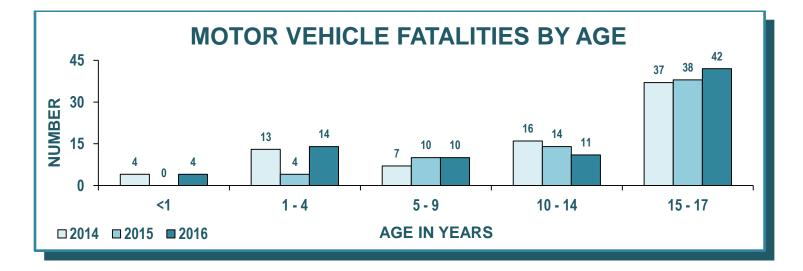
• Report any child death that appears to involve a product hazard to the Consumer Product Safety Commission (CPSC). The CPSC can also be accessed for product safety research assistance.

UNINTENTIONAL MOTOR VEHICLE FATALITIES

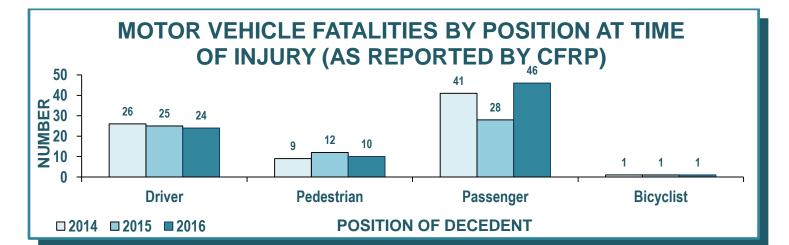
There were 81 unintentional vehicle fatalities in 2016.

- Sixty percent of the children who died from vehicle crashes were teenagers.
- Forty-nine percent of the teens who died from vehicle crashes were drivers, 43% were passengers, 6% were pedestrians and 2% were bicyclists.
- Sixty-five percent of the teens who died from vehicle crashes were male, 25% female. Eightyfour percent were white, 14% were black and 2% were Asian.
- Forty-seven percent of the teen drivers and passengers were known to be unrestrained at the time of the crash.

SEX	2014	2015	2016	RACE	2014	2015	2016
Female	18	22	32	White	60	48	65
Male	59	44	49	Black	16	15	14
				American Indian	0	0	0
				Pacific Islander	0	1	0
				Asian	0	2	2
				Multi-Racial	1	0	0
	77	66	81		77	66	81



For the past five years, unintentional vehicle crashes have been the second leading cause of injury deaths for children. Motor vehicle fatalities include drivers and passengers, pedestrians who are struck, bicyclists and occupants in any other form of transportation, including airplanes, trains and all-terrain vehicles. **Sixty-six** of the **81** unintentional motor vehicle deaths were reviewed by local CFRP panels.



ALCOHOL AND/OR OTHER DRUG USE					
DECEDENT DRIVING IMPAIRED	3	DRIVER OF OTHER VEHICLE IMPAIRED	4		
DRIVER OF CHILD'S VEHICLE IMPAIRED	5	NOT APPLICABLE	70		

TYPE OF VEHICLE				
CAR	44			
TRUCK	10			
ATV	5			
SUV	18			
VAN	2			
TRACTOR	1			
BICYCLE	1			

RESTRAINTS – LAP BELT	-
PRESENT, USED CORRECTLY	17
PRESENT, NOT USED	29
PRESENT, USED INCORRECTLY	1
NOT APPLICABLE	25
UNKNOWN	9

RESTRAINTS – CHILD SEAT				
NEEDED BUT NONE PRESENT	2			
PRESENT, USED CORRECTLY	5			
PRESENT, USED INCORRECTLY	1			
NOT APPLICABLE	68			
UNKNOWN	5			

LOCATION OF CRASH**					
HIGHWAY	31				
RURAL ROAD	26				
CITY STREET	8				
RESIDENTIAL STREET	8				
DRIVEWAY	4				
INTERSECTION	3				
OFF ROAD	3				
PARKING AREA	1				
SHOULDER	1				
RAILROAD TRACKS	2				
OTHER	3				
NOT ANSWERED	4				

RESTRAINT – HELMET USE			
NEEDED, NONE PRESENT	6		
NOT APPLICABLE	75		

RESTRAINTS – BOOSTER SEAT				
NEEDED BUT NONE PRESENT	2			
PRESENT, USED CORRECTLY	1			
PRESENT, USED INCORRECTLY	1			
NOT APPLICABLE	75			
UNKNOWN	2			

MISSOURI CHILD FATALITY REVIEW PROGRAM 2016

ROAD CONDITIONS*				
NORMAL	50	WET	1	
GRAVEL	12	UNKNOWN CONDITION	3	
ICE /SNOW	2	NOT ANSWERED	12	
FOG	1			

*In some cases, more than one condition was applicable.

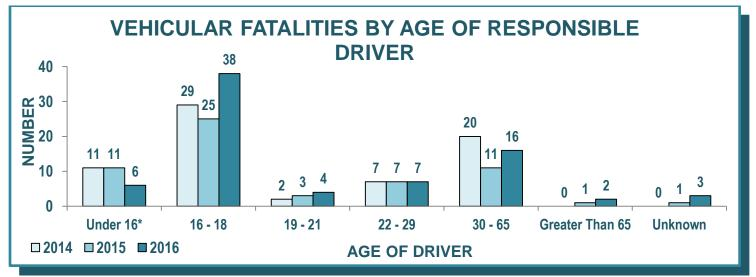
** In some cases, more than one location was applicable.

*** In some cases, there were multiple causes.

Most vehicle crashes occur due to the actions of one or more persons, be it recklessness, impaired driving, inattention or simply inexperience.

Of the **81** reported motor vehicle fatalities, the driver of the child's vehicle was responsible for **31** of the crashes; **26** were caused by the teen/child as driver (note this includes the operator of a bicycle); **21** were caused by the driver of another vehicle; and, **four** were unknown. **One** death was a pedestrian who, through his own actions, caused the accident which took his life.

As compared to other drivers, a higher proportion of teenagers are responsible for their fatal crashes because of their own driving errors. Of the **76** motor vehicle fatalities in which a driver was determined to be responsible for the accident, **48** were age 21 or less, of which **38** were between 16 and 18 years old and **6** were below 16 years of age.



* Includes drivers of bicycles, skateboards and ATV's, as well as underage and unlicensed drivers.

Driver and Passenger Fatalities

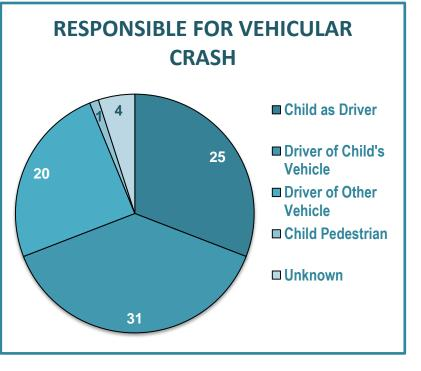
Of the **81** reported motor vehicle child fatalities in 2016, **70** involved drivers and passengers. Public education and child restraint laws have led to an increase in the use of child restraints; however, much work still needs to be done, as **24** of the **46** child passenger fatalities were known to be riding unrestrained. Fourteen of the **46** child passenger fatalities were under age five and **six** of those were known to be unrestrained. The most common reasons restrained children are killed are misuse of child safety seats and premature graduation to seatbelts. **One** child passenger fatality was incorrectly secured in a seat belt and **one** was in an improperly secured booster seat.

MISSOURI CHILD FATALITY REVIEW PROGRAM 2016

Of the **81** reported unintentional motor vehicle fatalities, **twelve** involved either a victim or a driver who was impaired. **Three** crashes involved teen drivers who were impaired. **Four** drunk drivers caused the death of **five** children in their own vehicles. **Two** drunk drivers killed **three** children when they struck the vehicles the children were riding in and **one** hit and killed a pedestrian.

In Missouri, the highest fatality rates are found among teenage drivers. Teenagers are involved in three times as many fatal crashes as other drivers due to inexperience and immaturity, along with greater risk exposure.

It takes time to master the skills needed to safely operate a motor vehicle. Because of



this, Missouri has a Graduated Driver's License law for new drivers. The law requires all first-time drivers ages 15 through 18 complete a period of driving with a licensed driver (instruction permit), and restricted driving (intermediate license), before getting a full driver license. The issuance of a permit ensures that a new driver gets at least 40 hours of supervised driving practice, before being allowed to drive on their own. The intermediate license restricts the number of teens that a new teen driver can have in their vehicle, as well as the hours of day they are allowed to drive.

There were **three** child fatalities in vehicle crashes that involved inclement weather and/or driving at unsafe speeds for road conditions. Educating teens on defensive driving to include how to drive in inclement weather or adverse road conditions; i.e., how to react to the vehicle skidding, sliding or hydroplaning; when to reduce speed, brake and/or let off the gas pedal when traveling on ice or snow covered bridges or roadways; or never driving through flooded roadways, etc., can save lives.

Distracted driving is any activity that takes a person's attention away from the task of driving, be it eating, changing radio station or texting. As texting requires visual, manual and cognitive attention from the driver, it is by far the most alarming distraction. According to distraction.gov, 71% of teens and young people say they have composed/sent text messages while driving, and 78% of teens and young adults say they have read one while driving. Currently, Missouri law bans all drivers, 21 and younger, from text messaging and commercial drivers from texting or using handheld cell phones while driving. Regulations alone cannot address teen driver safety. Graduated licensing for teen drivers and texting bans must be combined with education for both parents and teens about identified risks to teenage drivers, such as the dangers of underage drinking, speeding, inattention, distracted driving and low seatbelt use. Parents often believe their child would never participate in such foolish behaviors, but 47% of the high school participants in the 2015 Missouri Youth Risk Behavior Survey indicated that they had either text or emailed while driving within the past 30 days of taking the survey. Nineteen percent of the

either text or emailed while driving within the past 30 days of taking the survey. Nineteen percent of the participants admitted to riding with a driver who has been drinking, and 6.8% of them said that they had driven while drinking within the same timeframe.

Seatbelts are known to reduce the risk of fatal motor vehicle injury by as much as 45%. There were 40 teenagers, age 15-17, that died in motor vehicle crashes; 18 were passengers and 22 were drivers. Of these 40 teen driver and passenger deaths, 23 were known to be unrestrained at the time of the crash.

Pedestrian Fatalities

Ten motor vehicle fatalities involved child pedestrians. Of these children, **four** were between the ages of one and four; **two** were between the ages of five and nine; **two** were between the ages of 10 and 14; and **two** were between the ages of 15 and 17.

- Three children died when they were backed over in driveways and other parking areas. Unfortunately, this is not a rare occurrence as young children are at increased risk of pedestrian injury and death in driveways and other relatively protected areas, as it is harder for drivers of larger-sized vehicles such as SUV's and vans to see a small child either behind or in front of the vehicle.
- Young children are particularly vulnerable, because they are exposed to traffic threats that exceed their cognitive, developmental, behavioral, physical and sensory abilities. Also, parents often overestimate their children's pedestrian skills. Children are impulsive and have difficulty judging speed, spatial relations and distance. One child ran out in front of moving vehicles.
- Practical, skills-based pedestrian safety training efforts have demonstrated improvements in children's traffic behavior. Environmental modifications are also effective at reducing trafficrelated pedestrian incidents.

While young children are vulnerable to pedestrian accidents due to their inexperience, teens are vulnerable due to their impulsiveness and risk-taking behavior. Teens are especially in danger if they are in groups, or if they have been consuming alcohol. Three teenagers were killed in pedestrian accidents. One of them was killed while crossing the highway, and two were struck by hit and run drivers.

Bicycle-Related Fatalities

By definition, motor vehicle fatalities include bicycle-related injuries that occur when children are either struck by a motor vehicle or other circumstance. Of the **81** reported motor vehicle fatalities, **one** was a bicyclist.

Bicycles are associated with more childhood injuries than any other consumer product. Head injury is the leading cause of death in bicycle crashes and is the most important determinant of bicycle-related death and permanent disability. Evidence has shown that the single most effective safety device available to reduce head injury and death from bicycle crashes is a helmet. In the event of a crash, wearing a bicycle helmet reduces the risk of head injury by as much as 85% and the risk of brain injury by as much as 88%.

In comparison with younger children, children ages 10 to 14 are at greater risk for traumatic brain injury from a bicycle-related crash, most likely because helmet use declines as children age. According to 2015 Missouri Youth Risk Behavior Survey, among students that rode a bicycle in the past 12 months, 51.7% of middle school students and 85.7% of high school students never or rarely wore a bicycle helmet.

More than 80% of bicycle-related deaths are directly connected to the bicyclist's actions. Such actions as riding into a street without stopping, turning left or swerving into traffic that is coming from behind, running a stop sign and riding against the flow of traffic are all too common, and are often fatal. Children should be taught the rules of the road and to obey all traffic laws.

All-Terrain Vehicle Fatalities

Five of the **81** reported motor vehicle fatalities, involved all-terrain vehicles (ATVs). ATVs are designed for off-road use on a variety of terrains. By the nature of their design, ATVs can be unstable due to their high center of gravity, inadequate suspension system, no rear-wheel differential, and of further hazard due to their weight and ability to reach higher speeds. Most injuries associated with ATVs occur when the driver loses control, the vehicle rolls over or there is a collision with a fixed object. The driver or passenger is either pinned beneath the ATV or thrown off. Head injuries account for most of the deaths. None of the five ATV-related child fatalities were known to have been wearing helmets, three of them died from head trauma, one died from compression and one from blunt force trauma

Alcohol makes the coordination needed for operating an ATV even harder. **One** toddler died when the intoxicated driver lost control of the ATV they were on and rolled the vehicle. The vehicle landed on the driver and child.

It is recognized by many safety organizations that children do not have the cognitive and physical abilities to drive or ride these vehicles safely. Missouri requires that all children under the age of 18 wear helmets when riding on an ATV; no one under 16 operates an ATV unless on a parent's land or accompanied by a parent; and passengers may not be carried with the only exceptions being for agricultural purposes and ATVs designed to carry more than one person. All five of the child ATV deaths were involved in events that were in violation of these laws.

MISSOURI MOTOR VEHICLE FATALITIES 2006 - 2016						
Year	Child Fatalities	Total Fatalities	Percentage of Total Fatalities			
2006	133	1096	12.14%			
2007	105	992	10.58%			
2008	99	960	10.31%			
2009	80	878	9.11%			
2010	58	821	7.06%			
2011	85	786	10.81%			
2012	72	826	8.72%			
2013	77	757	10.17%			
2014	83	766	10.84%			
2015	70	853	8.21%			
2016	81	931	8.70%			

Trends in Vehicular Fatalities

Decades of motor vehicle safety prevention efforts are making a positive difference in the number of deaths on Missouri roads. Since 2006, the annual number of overall vehicular fatalities in Missouri has dropped 15%. In comparison, the number of child fatalities from vehicle crashes have dropped 39%, meaning that not only have the overall numbers declined, but also the percentage of children, age 17 and under, who died from vehicle crashes has also significantly decreased.

There are many safety and prevention factors that have played a part in this reduction, to include, but not limited to, improved passive safety systems in vehicles such as airbags and crumple zones; active technologies such as electronic stability control and sensor systems; child safety restraint equipment; traffic safety prevention programs and active law enforcement efforts.

Prevention Recommendations:

For parents:

- Children 12 years old and younger should always ride appropriately restrained in the back seat of all passenger vehicles, particularly vehicles with airbags.
- Children under eight should ride in a booster seat, unless they are 80 pounds or 4'9" tall.
- Children should always wear a helmet when participating in any wheeled activities, including bicycles, skateboards, inline skates, scooters, ATVs, etc.
- Never allow children under 12 years of age to cross streets alone.
- Always model and teach proper pedestrian behavior.
- Children under 16 years of age should never ride or operate ATVs of any size, including youthsized ATVs.
- Never leave children alone in a motor vehicle, even when they are asleep or restrained.
- Each person riding on a personal watercraft (PWC) must wear a US Coast Guard-approved Type I, II, III, or V Personal Flotation Device (PFD).
- Never leave young children unsupervised in or around vehicles, especially if they are moving.

For community leaders and policy makers:

- Community leaders should encourage enforcement of existing child restraint laws.
- Missouri lawmakers should strengthen child restraint laws by mandating the following:
 - Include children four to 15 years of age in the child restraint law; thereby, making restraint use in the age group subject to primary enforcement.
 - Raise the penalty for violation of child restraint laws to at least \$100 and one driver's license point.
 - Remove the provision of the vehicle equipment regulations that states, if there are not enough safety belts for all passengers, they are not in violation for failure to use.

For professionals:

- Facilitate and implement programs that provide hands on education to parents and other family members on appropriate restraint of children in motor vehicles; i.e., child safety seat check-up events.
- Facilitate and implement child traffic and water safety programs.
- Facilitate and implement programs that educate parents on helmet use, instructions on fitting helmets properly and events that provide check-ups and helmets at little or no cost.
- Facilitate and implement programs to educate teens on adverse driving conditions to include inclement weather.
- Train and make available trained public safety staff (i.e., law enforcement and firemen) that, when requested by concerned citizens, can check to determine if child safety seats are properly installed and secure.

For child fatality review panels:

- Review <u>all</u> vehicle-related deaths to identify and address prevention messages for your community.
- Address appropriate concerns related to signage, visibility and/or roadway maintenance.
- Ensure that speed limits and laws that prohibit driving while intoxicated, along with other traffic safety laws, are strictly enforced.

Keeping Children Safe In and Around Motor Vehicles

Attention concerning child safety and motor vehicles has focused largely on protecting children as they ride in and on vehicles of all kinds, primarily motor vehicles on public roads. The Missouri CFRP reviews and collects data on motor vehicle fatalities among children as passengers, drivers, pedestrians and bicyclists. However, children who are unsupervised in or around motor vehicles that are not in traffic are at an increased risk for injury and death, whether it be heatstroke from being left in vehicles, back overs or vehicles being accidentally put into gear.

Education campaigns aimed at parents and caregivers, should communicate ensuring adequate supervision when children are playing in areas near parked motor vehicles; never leaving children alone in an motor vehicle, even when they are asleep or restrained; and keeping motor vehicles locked in a garage or driveway, and keeping keys out of children's reach.



The Children's Trust Fund points out that a child left alone in an automobile is a potential tragedy that can be prevented. For additional information, or to order education materials, contact the Children's Trust Fund at 573-751- 5147 or visit www.ctf4kids.org.

UNINTENTIONAL FIRE/BURN FATALITIES

In 2016, four Missouri children died of unintentional fire/burn injuries.

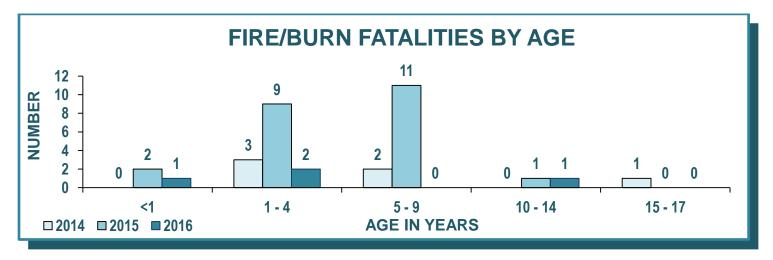
- Twenty-five percent of the children who died in a fire lived in rural areas.
- Fifty percent of the children died from fires started by heating stoves or space heaters, 25% from electrical wiring issues, and in 25%, the fires were started from gasoline fumes.
- Children five and under made up 75% of the fire deaths.
- Seventy-five percent of structures that burned were rentals, of those none of them had working smoke detectors.
- In all fire/burn fatalities, the children died from smoke inhalation.

Nationally, fires and burns were the third leading cause of unintentional death among children one to nine years of age, and fourth among both children less than one and ages 10-14. Children ages one to four were at much higher risk than any other age group in children.

Two out of three times when a child is injured or dies from a residential fire, a smoke detector is either not working or not present. Having a working smoke detector is very important in reducing the chance of dying in a fire by nearly half.

Fire/Burn Fatalities Among Children

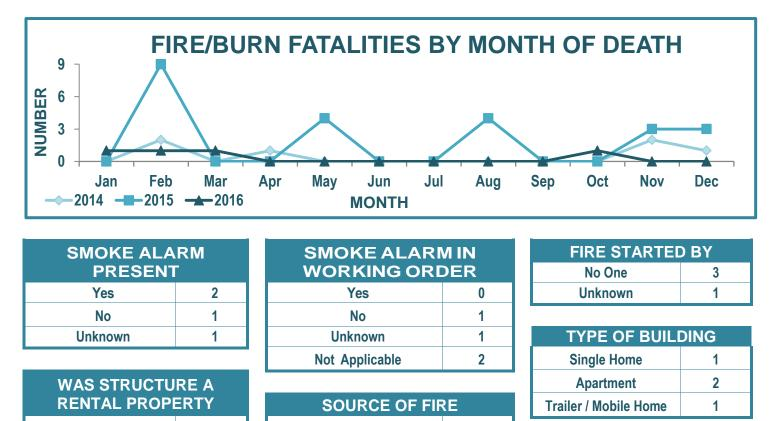
In 2016, there were **four** child fire/burn deaths. Male children are generally at greater risk of death than females. All **four** of the fire/burn fatalities were male. **Three** of the fire/burn fatalities, were age four or younger. Young children have a less acute sense of danger or understanding of how to quickly and properly react to a fire or life-threatening burn situation. It is often more instinctual for a child to "hide" from a fire, than try to escape. They are also less physically able to tolerate toxic combustion, rendering them more susceptible to fire-related asphyxiation. Additionally, younger children have thinner skin, causing them to be more susceptible to severe burns and scalding at lower temperatures, than what would still be considered tolerable by many adults.



SEX	2014	2015	2016	RACE	2014	2015	2016
Female	1	13	0	White	4	17	2
Male	5	10	4	Black	2	6	2
				American Indian	0	0	0
				Pacific Islander	0	0	0
				Asian	0	0	0
				Multi-Racial	0	0	0
	6	23	4		6	23	4

Children from low-income families are at greater risk for fire-related death and injury, due to factors such as a lack of working smoke detectors, substandard housing, use of alternative heating sources and economic constraints on providing adequate adult supervision. Children living in rural areas have a dramatically higher risk of dying in a residential fire, primarily due to the types of winter heating used. Death rates in rural communities are more than twice the rates in large cities, and more than three times higher than rates in large towns and small cities. **One** of the **four** fire deaths were in rural areas.

Of the fatal fires reviewed, only **two** were indicated to have smoke detectors and neither of them were known to have been working. Organizations and fire departments that promote residential fire safety and burn prevention have also played a role in reducing the death rate from fire and burn injury.



Cooking Stove

Space Heaters

Gasoline

Electrical

1

1

1

1

MULTIPLE FIRE DEATHS				
Yes	0			
No	4			

Yes

No

Unknown

3

0

0

Prevention Recommendations

For parents:

- Young children require vigilant supervision.
- Keep matches, gasoline, lighters and all other flammable materials locked away and out of children's reach.
- Install smoke detectors on every level and in every sleeping area. Test them once a month and replace the batteries at least once a year.
- Plan and practice fire escape routes from each room of your home and identify an outside meeting place. Practicing an escape plan may help children who become frightened and confused in a fire to escape to safety.

For community leaders and policy makers:

- Enact laws that require smoke detectors in new and existing housing, and make landlords responsible for ensuring that rental properties have working smoke detectors.
- Enforce building codes and conduct inspections.

For professionals:

- Smoke detector giveaway programs implemented in communities have proven useful when highrisk areas are targeted.
- Implement a multi-faceted community campaign to prevent burn injuries, targeting a well-defined population with a very specific message.

For Child Fatality Review Panels:

• When reviewing a child death resulting from a residential fire, determine if the local building code requires smoke detectors in the residence, and if a working smoke detector was present in the home. Use that information to develop an action plan; i.e., work to establish or change building codes or pursue prosecution, if negligence or lack of appropriate supervision occurred.

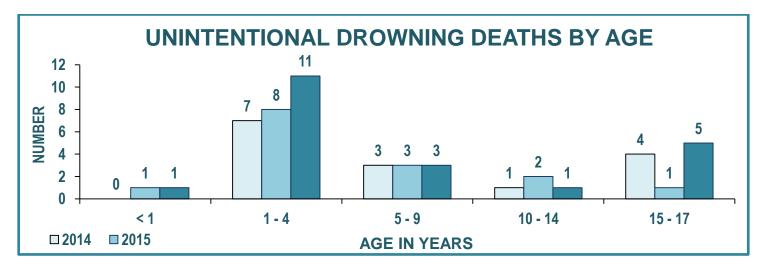


UNINTENTIONAL DROWNINGS

In 2016, 21 children drowned in Missouri.

- Fifty-seven percent of the children who died from drowning were age five and under.
- Sixty-six percent of these children were unsupervised at the time of the incident which caused their death. The rest were poorly supervised.
- In 42% of these drownings, there were no barriers between the child and the place they drowned.
- Eight children died in pools or spas; nine in lakes, rivers and ponds; two in bathtubs, one in a mop bucket and one in a livestock watering tank.

Drowning is the 3rd leading cause of unintentional injury death worldwide, accounting for 7% of all injury-related deaths. Of the 21 children who drowned, twelve were age four and under, four were ages five to 14, and five were 15-17.



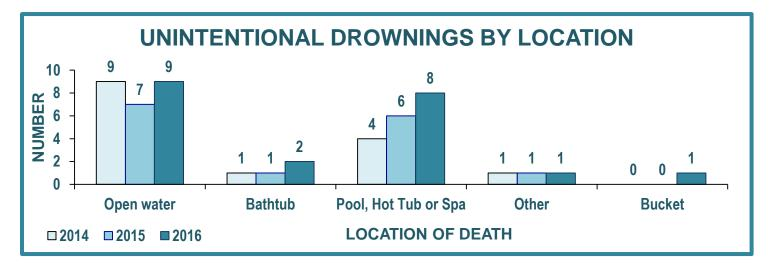
	DROWNING FATALITIES BY SEX AND RACE						
SEX	2014	2015	2016	RACE	2014	2015	2016
Female	2	8	7	White	13	11	17
Male	13	7	14	Black	2	2	2
				American Indian	0	0	0
				Pacific Islander	0	0	0
				Asian	0	1	2
				Multi-Racial	0	1	0
<u>'</u>	15	15	21		15	15	21

Most drownings among infants under the age of one occur in bathtubs, while most drownings among children ages one to four occur at pools. Young children can drown in as little as one inch of water; therefore, they are at risk of drowning in wading pools, bath and hot tubs, buckets, and toilets. The head of an infant or toddler is disproportionately large and heavy, representing approximately 20% of the total body weight, making them top-heavy and unable to escape when head-first in a toilet or bucket.

Older children are more likely to drown in open water locations such as creeks, lakes and rivers. Of the **21** children who drowned, **eight** occurred in swimming pools, hot tubs or spas, **nine** occurred in open water locations, **two** occurred in bathtubs, **one** occurred in a bucket and **one** occurred in an "other" location (livestock watering tank).

A drowning can occur quickly and silently in a matter of seconds, and typically occurs when a child is left unattended or there is a brief lapse in supervision. The belief that a drowning victim will make lots of noise while thrashing around in the water, before drowning, is not accurate. So experts say just being in the area, reading a book or a tablet is not enough. Adult supervision needs to be actively looking and listening at all times.

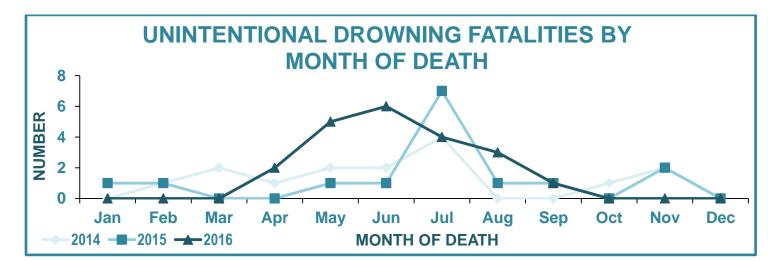
Even good swimmers can drown. A cramp, an injury, or even swallowing water the wrong way when a wave hits someone in the face can cause them to flounder and go under; which is why it is recommended that Coast Guard approved flotation devices such as life vests/jackets be worn when swimming and never swim alone.



Drowning Fatalities among Children

Use of a snug-fitting, age appropriate Coast Guard approved personal flotation device (PFD) such as a life vest/jacket, is well-established as an effective means to prevent drowning deaths. Type IV PFDs such as ring life buoys or buoyant cushions are for emergency rescues only, and are not acceptable as PFDs for children, especially under the age of seven. Of the drownings investigated and reported by the Missouri State Highway Patrol and data collected from CFRP panels, **none** of the children who drowned were wearing a PFD.

With the abundance of water recreation areas within the state, warm weather months of May, June, July and August are peak months for drowning in pools and open water.



Prevention Recommendations

For parents:

- Never leave a child unsupervised, even for a minute, in or around water in the home or outdoors.
- Enroll children in swimming classes and water safety courses.
- For families with residential swimming pools, install all-sided pool fencing with self-closing and self-latching gates. The fence should be at least four feet tall and completely separates the pool from the house and play area of the yard.
- Keep children off of frozen ponds and lakes, unless they have been inspected by a knowledgeable adult as to the status of the ice and are under direct adult supervision.
- Ensure that children always wear appropriate U.S. Coast Guard approved personal flotation devices (life vest/jacket) when near or around open water locations.
- Learn CPR.

For community leaders and policy makers:

- Enact and enforce pool fencing ordinances.
- Enforce existing regulations regarding the use of personal flotation devices when boating (and swimming) in open water areas.

For professionals:

- Parents as well as children should receive water safety education, to include discussion of inhome water hazards to children (including buckets, toilets, etc.) and the importance of vigilant supervision.
- Facilitate CPR training for parents of small children.

For child fatality review panels:

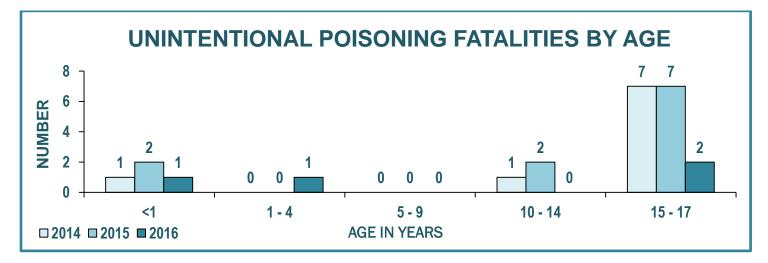
• Promote public education about drowning hazards to children and strategies to prevent drowning.

UNINTENTIONAL POISONINGS

In 2016, four children died of unintentional poisoning.

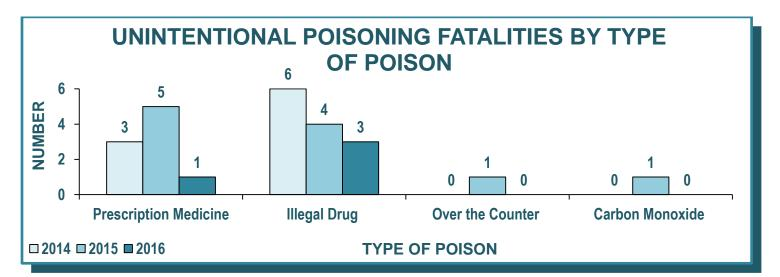
- All of the teens who died of unintentional overdoses had a prior history of substance use.
 - Half had stressors in their lives such as school or legal problems, or were victims of abuse and/or neglect.
 - $\circ~$ All were white and fifty percent were male.
 - All died of overdoses of intoxicants (both legal and illegal).
 - Fifty percent were Medicaid eligible.

A poison is a substance that is harmful to the body when ingested, inhaled, injected or absorbed through the skin. Children are at risk of poisoning from household and personal care products, medications, vitamins, indoor plants, lead and carbon monoxide.



SEX	2014	2015	2016	RACE	2014	2015	2016
Female	4	1	1	White	7	8	3
Male	8	10	3	Black American Indian Pacific Islander Asian Multi-Racial	2	3	1
	9	11	4		9	11	4

Death rates from poisoning overall have decreased, but the percentage of deaths due to medications has increased. In children under age five, unintentional medication overdoses are caused by unsupervised accidental ingestion. One child under age five died from drinking his grandmother's methadone.



Illicit drug use typically starts within the junior high school ages and increases through high school age. By the time students are seniors, the rate of illicit drug use has climbed to almost 25%. The pattern for alcohol use is similar and by the time students are seniors, the rate of alcohol use has reached an alarming 50%. Research tells us that the brain is still developing during adolescence, particularly in those areas that control decision making. As these are vulnerable years for children, parents and other adults need to be not only familiar with, but also watch out for warning signs of drug and/or alcohol use, so they can provide intervention that not only addresses addiction, but can also save the child's wellbeing and/or life.

Two teens died of unintentional poisoning in 2016, **one** died from a mix of illegal drugs, and **one** died from a prescription medication. **Three** of the **four** children who died from poisoning, died from heroin, methadone, cocaine and/or methamphetamine.

Missouri is currently working on joining the other 49 states in keeping a statewide prescription drug database. This type of database helps identify people who acquire excess prescriptions for addictive painkillers and tranquilizers, as well as the physicians who overprescribe them. These monitoring systems track opioid painkillers (such as oxycodone and hydrocodone) and tranquilizers (such as Xanax and Valium). **One** of the **four** children who died of accidental poisoning in Missouri died from one of these types of drugs.

The Missouri Poison Center is an informational resource and provides statewide service 24-hours a day, 7-days a week, professionally staffed by nurses, pharmacists and physicians who are prepared to assist with exposures in all age groups. It is free service to the public and can be accessed, either on the internet at http://www.cardinalglennon.com/Pages/missouri-poison-center.aspx, or toll free at 1-800-222-1222.

Prevention Recommendations

For parents:

- Educate themselves and their teens about risks associated with abuse of prescription and overthe-counter drugs.
- Follow prescription medication directions carefully.
- Properly discard old or unused medications. Many pharmacies participate in a program to help safely dispose of unwanted medications. A list can be found at <u>www.disposemymeds.org</u>.Utilize recommended in-home disposal processes, <u>http://dnr.mo.gov/pubs/pub2291.pdf</u>.

• Keep all medications where they are not readily accessible by children. Keep contact information for Poison Control (1-800-222-1222) and emergency services readily available.

For community leaders and policy makers:

- Advocate for mandatory child-resistant packaging on all hazardous drugs and household products.
- Pass and enforce laws, ordinances or regulations for carbon monoxide detector use.
- Create programs to assist pregnant women in getting off the drugs before they harm their child.
- Pass legislation to create a database to track the sales and prescriptions of the most commonly abused drugs, and mandate that doctors and pharmacists enter all prescriptions into this database. Also, require that all prescribers conduct the patient prescription history before prescribing additional medications.

For professionals:

- Increase public education about the hazards to children regarding prescription and over-thecounter medications.
- Reduce the number of hazardous prescriptions available to children by monitoring the number and/or amount of painkillers being prescribed.
- Make sure that all patients have information on the proper disposal of unneeded medications.

For child fatality review panels:

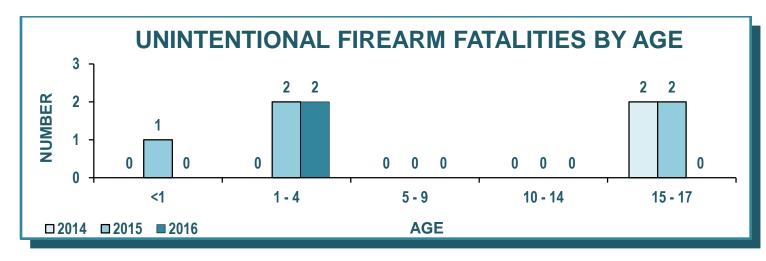
- Promote public education about the hazards of prescription and over-the-counter medications.
- Promote public education on proper disposal of unused or unneeded prescription medication.



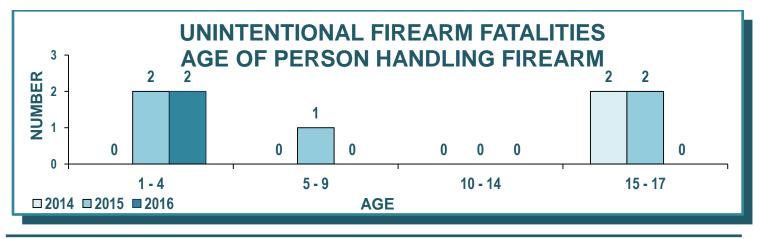
UNINTENTIONAL FIREARM FATALITIES

In 2016, two Missouri children died of unintentional firearm injuries.

- In 2016, the unintentional firearm deaths happened to children three years of age or younger.
- In all of the deaths, a loaded handgun was left where the child could easily find it; i.e. under a pillow, and on top of a cabinet.
- In one death, the child found the gun and shot themselves; in one, the child's five-year-old sibling found the gun and shot the child while playing with the gun.



FIREARM FATALITIES BY SEX AND RACE											
SEX	2014	2015	2016	RACE	2014	2015	2016				
Female	0	2	1	White	2	3	0				
Male	2	3	1	Black	0	2	2				
				American Indian	0	0	0				
				Pacific Islander	0	0	0				
				Asian	0	0	0				
				Multi-Racial	0	0	0				
	2	5	2		2	5	2				



Both of the unintentional firearm deaths among children involved a handgun that was owned by family or frequent visitors to the home, and were stored loaded and unsecured.

Parents need to store their guns safely, preferably unloaded and inaccessible to children.

- Most unintentional childhood firearm deaths involve guns kept in the home that have been left loaded, safety off and accessible to children.
- Unintentional firearm deaths among children most often occur when children are unsupervised and out of school.

Many parents have unrealistic expectations of their children's capabilities and behavior around guns:

- Nearly two-thirds of parents with school-age children believe that the firearm(s) in the home are safe from their children. Even many younger children know where the gun is kept.
- Few children, age eight or younger, can reliably distinguish between real and toy guns, or fully understand the consequences of their actions.
- Many children who found and handled a gun, or pulled the trigger, reported having some previous type of firearm safety instruction.
- It is estimated that safety devices such as gun locks and load indicators, prevent more than 30% of all unintentional firearm deaths.
- Toy guns must conform to marking requirements under the U.S. Department of Commerce regulation.

Prevention Recommendations

For parents:

- Parents who own guns should always store firearms unloaded and locked up, with ammunition locked in a separate location, out of children's reach, use gun locks, load indicators and other safety devices on all firearms.
- All parents should teach children never to touch a gun and tell an adult, if they find one.
- Parents should enroll children 11-years old or older, in hunter safety and/or firearms educational courses.

For community leaders and policy makers:

- Enact laws outlining owner liability for harm to others, caused by firearms.
- Enact and enforce laws requiring that new handguns be designed to minimize the likelihood of discharge by children.
- Enforce laws and ordinances that restrict access to and decrease availability of guns.

For professionals:

• Implement gun safety education. It is important to include public education about the hazards of firearms, as one component of an overall effort to reduce the incidence of firearm injuries and deaths.

For Child Fatality Review Panels:

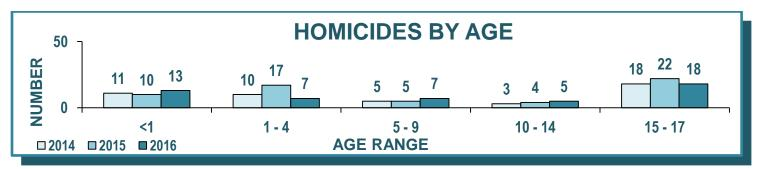
• In all cases of firearm deaths involving children, ensure that every effort is made to determine the source of the gun, circumstances of the event, consider the responsibility of the gun owner in the incident and promote firearm safety within the local community.

HOMICIDES

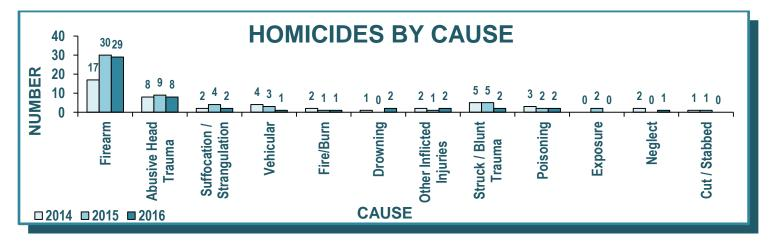
In 2016, homicide was listed as the death certificate manner of death for 50 Missouri children.

Fatal Child Abuse and Neglect: Child death resulting directly from inflicted physical injury and/or grossly negligent treatment by a parent or caretaker, regardless of motive or intent. This includes, but is not limited to, children whose deaths were reported as homicide by death certificate. A total of 77 children were identified by CFRP panels, as victims of Fatal Child Abuse and/or Neglect; of those, 28 were reported by death certificate as Homicide, with 20 being considered "Child Abuse."

Other Homicides: Child death in which the perpetrator was not in charge of the child, was engaged in criminal or negligent behavior, and the child may or may not have been the intended victim. These homicides include teen violence and events such as motor vehicle deaths involving drugs and/or alcohol. There were **30** such fatalities. Of those, the CFRP panels identified nine child deaths in which parental negligence was a contributing factor.



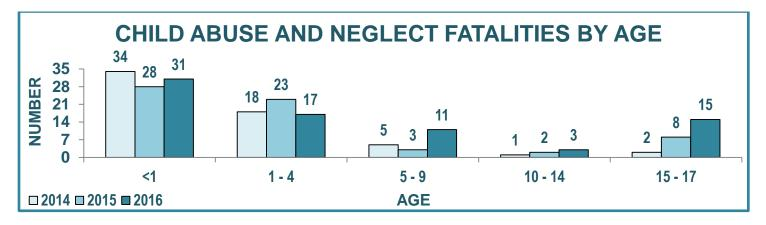
HOMICIDES BY SEX AND RACE											
SEX	2014	2015	2016	RACE	2014	2015	2016				
Female	19	20	12	White	23	29	20				
Male	28	38	38	Black	21	26	27				
				American Indian	0	0	0				
				Pacific Islander	0	0	0				
				Asian	0	0	0				
				Multi-Racial	3	3	3				
	47	58	50		47	58	50				

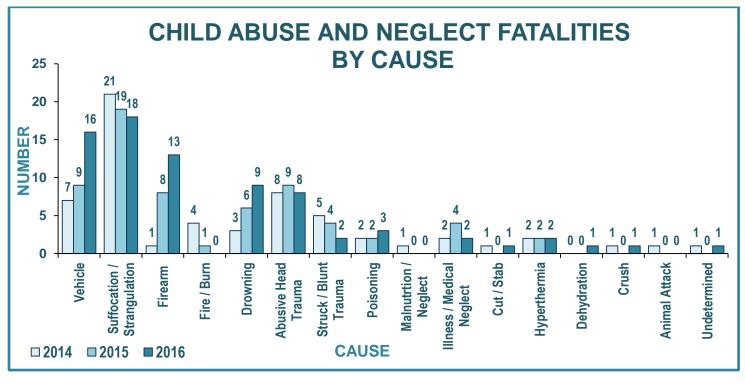


FATAL CHILD ABUSE AND NEGLECT

In 2016, 77 Missouri children were victims of Fatal Child Abuse and Neglect, of which, 28 were reported as homicide by death certificate.

SEX	2014	2015	2016	RACE	2014	2015	2016
Female	36	25	25	White	35	33	42
Male	24	39	52	Black	22	26	32
				American Indian	0	0	0
				Pacific Islander	0	0	0
				Asian	0	0	0
				Multi-Racial	3	5	3





Child fatalities are the most tragic consequences of child abuse and neglect. It is well documented that child abuse and neglect fatalities have been under-reported, both nationally and in Missouri. Properly organized and functioning child fatality review systems have improved the accuracy of child death reporting.

There are three entities within state government responsible for child fatality information: the Department of Health and Senior Services' Bureau of Vital Statistics, the Department of Social Services, Children's Division and the CFRP. All three exchange and match child fatality data in order to ensure accuracy throughout the systems. However, the Bureau of Vital Statistics, Children's Division and the CFRP serve very different functions and, therefore, different classifications and timing periods apply, when child fatality data is reported.

Vital Statistics and Death Certificate Information

A death certificate is issued to serve as legal documentation that a specific individual has died, but not as legal proof of the cause of death. It also provides information for mortality statistics that may be used to assess the state's heath, causes of morbidity and mortality, and developing priorities for funding and programs that involve public health and safety issues.

Death certificate information is widely recognized as an inadequate single source for identification of child abuse and neglect deaths, due to inadequate scene investigation or lack of autopsy, inadequate investigation by law enforcement or child protection, misdiagnosis by a physician, or coroner determination of cause. Child abuse and neglect fatalities often mimic illness and accidents, and neglect deaths are particularly difficult to identify, because negligent treatment often results in illness and infection that can be attributed to natural causes.

Children's Division: Child Abuse/Neglect Fatalities

The Department of Social Services, Children's Division is the hub of Missouri's child protection community. The Children's Division provides a multi-response system for addressing each report of child abuse and neglect received by the Child Abuse/Neglect Hotline Unit (CANHU). Their responsibilities are limited to reports that meet the legal definition of child abuse and neglect, stipulated in RSMo. 210.110, for children under the age of 18 for whom the perpetrator has care, custody and control.

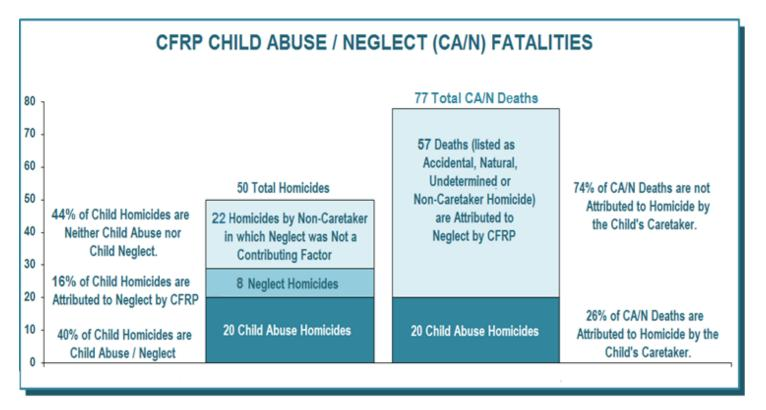
Since 2000, all child deaths are to be reported to the CANHU and by statute, are specifically mandated to be brought to the attention of the division by the coroner or medical examiner. A fatality report is taken and, when appropriate, the report is accepted for investigation of child abuse and neglect by the division, who is also responsible for protecting any other children in the household, to include removal by order of the court, if applicable, until the investigation is complete and their safety can be assured. The CFRP is also immediately notified by the Children's Division Central Registry Unit of all reported fatalities.

Investigations are classified as *preponderance of evidence child abuse and neglect*, when there is sufficient evidence to prove that a child who died was abused or neglected, or when the finding is court-adjudicated. An example would be an unsupervised toddler who was run over in the driveway of her home. That death would be included as a pedestrian fatality in this CFRP Annual Report, with Inadequate Care as a contributing factor. In incidents, Children's Division may determine that there was a *preponderance of evidence* to believe that this child was the victim of neglect, specifically lack of supervision.

Missouri Child Fatality Review Program: Fatal Child Abuse and Neglect

Child fatalities represent the extreme of all issues that have a negative impact on children. Over the years, research discovered that many fatal child injury cases were inadequately investigated as many children were not only dying from common household hazards due to inadequate supervision, but also from undetected fatal abuse and neglect misclassified as natural deaths, accidents or suicides. Additionally, information necessary for a thorough investigation of a child death was distributed among agencies, which could not share records. In 1992, Missouri initiated a comprehensive, statewide CFRP which has resulted in better investigations, more timely communication, improved coordination of provision of services and prevention efforts, training and technical assistance, and standardized data collection that allows us to understand much more about how our children die, the circumstances in which they die and who, if anyone, may be responsible.

The CFRP defines fatal abuse and neglect as child deaths resulting directly from inflicted physical injury and/or grossly negligent treatment by a parent or caretaker, regardless of motive or intent. This number includes, but is no longer limited to, children whose deaths were reported as homicide by death certificate; their death certificate *manner of death* may include natural, accident or undetermined.

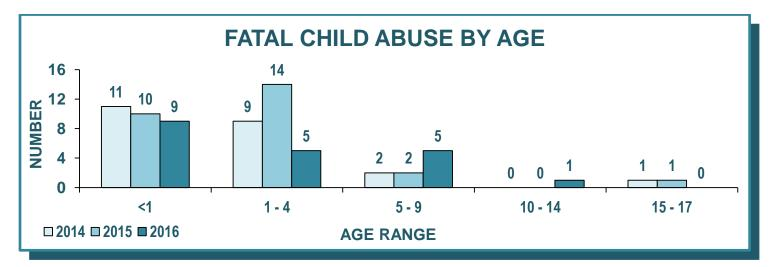


FATAL CHILD ABUSE: INFLICTED INJURY

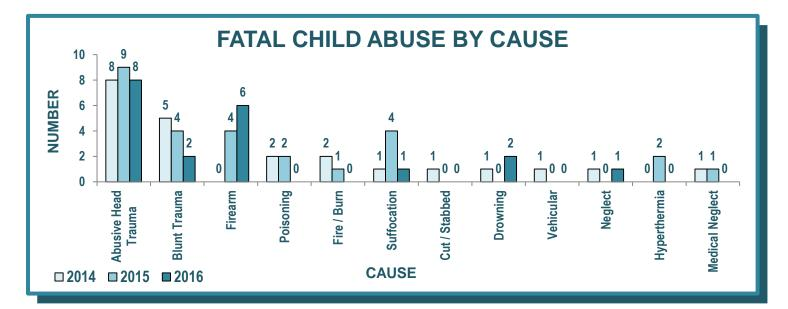
In 2016, 20 Missouri children died from inflicted injury at the hands of a parent or caretaker.

- Fifty percent of the children who died at the hands of their guardian or caretaker had a prior history of maltreatment.
- There was an open CPS case on 20% of the children who died from fatal child abuse.
- Eighty percent of these children were covered by Medicaid.
- There were prior or current parental domestic dispute issues, such as a contested divorce or domestic violence in 15% of these cases.

Fatal child abuse may involve repeated abuse over a period of time, as in battered child syndrome, or it may involve a single, impulsive incident, such as drowning, suffocation or abusive head trauma. Infants and younger children are more vulnerable to die from abuse and neglect due to their dependency, small size and inability to defend themselves. In 2016, 14 of the 20 Missouri children who died from inflicted abuse or neglect at the hands of a parent or caretaker were four years of age or younger. Of those, nine were infants under the age of one year.



FATAL CHILD ABUSE BY SEX AND RACE											
SEX	2014	2015	2016	RACE	2014	2015	2016				
Female	11	10	6	White	13	18	12				
Male	12	17	14	Black	7	7	6				
				American Indian	0	0	0				
				Pacific Islander	0	0	0				
				Asian	0	0	0				
				Multi-Racial	3	2	2				
	23	27	20		23	27	20				



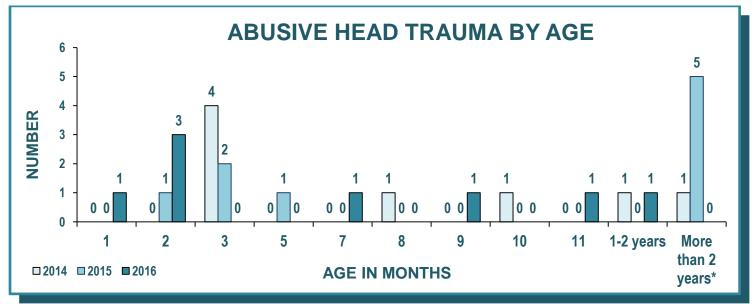
Abusive Head Trauma

Of the **20** Missouri children who died from inflicted injury at the hand of a parent or caretaker in 2016, **eight** were victims of abusive head trauma, formerly known as Shaken Baby Syndrome.

Pediatric abusive head trauma is defined as an injury to the skull or intracranial contents of an infant or young child under five years of age, due to inflicted blunt impact and/or violent shaking. The signs and symptoms that a child exhibits after having been subjected to this kind of trauma range from minor (irritability, lethargy, tremors, vomiting) to major (seizures, coma, stupor, death), which are caused by neurological changes related to destruction of brain cells secondary to trauma, lack of oxygen to the brain cells and swelling of the brain. Extensive retinal hemorrhages in one or both eyes are found in the vast majority of these cases.

Not all abusive head injuries are fatal. According to Dr. Mary Case, St. Louis County Medical Examiner and Forensic Pathologist, who has conducted significant research on the topic, up to to 30% of children who suffer abusive head injuries die, 30-50% suffer significant cognitive or neurological deficits of which 30% may recover. Data also indicates that babies who appear well at discharge may show evidence of cognitive or behavioral difficulties later on, possibly by school age.

ABUSIVE HEAD TRAUMA BY SEX AND RACE												
SEX	2014	2015	2016	RACE	2014	2015	2016					
Female	5	3	1	White	5	5	5					
Male	3	6	7	Black	2	4	3					
				American Indian	0	0	0					
				Pacific Islander	0	0	0					
				Asian	0	0	0					
				Multi-Racial	1	0	0					
	8	9	8		8	9	8					



^{*} In 2015, two children died from abusive head trauma injuries they sustained in 2011.

For abusive head injuries, the average age of victims is between three and eight months, although these injuries are occasionally seen in children up to four-years old. Infants are particularly vulnerable to abusive head trauma injuries, because of their unique physical and behaviors characteristics. Physically, infants' heads are large and heavy in proportion to their body weight and their neck muscles are too weak to support such a disproportionately large head. Also, because infants' brains are immature, they are more easily injured. When an infant is shaken, the head rotates wildly on the axis of the neck creating multiple forces within the head, which lead to tearing of veins and arteries. **Seven** of the **eight** children who died from abusive head trauma were under one year of age. The oldest child was 18 months old.

Young parents, unstable family conditions, low socioeconomic status, and disability or prematurity of the child make an infant particularly vulnerable. The triggering event for abusive head trauma is almost always the baby's crying and loss of control by the caregiver. Research has found that the amount of crying in infants does tend to increase on a daily basis, starting at about one to two weeks, getting worse for up to two to three months and then starts to decline. While some babies cry more than others, all infants go through this same pattern. This is known as the "period of **PURPLE** crying." It **P**eaks, is often **U**nexpected, **R**esists soothing, the child looks like they are in **P**ain, is **L**ong lasting with an average of 35-40 minutes at a time, but can last up to two hours and it tends to happen more in the late

afternoon or Evening. None of the nine children who died of abusive head trauma have a triggering event, possibly due to the lack of cooperation from the perpetrator.

Nationally, perpetrators of abusive head trauma are more often male, with birth fathers accounting for the majority, followed by mothers, and mother's boyfriends.

Perpetrators of abusive head trauma fatalities in Missouri included **six** birth fathers, **one** male partner of child's mother, and **one** female babysitter.



Fatal Child Neglect: Inadequate Care and Grossly Negligent Treatment

The majority of unintentional fatalities and serious injuries among young children are the result of a temporary lack of supervision or inattention at a critical moment. This is often the case when infants and toddlers drown in bathtubs and swimming pools, or young children dart in front of moving vehicles. Parents and other caretakers often underestimate the degree of supervision required by young children. This is complicated by the assumption that young children have an innate fear of dangerous situations.

Negligent treatment of a child is an act of omission, which can be fatal when due to gross inadequate physical protection, withholding nutrition or health care necessary to preserve life. Child deaths resulting from grossly negligent treatment are frequently difficult to identify, because neglect often results in illnesses and infections that can be attributed to natural causes, exposure to hostile environments or circumstances that result in fatal "accidents."

Definitions of negligent treatment vary depending on whether one takes a legal, medical, psychological, social services or lay perspective. There are broad, widely recognized categories of neglect that include: *physical, emotional, medical, mental health*, and *educational*. Within those definitions, there are subsets, as well as variations in severity that often include *severe, near fatal* and *fatal*. Negligent treatment may or may not be intentional; however, the end result for the child is the same whether the parent is willingly neglectful or neglectful due to factors such as ignorance, depression, overwhelming stress and inadequate support.

Grossly negligent treatment by a parent or caretaker generally involves failure to protect the child from harm and withholding or otherwise failing to provide supervision, food, shelter, or medical care necessary to meet the child's basic needs. This level of negligence is egregious and surpasses momentary inattention or a temporary condition; it is often part of a pattern of negligent treatment. Child fatalities often result when a parent or caretaker fails to adequately supervise the child, usually for extended periods of time. In some cases, failure to protect from harm or failure to meet basic needs, involves exposure to a hostile environment or hazardous situation with potential for serious injury or death; i.e., a child less than one-year old left unattended in a bathtub with water running; or small children unrestrained while riding in a vehicle driven by an intoxicated parent.

Medical neglect refers to failure to provide prescribed medical treatment or emergency medical care for a known illness or injury with potential for a serious or fatal outcome; i.e., untreated diabetes or asthma.

As part of the review process, CFRP panels are asked to consider and designate all child fatalities in which Inadequate Care and/or Gross Negligent Treatment had contributed to the death of the child. CFRP panels found that Gross Negligent Treatment contributed to the deaths of **77** Missouri children; of those **28** were designated as Homicide by death certificate – **20** were discussed in **Fatal Child Abuse**. The **eight** remaining homicides are included in the **Other Homicides** section. For data purposes, all fatal child neglect deaths are included in the appropriate data section, **Natural Causes**, **Unintentional Injury**, **Homicide** or **Suicide**.

MISSOURI CHILD FATALITY REVIEW PROGRAM 2016

Total				nt Treatment to the Fatalit	у	
Child Fatalities	Cause	Poor/ Absent Supervision	Child Neglect	Other Negligence	Other	Examples
1	Crush	0	0	0	1	Child in bouncy chair on the floor, babysitter reportedly tripped and fell on child.
7	Drowning	7	0	0	0	Two children died in bathtubs, one was a toddler and the other was an autistic, non-verbal child who had a seizure in the tub. Five children died in swimming pools, four were less than three years old and one was an autistic child who got outside.
2	Hyperthermia	2	0	0	0	One infant died in a hot car when her mother overdosed. A toddler, playing outside, got into a car and locked the door.
7	Firearm	2	1	0	4	One toddler died when the he found a loaded handgun. Two teens with known mental issues died from self-inflected wounds using readily accessible weapons. Four teens died while breaking the law or participating in gang violence. The panels believe they should have been better supervised.
2	Illness/ Natural Cause	2	0	0	0	Two children died from asthma due to medical neglect.
1	Other Inflicted Injury	1	0	0	0	One child died when an order of protection was ignored and the perpetrator was allowed back in the home.
3	Poisoning	1	0	1	1	One infant died from an overdose of morphine administered by medical personal. Two other children died from methadone that was left easily accessible.
17	Suffocation	11	1	3	2	Thirteen infants died while sharing a sleep surface with their parents. Two infants died from unsafe sleep arrangements with soft bedding. One infant became entangled in a seat belt in an unfastened car seat and strangled. And one infant became wedged between the wall and mattress of a full-sized bed.
1	Undetermined	1	0	0	0	An infant was found lying face down in a playpen. It was unknown how it had gotten into the playpen.
16	Vehicular	2	2	8	4	Two children died while riding an ATV with their fathers who lost control of the vehicles. One child died when his young sister crashed an UTV. Two pedestrians died, one was backed over by her brother, the other was wearing dark clothes and walking down the highway at night. Five children died while riding with their parents who were driving recklessly. One intoxicated teen was driving when he crashed. Five teens died while riding with teen drivers who wrecked, none of them were wearing seat belts.
	nild Neglect ths = 57	29	4	12	12	

Prevention Recommendations

For parents:

- Report child abuse and neglect (1-800-392-3738).
- Seek crisis help through the Parental Stress Helpline (1-800-367-2543) or ParentLink (1-800-552-8522).

For community leaders and policy makers:

- Support and fund home-visitation, child abuse prevention programs that assist parents.
- Enact and enforce laws that punish those who harm children.

For professionals:

- Support and facilitate public education programs that target male caretakers and child care providers.
- Expand training on recognition and reporting of child abuse and neglect.
- Support development and training for multidisciplinary teams to investigate child abuse.

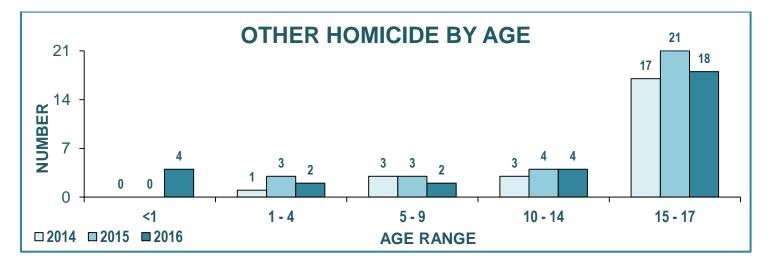
For Child Fatality Review Panels:

• The role of the CFRP panel is critical in identifying fatal child abuse, protecting surviving children and ensuring that the family receives appropriate services. CFRP panels provide important data and enhance our ability to identify those children who are most likely to be abused and intervene before they are harmed.

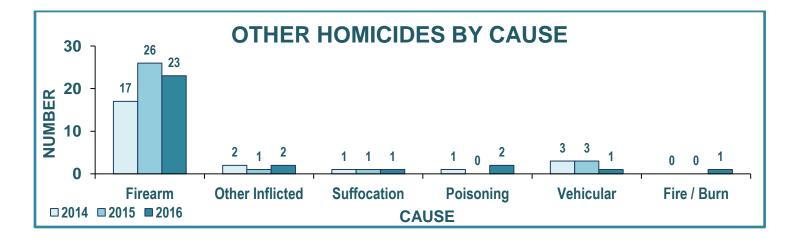


OTHER HOMICIDES

Of the 50 child homicides in Missouri in 2016, 30 involved perpetrators who were not in charge of the child; engaged in criminal or negligent behavior; or the child may or may not have been the intended victim; 23 involved firearms.



OTHER HOMICIDES BY SEX AND RACE											
SEX	2014	2015	2016	RACE	2014	2015	2016				
Female	8	10	6	White	10	11	8				
Male	16	21	24	Black	14	19	21				
				American Indian	0	0	0				
				Pacific Islander	0	0	0				
				Asian	0	0	0				
				Multi-Racial	0	1	1				
	25	31	30		24	31	30				



Twenty deaths were related to youth violence. Additionally, **17** of these deaths were caused by the victim being involved in harmful behaviors which put them at risk, such as gang membership, illegal activities or involvement with drugs. Research on youth violence has increased understanding of factors that make some populations more vulnerable to victimization and perpetration. Risk factors contribute and increase the likelihood that a young person will become violent; however, risk factors are not direct causes of youth violence.

Violence Prevention Recommendations

For parents:

- Provide supervision, support and constructive activities for children and adolescents in the household.
- Access family therapy and parenting assistance, for help with anger management skills, selfesteem and school problems, as necessary.

For community leaders and policy makers:

- Support the implementation of violence prevention initiatives.
- Encourage programs that provide support, education and activities for youth.
- Support legislation that restricts access to guns by children and adolescents.

For professionals:

• Support and implement crisis interventions and conflict resolution programs within the schools.

For child fatality review panels:

- Ensure that support is available for victims and survivors of youth violence.
- Support proactive approaches to crime control, especially those programs that include efforts to confiscate illegally carried firearms.







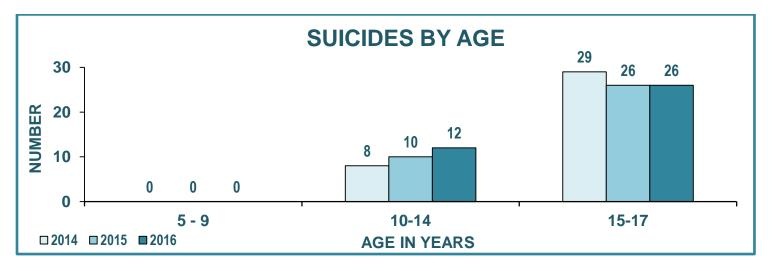
SUICIDES

In 2016, 38 Missouri children committed suicide.

- Forty-two percent of the children who committed suicide had a history of mental health services or medication.
- Fifty-eight percent of these children had recent personal crisis.

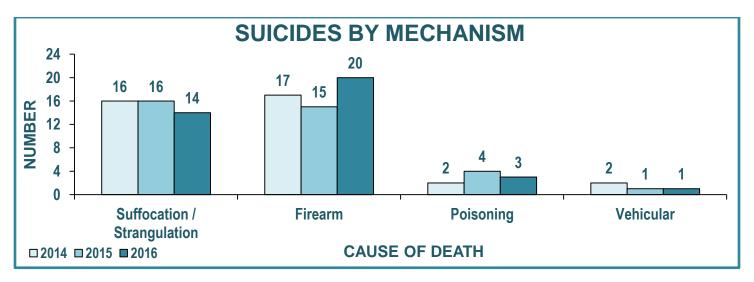
According to Missouri Department of Mental Health, for over a decade the suicide rate in Missouri has been higher than the national rate. In 2016, Missouri's suicide rate was 18.3 per 100,000, which much higher than the national 2015 rate of 13.26 per 100,000. While that number is for the entire population, in 2016, there was yet another increase in child suicides, 17 and under. In 2016, **38** children died of self-inflicted injuries; **26** were ages 15-17; and the remaining **12** were children ages 10-14.

The 2015 Missouri Student Survey found that 16.2% of all Missouri high school students and 18.9% of female high school students reported they seriously considered suicide. It also stated that 13.4% of all students actually made a suicide plan. Many more students attempt suicide than those that succeed, 9.8% of the students surveyed stated they had attempted suicide. The suicide attempt rate for females ages 15-24 was more than double the rate for all Missourians, but more males succeed than females. Overall, males took their lives at nearly double the rate of females, representing 63% of all suicides in Missouri.

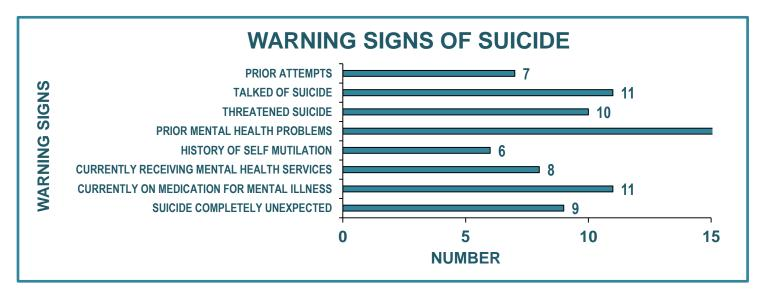


SUICIDES BY SEX AND RACE											
SEX	2014	2015	2016	RACE	2014	2015	2016				
Female	9	8	14	White	30	33	34				
Male	28	28	24	Black	7	2	3				
				American Indian	0	1	0				
				Pacific Islander	0	0	0				
				Asian	0	0	1				
				Multi-Racial	0	0	0				
	37	36	38		37	36	38				

Suffocation/strangulation and firearms are the most common mechanism of suicide among Missouri children.



Suicide is rarely a spontaneous decision and most people give warning signs that they are contemplating taking their own lives. Of the **38** Missouri children who committed suicide in 2016, **22** (58%) had displayed one or more warning signs.



While suicide is rarely spontaneous, many times it is brought about due to a personal crisis. **Sixteen** of the children who committed suicide in 2016, had recent history of one or more personal crises.

RECENT HIS	STORY (DF PERSONAL CRISES	
Argument with Parent/Caregivers	5	Sexual Orientation	1
Family Discord	8	Parents' Divorce/Separation	4
Rumor Mongering	2	School Failure	2
Argument with Boyfriend/Girlfriend	1	Bullying as a Victim	5
Drug or Alcohol Use	1	Bullying as Perpetrator	1
Suicide by Friend or Relative	1	Other	2

Risk and Protective Factors for Youth Suicide

Suicide is a reaction to intense feelings of loneliness, worthlessness, hopelessness, or depression. Suicidal behaviors in young people are usually the result of a process that involves multiple social, economic, familial and individual risk factors, with mental health problems playing an important part in its development. The Missouri Suicide Prevention Plan tells us that understanding the interactive relationship between risk and protective factors in suicidal behavior continues to be studied and drives the development of interventions. Risk factors are a combination of stressful events, situations, and/or conditions that may increase the likelihood of suicide, especially when several coincide at any given time. Risk factors for suicide include, but are not limited to:

Biopsychosocial Risk Factors

- Mental disorders, particularly mood disorders, schizophrenia, anxiety disorders and certain personality disorders
- Alcohol and other substance use disorders
- Hopelessness
- Impulsive and/or aggressive tendencies
- History of trauma or abuse (bullying, violence and assault)
- Some major physical illnesses
- Previous suicide attempt
- Family history of suicide

Environmental Risk Factors

- Academic, job or financial loss
- Relational or social loss (divorce, incarceration, legal problems)
- Easy access to lethal means
- Local clusters of suicide that have a contagious influence

Sociocultural Risk Factors

- Lack of social support and sense of isolation
- Stigma associated with help-seeking behavior
- Barriers to accessing health care, especially mental health and substance abuse treatment
- Certain cultural and religious beliefs (for instance, the belief that suicide is a noble resolution of a personal dilemma)
- Exposure to suicidal behavior of others, including through media coverage and influence of others who have died by suicide

Protective factors make it less likely that individuals will develop suicidal ideations, and may encompass biological, psychological or social factors in the individual, family and environment.

Protective Factors

- Effective clinical care for mental, physical and substance use disorders
- Easy access to a variety of clinical interventions and support for help-seeking
- Restricted access to highly lethal means of suicide
- Strong connections to family and community support
- Support through ongoing medical and mental health care relationships
- Skills in problem solving, conflict resolution and nonviolent handling of disputes
- Cultural and religious beliefs that discourage suicide and support self-preservation

The Missouri Suicide Prevention Plan

The Missouri Suicide Prevention Plan – A Collaborative Effort – Bringing a National Dialogue to the State, Revised 2012, includes research, data-specific strategies for reducing suicide and suicidal behaviors, and links to suicide prevention resources. The state plan is available online at the Missouri Department of Mental Health website: http://dmh.mo.gov/docs/mentalillness/suicideplan.pdf. The plan emphasize that suicide is a large, complex problem. Missouri's communities are too diverse in their members and needs for a single intervention to be adequate. Thus, a diverse array of interventions will be required to meet the particular local needs of the many unique communities in Missouri. Collaboration is essential if the activities outlined in this section are to be effective.

Youth Suicide Awareness and Prevention

The Missouri Department of Elementary and Secondary Education has developed a model policy for suicide awareness and prevention, utilizing a variety of organizations with expertise in youth and suicide prevention. The model policy includes resources that can be used for related training and professional development. Additional information can be found at <u>Missouri Youth Suicide Awareness and</u> <u>Prevention Model Policy</u>

Prevention Recommendations

For parents:

- Maintain open lines of communication with a willingness to listen, understand and discuss your children's concerns.
- Seek early treatment for children with behavioral problems, possible mental disorders (particularly depression and impulse-control disorders) and substance abuse problems.
- Limit young people's access to lethal means of suicide, particularly firearms.

For community leaders and policy makers:

- Encourage health insurance plans to cover mental health and substance use on the level physical illnesses are covered.
- Support and implement school and community prevention programs designed to address suicide and suicidal behavior as part of a broader focus on mental health and coping skills, in response to stress, substance use and aggressive behaviors.
- Enact and enforce laws and policies that limit young people's access to firearms and encourage responsible firearm ownership.

For professionals:

- Children who have attempted suicide or displayed other warning signs should receive aggressive treatment attention.
- Maintain contact information for local mental health resources.

For child fatality review panels:

- Support or facilitate evidence-based suicide prevention programs in your community.
- In reviewing a possible suicide, carefully consider the warning signs and history of the victim. Consider also points of early intervention that can be enhanced in your community to prevent other suicides and suicidal behaviors.

UNDETERMINED INJURY

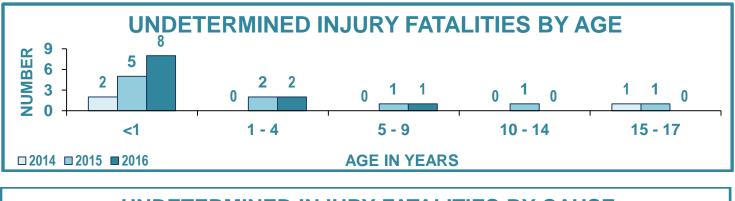
In 2016, 11 Missouri children died of injuries whose manner could not be determined.

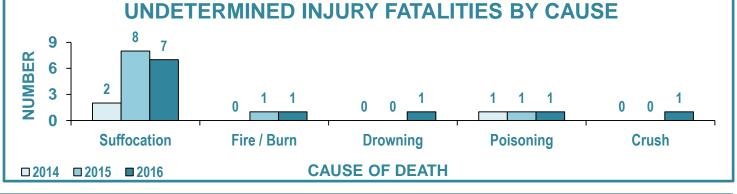
When a child dies, the cause of death is often evident, but the actual intent might not be readily determined. For example, when a teenager dies from suffocation, poisoning, pedestrian injury or vehicle crash, the difference between the event being intentional or unintentional is sometimes impossible to determine. Or as another example, an apparent fire death can either have resulted from faulty wiring in a residence or by arson to cover up a homicide.

One of the main objectives of the child fatality review process is to assist those making this determination of how and why a child died, by providing a process that allows for a more thorough investigative, social and medical review of all known information surrounding the circumstances of death. Even after a thorough investigation and review, there are still some deaths where there is not enough information and/or evidence to prove either way that the death was intentional or unintentional. There were **11** injury deaths of undetermined manner.

UNDETERMINED INJURY FATALITIES BY SEX AND RACE

SEX	2014	2015	2016	RACE	2014	2015	2016
Female	1	4	2	White	2	8	7
Male	2	6	9	Black	1	2	4
				American Indian	0	0	0
				Pacific Islander	0	0	0
				Asian	0	0	0
				Multi-Racial	0	0	0
	3	10	11		3	10	11





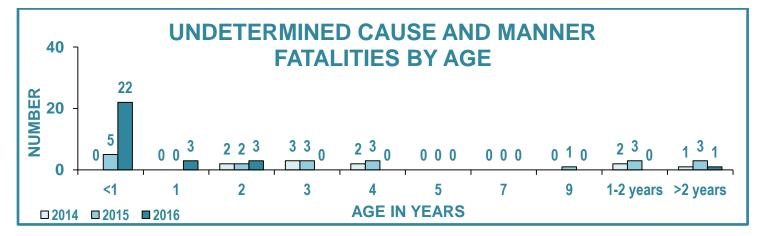
UNDETERMINED CAUSE AND MANNER

In 2016, there were 29 Missouri children whose cause and manner of death could not be determined.

The cause and manner of death in **29** children could not be determined. **One** of these was a teen between 10-14 years old, **six** were between one to four years old and the remaining **22** were infants under the age one year of age. The CDC calls this category "III Defined and Unknown Cause of Mortality," and, in the case of infants, defines it as "The sudden death of an infant less than one year of age that cannot be explained as a thorough investigation was not conducted and cause of death could not be determined."

The Differences Between Undetermined and SIDS Fatalities are:

- Sudden Unexpected Infant/Child Death (SUID/SUCD) covers deaths which were caused by many factors, SIDS and Undetermined are just two, others include poisoning or overdose, cardiac channelopathies, inborn errors of metabolism, infections and accidental suffocations.
- Both the manner and cause of the death listed under Undetermined are unknown in SIDS the manner is classified as Natural.
- Like SIDS, in an Undetermined death there was nothing found at autopsy to indicate exactly why
 the child died. Unlike SIDS, in Undetermined deaths there were increased risk factors present,
 such as a recent illness, unsafe sleep surfaces or same surface sleep sharing; i.e. beds, couch,
 and chair, which can be neither proven nor disproven to have caused the death. Or, there was a
 lack of a thorough investigation having been conducted.



UNDE	TERMIN	JED CA	USE AI	ND MANNER	BY SE	X AND	RACE
SEX	2014	2015	2016	RACE	2014	2015	2016
Female	6	11	7	White	7	13	20
Male	4	9	22	Black	3	6	8
		1		American Indian	0	0	0
		1		Pacific Islander	0	0	0
		1		Asian	0	1	0
		1		Multi-Racial	0	0	1
	10	20	29		10	20	29

THE PRACTICAL APPLICATION OF CHILD FATALITY REVIEW: PREVENTION OF CHILD FATALITIES

The death of a child is an emotional event that captures the attention of the public and creates a sense of urgency that deserves a well-planned and coordinated prevention response. Generally, successful prevention initiatives are realistic in scope and approach, clear and simple in their message, and based on evidence that they work.

State and local CFRP panels are remarkably dedicated and enthusiastic in initiating timely prevention activities that serve to raise awareness, educate parents and caretakers, influence public policy and involve the community in prevention initiatives.

At the state and national level, the sum of collected data is used to identify trends and patterns that require systemic solutions. Researchers in St. Louis, Kansas City and Columbia, as well as statewide prevention organizations, utilize Missouri CFRP de-identified data to gain new insights; i.e., research into sudden unexpected infant deaths, concluded that certain unsafe sleep arrangements occurred in the large majority of cases of sudden unexpected infant deaths diagnosed as SIDS, unintentional suffocation and cause undetermined. Research also demonstrates what CFRP panel members had suspected: infant deaths caused by unsafe sleep conditions were preventable. In Missouri and most other states, safe sleep campaigns, developed and implemented by a variety of public and private entities, include parent education and provide a safe crib to families in need. The Consumer Product Safety Commission and the American Academy of Pediatrics have also revised their safe sleep recommendations and product safety guidelines to reflect this knowledge gained.

Basic Principles

It is widely accepted among professionals in the field of injury prevention that the public health tools and methods used effectively against infectious and other diseases, and occupational hazards can also be applied to injury prevention. As a result, attention is given to the environment and to products used by the public as well as individual behavior. An epidemiologic approach to child fatalities and near-fatalities offers tools that can effectively organize prevention interventions and draws on expertise in surveillance, data analysis, research, public education and intervention. There are four steps that are interrelated:

- An ongoing surveillance of child fatalities provides comparable data, documentation and monitoring over time. (What's the problem?) The national-level, standardized case reporting tool and Internet- based data collection system is improving and protecting the lives of children and adolescents on both the state and national level. The collection of uniform data allows the opportunity for researchers to identify valuable state and national trends, risks, spikes and patterns.
- Risk factor research identifies or confirms what is known about risk and protective factors that may have relevance for public policies and prevention programs. (What is the cause?) In western New York, a hospital-based program was developed to educate all new parents about the dangers of shaking an infant, now known as abusive head trauma. This initiative effectively reduced the incidence of abusive head trauma in that region since its implementation. This program has been replicated throughout the country and proven equally successful. Several states have also passed legislation requiring this program for child care providers. In this way, prevention of abusive head trauma is being integrated in state and community systems that provide services and support to children and families.

- Identification of evidence-based strategies that have proven effective or have high potential to be effective. (What works?) Assessing effectiveness of a prevention strategy as it is implemented is difficult; however, the benefits in terms of funding and long-term cost are obvious. The Safe Sleep Initiative was based on research into sudden, unexpected infant deaths. University-based research groups, such as Harborview Injury Prevention and Research Center and the Childhood Injury Research Group at the University of Missouri provided evaluations of various injury prevention strategies. National organizations and governmental agencies, such as SAFE KIDS Worldwide, and the National Center for Injury Prevention at the CDC and the American Academy of Pediatrics provide research and prevention information.
- Implementation of strategies where they currently do not exist. (How do you do it?) Outcomes for prevention initiatives are generally functions of structure and duration. Prevention initiatives that are integrated into communities as state systems are sustainable and effective in the long term; i.e., child passenger restraint laws for motor vehicles and helmets for children riding bicycles. In many areas, schools include safety education for children and health care providers, who are in a unique position to assist in the prevention of child maltreatment and actively promote health and safety for children. Many state and local entities responsible for licensing child care providers are mandating education on safe sleep for infants and toddlers, and prevention of child abuse, including abusive head trauma as part of their curricula.

PREVENTION FINDINGS: THE FINAL REPORT

The difference between a fatal and nonfatal event is often only a few feet, a few inches, or a few seconds. In the past, most people believed that serious and fatal injuries were random or unavoidable events, or simply the result of individual carelessness. Fortunately, the science of injury prevention has moved away from this fatalistic approach to one that focuses on the environment and products used by the public as well as individual behavior. As a result, unintentional injury-related death rates among children in the United States have declined dramatically over the last two decades. Injuries are now widely recognized as understandable, predictable and preventable.

A preventable child death is defined as one in which awareness or education by an individual or the community may have changed the circumstances that lead to the death. Legislation passed in 2000 now requires CFRP panels to complete a Final Report, summarizing their findings in terms of circumstances, prevention messages and community-based prevention initiatives. Additionally, the NCFRP Internet-based Case Reporting System also collects information on prevention responses.

The death of a child is an emotional event that captures the attention of the community, creates a sense of urgency and a window of opportunity to respond to the questions, "What can we do?" County-based prevention activities serve to raise awareness, educate parents and caretakers, influence public policy and involve the community in prevention initiatives that protect and improve the lives of children. The initiatives highlighted below demonstrate how a few volunteer professionals are working together to measurably reduce or eliminate threats to the lives and wellbeing of countless Missouri children.

Media Campaign:

• An intoxicated teen driver was speeding and "hill jumping" which is simply topping a hill at excessive speed, in the hopes of getting some "air time." She lost control, ran the SUV into a tree and was ejected, since she was not wearing a seatbelt. The local media ran a series of educational articles on the dangers of driving under the influence, speeding, hill jumping and lack of seat belt use.

Legislation, Law or Ordinance:

A five-month old was on hospice for end stage herpes encephalitis. The home health nurse
misread the doctor's order and inadvertently gave the child more than the prescribed amount of
morphine sulfate, killing the child. The Missouri Board of Nursing was notified and the case was
posted in the Board of Nursing report for review by all Missouri nurses.

Community Safety Project:

 A 16-year-old teen was traveling too fast on a curve, crossed over the median and was struck by an oncoming semi tractor-trailer unit. The Missouri Department of Transportation enhanced existing safety features along roadway in area of crash, to include adding median cables and road surface improvements.

Educational Activities in Schools:

• An intoxicated 17-year-old teen was driving under the influence, when he veered off the road and struck a tree. Local schools held assemblies to address the issue of driving under the influence of drugs or alcohol, and promoted importance of calling a sober designated driver or parent.

Changes In Agency Practices:

- A 15-year-old teen was wading in the river at a state park; when swept away by the current. The current around the boat ramp area was potentially dangerous and the teen could not swim. The state park added signage stating that no swimming is allowed in this particular spot and increased the enforcement of swimming violations in the park.
- A five-month-old infant was sleeping on a mattress on the floor. He fell off the mattress onto the floor and became entrapped in a nearby metal folding chair. Public health representatives arranged a meeting at the local WIC office to provide educational materials on safe sleep practices.

Education – Parent Education:

• A child drowned in a watering trough while playing outside with other children at a large community gathering. The county CFRP panel arranged for CPR training for this local community.

Partnerships

Just as there are multiple disciplines involved in a local child fatality review, the state-level CFRP works with national, state and local agencies, and prevention partnership groups such as the National Center for Fatality Review and Prevention (NCFRP), Missouri Children's Trust Fund (CTF), Missouri Department of Health and Senior Services (DHSS), Missouri Department of Mental Health (DMH), Missouri Prevention Partners (MPP) and Missouri Injury and Violence Prevention Advisory Committee (MIVPAC) to address identified risks of child injuries and fatalities statewide by coordinating efforts to provide prevention education and distribute prevention resources.

PROCESS FOR CHILD FATALITY REVIEWS

Any child, birth through age 17, who dies will be reported to the coroner/medical examiner. If the injury/illness/event occurred in another jurisdiction, the case should be remanded.

The coroner/medical examiner conducts a death-scene investigation, notifies the Child Abuse & Neglect Hotline (regardless of apparent cause of death) and enters preliminary information in the Internet-based CFRP Database. The coroner/medical examiner will determine the need for an autopsy (may consult with a certified child death pathologist).

If an autopsy is needed, it is performed by a certified child-death pathologist. Preliminary results are brought to the CFRP panel by the coroner/medical examiner. Panel meeting(s) should not be delayed pending final autopsy findings.

If the death is not reviewable, the Internetbased CFRP database record with preliminary information is finalized by the CFRP chairperson within 48 hours.

STAT reviews the final record for accuracy and completeness, links the record with Department of Social Services data and Department of Health and Senior Services birth and death data. If the death is reviewable, the coroner/medical examiner notifies the CFRP chairperson of the child fatality. The CFRP chairperson refers the death to the child fatality review panel, and schedules a meeting as soon as possible.

The panel reviews circumstances surrounding the death and determines community needs and/or actions. The chairperson or a designee reviews the Internet-based database record information for update or revision, completes all additional applicable data entry and finalizes the record within 60 days of completing the review. After completion of the review, filing of criminal charges or the determination of charges not being filed, the Final Report should be prepared and forwarded to STAT.

STAT reviews the final record for accuracy and completeness, links the record with Department of Social Services data and Department of Health and Senior Services birth and death data. Panel members pursue the mandates of their respective agencies.

NOTE: Major metropolitan area CFRP panels are supported by Metro Case Coordinators, who coordinate exchange of information between panel members who meet on regularly scheduled monthly meetings, so those panels do not need to follow the above-listed time constraints.

MISSOURI INCIDENT CHILD FATALITIES (AGE LESS THAN 18) BY AGE, SEX AND RACE 2014-2016

	All Deaths			Reviewed Deaths			Injury Deaths		
Age	2014	2015	2016	2014	2015	2016	2014	2015	2016
0	518	559	575	155	153	145	96	88	100
1	33	36	43	23	24	22	18	17	13
2	29	27	27	22	19	16	14	15	11
3	12	20	18	8	10	13	6	10	10
4	10	11	15	5	6	8	6	7	7
5	9	17	9	6	13	6	3	11	4
6	12	14	12	6	11	5	5	8	3
7	9	8	10	3	5	8	3	3	8
8	10	10	9	5	6	6	3	5	5
9	10	12	11	7	6	2	3	4	2
10	9	9	5	6	3	3	4	3	3
11	13	16	8	8	5	2	8	4	1
12	14	9	14	11	5	8	6	4	10
13	12	18	10	8	9	8	6	11	6
14	14	24	17	9	13	13	9	12	12
15	33	19	31	28	16	25	26	16	22
16	39	31	33	32	23	17	28	26	25
17	51	67	54	43	57	44	47	56	47
TOTAL	837	907	901	385	384	351	291	300	289

	All Deaths			Reviewed Deaths			Injury Deaths		
Sex	2014	2015	2016	2014	2015	2016	2014	2015	2016
Female	341	367	348	134	142	118	91	107	98
Male	496	540	553	251	242	233	200	193	191
TOTAL	837	907	901	385	384	351	291	300	289

	All Deaths			Reviewed Deaths			Injury Deaths		
Race	2014	2015	2016	2014	2015	2016	2014	2015	2016
White	583	625	605	265	262	235	203	215	201
Black	230	237	256	109	105	99	79	72	76
Pacific Islander	0	1	2	0	0	1	0	1	0
American Indian	1	1	2	1	0	0	1	0	0
Asian	5	15	15	1	5	7	1	3	6
Multi-Racial	18	28	21	9	12	9	7	9	6
TOTAL	837	907	901	385	384	351	291	300	289

MISSOURI INCIDENT CHILD FATALITIES (AGE LESS THAN 18) BY COUNTY 2014-2016

	All Deaths			Rev	viewed Dea	ths	Injury Deaths		
County of Event	2014	2015	2016	2014	2015	2016	2014	2015	2016
Adair	0	4	3	0	0	0	0	0	0
Andrew	2	0	3	2	0	3	2	0	3
Atchison	0	0	0	0	0	0	0	0	0
Audrain	2	2	4	2	2	2	1	1	2
Barry	5	0	7	2	0	0	2	0	3
Barton	3	0	1	3	0	1	2	0	0
Bates	1	0	1	0	0	0	0	0	1
Benton	1	3	1	1	2	0	1	2	0
Bollinger	3	1	0	2	1	0	0	1	0
Boone	29	35	27	11	8	5	7	5	4
Buchanan	16	8	9	8	7	6	5	4	5
Butler	6	13	3	4	8	1	3	5	1
Caldwell	2	0	1	2	0	1	1	0	1
Callaway	6	7	4	3	5	4	3	4	2
Camden	8	6	5	5	6	3	4	6	3
Cape Girardeau	9	8	11	5	5	7	3	0	4
Carroll	2	0	0	1	0	0	2	0	0
Carter	1	0	0	1	0	0	1	0	0
Cass	7	8	7	5	8	5	3	3	4
Cedar	0	3	0	0	2	0	0	0	0
Chariton	0	1	0	0	1	0	0	1	0
Christian	6	8	2	3	5	1	3	5	1
Clark	0	0	0	0	0	0	0	0	0
Clay	20	22	15	11	14	8	8	9	5
Clinton	0	1	1	0	1	1	0	1	0
Cole	5	4	5	3	1	3	2	0	2
Cooper	1	4	2	0	2	2	0	2	0
Crawford	3	3	2	1	3	2	0	1	2
Dade	0	2	0	0	1	0	0	1	0
Dallas	3	3	3	3	3	3	2	3	1
Davies	2	4	2	0	3	2	0	3	2
DeKalb	2	1	1	1	0	0	0	0	1
Dent	2	4	1	2	2	1	2	3	0
Douglas	0	3	0	0	3	0	0	2	0
Dunklin	7	5	8	4	2	7	4	2	3
Franklin	11	10	15	. 7	6	10	5	6	5
Gasconade	1	1	1	1	1	1	1	1	1
Gentry	1	1	0	0	0	0	0	0	0
Greene	40	66	50	15	16	7	10	11	6
Grundy	1	6	4	1	5	1	0	4	1
Harrison	0	1	1	0	1	1	0	1	0
Henry	4	4	3	2	4	2	2	2	2
i vili y	- T	T	0	-	7	<u>-</u>	-	4	4

MISSOURI INCIDENT CHILD FATALITIES (AGE LESS THAN 18) BY COUNTY 2014-2016

		All Deaths		Rev	viewed Dea	ths	In	jury Death	ıs
County of Event	2014	2015	2016	2014	2015	2016	2014	2015	2016
Hickory	0	1	0	0	1	0	0	1	0
Holt	0	0	1	0	0	0	0	0	0
Howard	1	1	2	0	1	2	0	1	2
Howell	10	4	3	4	2	2	4	2	2
Iron	4	2	1	4	2	1	1	2	1
Jackson	139	166	171	67	58	59	40	38	41
Jasper	5	8	12	2	3	6	2	5	6
Jefferson	13	16	13	9	11	12	7	8	11
Johnson	5	3	6	3	1	6	2	0	5
Knox	1	0	2	1	0	0	1	0	0
Laclede	8	4	7	6	3	6	6	0	1
Lafayette	4	6	2	3	5	1	3	5	2
Lawrence	4	2	2	3	0	0	3	0	1
Lewis	0	1	0	0	0	0	0	0	0
Lincoln	6	3	2	5	3	1	3	2	1
Linn	3	2	0	0	2	0	1	1	0
Livingston	1	2	1	1	1	1	0	1	1
McDonald	7	4	0	2	0	0	4	4	0
Macon	0	1	3	0	1	2	0	0	1
Madison	1	1	1	1	0	1	1	0	0
Maries	1	0	3	1	0	0	1	0	1
Marion	1	2	8	0	0	0	0	0	5
Mercer	0	0	0	0	0	0	0	0	0
Miller	1	1	1	0	0	1	0	0	1
Mississippi	1	3	0	1	1	0	0	0	0
Moniteau	0	0	3	0	0	3	0	0	3
Monroe	1	1	1	0	1	1	0	1	0
Montgomery	0	2	1	0	1	1	0	1	1
Morgan	3	3	1	2	3	1	1	1	1
New Madrid	4	1	1	1	1	1	1	1	1
Newton	16	10	15	6	4	4	5	4	5
Nodaway	4	1	3	2	1	1	3	1	1
Oregon	0	4	0	0	1	0	0	4	0
Osage	0	0	0	0	0	0	0	0	0
Ozark	1	1	2	1	0	2	1	1	2
Pemiscot	3	5	4	2	4	1	2	4	2
Perry	2	0	1	0	0	1	1	0	1
Pettis	5	2	7	5	1	3	4	1	3
Phelps	7	7	7	3	3	2	2	1	1
Pike	3	2	0	2	2	0	0	2	0
Platte	2	5	8	0	4	6	0	4	5
Polk	6	8	1	2	2	0	2	4	0

MISSOURI INCIDENT CHILD FATALITIES (AGE LESS THAN 18) BY COUNTY 2014-2016

	All Deaths			Rev	viewed Dea	aths	Injury Deaths		
County of Event	2014	2015	2016	2014	2015	2016	2014	2015	2016
Pulaski	7	1	4	7	0	3	4	0	3
Putnam	0	0	1	0	0	0	0	0	0
Ralls	1	1	0	1	1	0	1	1	0
Randolph	3	4	0	2	3	0	2	3	0
Ray	2	0	0	1	0	0	1	0	0
Reynolds	1	1	1	1	1	0	1	1	1
Ripley	3	4	2	1	4	2	1	4	1
St. Charles	24	17	19	8	11	14	7	9	14
St. Clair	0	3	1	0	0	1	0	2	1
St. Francois	12	8	7	10	7	6	9	5	4
St. Louis County	140	140	131	35	49	37	30	42	31
Ste. Genevieve	1	0	0	1	0	0	1	0	0
Saline	2	1	3	1	1	2	0	1	1
Schuyler	0	0	4	0	0	2	0	0	3
Scotland	0	1	1	0	1	1	0	1	1
Scott	10	4	5	6	2	4	5	1	3
Shannon	1	1	0	1	0	0	1	1	0
Shelby	1	0	2	1	0	2	1	0	2
Stoddard	1	2	5	1	1	3	1	0	5
Stone	1	3	4	1	3	4	1	1	3
Sullivan	1	0	1	1	0	1	1	0	1
Taney	8	2	6	7	2	5	5	2	4
Texas	4	6	5	4	6	4	4	4	2
Vernon	3	4	5	3	2	3	2	2	0
Warren	5	3	2	2	3	2	3	3	1
Washington	0	1	4	0	1	3	0	1	3
Wayne	1	1	1	1	1	1	1	1	1
Webster	4	6	3	2	3	2	2	3	2
Worth	1	0	2	1	0	0	0	0	1
Wright	2	2	2	2	0	2	0	0	2
St. Louis City	113	154	181	34	31	29	27	23	26
STATE TOTAL	837	907	901	385	384	351	291	300	289